

COMPETITION SCHEDULE

As of SAT 31 AUG 2019

Dat	e Start Time	Game	Location / Venue
THU 7 NC	V 16:15 GMT+1	* Round Robin, Game 1 SVK vs SUI	Krefeld / YAYLA Arena
	19:45 GMT+1	* Round Robin, Game 2 GER vs RUS	Krefeld / YAYLA Arena
SAT 9 NC	V 13:00 GMT+1	* Round Robin, Game 3 GER vs SUI	Krefeld / YAYLA Arena
	16:30 GMT+1	* Round Robin, Game 4 RUS vs SVK	Krefeld / YAYLA Arena
SUN 10 NC	V 11:00 GMT+1	* Round Robin, Game 5 SUI vs RUS	Krefeld / YAYLA Arena
	14:30 GMT+1	* Round Robin, Game 6 GER vs SVK	Krefeld / YAYLA Arena





TOURNAMENT PROGRESS

As of SUN 10 NOV 2019

Rank	Team	GP	W	OTW	OTL	L	GDF	GF:GA	PTS	
1	SUI	3	1	1	1	0	+3	12:9	6	
2	GER	3	1	0	2	0	-1	9:10	5	
3	RUS	3	0	2	0	1	+1	10:9	4	
4	SVK	3	0	1	1	1	-3	7:10	3	

Game	Group	Date	Time	Teams	Results	1	2	3	ОТ	PSS	Venue
1		THU	7 NOV 16:15 GMT+1	SVK - SUI	2 - 5	0 - 0	0 - 3	2 - 2			YAYLA Arena
2		THU	7 NOV 19:45 GMT+1	GER - RUS	4 - 3	1 - 2	2 - 1	1 - 0			YAYLA Arena
3		SAT	9 NOV 13:00 GMT+1	GER - SUI	3 - 4	1 - 0	0 - 1	2 - 2	0 - 1		YAYLA Arena
4		SAT	9 NOV 16:30 GMT+1	RUS - SVK	3 - 2	1 - 0	0 - 1	1 - 1	1 - 0		YAYLA Arena
5		SUN	10 NOV 11:00 GMT+1	SUI - RUS	3 - 4	0 - 1	1 - 1	2 - 1	0 - 0	0 - 1	YAYLA Arena
6		SUN	10 NOV 14:30 GMT+1	GER - SVK	2 - 3	1 - 0	1 - 1	0 - 1	0 - 1		YAYLA Arena

Note:

Rank within each group is based on points. For tie-break rules see 'Competition Format and Rules'.

Legend:	
Legena.	

1	1st period	2	2nd period	3	3rd period	GA	Goals against	GDF	Goal difference
GF	Goals for	GP	Games played	PSS	Penalty shot shootout	L	Losses	OT	Overtime
OTL	Overtime loss	OTW	Overtime win	PTS	Points	W	Wins		





COMPETITION OFFICIALS

As of TUE 29 OCT 2019

Function	No. Name	Nationality
On-Ice Officials		
Referee	HOPPE Benjamin	GER - Germany
	KOHLMÜLLER Lukas	GER - Germany
	KOPITZ Lasse	GER - Germany
	PIECHACZEK Daniel	GER - Germany
	SCHRADER Andre	GER - Germany
	SCHÜTZ Markus	GER - Germany
	WESTHAUS Volker	GER - Germany
Linesman	GERTH Wayne	GER - Germany
	HURTIK Christoffer	GER - Germany
	JÜRGENS Kai	GER - Germany
	KOWERT Andreas	GER - Germany
	LAGUZOV Patrick	GER - Germany
	MERTEN Jonas	GER - Germany
	PONOMARJOW Nicolaj	GER - Germany
Off-Ice Officials		
Referee Supervisor	DIMMERS Ralf	GER - Germany
	GEMEINHARDT Thomas	GER - Germany
	GERSTBERGER Holger	GER - Germany
	SCHIMM Wilhelm	GER - Germany
	SCHÜTZ Richard	GER - Germany
Result Manager	RICHTER Andreas	GER - Germany

Note:

Officials data may be updated until start of competition





GAME OFFICIALS ASSIGNMENT

As of SAT 9 NOV 2019

G	Teams	Venue	Date Time	On-ice Officials	Sup	ervisors	Others		
1	SVK - SUI Colour: (blue) (white) Bench: (left) (right)	YAY	THU 7 NOV 16:15	Ref KOPITZ L (GER) Ref SCHRADER A (GER) SBR PIECHACZEK D (GER) LM JÜRGENS K (GER) LM KOWERT A (GER) SBL HURTIK C (GER)	RS	DIMMERS R (GER)	SK TK	HERBST W (GER) OESTEREICH B (GER)	
2	GER - RUS Colour: (gold) (white) Bench: (left) (right)	YAY	THU 7 NOV 19:45	Ref HOPPE B (GER) Ref PIECHACZEK D (GER) SBR SCHRADER A (GER) LM HURTIK C (GER) LM LAGUZOV P (GER) SBL JÜRGENS K (GER)	RS	GERSTBERGER H (GER)		HERBST W (GER) OESTEREICH B (GER)	
3	GER - SUI Colour: (gold) (red) Bench: (left) (right)	YAY	SAT 9 NOV 13:00	Ref KOHLMÜLLER L (GER) Ref WESTHAUS V (GER) SBR SCHÜTZ M (GER) LM JÜRGENS K (GER) LM PONOMARJOW N (GER) SBL GERTH W (GER)	RS	SCHÜTZ R (GER)	SK TK	HERBST W (GER) OESTEREICH B (GER)	
4	RUS - SVK Colour: (white) (blue) Bench: (left) (right)	YAY	SAT 9 NOV 16:30	Ref PIECHACZEK D (GER) Ref SCHÜTZ M (GER) SBR KOHLMÜLLER L (GER) LM GERTH W (GER) LM MERTEN J (GER) SBL PONOMARJOW N (GER)	RS	SCHIMM W (GER)	SK TK	HERBST W (GER) OESTEREICH B (GER)	
5	SUI - RUS Colour: (red) (white) Bench: (right) (left)	YAY	SUN 10 NOV 11:00	Ref KOHLMÜLLER L (GER) Ref SCHÜTZ M (GER) SBR WESTHAUS V (GER) LM GERTH W (GER) LM JÜRGENS K (GER) SBL MERTEN J (GER)	RS	GEMEINHARDT T (GER)	SK TK	HERBST W (GER) OESTEREICH B (GER)	
6	GER - SVK Colour: (gold) (blue) Bench: (left) (right)	YAY	SUN 10 NOV 14:30	Ref PIECHACZEK D (GER) Ref WESTHAUS V (GER) SBR SCHRADER A (GER) LM MERTEN J (GER) LM PONOMARJOW N (GER) SBL JÜRGENS K (GER)	RS	DIMMERS R (GER)	SK TK	HERBST W (GER) OESTEREICH B (GER)	

Legend:											
G	Game number	LM	Linesman	Ref	Referee	RS	Referee supervisor				
SBL	Standby linesman	SBR	Standby referee	SK	Scorekeeper	TK	Timekeeper				
YAY	YAYI A Arena										





TEAM ROSTER

As of THU 7 NOV 2019

Initial Registration 6 NOV 2019

GER - Germany

No	Name	Pos.	Shoots/	Height	Weight	Date of Birth	Club	* Registration
NO.	Name	FUS.	Catches	m / ft in	kg / lbs	Date of Birth	Club	Registration
3	BITTNER Dominik	D	R	1.80 / 5'11"	85 / 187	10 JUN 1992	Grizzly Adams Wolfsburg, (GER)	
6	SACHER Mirko	D	R	1.80 / 5'11"	80 / 176	1 NOV 1991	Schwenninger Wild Wings, (GER)	
7	KASTNER Maximilian	F	L	1.78 / 5'10"	86 / 190	3 JAN 1993	EHC Red Bull München, (GER)	
9	BRUNNHUBER Tim	F	L	1.82 / 6'0"	95 / 209	19 JAN 1999	Straubing Tigers, (GER)	
11	NOWAK Marco	D	R	1.88 / 6'2"	97 / 214	23 JUL 1990	Düsseldorfer EG, (GER)	
12	DUMONT Lucas	F	R	1.86 / 6'1"	80 / 176	8 JUN 1997	Kölner Haie, (GER)	
27	UVIRA Sebastian	F	L	1.89 / 6'2"	97 / 214	26 JAN 1993	Kölner Haie, (GER)	
31	TREUTLE Niklas	GK	L	1.87 / 6'2"	87 / 192	29 APR 1991	Thomas Sabo Ice Tigers, (GER)	
32	REICH Kevin	GK	L	1.86 / 6'1"	90 / 198	26 OCT 1995	EHC Red Bull München, (GER)	
35	NIEDERBERGER Mathias	GK	L	1.80 / 5'11"	80 / 176	26 NOV 1992	Düsseldorfer EG, (GER)	
38	WAGNER Fabio	D	L	1.83 / 6'0"	85 / 187	17 SEP 1995	ERC Ingolstadt, (GER)	
41	MÜLLER Jonas	D	L	1.84 / 6'0"	92 / 203	19 NOV 1995	Eisbären Berlin, (GER)	
49	KAMMERER Maximilian	F	L	1.85 / 6'1"	75 / 165	28 SEP 1996	Düsseldorfer EG, (GER)	
52	ZIEGLER Sven	F	R	1.83 / 6'0"	83 / 183	31 JUL 1994	Straubing Tigers, (GER)	
55	SCHÜTZ Felix	F	L	1.81 / 5'11"	89 / 196	3 NOV 1987	IK Oskarshamn, (SWE)	
59	WOLGEMUTH Tim	F	L	1.83 / 6'0"	84 / 185	22 JUL 1999	ERC Ingolstadt, (GER)	
67	EBNER Bernhard	D	L	1.88 / 6'2"	91 / 201	12 SEP 1990	Düsseldorfer EG, (GER)	
70	DAUBNER Maximilian	F	L	1.79 / 5'10"	77 / 170	20 SEP 1997	EHC Red Bull München, (GER)	
77	FISCHBUCH Daniel	F	R	1.80 / 5'11"	81 / 179	19 AUG 1993	Thomas Sabo Ice Tigers, (GER)	
79	UGBEKILE Colin	D	L	1.86 / 6'1"	90 / 198	24 SEP 1999	Kölner Haie, (GER)	
84	OBLINGER Alexander	F	R	1.92 / 6'4"	98 / 216	17 JAN 1989	Kölner Haie, (GER)	
85	BRANDT Marcel	D	L	1.76 / 5'9"	86 / 190	8 MAY 1992	Straubing Tigers, (GER)	
86	PIETTA Daniel	F	L	1.84 / 6'0"	94 / 207	9 DEC 1986	Krefeld Pinguine, (GER)	
92	NOEBELS Marcel	F	L	1.90 / 6'3"	93 / 205	14 MAR 1992	Eisbären Berlin, (GER)	
93	SEZEMSKY Simon	D	R	1.84 / 6'0"	85 / 187	28 JUN 1993	Augsburger Panther, (GER)	
95	TIFFELS Frederik	F	L	1.83 / 6'0"	87 / 192	20 MAY 1995	Kölner Haie, (GER)	
96	EDER Andreas	F	R	1.89 / 6'2"	83 / 183	20 MAR 1996	Thomas Sabo Ice Tigers, (GER)	
	Team Average		1.84 / 6'0"	87 / 192				
	Average Age	e:				25		

Total: 24 players and 3 goalkeepers

Team Officials:

Function	Name	Citizenship	Date of Birth
Team Head Coach:	SÖDERHOLM Toni	FIN	14 APR 1978
Team Assistant Coach:	MURPHY Cory	CAN	13 FEB 1978
Team Assistant Coach:	TIILIKAINEN Matti	FIN	20 OCT 1987
Team General Manager:	SCHAIDNAGEL Stefan	GER	18 APR 1981
Team Leader:	FUCHS Horst	GER	10 APR 1972
Team Equipment Manager:	ENGEL Alexander	GER	24 MAR 1962
Team Equipment Manager:	LORENZ Thomas	GER	1 SEP 1976
Team Equipment Manager:	MENNINGEN Christian	GER	18 MAR 1965
Team Physiotherapist:	KREIDLER Andre	GER	7 JAN 1981

Note:

* Registration date of single players is only shown when different from Initial Registration date

Legend:									
D	Defence	F	Forward	GK	Goalkeeper	L	Shoots or catches Left		
No.	Jersey number	Pos.	Position	R	Shoots or catches Right				





TEAM ROSTER

As of WED 6 NOV 2019

Initial Registration 6 NOV 2019

RUS - Russia

No	Name	Pos.	Shoots/	Height	Weight	Date of Birth	Club	* Registration
_,,,		. 03.	Catches	m / ft in	kg / lbs	Duto of Birth		regiotiation
1	TIKHOMIROV Andrei	GK	L	1.87 / 6'2"	94 / 207	30 JUN 1995	Torpedo Nizhny Novgorod, (RUS)	
5	YUDIN Dmitry	D	L	1.83 / 6'0"	90 / 198	31 JUL 1995	Ak Bars Kazan, (RUS)	
6	ZAITSEV Yegor	D	L	1.83 / 6'0"	86 / 190	3 MAY 1997	HC Dynamo Moscow, (RUS)	
7	VOLKOV Artyom	D	L	0.17 / 0'7"	90 / 198	25 APR 1997	HC Dynamo Moscow, (RUS)	
10	TOLCHINSKY Sergei	F	R	1.73 / 5'8"	77 / 170	3 FEB 1995	CSKA Moscow, (RUS)	
14	VORONIN Kirill	F	L	1.76 / 5'9"	76 / 168	11 JAN 1994	Admiral Vladivostok, (RUS)	
15	TSYPLAKOV Maxim	F	L	1.90 / 6'3"	83 / 183	19 SEP 1998	Spartak Moskau, (RUS)	
16	KODOLA Vladislav	F	L	1.76 / 5'9"	80 / 176	30 OCT 1996	Severstal Cherepovets, (RUS)	
19	IVANOV Georgy	F	L	1.83 / 6'0"	90 / 198	25 SEP 1998	HK Lokomotiv Yaroslavl, (RUS)	
21	YERMAKOV Andrei	D	R	1.89 / 6'2"	99 / 218	12 MAR 1994	Sibir Novosibirsk, (RUS)	
22	KUDAKO Vadim	D	L	1.85 / 6'1"	84 / 185	24 FEB 1997	Severstal Cherepovets, (RUS)	
24	PORYADIN Pavel	F	L	1.75 / 5'9"	83 / 183	21 JUL 1996	Neftekhimik Niznekamsk, (RUS)	
26	VOVCHENKO Daniil	F	R	1.78 / 5'10"	78 / 172	4 APR 1996	Severstal Cherepovets, (RUS)	
30	KONOVALOV Ilya	GK	L	1.81 / 5'11"	89 / 196	17 JUL 1998	HK Lokomotiv Yaroslavl, (RUS)	
44	PROVOLNEV Vladislav	D	L	1.91 / 6'3"	88 / 194	3 APR 1995	Severstal Cherepovets, (RUS)	
47	IGUMNOV Ivan	F	L	1.78 / 5'10"	89 / 196	29 JUN 1996	HC Dynamo Moscow, (RUS)	
58	ILYIN Daniil	F	L	1.81 / 5'11"	84 / 185	17 JUN 1995	Torpedo Nizhny Novgorod, (RUS)	
59	VORONKOV Yegor	D	L	1.83 / 6'0"	80 / 176	23 JAN 1997	Vityaz Podolsk, (RUS)	
66	VERYAYEV Danil	F	L	1.76 / 5'9"	90 / 198	13 JUL 1998	Torpedo Nizhny Novgorod, (RUS)	
71	GREBENSHIKOV Svyatoslav	F	L	1.85 / 6'1"	86 / 190	1 JUN 1994	Vityaz Podolsk, (RUS)	
73	SHEMEROV Alexander	D	R	0.10 / 0'4"	89 / 196	2 JUN 1997	Pelicans Lahti, (FIN)	
83	BRYUKVIN Vladimir	F	R	1.85 / 6'1"	89 / 196	22 JAN 1995	HC Dynamo Moscow, (RUS)	
88	KARPUKHIN Ilia	D	L	1.85 / 6'1"	87 / 192	13 JUL 1998	Traktor Chelyabinsk, (RUS)	
91	91 GALIMOV Artyom F L		L	1.80 / 5'11"	80 / 176	8 SEP 1999	Ak Bars Kazan, (RUS)	
94	TARASOV Daniil	GK	L	1.96 / 6'5"	84 / 185	27 MAR 1999	Ässät Pori, (FIN)	
	Team Average		1.69 / 5'7"	86 / 190				
	Average Age				23			

Total: 22 players and 3 goalkeepers

Team Officials:

Function	Name	Citizenship	Date of Birth
Team Head Coach:	BRATASH Oleg	RUS	27 FEB 1966
Team Assistant Coach:	GOROVIKOV Konstantin	RUS	31 AUG 1977
Team Assistant Coach:	KHABIBULIN Nikolai	RUS	13 JAN 1973
Team Assistant Coach:	MALAKHOV Vladimir	RUS	30 AUG 1968

Note:

* Registration date of single players is only shown when different from Initial Registration date

Lege	nd:						
D	Defence	F	Forward	GK	Goalkeeper	L	Shoots or catches Left
No.	Jersey number	Pos.	Position	R	Shoots or catches Right		





TEAM ROSTER



As of SAT 9 NOV 2019

Initial Registration 6 NOV 2019

SUI - Switzerland

No.	Name	Pos.	Shoots/ Catches	Height m / ft in	Weight kg / lbs	Date of Birth	Club	Registration [*]
1	van POTTELBERGHE Joren	GK	L	1.91 / 6'3"	85 / 187	5 JUN 1997	HC Davos, (SUI)	
11	MAILLARD Guillaume	F	L	1.83 / 6'0"	88 / 194	11 OCT 1998	Genève-Servette HC, (SUI)	
18	PRASSL Raphael	F	L	1.84 / 6'0"	80 / 176	23 NOV 1997	ZSC Lions Zürich, (SUI)	
25	KARRER Roger	D	R	1.80 / 5'11"	82 / 181	21 JAN 1997	Genève-Servette HC, (SUI)	
27	RATHGEB Yannick	D	R	1.85 / 6'1"	88 / 194	24 OCT 1995	EHC Biel, (SUI)	
31	MÜLLER Marco	F	L	1.74 / 5'9"	81 / 179	21 JAN 1994	HC Ambri-Piotta, (SUI)	
32	DESCLOUX Gauthier	GK	L	1.81 / 5'11"	74 / 163	23 JUL 1996	Genève-Servette HC, (SUI)	
33	BERTAGGIA Alessio	F	L	1.74 / 5'9"	79 / 174	30 JUL 1993	HC Lugano, (SUI)	
43	GLAUSER Andrea	D	R	1.82 / 6'0"	86 / 190	3 APR 1996	SCL Tigers Langnau, (SUI)	
44	SUTER Pius	F	L	1.80 / 5'11"	80 / 176	24 MAY 1996	ZSC Lions Zürich, (SUI)	
46	ROD Noah	F	L	1.84 / 6'0"	88 / 194	7 JUN 1996	Genève-Servette HC, (SUI)	
50	NYFFELER Melvin	GK	L	1.78 / 5'10"	84 / 185	16 DEC 1994	Rapperswil-Jona Lakers, (SUI)	
51	PASCHOUD Claude-Curdin	D	L	1.93 / 6'4"	93 / 205	3 APR 1994	HC Davos, (SUI)	
58	LECOULTRE Simon	D	L	1.82 / 6'0"	83 / 183	9 AUG 1999	Genève-Servette HC, (SUI)	
59	SIMION Dario	F	R	1.89 / 6'2"	88 / 194	22 MAY 1994	EV Zug, (SUI)	
61	HELDNER Fabian	D	R	1.93 / 6'4"	95 / 209	24 JUN 1996	Lausanne HC, (SUI)	
67	HISCHIER Luca	F	L	1.85 / 6'1"	89 / 196	16 FEB 1995	HC Davos, (SUI)	
72	EGLI Dominik	D	R	1.73 / 5'8"	77 / 170	20 AUG 1998	Rapperswil-Jona Lakers, (SUI)	
75	JÄGER Ken	F	R	1.86 / 6'1"	83 / 183	30 MAY 1998	Västerviks IK, (SWE)	9 NOV 2019
77	BADER Thierry	F	L	1.85 / 6'1"	75 / 165	1 SEP 1997	HC Davos, (SUI)	
78	FAZZINI Luca	F	R	1.76 / 5'9"	86 / 190	17 MAR 1995	HC Lugano, (SUI)	
84	KREIS Samuel	D	L	1.80 / 5'11"	84 / 185	4 APR 1994	EHC Biel, (SUI)	
91	FUCHS Jason	F	L	1.75 / 5'9"	75 / 165	14 SEP 1995	EHC Biel, (SUI)	
95	MOY Tyler	F	R	1.85 / 6'1"	88 / 194	18 JUL 1995	Lausanne HC, (SUI)	
98	MIRANDA Marco	F	L	1.89 / 6'2"	89 / 196	2 JUN 1998	Genève-Servette HC, (SUI)	
	Team Average):		1.83 / 6'0"	84 / 185			
	Average Age	e:				23		

Total: 22 players and 3 goalkeepers

Team Officials:

Function	Name	Citizenship	Date of Birth
Team Head Coach:	FISCHER Patrick	SUI	6 SEP 1975
Team Assistant Coach:	LEUENBERGER Lars	SUI	29 MAR 1975
Team Assistant Coach:	ALBELIN Tommy	SWE	21 MAY 1964
Team General Manager:	WEIBEL Lars	SUI	20 MAY 1974
Team Leader:	SCHÖDLER Ricardo	SUI	30 AUG 1988
Team Equipment Manager:	HEGI Jürg	SUI	2 JUL 1963
Team Equipment Manager:	STEINER Stefan	SUI	26 JUN 1968
Team Physiotherapist:	MÜLLER Karl	SUI	16 FEB 1958
Team Video Coach:	PONT Benoit	SUI	3 MAY 1975

Note:

* Registration date of single players is only shown when different from Initial Registration date

Legend:											
D	Defence	F	Forward	GK	Goalkeeper						
No.	Jersey number	Pos.	Position	R	Shoots or catches Right						

L Shoots or catches Left

Correction Jersey Number from JÄGER, Ken.





TEAM ROSTER

As of WED 6 NOV 2019

Initial Registration 6 NOV 2019

SVK - Slovakia

No.	Name	Pos.	Shoots/ Catches	Height m / ft in	Weight kg / Ibs	Date of Birth	Club	Registration
3	STAJNOCH Martin	D	R	1.83 / 6'0"	87 / 192	15 SEP 1990	HC Slovan Bratislava, (SVK)	
11	ZUZIN Peter	F	L	1.82 / 6'0"	81 / 179	4 SEP 1990	HC 07 Detva, (SVK)	
12	GRIGER David	F	R	1.80 / 5'11"	80 / 176	28 NOV 1994	HC Karlovy Vary, (CZE)	
14	CERESNAK Peter	D	R	1.91 / 6'3"	95 / 209	26 JAN 1993	HC Skoda Pilzen, (CZE)	
17	BUCEK Samuel	F	R	1.90 / 6'3"	87 / 192	19 DEC 1998	HK Nitra, (SVK)	
18	KUDRNA Andrej	F	L	1.89 / 6'2"	95 / 209	11 MAY 1991	HC Sparta Prag, (CZE)	
21	SUKEL Jakub	F	R	1.76 / 5'9"	78 / 172	23 JAN 1996	MHK 32 Liptovsky Mikulas, (SVK)	
22	CHOVAN Martin	D	R	1.86 / 6'1"	86 / 190	20 AUG 1986	HC 07 Detva, (SVK)	
23	LISKA Adam	F	L	1.78 / 5'10"	83 / 183	14 OCT 1999	Severstal Cherepovets, (RUS)	
24	ZIGO Tomas	F	L	1.86 / 6'1"	87 / 192	11 APR 1992	HC Slovan Bratislava, (SVK)	
27	KRIVOSIK Filip	F	R	1.93 / 6'4"	94 / 207	27 MAR 1999	HPK Hämeenlinna, (FIN)	
28	BODAK Martin	D	R	1.85 / 6'1"	88 / 194	28 NOV 1998	HC Vitkovice, (CZE)	
29	HRIVIK Marek	F	L	1.88 / 6'2"	89 / 196	28 AUG 1991	Leksands IF, (SWE)	
30	GODLA Denis	GK	L	1.80 / 5'11"	81 / 179	4 APR 1995	Rytiri Kladno, (CZE)	
44	ROSANDIC Mislav	D	L	1.80 / 5'11"	87 / 192	26 FEB 1995	Mountfield Hradec Kralove, (CZE)	
47	LUNTER Mario	F	L	1.82 / 6'0"	82 / 181	20 JUN 1994	HC 05 Banska Bystrica, (SVK)	
61	TRSKA Peter	D	L	1.84 / 6'0"	91 / 201	1 JUN 1992	HC Vitkovice, (CZE)	
64	KOCH Patrik	D	L	1.86 / 6'1"	86 / 190	8 DEC 1996	HC Kosice, (SVK)	
71	DALOGA Marek	D	L	1.94 / 6'4"	86 / 190	10 MAR 1989	HC Sparta Prag, (CZE)	
72	KOLLAR Andrej	F	R	1.87 / 6'2"	86 / 190	4 NOV 1999	HK Nitra, (SVK)	
81	SISOVSKY Peter	F	L	1.82 / 6'0"	76 / 168	15 AUG 1991	HC 07 Detva, (SVK)	
91	SUKEL Matus	F	L	1.76 / 5'9"	78 / 172	23 JAN 1996	HC Sparta Prag, (CZE)	
92	KOSARISTAN Andrej	GK	L	1.86 / 6'1"	82 / 181	10 DEC 1993	HC Kosice, (SVK)	
	Team Average	:		1.85 / 6'1"	85 / 187			
	Average Age	: :				25		

Total: 21 players and 2 goalkeepers

Team Officials:

Function	Name	Citizenship	Date of Birth
Team Head Coach:	RAMSAY Craig	USA	17 MAR 1951
Team Assistant Coach:	LASAK Jan	SVK	10 APR 1979
Team Assistant Coach:	PARDAVY Jan	SVK	8 SEP 1971
Team Assistant Coach:	PODKONICKY Andrej	SVK	9 MAY 1978
Team General Manager:	SATAN Miroslav	SVK	22 OCT 1974
Team Equipment Manager:	STOPKA Juraj	SVK	18 SEP 1986
Team Doctor:	HUNAK Roman	SVK	31 MAR 1963
Team Physiotherapist:	CAVOJEC Vladimir	SVK	16 MAR 1980
Team Video Coach:	ANDREJKOVIC Igor	SVK	14 MAY 1980
Team Media Manager:	JANOSIK Peter	SVK	12 FEB 1992

Note:

* Registration date of single players is only shown when different from Initial Registration date

Lege	Legend:									
D	Defence	F	Forward	GK	Goalkeeper	L	Shoots or catches Left			
No.	Jersey number	Pos.	Position	R	Shoots or catches Right					





TOURNAMENT PROGRESS

As of SUN 10 NOV 2019

Rank	Team	GP	W	OTW	OTL	L	GDF	GF:GA	PTS	
1	SUI	3	1	1	1	0	+3	12:9	6	
2	GER	3	1	0	2	0	-1	9:10	5	
3	RUS	3	0	2	0	1	+1	10:9	4	
4	SVK	3	0	1	1	1	-3	7:10	3	

Game	Group	Date	Time	Teams	Results	1	2	3	ОТ	PSS	Venue
1		THU	7 NOV 16:15 GMT+1	SVK - SUI	2 - 5	0 - 0	0 - 3	2 - 2			YAYLA Arena
2		THU	7 NOV 19:45 GMT+1	GER - RUS	4 - 3	1 - 2	2 - 1	1 - 0			YAYLA Arena
3		SAT	9 NOV 13:00 GMT+1	GER - SUI	3 - 4	1 - 0	0 - 1	2 - 2	0 - 1		YAYLA Arena
4		SAT	9 NOV 16:30 GMT+1	RUS - SVK	3 - 2	1 - 0	0 - 1	1 - 1	1 - 0		YAYLA Arena
5		SUN	10 NOV 11:00 GMT+1	SUI - RUS	3 - 4	0 - 1	1 - 1	2 - 1	0 - 0	0 - 1	YAYLA Arena
6		SUN	10 NOV 14:30 GMT+1	GER - SVK	2 - 3	1 - 0	1 - 1	0 - 1	0 - 1		YAYLA Arena

Note:

Rank within each group is based on points. For tie-break rules see 'Competition Format and Rules'.

Legend:	
Legena.	

1	1st period	2	2nd period	3	3rd period	GA	Goals against	GDF	Goal difference
GF	Goals for	GP	Games played	PSS	Penalty shot shootout	L	Losses	OT	Overtime
OTL	Overtime loss	OTW	Overtime win	PTS	Points	W	Wins		





GAME ROSTER

SVK - SUI

Referees

KOPITZ Lasse (GER), SCHRADER Andre (GER)

JÜRGENS Kai (GER), KOWERT Andreas (GER)

Goalkeepers

Team: SVK

No. Name	GP	MIP	GA	SVS	SOG	SVS%	GAA
30 GODLA Denis	0	00:00	0	0	0	0.00	0.00
92 KOSARISTAN Andrej	0	00:00	0	0	0	0.00	0.00

Team: SUI

Team: SUI (white)

Linesmen

No. Name	GP	MIP	GA	svs	SOG	SVS%	GAA
1 van POTTELBERGHE	0	00:00	0	0	0	0.00	0.00
Joren							
34 DESCLOUX Gauthier	0	00:00	0	0	0	0.00	0.00
50 NYFFFI FR Melvin	0	00:00	0	0	0	0.00	0.00

Team Roster

Team: SVK (blue)

	SVIT (BIGO)							. oaiiii	501 (WIII.0)						
No. Pos.	. Name	GP	G	Α	PTS	PIM	+/-	No. Pos	. Name	GP	G	Α	PTS	PIM	+/-
3 D	STAJNOCH Martin	0	0	0	0	0	0	1 GK	van POTTELBERGHE Joren	0	0	0	0	0	
11 F	ZUZIN Peter	0	0	0	0	0	0	11 F	MAILLARD Guillaume	0	0	0	0	0	0
12 F	GRIGER David	0	0	0	0	0	0	18 F	PRASSL Raphael	0	0	0	0	0	0
14 D	CERESNAK Peter	0	0	0	0	0	0	25 D	KARRER Roger	0	0	0	0	0	0
17 F	BUCEK Samuel	0	0	0	0	0	0	27 D	RATHGEB Yannick	0	0	0	0	0	0
18 F	KUDRNA Andrej	0	0	0	0	0	0	31 F	MÜLLER Marco	0	0	0	0	0	0
21 F	SUKEL Jakub	0	0	0	0	0	0	33 F	BERTAGGIA Alessio	0	0	0	0	0	0
22 D	CHOVAN Martin	0	0	0	0	0	0	34 GK	DESCLOUX Gauthier	0	0	0	0	0	
23 F	LISKA Adam	0	0	0	0	0	0	43 D	GLAUSER Andrea	0	0	0	0	0	0
24 F	ZIGO Tomas	0	0	0	0	0	0	44 F	SUTER Pius	0	0	0	0	0	0
27 F	KRIVOSIK Filip	0	0	0	0	0	0	46 F	ROD Noah	0	0	0	0	0	0
28 D	BODAK Martin	0	0	0	0	0	0	50 GK	NYFFELER Melvin	0	0	0	0	0	
29 F	HRIVIK Marek	0	0	0	0	0	0	51 D	PASCHOUD Claude-Curdin	0	0	0	0	0	0
30 GK	GODLA Denis	0	0	0	0	0		58 D	LECOULTRE Simon	0	0	0	0	0	0
44 D	ROSANDIC Mislav	0	0	0	0	0	0	59 F	SIMION Dario	0	0	0	0	0	0
47 F	LUNTER Mario	0	0	0	0	0	0	61 D	HELDNER Fabian	0	0	0	0	0	0
61 D	TRSKA Peter	0	0	0	0	0	0	67 F	HISCHIER Luca	0	0	0	0	0	0
64 D	KOCH Patrik	0	0	0	0	0	0	72 D	EGLI Dominik	0	0	0	0	0	0
71 D	DALOGA Marek	0	0	0	0	0	0	77 F	BADER Thierry	0	0	0	0	0	0
72 F	KOLLAR Andrej	0	0	0	0	0	0	78 F	FAZZINI Luca	0	0	0	0	0	0
81 F	SISOVSKY Peter	0	0	0	0	0	0	84 D	KREIS Samuel	0	0	0	0	0	0
91 F	SUKEL Matus	0	0	0	0	0	0	91 F	FUCHS Jason	0	0	0	0	0	0
92 GK	KOSARISTAN Andrej	0	0	0	0	0		95 F	MOY Tyler	0	0	0	0	0	0
								98 F	MIRANDA Marco	0	0	0	0	0	0

Head Coach: RAMSAY Craig

Legend:

Α **Assists** GΑ Goals against

MIP Minutes and seconds played

PTS Points Plus/minus net D Defence

GAA Goals against as average per 60 minutes

No. Jersey number SOG Shots on goal

Forward **GK** Goalkeeper

Head Coach: FISCHER Patrick

PIM Penalties in minutes SVS Saves

G Goals GP

Games played Position Pos.

SVS% Saves in percentage





LINE-UPS

SVK - SUI

Referees

KOPITZ Lasse (GER), SCHRADER Andre (GER)

Linesmen

JÜRGENS Kai (GER), KOWERT Andreas (GER)

Goalkeepers Team: SVK

No. Name

92 KOSARISTAN Andrej

30 GODLA Denis

Team Line-ups

Team: SVK (blue)

No. Pos.	Name
14 D	CERESNAK Peter +C
71 D	DALOGA Marek +A
11 F	ZUZIN Peter
24 F	ZIGO Tomas
47 F	LUNTER Mario
22 D	CHOVAN Martin
64 D	KOCH Patrik
17 F	BUCEK Samuel
18 F	KUDRNA Andrej
29 F	HRIVIK Marek +A
28 D	BODAK Martin
44 D	ROSANDIC Mislav
12 F	GRIGER David
21 F	SUKEL Jakub
23 F	LISKA Adam
61 D	TRSKA Peter
27 F	KRIVOSIK Filip
72 F	KOLLAR Andrej
81 F	SISOVSKY Peter
91 F	SUKEL Matus

Head Coach: RAMSAY Craig

NOT DRESSED:

3 D STAJNOCH Martin

Team: SUI

No. Name

50 NYFFELER Melvin

32 DESCLOUX Gauthier

Team: SUI (white)

No. Pos	. Name
51 D	PASCHOUD Claude-Curdin
72 D	EGLI Dominik
44 F	SUTER Pius +A
78 F	FAZZINI Luca
91 F	FUCHS Jason
25 D	KARRER Roger
27 D	RATHGEB Yannick
18 F	PRASSL Raphael
46 F	ROD Noah +C
95 F	MOY Tyler
43 D	GLAUSER Andrea +A
84 D	KREIS Samuel
31 F	MÜLLER Marco
33 F	BERTAGGIA Alessio
59 F	SIMION Dario
58 D	LECOULTRE Simon
61 D	HELDNER Fabian
11 F	MAILLARD Guillaume
67 F	HISCHIER Luca
77 F	BADER Thierry

Head Coach: FISCHER Patrick

NOT DRESSED:

1 GK van POTTELBERGHE Joren

98 F MIRANDA Marco

Leg	end:							
D	Defence	F	Forward	No.	Jersey number	Pos.	Position	
+A	Assistant captain	+C	Captain					





GRAPHICAL LINE-UPS

SVK - SUI

Referees

KOPITZ Lasse (GER), SCHRADER Andre (GER)

Linesmen

JÜRGENS Kai (GER), KOWERT Andreas (GER)

72 EGLI Dominik

Team: SVK - Slovakia (blue)

Head Coach: RAMSAY Craig

92 KOSARISTAN Andrej 30 GODLA Denis

S3

14 CERESNAK Peter +C 71 DALOGA Marek +A 11 ZUZIN Peter S5 24 ZIGO Tomas S6 47 LUNTER Mario 64 KOCH Patrik 22 CHOVAN Martin 17 BUCEK Samuel 29 HRIVIK Marek +A 18 KUDRNA Andrej 28 BODAK Martin 44 ROSANDIC Mislav 23 LISKA Adam 12 GRIGER David 21 SUKEL Jakub 61 TRSKA Peter 72 KOLLAR Andrej 27 KRIVOSIK Filip 91 SUKEL Matus 81 SISOVSKY Peter

Team: SUI - Switzerland (white) Head Coach: FISCHER Patrick

51 PASCHOUD Claude-Curdin

50 NYFFELER Melvin 32 DESCLOUX Gauthier

S3

44 SUTER Pius +A 78 FAZZINI Luca S4 91 FUCHS Jason S5 S6 25 KARRER Roger 27 RATHGEB Yannick 46 ROD Noah +C 18 PRASSL Raphael 95 MOY Tyler 84 KREIS Samuel 43 GLAUSER Andrea +A 33 BERTAGGIA Alessio 31 MÜLLER Marco 59 SIMION Dario

58 LECOULTRE Simon 61 HELDNER Fabian

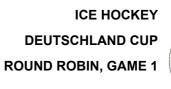
67 HISCHIER Luca 77 BADER Thierry 11 MAILLARD Guillaume

Legend:

+C Captain Sn Starting position +A Assistant captain



THU 7 NOV 2019 START TIME 16:15 END TIME 18:32





GAME SUMMARY



SVK - SUI 2 - 5 (0 - 0 , 0 - 3 , 2 - 2)

Spectators	Refe	rees						Lin	esmen				
2900	KOPI	TZ Lasse	e (GER)	, SCHRAD	ER A	ndre (GER)		JÜF	RGENS Kai (GER) , KOW	ERT Andre	eas (GER)		
eam Statist	tics												
Period		Score)	svs		SOG	PIN		TPP	ı	PPG	5	SHG
1		0: 0)	7 : 14		14: 7	2:	2	02:00 : 02:00	(0: 0	0	: 0
2		0: 3	3	12: 7		7 : 15	6:	4	02:32 : 05:15	(0: 0	0	: 0
3		2: 2		4: 9		11: 6	0 :		03:28 : 00:00		0: 0		: 0
Total		2: 5	5	23 : 30		32 : 28	8:	8	08:00 : 07:15	C	0: 0	0	: 0
st Period													
Action	Time	ET/Res	Team	Туре	No.		(Name of Assistant(s) / A	ction Des	cription		
3K	00:00		SUI		50	NYFFELER M			- Goalkeeper in				
GK Penalty	00:00 08:06	10:06	SVK SUI	2 min.	92 11	KOSARISTAN A MAILLARD G			- Goalkeeper in - Tripping				
Penalty	12:11	14:11	SVK	2 min.	64	KOCH P			- Tripping				
2nd Period									0				
Action	Time	ET/Res	Team	Туре	No	Name		G)	Name of Assistant(s) / A	ction Des	scription		
Penalty	25:31	27:31	SVK	2 min.		CERESNAK P			- Holding an opponent				
Penalty	28:17	30:17	SUI	2 min.	31	MÜLLER M			- Slashing				
Goal	30:38	0 : 1	SUI	EQ	91	FUCHS J		(1)	44 SUTER P	On Ice	SVK 92		
Penalty	32:07	34:07	SVK	2 min.	11	ZUZIN P			61 HELDNER F - Holding an opponent		SUI 504	14 58 61	78 91
Penalty	33:22	35:22	SVK	2 min.		KOCH P			- Hooking an opponent				
Goal	35:53	0:2	SUI	EQ	33	BERTAGGIA A		(1)	67 HISCHIER L	On Ice	SVK 92	12 21 23	28 44
									43 GLAUSER A		SUI 503		
Goal	37:19	0:3	SUI	EQ	95	MOY T		(1)	43 GLAUSER A	On Ice	SVK 92 1		
Penalty	39:28	41:28	SUI	2 min.	91	FUCHS J			84 KREIS S - Hooking		SUI 504	13 40 //	84 95
3rd Period									g				
Action	Time	ET/Res	Team	Type	No	Name		C)	Name of Assistant(s) / A	ction Dos	crintion		
Penalty	49:40	51:40	SUI	2 min.		RATHGEB Y			- Hooking	iction Des	cription		
Goal	55:56	1:3	SVK	EQ		KRIVOSIK F		(1)	81 SISOVSKY P	On Ice	SVK 922	27 28 44	81 91
								. ,	44 ROSANDIC M		SUI 50 4	13 44 78	84 91
Goal	56:24	2:3	SVK	EQ	18	KUDRNA A		(1)	29 HRIVIK M	On Ice	SVK 92		
Γime-out	56:24		SUI						17 BUCEK S		SUI 504	13 44 78	84 91
Goal	56:58	2:4	SUI	EQ	18	PRASSL R		(1)	95 MOY T	On Ice	SVK 92	11 14 24	47 71
								` ,	46 ROD N		SUI 50 1	18 46 51	72 95
GK	58:32		SVK								SARISTAN	A - Goal	lkeeper
Time-out	58:40		SVK							out			
Goal	59:00	2:5	SUI	EQ	44	SUTER P		(1)		On Ice	SVK 14 1	17 18 24	29 71
				ENG				(·)		0	SUI 50 4		
ЭK	59:00		SVK		92	KOSARISTAN A			- Goalkeeper in				
ЭK	60:00		SVK								SARISTAN	A - Goal	lkeeper
ЭK	60:00		SUI							out 50 NYF	FELER M	- Goalke	eper o
Goalkeeper	Record	s											-
Team : SVK							Team	: SU	II - Switzerland				
No. Name					S	OG SVS MIP	No. I	Vam	le .		SOG	SVS	MIP
92 KOSA		l Andrei				27 23 59:32			FELER Melvin		32	30	60:00
30 GODI		-							CLOUX Gauthier		02	00	55.50



THU 7 NOV 2019 START TIME 16:15 END TIME 18:32

ICE HOCKEY DEUTSCHLAND CUP ROUND ROBIN, GAME 1



Game Statistics

Team: S	SVK (blue)																				
Head Co	oach: RAMSAY Craig									Sh	ots	on G	ioal				Tim	ne on	Ice		
No. Pos.	. Name	G	Α	Р	PIM	FO+	FO-	FO+/	- FO%	1	2	3 O	T TS	+/-	1	2	3	ОТ	TOT	SHF	AVG
11 F	ZUZIN Peter	0	0	0	2	0	0	0	0.00	3	0	0	3	-1	4:53				12:17	21	0:35
14 D	CERESNAK Peter +C	0	0	0	2	0	0	0	0.00	1	0	0	1	-1		7:09			20:59	33	0:38
24 F	ZIGO Tomas	0	0	0	0	3	7	-4	30.00	0	1	0	1	-2		3:58			13:02	21	0:37
47 F	LUNTER Mario	0	0	0	0	0	0	0	0.00	0	2	0	2	-1		4:05	4:05		14:15	24	0:35
71 D	DALOGA Marek +A	0	0	0	0	0	0	0	0.00	2	1	2	5	-1	6:47	7:31	6:56		21:14	30	0:42
17 F	BUCEK Samuel	0	1	1	0	0	0	0	0.00	0	0	1	1	-2	5:52	3:48	5:56		15:36	23	0:40
18 F	KUDRNA Andrej	1	0	1	0	0	0	0	0.00	0	1	2	3	-1	4:38	3:33	5:07		13:18	21	0:38
22 D	CHOVAN Martin	0	0	0	0	0	0	0	0.00	1	1	0	2	-1	6:39	6:13	5:54		18:46	32	0:35
29 F	HRIVIK Marek +A (BP)	0	1	1	0	10	10	0	50.00	2	0	0	2	-1	5:06	5:05	6:30		16:41	23	0:43
64 D	KOCH Patrik	0	0	0	4	0	0	0	0.00	0	0	0	0	-1	6:24	4:51	6:53		18:08	29	0:37
12 F	GRIGER David	0	0	0	0	12	6	6	66.67	0	0	1	1	-1	3:51	4:38	5:46		14:15	21	0:40
21 F	SUKEL Jakub	0	0	0	0	0	1	-1	0.00	0	0	0	0	-1	4:31	4:27	4:05		13:03	21	0:37
23 F	LISKA Adam	0	0	0	0	1	0	1	100.00	0	0	0	0	-1	5:02	5:51	5:16		16:09	24	0:40
28 D	BODAK Martin	0	0	0	0	1	0	1	100.00	0	0	0	0	-1	6:38	6:07	3:51		16:36	26	0:38
44 D	ROSANDIC Mislav	0	1	1	0	0	1	-1	0.00	3	0	2	5	0	5:53	6:03	5:05		17:01	29	0:35
27 F	KRIVOSIK Filip	1	0	1	0	0	0	0	0.00	2	0	2	4	0	3:38	4:24	5:18		13:20	23	0:34
61 D	TRSKA Peter	0	0	0	0	0	0	0	0.00	0	0	0	0	-1	4:47	3:12	2:37		10:36	19	0:33
72 F	KOLLAR Andrej	0	0	0	0	0	0	0	0.00	0	0	1	1	0	0:00	0:00	0:00		0:00	0	0:00
81 F	SISOVSKY Peter	0	1	1	0	0	1	-1	0.00	0	1	0	1	+1	3:38	4:19	5:57		13:54	22	0:37
91 F	SUKEL Matus	0	0	0	0	5	5	0	50.00	0	0	0	0	0	4:33	5:12	5:34		15:19	24	0:38
30 GK	GODLA Denis	0	0	0	0					0	0	0	0								
92 GK	KOSARISTAN Andrej	0	0	0	0					0	0	0	0								
Total	·	2	4	6	8	32	31	1	50.79	14	7	11	32								

Team: S	SUI (white)																				
Head Co	oach: FISCHER Patrick									SI	hots	on G	oal				Tim	e on	Ice		
No. Pos	. Name	G	Α	Р	PIM	FO+	FO-	FO+/	- FO%	1	2	3 O	T TS	+/-	1	2	3	ОТ	TOT	SHF	AVG
44 F	SUTER Pius +A	1	1	2	0	3	1	2	75.00	0	1	1	2	0	7:30				20:05	33	0:36
51 D	PASCHOUD Claude-Curdin	0	0	0	0	0	0	0	0.00	0	0	0	0	+1		4:02			14:29	26	0:33
72 D	EGLI Dominik	0	0	0	0	0	0	0	0.00	1	0	0	1	+1		6:04			17:21	28	0:37
78 F	FAZZINI Luca	0	0	0	0	0	0	0	0.00	0	0	0	0	0		6:16			17:04	25	0:40
91 F	FUCHS Jason	1	0	1	2	11	6	5	64.71	1	2	0	3	0	6:04	6:49	4:25		17:18	27	0:38
18 F	PRASSL Raphael	1	0	1	0	5	10	-5	33.33	0	0	2	2	+1	5:37	4:21	7:59		17:57	27	0:39
25 D	KARRER Roger	0	0	0	0	0	0	0	0.00	0	0	0	0	0	4:49	3:24	3:41		11:54	23	0:31
27 D	RATHGEB Yannick	0	0	0	2	0	0	0	0.00	0	3	0	3	0	6:12	4:54	4:12		15:18	27	0:34
46 F	ROD Noah +C	0	1	1	0	0	0	0	0.00	1	2	1	4	+2	6:53	6:49	6:04		19:46	28	0:42
95 F	MOY Tyler	1	1	2	0	2	0	2	100.00	0	4	0	4	+2	5:21	5:15	3:42		14:18	22	0:39
31 F	MÜLLER Marco	0	0	0	2	9	9	0	50.00	0	0	1	1	+1		2:40			11:09	23	0:29
33 F	BERTAGGIA Alessio	1	0	1	0	0	0	0	0.00	0	1	0	1	+1	4:05	3:47	5:43		13:35	28	0:29
43 D	GLAUSER Andrea +A	0	2	2	0	0	1	-1	0.00	1	0	0	1	+1		4:05			13:27	26	0:31
59 F	SIMION Dario	0	0	0	0	0	0	0	0.00	1	1	1	3	0	3:48	3:58	4:11		11:57	22	0:32
84 D	KREIS Samuel	0	1	1	0	0	0	0	0.00	0	0	0	0	+1	4:16	3:54	5:38		13:48	27	0:30
11 F	MAILLARD Guillaume	0	0	0	2	0	0	0	0.00	1	0	0	1	0	3:28	4:29	3:25		11:22	19	0:35
58 D	LECOULTRE Simon	0	0	0	0	0	0	0	0.00	0	1	0	1	+1	3:50	4:08	5:36		13:34	26	0:31
61 D	HELDNER Fabian	0	1	1	0	0	0	0	0.00	0	0	0	0	+1	3:47	4:20	5:18		13:25	28	0:28
67 F	HISCHIER Luca	0	1	1	0	0	0	0	0.00	1	0	0	1	+1	4:02	3:41	3:22		11:05	23	0:28
77 F	BADER Thierry	0	0	0	0	1	5	-4	16.67	0	0	0	0	+1	3:29	4:59	3:09		11:37	20	0:34
32 GK	DESCLOUX Gauthier	0	0	0	0					0	0	0	0								
50 GK	NYFFELER Melvin (BP)	0	0	0	0					0	0	0	0								
Total		5	8	13	8	31	32	-1	49.21	7	15	6	28								

YAYLA ARENA



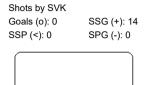
THU 7 NOV 2019 START TIME 16:15 END TIME 18:32



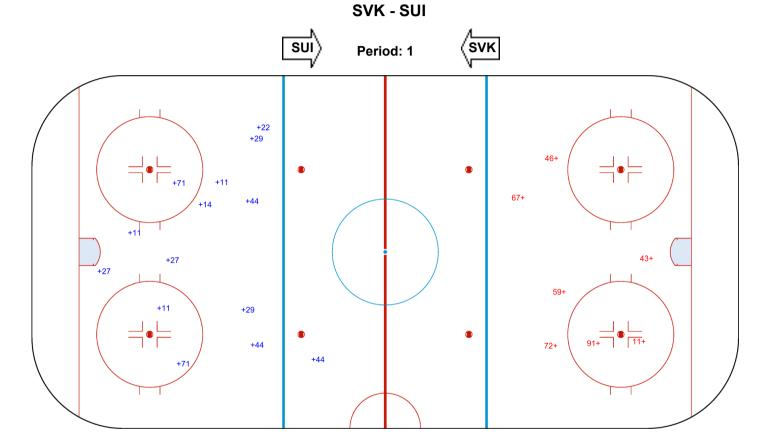
Legend: +/-Assistant captain (G) Goals in tournament Plus/minus net +A +C Captain ENG Empty net goal AVG Average time on ice / shift D Defence **Assists** Equal strength ET/Res Penalty end time/Result of game Forward FO- Face-offs lost FO% Face-offs won as percentage Face-offs won FO+/-Face-offs net G FO+ Goals Minutes in play (GK) **GK** Goalkeeper MIP Jersey number ОТ Overtime No. **Points** PIM Penalties in minutes Pos. Position **PPG** Power play goals Shots on goal SHF Number of shifts SHG Shorthanded goals SOG SVS Saves TOT Total **TPP** Time on power play TS Total shots



SHOT CHART



GK 50 of SUI



Shots by SUI Goals (o): 0 SSG (+): 7

SSP (>): 0 SPG (-): 0



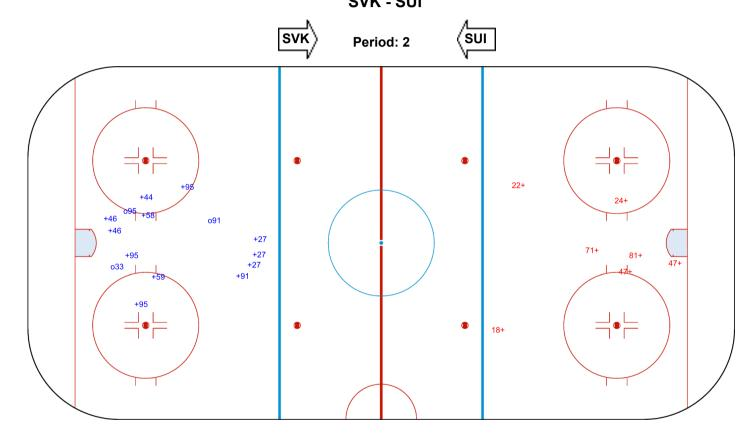
GK 92 of SVK

GK Goalkeeper SPG Shots past goal SSG Shots saved by goalkeeper SSP Shots saved by player	Leg	end:						
	GK		SPG		Shots saved by goalkeeper	SSP	Shots saved by player	



SHOT CHART SVK - SUI

GK 92 of SVK



Shots by SVK

Goals (o): 0 SSG (+): 7 SSP (>): 0 SPG (-): 0

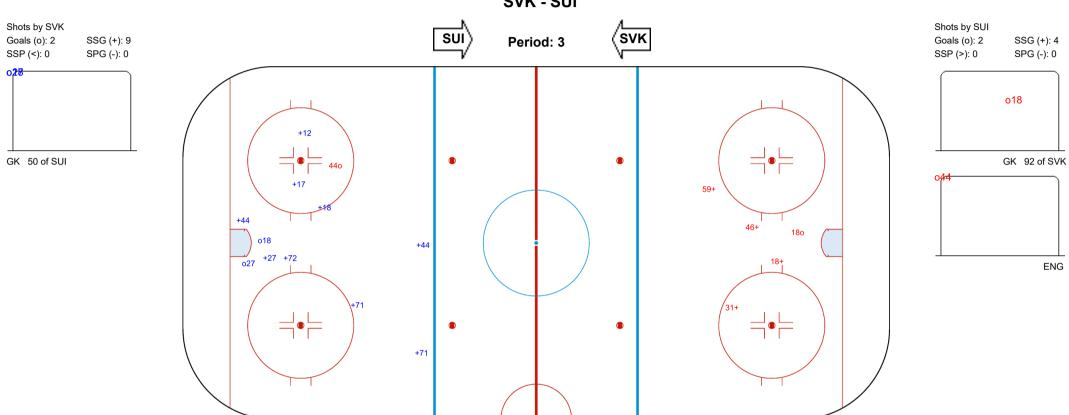


GK 50 of SUI

GK Goalkeeper SPG Shots past goal SSG Shots saved by goalkeeper SSP Shots saved by player	Legei	nd:					
	GK	Goalkeeper	SPG	SSG	Shots saved by goalkeeper	SSP	



SHOT CHART SVK - SUI



Legend:	:									
ENG	Empty net goal	GK	Goalkeeper	SPG	Shots past goal	SSG	Shots saved by goalkeeper	SSP	Shots saved by player	





FACE-OFF CHART SVK - SUI

PERIOD 1

SVK	SUI	SVK	SUI	SVK	SUI
Def. zone	Att. zone	Neutral zone		Att. zone	Def. zone
+ 29	- 77	- 24	+ 91	+ 23	- 43
- 12	+ 91	+ 29	- 18	- 91	+ 31
- 24	+ 77	- 29	+ 18	+ 12	- 77
- 21	+ 95	- 24	+ 44	- 12	+ 31
+ 12	- 77	- 12	+ 18	+ 91	- 91
		- 91	+ 31	+ 29	- 31
		- 29	+ 91	+ 29	- 18
				- 29	+ 91
				- 91	+ 31
				+ 91	- 31
				+ 24	- 18
2 / 40%	3 / 60%	1 / 14%	6 / 86%	7 / 64%	4 / 36%

Total wins all zones

SVK	SUI			
10 / 43%	13 / 57%			

PERIOD 2

SVK	SUI	SVK	SUI	SVK	SUI
Def. zone	Att. zone	Neutra	al zone	Att. zone	Def. zone
- 44	+ 91	+ 29	- 31	- 29	+ 31
+ 12	- 18	- 29	+ 31	- 91	+ 95
- 24	+ 91	+ 29	- 31	- 12	+ 91
+ 29	- 91	+ 12	- 31	+ 12	- 18
- 24	+ 44	- 81	+ 91	+ 29	- 18
- 29	+ 91	- 29	+ 18		
+ 12	- 31	+ 91	- 77		
		+ 12	- 91		
3 / 43%	4 / 57%	5 / 63%	3 / 37%	2 / 40%	3 / 60%

Total wins all zones

SVK	SUI			
10 / 50%	10 / 50%			

Total wins / period

Total wins / period

Total wins / period

PERIOD 3

SVK	SUI	SVK	SUI	SVK	SUI
Def. zone	Att. zone	Neutra	ıl zone	Att. zone	Def. zone
+ 24	- 77	- 29	+ 31	- 12	+ 18
+ 12	- 18	- 24	+ 91	+ 29	- 91
- 91	+ 31	+ 91	- 31	- 29	+ 31
		- 29	+ 91	+ 29	- 91
		+ 12	- 44	+ 12	- 18
		- 12	+ 44	+ 12	- 31
		+ 28	- 91		
		+ 24	- 18		
		- 24	+ 18		
		+ 12	- 31		
		+ 91	- 18		
2 / 67%	1 / 33%	6 / 55%	5 / 45%	4 / 67%	2 / 33%

Total wins all zones

SVK	SUI
12 / 60%	8 / 40%

TOTAL





	SVK	SUI		
	Def. zone	Att. zone		
Total wins / game	7 / 47%	8 / 53%		

SUI					
Neutral zone					
12 / 46% 14 / 54%					

SVK	SUI
Att. zone	Def. zone
13 / 59%	9 / 41%

Total wins					
all zo	ones				
SVK SUI					
32 / 51%	31 / 49%				

HEAD TO HEAD

		SUI											
	No.	18	31	43	44	77	91	95	Tot	wins SVK	Dz	Nz	Az
	12	4 - 2	4 - 1		1 - 1	2 - 0	1 - 2		18	12 67%	4 80%	4 67%	4 57%
	21							0 - 1	1	0 0%	0 0%		
	23			1 - 0					1	1 100%			1 100%
	24	2 - 1			0 - 2	1 - 1	0 - 3		10	3 30%	1 25%	1 20%	1 100%
svĸ	28						1 - 0		1	1 100%		1 100%	
	29	3 - 2	3 - 4			1 - 0	3 - 4		20	10 50%	2 67%	3 33%	5 63%
	44						0 - 1		1	0 0%	0 0%		
	81						0 - 1		1	0 0%		0 0%	
	91	1 - 0	2 - 4			1 - 0	1 - 0	0 - 1	10	5 50%	0 0%	3 75%	2 40%
	Tot	15	18	1	4	6	17	2	63	32 51%	7 47%	12 46%	13 59%
	wins SUI	5 33%	9 50%	0 0%	3 75%	1 17%	11 65%	2 100%	31 49%				
	Dz	1 17%	5 63%	0 0%		0 0%	2 40%	1 100%	9 41%				
	Nz	4 57%	3 38%		2 67%	0 0%	5 71%		14 54%				
	Az	0 0%	1 50%		1 100%	1 25%	4 80%	1 100%	8 53%				

Lege	end:								
Az	Attacking zone	Dz	Defending zone	No.	Jersey number	Nz	Neutral zone	Tot	Total face-offs played





GAME ROSTER

GER - RUS

94 TARASOV Daniil

Referees Linesmen

HOPPE Benjamin (GER), PIECHACZEK Daniel (GER) HURTIK Christoffer (GER), LAGUZOV Patrick (GER)

Goalkeepers

Team: GER

No. Name	GP	MIP	GA	svs	SOG	SVS%	GAA
31 TREUTLE Niklas	0	00:00	0	0	0	0.00	0.00
32 REICH Kevin	0	00:00	0	0	0	0.00	0.00
35 NIEDERBERGER Mathias	0	00:00	0	0	0	0.00	0.00

Team: RUS No. Name 1 TIKHOMIROV Andrei 0 00:00 0 0 0 0.00 0.00 30 KONOVALOV Ilya 0 00:00 0 0 0 0.00 0.00

00:00

0

0.00 0.00

Team Roster

Team:	GER (gold)							Team:	RUS (white)						
No. Pos		GP	G	Α	PTS	PIM	+/-	No. Pos	. Name	GP	G	Α	PTS	PIM	+/-
3 D	BITTNER Dominik	0	0	0	0	0	0	1 GK	TIKHOMIROV Andrei	0	0	0	0	0	
6 D	SACHER Mirko	0	0	0	0	0	0	5 D	YUDIN Dmitry	0	0	0	0	0	0
7 F	KASTNER Maximilian	0	0	0	0	0	0	6 D	ZAITSEV Yegor	0	0	0	0	0	0
9 F	BRUNNHUBER Tim	0	0	0	0	0	0	7 D	VOLKOV Artyom	0	0	0	0	0	0
11 D	NOWAK Marco	0	0	0	0	0	0	10 F	TOLCHINSKY Sergei	0	0	0	0	0	0
12 F	DUMONT Lucas	0	0	0	0	0	0	14 F	VORONIN Kirill	0	0	0	0	0	0
27 F	UVIRA Sebastian	0	0	0	0	0	0	15 F	TSYPLAKOV Maxim	0	0	0	0	0	0
31 GK	TREUTLE Niklas	0	0	0	0	0		16 F	KODOLA Vladislav	0	0	0	0	0	0
32 GK	REICH Kevin	0	0	0	0	0		19 F	IVANOV Georgy	0	0	0	0	0	0
35 GK	NIEDERBERGER Mathias	0	0	0	0	0		21 D	YERMAKOV Andrei	0	0	0	0	0	0
38 D	WAGNER Fabio	0	0	0	0	0	0	22 D	KUDAKO Vadim	0	0	0	0	0	0
41 D	MÜLLER Jonas	0	0	0	0	0	0	24 F	PORYADIN Pavel	0	0	0	0	0	0
49 F	KAMMERER Maximilian	0	0	0	0	0	0	26 F	VOVCHENKO Daniil	0	0	0	0	0	0
52 F	ZIEGLER Sven	0	0	0	0	0	0	30 GK	KONOVALOV Ilya	0	0	0	0	0	
55 F	SCHÜTZ Felix	0	0	0	0	0	0	44 D	PROVOLNEV Vladislav	0	0	0	0	0	0
59 F	WOLGEMUTH Tim	0	0	0	0	0	0	47 F	IGUMNOV Ivan	0	0	0	0	0	0
67 D	EBNER Bernhard	0	0	0	0	0	0	58 F	ILYIN Daniil	0	0	0	0	0	0
70 F	DAUBNER Maximilian	0	0	0	0	0	0	59 D	VORONKOV Yegor	0	0	0	0	0	0
77 F	FISCHBUCH Daniel	0	0	0	0	0	0	66 F	VERYAYEV Danil	0	0	0	0	0	0
79 D	UGBEKILE Colin	0	0	0	0	0	0	71 F	GREBENSHIKOV Svyatoslav	0	0	0	0	0	0
84 F	OBLINGER Alexander	0	0	0	0	0	0	73 D	SHEMEROV Alexander	0	0	0	0	0	0
85 D	BRANDT Marcel	0	0	0	0	0	0	83 F	BRYUKVIN Vladimir	0	0	0	0	0	0
86 F	PIETTA Daniel	0	0	0	0	0	0	88 D	KARPUKHIN Ilia	0	0	0	0	0	0
92 F	NOEBELS Marcel	0	0	0	0	0	0	91 F	GALIMOV Artyom	0	0	0	0	0	0
93 D	SEZEMSKY Simon	0	0	0	0	0	0	94 GK	TARASOV Daniil	0	0	0	0	0	
95 F	TIFFELS Frederik	0	0	0	0	0	0								
96 F	EDER Andreas	0	0	0	0	0	0								

Head Coach: SÖDERHOLM Toni Head Coach: BRATASH Oleg

Legend:

MIP

Α **Assists** D Defence GA Goals against

Minutes and seconds played

GAA Goals against as average per 60 minutes

No. Jersey number SOG Shots on goal

F Forward Goalkeeper GK PIM Penalties in minutes SVS Saves

G Goals GP

Games played Position Pos.

SVS% Saves in percentage

Plus/minus net

PTS Points



LINE-UPS

GER - RUS

Referees

HOPPE Benjamin (GER) , PIECHACZEK Daniel (GER)

Goalkeepers

Team: GER

No. Name

35 NIEDERBERGER Mathias

31 TREUTLE Niklas

Team Line-ups

Team: GER (gold)

No.	Pos.	Name
11	D	NOWAK Marco +C
67	D	EBNER Bernhard
77	F	FISCHBUCH Daniel
86	F	PIETTA Daniel +A
92	F	NOEBELS Marcel +A
38	D	WAGNER Fabio
93	D	SEZEMSKY Simon
7	F	KASTNER Maximilian
49	F	KAMMERER Maximilian
95	F	TIFFELS Frederik
6	D	SACHER Mirko
41	D	MÜLLER Jonas
27	F	UVIRA Sebastian
55	F	SCHÜTZ Felix
96	F	EDER Andreas
3	D	BITTNER Dominik
85	D	BRANDT Marcel
9	F	BRUNNHUBER Tim
52	F	ZIEGLER Sven
70	F	DAUBNER Maximilian
_		

Head Coach: SÖDERHOLM Toni

NOT DRESSED:

12 F DUMONT Lucas
32 GK REICH Kevin
59 F WOLGEMUTH Tim
79 D UGBEKILE Colin
84 F OBLINGER Alexander

Linesmen

HURTIK Christoffer (GER), LAGUZOV Patrick (GER)

Team: RUS

No. Name

30 KONOVALOV Ilya1 TIKHOMIROV Andrei

Team: RUS (white)

No Boo	Nama
No. Pos. 6 D 7 D 10 F 47 F 83 F	ZAITSEV Yegor VOLKOV Artyom
22 D 44 D 14 F 16 F 26 F	PROVOLNEV Vladislav VORONIN Kirill KODOLA Vladislav
5 D 21 D 19 F 24 F 71 F	YUDIN Dmitry +C YERMAKOV Andrei IVANOV Georgy PORYADIN Pavel GREBENSHIKOV Svyatoslav
59 D 88 D 15 F 58 F 66 F	VORONKOV Yegor KARPUKHIN Ilia TSYPLAKOV Maxim ILYIN Daniil +A VERYAYEV Danil

Head Coach: BRATASH Oleg

NOT DRESSED:

73 D SHEMEROV Alexander 91 F GALIMOV Artyom 94 GK TARASOV Daniil

Legend	:						
D	Defence	F	Forward	No.	Jersey number	Pos.	Position
+A	Assistant captain	+C	Captain				





GRAPHICAL LINE-UPS

GER - RUS

Referees

HOPPE Benjamin (GER), PIECHACZEK Daniel (GER)

Linesmen

HURTIK Christoffer (GER), LAGUZOV Patrick (GER)

Team: GER - Germany (gold)

Head Coach: SÖDERHOLM Toni

S1 35 NIEDERBERGER Mathias

31 TREUTLE Niklas

67 EBNER Bernhard S2 11 NOWAK Marco +C 92 NOEBELS Marcel +A 77 FISCHBUCH Daniel S6 S5 86 PIETTA Daniel +A 38 WAGNER Fabio 93 SEZEMSKY Simon 49 KAMMERER Maximilian 7 KASTNER Maximilian 95 TIFFELS Frederik 41 MÜLLER Jonas 6 SACHER Mirko 27 UVIRA Sebastian 96 EDER Andreas 55 SCHÜTZ Felix 85 BRANDT Marcel 3 BITTNER Dominik 70 DAUBNER Maximilian 9 BRUNNHUBER Tim 52 ZIEGLER Sven

Team: RUS - Russia (white) Head Coach: BRATASH Oleg

S1 30 KONOVALOV Ilya

1 TIKHOMIROV Andrei

S2 6 ZAITSEV Yegor S3 7 VOLKOV Artyom

S6 83 BRYUKVIN Vladimir +A S5	47 IGUMNOV Ivan	S4 10 TOLCHINSKY Sergei
22 KUDAKO V	'adim 44 PROVOL	.NEV Vladislav
14 VORONIN Kirill	16 KODOLA Vladislav	26 VOVCHENKO Daniil
21 YERMAKOV	Andrei 5 YUDIN	Dmitry +C
71 GREBENSHIKOV Svyatoslav	19 IVANOV Georgy	24 PORYADIN Pavel
88 KARPUKHI	N Ilia 59 VORO	NKOV Yegor
66 VERYAYEV Danil	58 ILYIN Daniil +A	15 TSYPLAKOV Maxim

Legend:					
Sn	Starting position	+A	Assistant captain	+C	Captain



THU 7 NOV 2019 START TIME 19:45 END TIME 21:57



GAME SUMMARY GFR - RUS 4 - 3 (1 - 2 . 2 - 1 . 1 - 0)

					GE	R - RUS 4 - 3 (1 - 2	2,2	? - 1 , 1 - 0)				
Spectators	Refe	rees						Lir	esmen				
3025	HOP	PE Benja	ımin (GE	R) , PIECH	IACZ	EK Daniel (GER)		HU	RTIK Christoffer (GER), LA	AGUZOV	Patrick (G	ER)	
Team Statist	tics												
Period		Score	9	svs		SOG	PI	М	TPP	ı	PPG	SH	G
1		1: 2	2	12 : 10		11 : 14	2 :	2	02:00 : 00:50	0): 0	0 :	0
2		2: 1	l	7: 9		11: 8	0:	4	02:11 : 01:10	1	: 0	0:	0
3		1: 0)	10 : 10		11 : 10	2:	0	00:00 : 01:30	0): 0	0:	0
Total		4: 3	3	29 : 29		33 : 32	4:	6	04:11 : 03:30	1	: 0	0:	0
1st Period													
Action	Time	ET/Res	Team	Туре	No.	Name		(G)	Name of Assistant(s) / Ad	ction Des	cription		
GK	00:00		GER		35	NIEDERBERGER M			- Goalkeeper in				
GK	00:00		RUS		30	KONOVALOV I			- Goalkeeper in				
Goal	04:21	0:1	RUS	EQ	24	PORYADIN P		(1)	19 IVANOV G	On Ice		38 77 86 92	
Penalty	09:19	11:19	RUS	2 min.	83	BRYUKVIN V			71 GREBENSHIKOV S - Tripping		RUS 30	5 19 22 24	+ /1
Goal	12:50	1:1	GER	EQ		PIETTA D		(1)	77 FISCHBUCH D	On Ice	GFR 35	3 77 85 86	3 92
-			0					(·)	92 NOEBELS M	0		14 16 22 26	
Goal	16:15	1:2	RUS	EQ	21	YERMAKOV A		(1)	26 VOVCHENKO D	On Ice	GER 35	6 41 77 86	92
									16 KODOLA V		RUS 30	14 16 21 22	2 26
Penalty	19:10	21:10	GER	2 min.	77	FISCHBUCH D			- Holding an opponent				
2nd Period													
Action	Time	ET/Res	Team	Type	No.	Name		(G)	Name of Assistant(s) / Ad	ction Des	cription		
Penalty	22:47	22:58	RUS	2 min.		YERMAKOV A			- Interference				
Goal	22:58	2:2	GER	PP1	93	SEZEMSKY S		(1)	86 PIETTA D	On Ice		27 77 86 92	*
Penalty	25:01	27:01	RUS	2 min.	71	GREBENSHIKOV S			77 FISCHBUCH D - Interference		RUS 30	58 59 66 88	5
Goal	34:25	3:2	GER	EQ	49	KAMMERER M		(1)	7 KASTNER M	On Ice	GER 35	6 7 41 49	96
								()	95 TIFFELS F		RUS 30	5 21 24 47	7 71
Goal	37:49	3:3	RUS	EQ	7	VOLKOV A		(1)	71 GREBENSHIKOV S	On Ice		7 11 49 67	
									47 IGUMNOV I		RUS 30	6 7 10 47	7 83
3rd Period													
Action	Time	ET/Res	Team	Туре	No.	Name		(G)	Name of Assistant(s) / Ad	ction Des	cription		
Goal	53:02	4:3	GER	EQ	55	SCHÜTZ F		(1)	3 BITTNER D 85 BRANDT M	On Ice		3 55 77 85 5 7 10 47	
Penalty	58:30	60:00	GER	2 min.	41	MÜLLER J			- Holding an opponent		1100 30	5 / 104/	00
Time-out	58:30		RUS						9 spp				
GK	60:00		GER							35 NIEI	DERBERG	SER M -	
											eper out		
GK	60:00		RUS							30 KON	IOVALOV	I - Goalkee	eper out
Goalkeeper	Record	s											

Team : GER - Germany Team: RUS - Russia

No. Name	SOG	svs	MIP	No. Name	SOG	svs	MIP
35 NIEDERBERGER Mathias	32	29	60:00	30 KONOVALOV Ilya	33	29	60:00
31 TREUTLE Niklas				1 TIKHOMIROV Andrei			

Game Statistics

Team : G	SER (gold)																				
Head Co	ach: SÖDERHOLM Toni									Sh	ots	on Go	al				Tim	ne on	Ice		
No. Pos.	Name	G	Α	Р	PIM	FO+	FO-	FO+/-	FO%	1	2	3 OT	TS	+/-	1	2	3	ОТ	TOT	SHF	AVG
11 D	NOWAK Marco +C	0	0	0	0	0	0	0	0.00	2	1	1	4	-1	4:33	6:38	4:12		15:23	23	0:40
67 D	EBNER Bernhard	0	0	0	0	0	0	0	0.00	0	0	0	0	-1	4:18	4:29	4:51		13:38	20	0:40
77 F	FISCHBUCH Daniel	0	2	2	2	0	0	0	0.00	0	1	1	2	0	4:41	6:00	4:04		14:45	23	0:38

YAYLA ARENA



THU 7 NOV 2019 START TIME 19:45 END TIME 21:57

ICE HOCKEY DEUTSCHLAND CUP ROUND ROBIN, GAME 2



Head Co	each: SÖDERHOLM Toni									SI	nots	on G	Goal				Tim	ne on	Ice		
No. Pos.	Name	G	Α	Р	PIM	FO+	FO-	FO+/	- FO%	1	2	3 C	T TS	+/-	1	2	3	ОТ	TOT	SHF	AVG
86 F	PIETTA Daniel +A	1	1	2	0	13	6	7	68.42	2	3	0	5	-1	5:26	5:25	5:30		16:21	27	0:36
92 F	NOEBELS Marcel +A	0	1	1	0	0	0	0	0.00	1	0	1	2	0	6:07	5:40	5:53		17:40	27	0:39
7 F	KASTNER Maximilian	0	1	1	0	9	6	3	60.00	0	2	1	3	0	5:27	5:31	5:42		16:40	21	0:47
38 D	WAGNER Fabio	0	0	0	0	0	0	0	0.00	0	0	0	0	-1	4:48	3:56	5:02		13:46	23	0:35
49 F	KAMMERER Maximilian	1	0	1	0	0	0	0	0.00	0	1	2	3	0	4:24	4:58	4:20		13:42	17	0:48
93 D	SEZEMSKY Simon	1	0	1	0	0	0	0	0.00	0	2	0	2	-1	5:03	4:37	4:11		13:51	25	0:33
95 F	TIFFELS Frederik (BP)	0	1	1	0	0	0	0	0.00	3	0	1	4	-1	5:31	5:51	5:11		16:33	21	0:47
6 D	SACHER Mirko	0	0	0	0	0	0	0	0.00	0	0	0	0	0	5:28	3:54	5:34		14:56	25	0:35
27 F	UVIRA Sebastian	0	0	0	0	0	0	0	0.00	0	0	0	0	0	6:01	5:29	4:49		16:19	23	0:42
41 D	MÜLLER Jonas	0	0	0	2	0	0	0	0.00	0	0	0	0	0	5:00	3:49	6:42		15:31	22	0:42
55 F	SCHÜTZ Felix	1	0	1	0	0	0	0	0.00	1	0	1	2	+1	4:56	4:42	4:24		14:02	18	0:46
96 F	EDER Andreas	0	0	0	0	6	2	4	75.00	0	0	0	0	+1	3:50	3:56	4:31		12:17	17	0:43
3 D	BITTNER Dominik	0	1	1	0	0	0	0	0.00	0	0	2	2	+2	3:20	5:38	4:05		13:03	22	0:35
9 F	BRUNNHUBER Tim	0	0	0	0	5	7	-2	41.67	1	0	0	1	0	5:01	4:06	4:03		13:10	18	0:43
52 F	ZIEGLER Sven	0	0	0	0	0	0	0	0.00	1	1	0	2	0	5:18	4:11	5:01		14:30	17	0:51
70 F	DAUBNER Maximilian	0	0	0	0	1	0	1	100.00	0	0	1	1	0	5:24	5:04	5:08		15:36	18	0:52
85 D	BRANDT Marcel	0	1	1	0	1	0	1	100.00	0	0	0	0	+2	3:46	4:29	4:55		13:10	23	0:34
31 GK	TREUTLE Niklas	0	0	0	0					0	0	0	0								
35 GK	NIEDERBERGER Mathias	0	0	0	0					0	0	0	0								
Total		4	8	12	4	35	21	14	62.50	11	11	11	33								

Team : F	RUS (white)																				
Head Co	each: BRATASH Oleg									Sh	ots	on G	oal				Tin	ne on	Ice		
No. Pos.	. Name	G	Α	Р	PIM	FO+	FO-	FO+/-	FO%	1	2	3 O	г тѕ	+/-	1	2	3	ОТ	TOT	SHF	AVG
6 D	ZAITSEV Yegor	0	0	0	0	0	0	0	0.00	0	0	0	0	+1	6:04	6:29	5:42		18:15	27	0:40
7 D	VOLKOV Artyom	1	0	1	0	0	0	0	0.00	1	1	0	2	0	4:01	6:13	4:47		15:01	23	0:39
10 F	TOLCHINSKY Sergei	0	0	0	0	0	0	0	0.00	0	1	2	3	0	4:55	3:49	5:41		14:25	20	0:43
47 F	IGUMNOV Ivan	0	1	1	0	6	10	-4	37.50	0	0	0	0	-1	5:41	4:48	6:30		16:59	26	0:39
83 F	BRYUKVIN Vladimir +A	0	0	0	2	0	0	0	0.00	1	0	0	1	0	4:44	4:29	7:16		16:29	23	0:43
14 F	VORONIN Kirill	0	0	0	0	0	0	0	0.00	0	1	0	1	0	4:13	6:12	5:30		15:55	26	0:36
16 F	KODOLA Vladislav (BP)	0	1	1	0	3	10	-7	23.08	1	1	0	2	0	5:42	5:39	6:12		17:33	26	0:40
22 D	KUDAKO Vadim	0	0	0	0	0	0	0	0.00	0	0	0	0	+1	6:21	4:19	4:46		15:26	25	0:37
26 F	VOVCHENKO Daniil	0	1	1	0	0	0	0	0.00	0	0	0	0	0	4:44	5:20	4:15		14:19	22	0:39
44 D	PROVOLNEV Vladislav	0	0	0	0	0	0	0	0.00	0	1	0	1	-1	4:36	4:07	4:10		12:53	21	0:36
5 D	YUDIN Dmitry +C	0	0	0	0	0	0	0	0.00	2	1	1	4	-1	4:40	4:05	4:48		13:33	22	0:36
19 F	IVANOV Georgy	0	1	1	0	5	6	-1	45.45	2	0	0	2	+1	5:08	4:47	5:05		15:00	23	0:39
21 D	YERMAKOV Andrei	1	0	1	2	0	0	0	0.00	2	0	1	3	0	5:58	2:33	5:58		14:29	26	0:33
24 F	PORYADIN Pavel	1	0	1	0	0	0	0	0.00	1	1	2	4	0	4:38	4:43	4:04		13:25	23	0:35
71 F	GREBENSHIKOV Svyatoslav	0	2	2	2	0	0	0	0.00	1	0	0	1	0	4:59	5:36	5:00		15:35	28	0:33
15 F	TSYPLAKOV Maxim	0	0	0	0	0	0	0	0.00	1	0	1	2	0	3:44	3:11	3:45		10:40	18	0:35
58 F	ILYIN Daniil +A	0	0	0	0	7	9	-2	43.75	1	0	0	1	0	3:59	4:28	4:11		12:38	25	0:30
59 D	VORONKOV Yegor	0	0	0	0	0	0	0	0.00	0	0	1	1	0	4:56	6:29	4:29		15:54	28	0:34
66 F	VERYAYEV Danil	0	0	0	0	0	0	0	0.00	1	1	1	3	0	4:25	4:26	3:55		12:46	22	0:34
88 D	KARPUKHIN Ilia	0	0	0	0	0	0	0	0.00	0	0	1	1	0	4:23	5:54	5:11		15:28	26	0:35
1 GK	TIKHOMIROV Andrei	0	0	0	0					0	0	0	0								
30 GK	KONOVALOV Ilya	0	0	0	0					0	0	0	0								
Total		3	6	9	6	21	35	-14	37.50	14	8	10	32								

YAYLA ARENA



THU 7 NOV 2019 START TIME 19:45 END TIME 21:57



Legend: (G) Goals in tournament does not count for Plus/minus +/-Plus/minus net +A Assistant captain +C Captain Α **Assists AVG** Average time on ice / shift D Defence **EQ** Equal strength Penalty end time/Result of game FO- Face-offs lost ET/Res F Forward FO% Face-offs won as percentage FO+ Face-offs won FO+/-Face-offs net G Goals **OT** Overtime **GK** Goalkeeper Minutes in play (GK) No. MIP Jersey number Points PIM Penalties in minutes Pos. Position PP1 Power play - 1 player PPG Power play goals SHF Number of shifts SHG Shorthanded goals SOG Shots on goal SVS Saves TOT Total **TPP** Time on power play TS Total shots

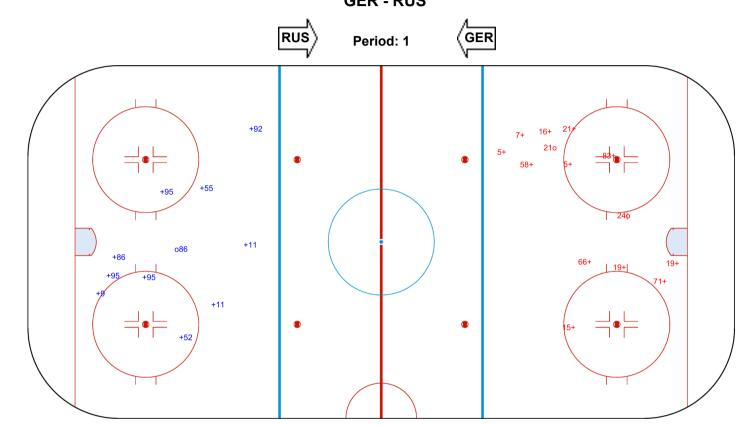


Shots by GER

THU 7 NOV 2019 START TIME 19:45

SHOT CHART GER - RUS





Shots by RUS

Goals (o): 2 SSG (+): 12 SSP (>): 0 SPG (-): 0



GK 35 of GER

Legend:								
GK	Goalkeeper	SPG	Shots past goal	SSG	Shots saved by goalkeeper	SSP	Shots saved by player	

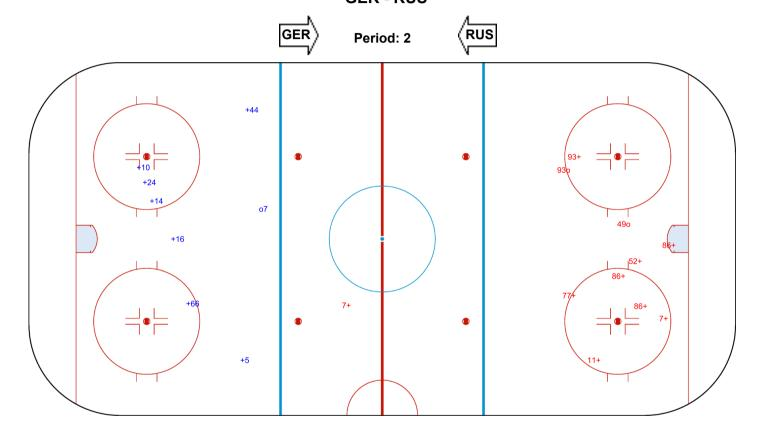


SHOT CHART GER - RUS

Shots by RUS Goals (o): 1 SSG (+): 7 SSP (<): 0 SPG (-): 0

ο7

GK 35 of GER



Shots by GER

Goals (o): 2 SSG (+): 9 SSP (>): 0 SPG (-): 0



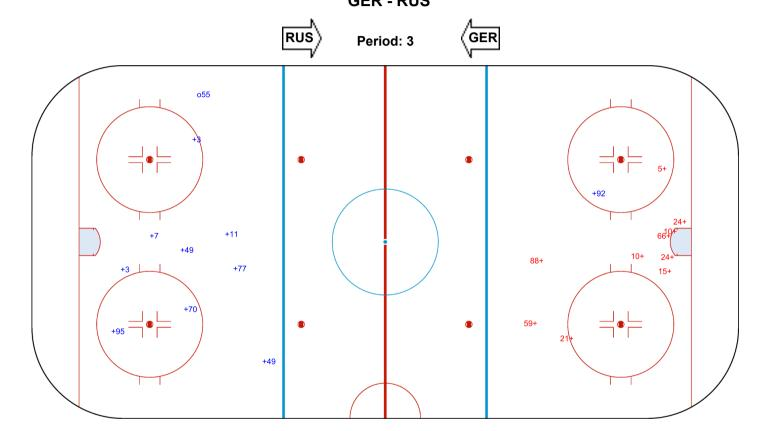
GK 30 of RUS

Legend	Legend:							
GK	Goalkeeper	SPG	Shots past goal	SSG	Shots saved by goalkeeper	SSP	Shots saved by player	



SHOT CHART GER - RUS

GK 30 of RUS



Shots by RUS

Goals (o): 0 SSG (+): 10 SSP (>): 0 SPG (-): 0



GK 35 of GER

GK Goalkeeper SPG Shots past goal SSG Shots saved by goalkeeper SSP Shots saved by player	Legei	nd:					
	GK	Goalkeeper	SPG	SSG	Shots saved by goalkeeper	SSP	





FACE-OFF CHART GER - RUS

PERIOD 1

GER	RUS	GER	RUS	GER	RUS
Def. zone	Att. zone	Neutra	al zone	Att. zone	Def. zone
- 9	+ 47	- 86	+ 47	+ 96	- 19
+ 86	- 58	- 7	+ 58	+ 86	- 16
- 9	+ 58	+ 86	- 58		
+ 86	- 19	- 96	+ 19		
- 7	+ 58	- 9	+ 47		
- 7	+ 47	- 7	+ 47		
+ 7	- 47	+ 7	- 47		
+ 7	- 19	+ 9	- 16		
- 86	+ 58				
4 / 44%	5 / 56%	3 / 38%	5 / 62%	2 / 100%	0 / 0%

Total wins all zones

GER	RUS
9 / 47%	10 / 53%

Total wins / period

PERIOD 2

GER	RUS	GER	RUS	GER	RUS
Def. zone	Att. zone	Neutra	al zone	Att. zone	Def. zone
+ 70	- 16	+ 7	- 47	- 86	+ 16
- 86	+ 19	+ 86	- 19	+ 86	- 58
+ 85	- 16	+ 7	- 47	- 9	+ 16
- 96	+ 58	+ 86	- 47	+ 86	- 58
+ 96	- 19	+ 96	- 58	+ 86	- 47
- 7	+ 19	+ 9	- 47	+ 7	- 16
+ 86	- 58	- 9	+ 16	- 7	+ 58
		+ 9	- 16	+ 86	- 16
4 / 57%	3 / 43%	7 / 88%	1 / 12%	5 / 63%	3 / 37%

Total wins all zones

GER	RUS
16 / 70%	7 / 30%

Total wins / period

PERIOD 3

GER	RUS	GER	RUS	GER	RUS
Def. zone	Att. zone	Neutra	al zone	Att. zone	Def. zone
+ 96	- 58	+ 86	- 47	+ 7	- 19
+ 96	- 47	- 9	+ 47	- 9	+ 19
+ 7	- 58	+ 9	- 16	+ 7	- 16
+ 9	- 16			+ 96	- 58
+ 86	- 47			- 86	+ 58
				- 86	+ 19
5 / 100%	0 / 0%	2 / 67%	1 / 33%	3 / 50%	3 / 50%

Total wins all zones

GER	RUS	
10 / 71%	4 / 29%	

Total wins / period

TOTAL

	GER	RUS
	Def. zone	Att. zone
Total wins / game	13 / 62%	8 / 38%

GER	RUS				
Neutral zone					
12 / 63%	7 / 37%				

G	ER	RUS	
Att.	zone	Def. zone	
10 /	63%	6 / 37%	

Total wins							
all zones							
GER RUS							
35 / 63%	21 / 37%						





HEAD TO HEAD

			RUS							
	No.	16	19	47	58	Tot	wins GER	Dz	Nz	Az
	7	2 - 0	2 - 1	4 - 2	1 - 3	15	9 60%	3 50%	3 60%	3 75%
	9	4 - 2	0 - 1	1 - 3	0 - 1	12	5 42%	1 33%	4 57%	0 0%
	70	1 - 0				1	1 100%	1 100%		
GER	85	1 - 0				1	1 100%	1 100%		
	86	2 - 1	2 - 2	4 - 1	5 - 2	19	13 68%	4 67%	4 80%	5 63%
	96		2 - 1	1 - 0	3 - 1	8	6 75%	3 75%	1 50%	2 100%
	Tot	13	11	16	16	56	35 63%	13 62%	12 63%	10 63%
	wins RUS	3 23%	5 45%	6 38%	7 44%	21 37%		•		
	Dz	2 33%	2 50%	0 0%	2 40%	6 37%				
	Nz	1 25%	1 50%	4 40%	1 33%	7 37%				
	Az	0 0%	2 40%	2 40%	4 50%	8 38%				

Leg	Legend:									
Az	Attacking zone	Dz	Defending zone	No.	Jersey number	Nz	Neutral zone	Tot	Total face-offs played	



SAT 9 NOV 2019 START TIME 13:00

GAME ROSTER

GER - SUI

Referees

KOHLMÜLLER Lukas (GER), WESTHAUS Volker (GER)

JÜRGENS Kai (GER), PONOMARJOW Nicolaj (GER)

Goalkeepers

Team: GER

No. Name	GP	MIP	GA	svs	SOG	SVS%	GAA
31 TREUTLE Niklas	1	00:00	0	0	0	0.00	0.00
32 REICH Kevin	0	00:00	0	0	0	0.00	0.00
35 NIEDERBERGER Mathias	1	60:00	3	29	32	90.62	3.00

Team: SUI

Linesmen

No. Name	GP	MIP	GA	svs	SOG	SVS%	GAA
1 van POTTELBERGHE	0	00:00	0	0	0	0.00	0.00
Joren							
32 DESCLOUX Gauthier	1	00:00	0	0	0	0.00	0.00
50 NYFFELER Melvin	1	60:00	2	30	32	93.75	2.00

Team Roster

Team: GER (gold)

Team:	(8)								
No. Po	s. Name	GP	G	Α	PTS	PIM	+/-		
3 D	BITTNER Dominik	1	0	1	1	0	+2		
6 D	SACHER Mirko	1	0	0	0	0	0		
7 F	KASTNER Maximilian	1	0	1	1	0	0		
9 F	BRUNNHUBER Tim	1	0	0	0	0	0		
11 D	NOWAK Marco	1	0	0	0	0	-1		
12 F	DUMONT Lucas	0	0	0	0	0	0		
27 F	UVIRA Sebastian	1	0	0	0	0	0		
31 GK	TREUTLE Niklas	1	0	0	0	0			
32 GK	REICH Kevin	0	0	0	0	0			
35 GK	NIEDERBERGER Mathias	1	0	0	0	0			
38 D	WAGNER Fabio	1	0	0	0	0	-1		
41 D	MÜLLER Jonas	1	0	0	0	2	0		
49 F	KAMMERER Maximilian	1	1	0	1	0	0		
52 F	ZIEGLER Sven	1	0	0	0	0	0		
55 F	SCHÜTZ Felix	1	1	0	1	0	+1		
59 F	WOLGEMUTH Tim	0	0	0	0	0	0		
67 D	EBNER Bernhard	1	0	0	0	0	-1		
70 F	DAUBNER Maximilian	1	0	0	0	0	0		
77 F	FISCHBUCH Daniel	1	0	2	2	2	0		
79 D	UGBEKILE Colin	0	0	0	0	0	0		
84 F	OBLINGER Alexander	0	0	0	0	0	0		
85 D	BRANDT Marcel	1	0	1	1	0	+2		
86 F	PIETTA Daniel	1	1	1	2	0	-1		
92 F	NOEBELS Marcel	1	0	1	1	0	0		

Team: SUI (red)

No. Pos	. Name	GP	G	Α	PTS	PIM	+/-
1 GK	van POTTELBERGHE Joren	0	0	0	0	0	
11 F	MAILLARD Guillaume	1	0	0	0	2	0
18 F	PRASSL Raphael	1	1	0	1	0	+1
25 D	KARRER Roger	1	0	0	0	0	0
27 D	RATHGEB Yannick	1	0	0	0	2	0
31 F	MÜLLER Marco	1	0	0	0	2	+1
32 GK	DESCLOUX Gauthier	1	0	0	0	0	
33 F	BERTAGGIA Alessio	1	1	0	1	0	+1
43 D	GLAUSER Andrea	1	0	2	2	0	+1
44 F	SUTER Pius	1	1	1	2	0	0
46 F	ROD Noah	1	0	1	1	0	+2
50 GK	NYFFELER Melvin	1	0	0	0	0	
51 D	PASCHOUD Claude-Curdin	1	0	0	0	0	+1
56 F	JÄGER Ken	0	0	0	0	0	0
58 D	LECOULTRE Simon	1	0	0	0	0	+1
59 F	SIMION Dario	1	0	0	0	0	0
61 D	HELDNER Fabian	1	0	1	1	0	+1
67 F	HISCHIER Luca	1	0	1	1	0	+1
72 D	EGLI Dominik	1	0	0	0	0	+1
77 F	BADER Thierry	1	0	0	0	0	+1
78 F	FAZZINI Luca	1	0	0	0	0	0
84 D	KREIS Samuel	1	0	1	1	0	+1
91 F	FUCHS Jason	1	1	0	1	2	0
95 F	MOY Tyler	1	1	1	2	0	+2
98 F	MIRANDA Marco	0	0	0	0	0	0

EDER Andreas Head Coach: SÖDERHOLM Toni

SEZEMSKY Simon

TIFFELS Frederik

Head Coach: FISCHER Patrick

Legend:

MIP

93 D

95 F

96 F

Α **Assists** D GΑ Goals against Minutes and seconds played

Defence GAA Goals against as average per 60 minutes No. Jersey number

0 1

0 0 1

0

F Forward Goalkeeper GK PIM Penalties in minutes SVS Saves

G Goals

GP Games played Position Pos.

PTS Points Plus/minus net -1

0 -1

0



SAT 9 NOV 2019 START TIME 13:00

LINE-UPS

GER - SUI

Referees

KOHLMÜLLER Lukas (GER), WESTHAUS Volker (GER)

Linesmen

JÜRGENS Kai (GER) , PONOMARJOW Nicolaj (GER)

Goalkeepers

Team: GER

No. Name

31 TREUTLE Niklas

32 REICH Kevin

Team Line-ups

Team: GER (gold)

No. Pos	. Name
11 D	NOWAK Marco +C
67 D	EBNER Bernhard
77 F	FISCHBUCH Daniel
86 F	PIETTA Daniel +A
92 F	NOEBELS Marcel +A
38 D	WAGNER Fabio
93 D	SEZEMSKY Simon
7 F	KASTNER Maximilian
49 F	KAMMERER Maximilian
95 F	TIFFELS Frederik
41 D	MÜLLER Jonas
79 D	UGBEKILE Colin
12 F	DUMONT Lucas
55 F	SCHÜTZ Felix
84 F	OBLINGER Alexander
3 D	BITTNER Dominik
85 D	BRANDT Marcel
59 F	WOLGEMUTH Tim
70 F	DAUBNER Maximilian
96 F	EDER Andreas

Head Coach: SÖDERHOLM Toni

NOT DRESSED:

6 D SACHER Mirko 9 F BRUNNHUBER Tim

27 F UVIRA Sebastian

35 GK NIEDERBERGER Mathias

52 F ZIEGLER Sven

Team: SUI No. Name

1 van POTTELBERGHE Joren

50 NYFFELER Melvin

Team: SUI (red)

No. Pos	. Name
51 D	PASCHOUD Claude-Curdin
72 D	EGLI Dominik
44 F	SUTER Pius +A
78 F	FAZZINI Luca
91 F	FUCHS Jason
25 D	KARRER Roger
27 D	RATHGEB Yannick
18 F	PRASSL Raphael
46 F	ROD Noah +C
95 F	MOY Tyler
43 D	GLAUSER Andrea +A
84 D	KREIS Samuel
31 F	MÜLLER Marco
33 F	BERTAGGIA Alessio
59 F	SIMION Dario
58 D	LECOULTRE Simon
61 D	HELDNER Fabian
11 F	MAILLARD Guillaume
75 F	JÄGER Ken
77 F	BADER Thierry

Head Coach: FISCHER Patrick

NOT DRESSED:

32 GK DESCLOUX Gauthier 67 F HISCHIER Luca 98 F MIRANDA Marco

Legen	Legend:								
D	Defence	F	Forward	No.	Jersey number	Pos.	Position		
+A	Assistant captain	+C	Captain						



SAT 9 NOV 2019 START TIME 13:00



GRAPHICAL LINE-UPS

GER - SUI

Referees

KOHLMÜLLER Lukas (GER), WESTHAUS Volker (GER)

Linesmen

JÜRGENS Kai (GER), PONOMARJOW Nicolaj (GER)

11 NOWAK Marco +C

Team: GER - Germany (gold)

Head Coach: SÖDERHOLM Toni

S1 31 TREUTLE Niklas
32 REICH Kevin

S2

92 NOEBELS Marcel +A 77 FISCHBUCH Daniel S6 S5 86 PIETTA Daniel +A 38 WAGNER Fabio 93 SEZEMSKY Simon 49 KAMMERER Maximilian 7 KASTNER Maximilian 95 TIFFELS Frederik 41 MÜLLER Jonas 79 UGBEKILE Colin 12 DUMONT Lucas 55 SCHÜTZ Felix 84 OBLINGER Alexander 85 BRANDT Marcel 3 BITTNER Dominik 59 WOLGEMUTH Tim 96 EDER Andreas 70 DAUBNER Maximilian

Team: SUI - Switzerland (red) Head Coach: FISCHER Patrick

67 EBNER Bernhard

S1 1 van POTTELBERGHE Joren

50 NYFFELER Melvin

S2 51 PASCHOUD Claude-Curdin S3 72 EGLI Dominik

S4 44 SUTER Pius +A	S6 91 FUCHS Jason	S5 78 FAZZINI Luca
25 KARF	RER Roger 27 RA	THGEB Yannick
46 ROD Noah +C	18 PRASSL Raphael	95 MOY Tyler
84 KRE	IS Samuel 43 GLA	USER Andrea +A
33 BERTAGGIA Alessio	31 MÜLLER Marco	59 SIMION Dario
58 LECOU	JLTRE Simon 61 HE	ELDNER Fabian
11 MAILLARD Guillaume	77 BADER Thierry	75 JÄGER Ken

Legend:	Legend:							
Sn	Starting position	+A	Assistant captain	+C	Captain			



SAT 9 NOV 2019 START TIME 13:00 END TIME 15:29



GAME SUMMARY

GER - SUI 3 - 4 (1 - 0 , 0 - 1 , 2 - 2 , 0 - 1)

Spectators	Referees								esmen											
6217	KOHLMÜLLER Lukas (GER) , WESTHAUS Volker (GE						JÜRGENS Kai (GER) , PONOMARJOW Nicolaj (GER)													
Γeam Statist	tics									_										
Period			Score SVS SOG			PI	M	TPP	PP			HG								
1		1: ()	8 : 10		11: 8	2:	4	01:52 : 02:00	1:	0	0	: 0							
2		0: 1		12: 9)	9 : 13	4 :	6	04:34 : 00:31	0:	1	0	: 0							
3		2: 2	2	7: 9)	11: 9	0 :	0	00:00 : 00:00	0:	0	0	: 0							
OT		0: 1	1	2: 2		2: 3	0 :	0	00:00 : 00:00	0:	0		: 0							
Total		3: 4	4	29:30)	33 : 33	6 :	10	06:26 : 02:31	1:	1	0	: 0							
1st Period																				
Action	Time	ET/Res	Team	Type	No.	Name		(G)	Name of Assistant(s) / A	ction Descri	ption									
GK	00:00		GER		31	TREUTLE N			- Goalkeeper in											
GK	00:00		SUI		1	van POTTELBERGHE	J		- Goalkeeper in											
Penalty Cool	02:04	03:51	SUI GER	2 min. PP1	58 95	LECOULTRE S			- Interference	On Ice GER 31 7 11 49 5										
Goal	03:51	1:0	GER	PP1	95	TIFFELS F		(1)	7 KASTNER M 49 KAMMERER M	Office G	3 46 51 (
Penalty	07:00	09:00	GER	2 min.	11	NOWAK M			- Tripping											
Penalty	19:55	21:55	SUI	2 min.	44	SUTER P			- Slashing											
2nd Period																				
Action	Time	ET/Res	Team	Туре	No	Name		(G)	Name of Assistant(s) / A	ction Descri	ntion									
Penalty	28:48	30:48	GER	2 min.		NOWAK M			- Roughing		puon									
Penalty	28:48	30:48	SUI	2 min.		BERTAGGIA A			- Roughing / Served by: 75	5 JÄGER K										
Penalty	28:48	32:48	SUI	2 min.	33	BERTAGGIA A			- Roughing											
Penalty	30:17	32:09	GER	2 min.		SEZEMSKY S			- Holding an opponent											
Goal	32:09	1:1	SUI	PP1	46	ROD N		(1)	78 FAZZINI L	On Ice G										
Penalty	37:25	39:25	SUI	2 min.	25	KARRER R			44 SUTER P - Holding an opponent	S	UI 12	7 44 46	// /8							
3rd Period									0 11											
Action	Timo	ET/Res	Team	Typo	No	Name		(G)	Name of Assistant(s) / A	ction Doscri	ntion									
Goal	41:15	1 : 2	SUI	Type		SUTER P		(G) (2)	72 EGLI D	On Ice G	•	7 38 40 (33 05							
Joan	41.10	1.2	001			OOTEKT		(2)	51 PASCHOUD CC			1 51 72 °								
Goal	47:22	2:2	GER	EQ	86	PIETTA D		(2)	77 FISCHBUCH D	On Ice G										
									92 NOEBELS M			4 51 72								
Goal	50:13	3:2	GER	EQ	77	FISCHBUCH D		(1)	86 PIETTA D	On Ice G										
Cool	52:09	2.2	SUI	EQ	70	FAZZINI L		(1)	11 NOWAK M 91 FUCHS J	5 31 44										
Goal	52.09	3:3	301	EQ	10	FAZZINI L		(1)	44 SUTER P	On Ice G	UI 13									
ime-out	58:36		SUI						110012111	· ·	0	, , , , , ,	0110							
Overtime																				
Action	Time	ET/Res	Team	Туре	No	Name		(G)	Name of Assistant(s) / A	ction Descri	intion									
Goal	64:59	3:4	SUI	EQ		SUTER P		(3)	46 ROD N	On Ice G	•	1 77 86								
.	000	•	00.		• • •	00.2		(0)	72 EGLI D		UI 14									
ЭK	64:59		GER							31 TREUT	ΓLE N - G	oalkeep	er out							
ЭK	64:59		SUI							1 van PC		RGHE	l -							
										Goalkeepe	er out									
Goalkeeper	Record	s																		
Team : GER	R - Germ	nany				•	Team	: SL	II - Switzerland											
No. Name					S	OG SVS MIP	No.	Nam	ie		SOG	SVS	MIP							
31 TREU		las				33 29 64:59			POTTELBERGHE Joren		33	30	64:59							
	H Kevin								FELER Melvin											



SAT 9 NOV 2019 START TIME 13:00 END TIME 15:29

ICE HOCKEY DEUTSCHLAND CUP ROUND ROBIN, GAME 3



Game Statistics

Team : GER (gold)																						
Head Coach: SÖDERHOLM Toni							Sh	ots	on	Goa	ı		Time on Ice									
No. Pos. Name		G	Α	Р	PIM	FO+	FO-	FO+/-	FO%	1	2	3 (ОТ	TS	+/-	1	2	3	ОТ	TOT	SHF	AVG
11 D	NOWAK Marco +C	0	1	1	4	0	0	0	0.00	1	2	0	0	3	0	5:07	5:42	4:18	1:21	16:28	24	0:41
67 D	EBNER Bernhard	0	0	0	0	0	0	0	0.00	0	1	0	0	1	0	4:30	2:56		0:36	12:13	19	0:38
77 F	FISCHBUCH Daniel (BP)	1	1	2	0	0	0	0	0.00	2	1	4	0	7	+1		7:08		0.00		23	0:44
86 F	PIETTA Daniel +A	1	1	2	0	11	9	2	55.00	0	0	3	1	4	+1				1:16		24	0:46
92 F	NOEBELS Marcel +A	0	1	1	0	0	0	0	0.00	0	0	1	0	1	+2	5:45	7:06	5:22	1:25	19:38	25	0:47
7 F	KASTNER Maximilian	0	1	1	0	12	9	3	57.14	1	0	1	0	2	-1	6:25	4:54	5:36	1:42	18:37	23	0:48
38 D	WAGNER Fabio	0	0	0	0	0	0	0	0.00	0	0	0	0	0	+1	4:39	3:05	4:52	0:52	13:28	19	0:42
49 F	KAMMERER Maximilian	0	1	1	0	0	0	0	0.00	0	0	0	0	0	-1	6:00	3:47	5:57	0:35	16:19	18	0:54
93 D	SEZEMSKY Simon	0	0	0	2	0	0	0	0.00	2	0	0	0	2	+1	5:20	7:00	5:08	0:35	18:03	25	0:43
95 F	TIFFELS Frederik	1	0	1	0	0	0	0	0.00	2	1	1	0	4	-1	6:27	5:25	6:00	1:23	19:15	23	0:50
12 F	DUMONT Lucas	0	0	0	0	0	0	0	0.00	0	0	0	0	0	0	5:47	3:02	3:27	0:00	12:16	17	0:43
41 D	MÜLLER Jonas	0	0	0	0	0	0	0	0.00	0	1	0	0	1	-1		4:15	5:47	0:00	14:37	16	0:54
55 F	SCHÜTZ Felix	0	0	0	0	6	4	2	60.00	0	2	0	0	2	-1					17:13	23	0:44
79 D	UGBEKILE Colin	0	0	0	0	0	0	0	0.00	1	0	0	0	1	0	3:45	4:07	5:16	0:00	13:08	17	0:46
84 F	OBLINGER Alexander	0	0	0	0	0	0	0	0.00	1	0	0	0	1	-1	4:25	3:57	4:19	0:00	12:41	16	0:47
3 D	BITTNER Dominik	0	0	0	0	0	0	0	0.00	0	0	0	0	0	0	5:38	3:33	4:38	0:00	13:49	19	0:43
59 F	WOLGEMUTH Tim	0	0	0	0	0	0	0	0.00	0	0	1	0	1	-1	2:45	4:10	3:56	0:00	10:51	15	0:43
70 F	DAUBNER Maximilian	0	0	0	0	1	1	0	50.00	0	0	0	0	0	0	3:36	3:59	3:24	0:00	10:59	15	0:43
85 D	BRANDT Marcel	0	0	0	0	0	0	0	0.00	0	1	0	1	2	-1	3:55	3:20	5:25	0:41	13:21	18	0:44
96 F	EDER Andreas	0	0	0	0	5	5	0	50.00	1	0	0	0	1	-1	4:23	7:49	4:05	0:00	16:17	21	0:46
31 GK	TREUTLE Niklas	0	0	0	0					0	0	0	0	0								
32 GK	REICH Kevin	0	0	0	0					0	0	0	0	0								
Total		3	6	9	6	35	28	7	55.56	11	9	11	2	33								

Team : SUI (red)																						
Head Coach: FISCHER Patrick								Shots on Goal						Time on Ice								
No. Pos.	. Name	G	Α	Р	PIM	FO+	FO-	FO+/	- FO%	1	2	3	ОТ	TS	+/-	1	2	3	ОТ	TOT	SHF	AVG
44 F	SUTER Pius +A (BP)	2	2	4	2	1	0	1	100.00	1	1	2	1	5	+1		6:46			21:14	32	0:39
51 D	PASCHOUD Claude-Curdin	0	1	1	0	0	0	0	0.00	0	2	0	0	2	0	5:48		6:59	0:00	17:36	29	0:36
72 D	EGLI Dominik	0	2	2	0	0	0	0	0.00	1	3	0	1	5	+1	6:01	3:09	6:40	2:16	18:06	32	0:33
78 F	FAZZINI Luca	1	1	2	0	0	0	0	0.00	0	0	1	0	1	0	6:28	4:15	5:12	0:00	15:55	23	0:41
91 F	FUCHS Jason	0	1	1	0	7	11	-4	38.89	0	1	1	0	2	-1	6:47	4:54	6:25	0:59	19:05	27	0:42
18 F	PRASSL Raphael	0	0	0	0	9	9	0	50.00	1	1	0	0	2	0	4:49	5:14	5:03	1:18	16:24	29	0:33
25 D	KARRER Roger	0	0	0	2	0	0	0	0.00	0	0	0	0	0	-1	4:33	3:21	6:26	0:00	14:20	21	0:40
27 D	RATHGEB Yannick	0	0	0	0	0	0	0	0.00	2	0	0	0	2	0	5:25	4:08	1:19	0:00	10:52	15	0:43
46 F	ROD Noah +C	1	1	2	0	0	0	0	0.00	0	2	0	1	3	+1	6:12	6:44	5:32	1:37	20:05	35	0:34
95 F	MOY Tyler	0	0	0	0	1	1	0	50.00	0	0	1	0	1	0	4:31	3:42	7:17	1:33	17:03	28	0:36
31 F	MÜLLER Marco	0	0	0	0	5	9	-4	35.71	0	1	1	0	2	-1	4:22	4:34	5:33	0:38	15:07	25	0:36
33 F	BERTAGGIA Alessio	0	0	0	4	0	0	0	0.00	0	0	1	0	1	+1	4:05	5:23	4:18	1:44	15:30	27	0:34
43 D	GLAUSER Andrea +A	0	0	0	0	0	0	0	0.00	0	0	0	0	0	0	4:15	5:04	0:00	0:00	9:19	17	0:32
59 F	SIMION Dario	0	0	0	0	0	0	0	0.00	0	0	0	0	0	0	4:06	1:30	3:35	0:00	9:11	16	0:34
84 D	KREIS Samuel	0	0	0	0	0	0	0	0.00	0	0	0	0	0	0	4:39	7:03	7:54	1:17	20:53	37	0:33
11 F	MAILLARD Guillaume	0	0	0	0	1	0	1	100.00	2	0	1	0	3	0	4:21	3:12	3:27	0:00	11:00	16	0:41
58 D	LECOULTRE Simon	0	0	0	2	0	0	0	0.00	0	0	0	0	0	+1	3:14	5:52	5:45	1:21	16:12	28	0:34
61 D	HELDNER Fabian	0	0	0	0	1	0	1	100.00	0	0	0	0	0	+1	4:20	5:46	5:33	0:00	15:39	30	0:31
75 F	JÄGER Ken	0	0	0	0	0	0	0	0.00	1	1	1	0	3	0	3:58	3:35	2:28	0:00	10:01	15	0:40
77 F	BADER Thierry	0	0	0	0	3	5	-2	37.50	0	1	0	0	1	0	4:03	4:50	4:44	0:00	13:37	20	0:40
1 GK	van POTTELBERGHE Joren	0	0	0	0					0	0	0	0	0								
50 GK	NYFFELER Melvin	0	0	0	0					0	0	0	0	0								
Total		4	8	12	10	28	35	-7	44.44	8	13	9	3	33								

YAYLA ARENA



SAT 9 NOV 2019 START TIME 13:00 END TIME 15:29 ICE HOCKEY
DEUTSCHLAND CUP
ROUND ROBIN, GAME 3

Legend: (G) Goals in tournament does not count for Plus/minus +/-Plus/minus net +A Assistant captain +C Captain Α **Assists AVG** Average time on ice / shift D Defence **EQ** Equal strength Penalty end time/Result of game FO- Face-offs lost ET/Res F Forward FO% Face-offs won as percentage FO+ Face-offs won FO+/-Face-offs net G Goals **GK** Goalkeeper Minutes in play (GK) No. MIP Jersey number **OT** Overtime Points PIM Penalties in minutes Pos. Position PP1 Power play - 1 player PPG Power play goals SHF Number of shifts SHG Shorthanded goals SOG Shots on goal SVS Saves TOT Total **TPP** Time on power play TS Total shots

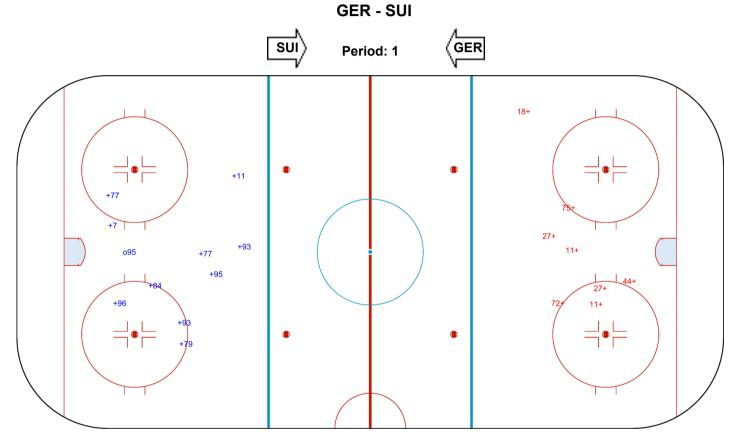


SHOT CHART

Shots by GER Goals (o): 1 SSG (+): 10 SSP (<): 0 SPG (-): 0

o95 GK 1 of SUI





Shots by SUI

Goals (o): 0 SSG (+): 8 SSP (>): 0 SPG (-): 0



GK 31 of GER

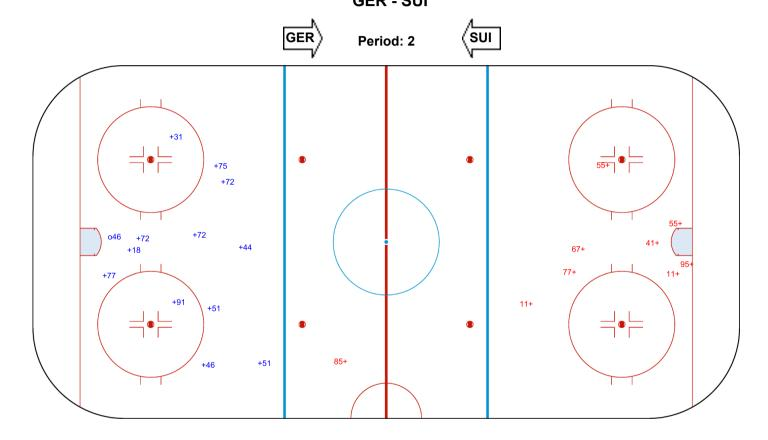
GK Goalkeeper SPG Shots past goal SSG Shots saved by goalkeeper SSP Shots saved by player	Leg	end:						
	GK		SPG		Shots saved by goalkeeper	SSP	Shots saved by player	



SHOT CHART GER - SUI

o46

GK 31 of GER



Shots by GER

Goals (o): 0 SSG (+): 9

SSP (>): 0 SPG (-): 0



GK 1 of SUI

Legen	d:							
GK	Goalkeeper	SPG	Shots past goal	SSG	Shots saved by goalkeeper	SSP	Shots saved by player	



Shots by SUI

Goals (o): 2

SSP (>): 0

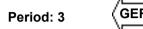
SHOT CHART GER - SUI

Shots by GER Goals (o): 2 SSP (<): 0

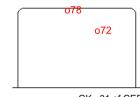
SSG (+): 9 SPG (-): 0

o86 _{o77} GK 1 of SUI





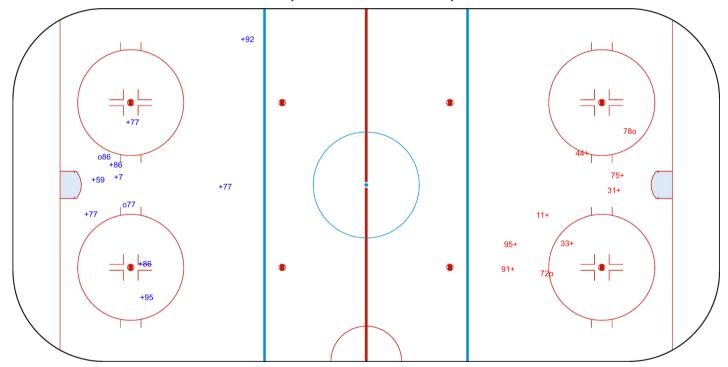




GK 31 of GER

SSG (+): 7

SPG (-): 0

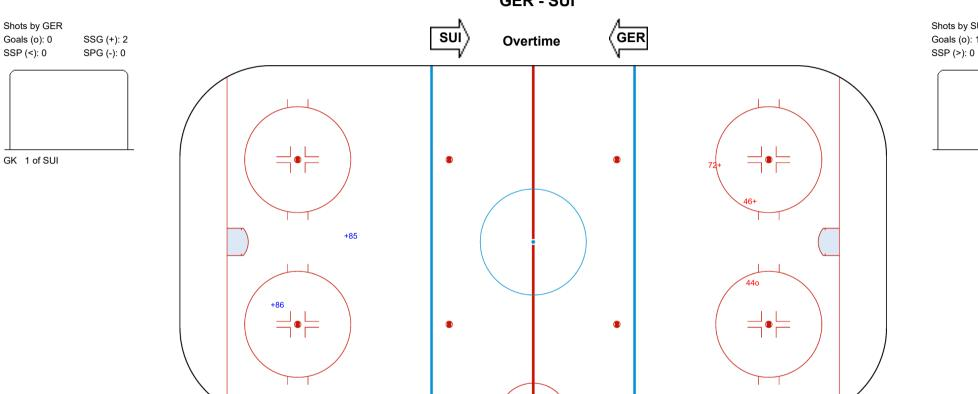


Legend	l:							
GK	Goalkeeper	SPG	Shots past goal	SSG	Shots saved by goalkeeper	SSP	Shots saved by player	






SHOT CHART GER - SUI



Shots by SUI

Goals (o): 1 SSG (+): 2

SSP (>): 0 SPG (-): 0



GK 31 of GER

Legen	d:							
GK	Goalkeeper	SPG	Shots past goal	SSG	Shots saved by goalkeeper	SSP	Shots saved by player	





FACE-OFF CHART GER - SUI

PERIOD 1

GER	SUI
Def. zone	Att. zone
+ 96	- 91
- 55	+ 11
+ 7	- 91
- 96	+ 44
- 55	+ 91
+ 86	- 31
+ 7	- 77
4 / 57%	3 / 43%

GER	SUI	GER
Neutra	ıl zone	Att. zone
- 86	+ 31	- 7
+ 96	- 77	- 96
- 96	+ 91	- 86
+ 7	- 91	+ 7
- 55	+ 91	+ 86
+ 7	- 91	- 7
		+ 86
3 / 50%	3 / 50%	3 / 43%

- /	' 91		
96	+ 77		
86	+ 31		
+ 7	- 18		
· 86	- 31		
- 7	+ 77	Total	wins
- 86	- 18	all zo	ones
		GER	SUI
43%	4 / 57%	10 / 50%	10 / 50%

Def. zone

Total wins / period

PERIOD 2

GER	SUI	GER	SUI	GER	SUI
Def. zone	Att. zone	Neutra	l zone	Att. zone	Def. zone
+ 96	- 91	+ 86	- 18	- 7	+ 18
- 7	+ 95	- 70	+ 18	+ 55	- 77
+ 7	- 95			+ 55	- 18
+ 86	- 91			+ 55	- 18
+ 7	- 31			+ 7	- 31
- 7	+ 18			- 86	+ 18
				- 86	+ 18
				- 86	+ 31
				+ 55	- 77
				- 96	+ 61
				+ 96	- 31
4 / 67%	2 / 33%	1 / 50%	1 / 50%	6 / 55%	5 / 45%

all zones

GER SUI

11 / 58% 8 / 42%

Total wins

Total wins / period

PERIOD 3

GER	SUI	GER	SUI	GER	SUI
Def. zone	Att. zone	Neutra	al zone	Att. zone	Def. zone
+ 55	- 18	+ 86	- 31	- 7	+ 91
+ 86	- 31	+ 55	- 18	+ 7	- 91
- 55	+ 18	+ 7	- 18	- 86	+ 91
+ 96	- 31	+ 86	- 91	+ 7	- 18
+ 86	- 91	- 7	+ 77	+ 7	- 77
+ 86	- 31	+ 70	- 91	- 96	+ 31
		- 7	+ 18		
		- 86	+ 18		
5 / 83%	1 / 17%	5 / 63%	3 / 37%	3 / 50%	3 / 50%

Total wins all zones

GER SUI

GER SUI 13 / 65% 7 / 35%

OVERTIME

Total wins / period

Total wins / period

GER	SUI
Def. zone	Att. zone
- 86	+ 18

GER	SUI
Neutra	l zone
+ 86	- 91

GER	SUI
Att. zone	Def. zone
- 86	+ 91
- 7	+ 31

Total	wins
all zo	nes
GER	SUI
1 / 25%	3 / 75%



0/0%	1 / 100%	1 / 100%	0 / 0%	0 / 0%	2 / 100%

TOTAL

GER	SUI
Neutra	ıl zone
10 / 59%	7 / 41%

GER	SUI	
Att. zone	Def. zone	_
12 / 46%	14 / 54%	

Total wins all zones

GER SUI 35 / 56% 28 / 44%

HEAD TO HEAD

					S	UI								
	No.	11	18	31	44	61	77	91	95	Tot	wins GER	Dz	Nz	Az
	7		3 - 3	2 - 1			2 - 2	4 - 2	1 - 1	21	12 57%	4 67%	3 60%	5 50%
	55	0 - 1	4 - 1				2 - 0	0 - 2		10	6 60%	1 25%	1 50%	4 100%
GER	70		0 - 1					1 - 0		2	1 50%		1 50%	
	86		2 - 4	5 - 3				4 - 2		20	11 55%	5 83%	4 67%	2 25%
	96			2 - 1	0 - 1	0 - 1	1 - 1	2 - 1		10	5 50%	3 75%	1 50%	1 25%
	Tot	1	18	14	1	1	8	18	2	63	35 56%	13 65%	10 59%	12 46%
	wins SUI	1 100%	9 50%	5 36%	1 100%	1 100%	3 38%	7 39%	1 50%	28 44%				
	Dz		3 38%	4 57%		1 100%	2 40%	4 80%		14 54%				
	Nz		3 50%	1 50%			1 50%	2 29%		7 41%				
	Az	1 100%	3 75%	0 0%	1 100%		0 0%	1 17%	1 50%	7 35%				

Lege	end:									
Az	Attacking zone	Dz	Defending zone	No.	Jersey number	Nz	Neutral zone	Tot	Total face-offs played	





GAME ROSTER

RUS - SVK

Referees Linesmen

PIECHACZEK Daniel (GER), SCHÜTZ Markus (GER) GERTH Wayne (GER), MERTEN Jonas (GER)

Goalkeepers

Team: RUS

No. Name	GP	MIP	GA	svs	SOG	SVS%	GAA
1 TIKHOMIROV Andrei	1	00:00	0	0	0	0.00	0.00
30 KONOVALOV Ilya	1	60:00	4	29	33	87.88	4.00
94 TARASOV Daniil	0	00.00	0	0	0	0.00	0.00

Team: SVK							
No. Name	GP	MIP	GA	svs	SOG	SVS%	GAA
30 GODLA Denis	1	00:00	0	0	0	0.00	0.00
92 KOSARISTAN Andrei	1	59:32	4	23	27	85 19	4 03

Team Roster

-	DUO (I '')							_	0) (((()))						
	RUS (white)								SVK (blue)						
No. Pos	. Name	GP	G	Α	PTS	PIM	+/-	No. Pos	. Name	GP	G	Α	PTS	PIM	+/-
1 GK	TIKHOMIROV Andrei	1	0	0	0	0		3 D	STAJNOCH Martin	0	0	0	0	0	0
5 D	YUDIN Dmitry	1	0	0	0	0	-1	11 F	ZUZIN Peter	1	0	0	0	2	-1
6 D	ZAITSEV Yegor	1	0	0	0	0	+1	12 F	GRIGER David	1	0	0	0	0	-1
7 D	VOLKOV Artyom	1	1	0	1	0	0	14 D	CERESNAK Peter	1	0	0	0	2	-1
10 F	TOLCHINSKY Sergei	1	0	0	0	0	0	17 F	BUCEK Samuel	1	0	1	1	0	-2
14 F	VORONIN Kirill	1	0	0	0	0	0	18 F	KUDRNA Andrej	1	1	0	1	0	-1
15 F	TSYPLAKOV Maxim	1	0	0	0	0	0	21 F	SUKEL Jakub	1	0	0	0	0	-1
16 F	KODOLA Vladislav	1	0	1	1	0	0	22 D	CHOVAN Martin	1	0	0	0	0	-1
19 F	IVANOV Georgy	1	0	1	1	0	+1	23 F	LISKA Adam	1	0	0	0	0	-1
21 D	YERMAKOV Andrei	1	1	0	1	2	0	24 F	ZIGO Tomas	1	0	0	0	0	-2
22 D	KUDAKO Vadim	1	0	0	0	0	+1	27 F	KRIVOSIK Filip	1	1	0	1	0	0
24 F	PORYADIN Pavel	1	1	0	1	0	0	28 D	BODAK Martin	1	0	0	0	0	-1
26 F	VOVCHENKO Daniil	1	0	1	1	0	0	29 F	HRIVIK Marek	1	0	1	1	0	-1
30 GK	KONOVALOV Ilya	1	0	0	0	0		30 GK	GODLA Denis	1	0	0	0	0	
44 D	PROVOLNEV Vladislav	1	0	0	0	0	-1	44 D	ROSANDIC Mislav	1	0	1	1	0	0
47 F	IGUMNOV Ivan	1	0	1	1	0	-1	47 F	LUNTER Mario	1	0	0	0	0	-1
58 F	ILYIN Daniil	1	0	0	0	0	0	61 D	TRSKA Peter	1	0	0	0	0	-1
59 D	VORONKOV Yegor	1	0	0	0	0	0	64 D	KOCH Patrik	1	0	0	0	4	-1
66 F	VERYAYEV Danil	1	0	0	0	0	0	71 D	DALOGA Marek	1	0	0	0	0	-1
71 F	GREBENSHIKOV Svyatoslav	1	0	2	2	2	0	72 F	KOLLAR Andrej	1	0	0	0	0	0
73 D	SHEMEROV Alexander	0	0	0	0	0	0	81 F	SISOVSKY Peter	1	0	1	1	0	+1
83 F	BRYUKVIN Vladimir	1	0	0	0	2	0	91 F	SUKEL Matus	1	0	0	0	0	0
88 D	KARPUKHIN Ilia	1	0	0	0	0	0	92 GK	KOSARISTAN Andrej	1	0	0	0	0	
91 F	GALIMOV Artyom	0	0	0	0	0	0		•						
94 GK	TARASOV Daniil	0	0	0	0	0									

Head Coach: BRATASH Oleg Head Coach: RAMSAY Craig

Legend:

Α **Assists** D Defence

GΑ GAA Goals against as average per 60 minutes Goals against MIP Minutes and seconds played No. Jersey number

PTS Points SOG Shots on goal Plus/minus net

Forward **GK** Goalkeeper PIM Penalties in minutes SVS Saves

G Goals

Games played GP Pos. Position

SVS% Saves in percentage



LINE-UPS

RUS - SVK

Referees

PIECHACZEK Daniel (GER), SCHÜTZ Markus (GER)

Goalkeepers
Team: RUS

No. Name

94 TARASOV Daniil

1 TIKHOMIROV Andrei

Team Line-ups

Team: RUS (white)

No. Pos.	Name
6 D	ZAITSEV Yegor
7 D	VOLKOV Artyom
10 F	TOLCHINSKY Sergei
47 F	IGUMNOV Ivan
83 F	BRYUKVIN Vladimir +A
21 D	YERMAKOV Andrei
22 D	KUDAKO Vadim
14 F	VORONIN Kirill
16 F	KODOLA Vladislav
26 F	VOVCHENKO Daniil
5 D	YUDIN Dmitry +C
73 D	SHEMEROV Alexander
19 F	IVANOV Georgy
24 F	PORYADIN Pavel
91 F	GALIMOV Artyom
59 D	VORONKOV Yegor
88 D	KARPUKHIN Ilia
15 F	TSYPLAKOV Maxim
58 F	ILYIN Daniil +A
71 F	GREBENSHIKOV Svyatoslav

Head Coach: BRATASH Oleg

NOT DRESSED:

30 GK KONOVALOV Ilya44 D PROVOLNEV Vladislav66 F VERYAYEV Danil

Linesmen

GERTH Wayne (GER), MERTEN Jonas (GER)

Team: SVK

No. Name

30 GODLA Denis

92 KOSARISTAN Andrej

Team: SVK (blue)

No. Pos	. Name
14 D	CERESNAK Peter +C
71 D	DALOGA Marek +A
11 F	ZUZIN Peter
24 F	ZIGO Tomas
47 F	LUNTER Mario
22 D	CHOVAN Martin
64 D	KOCH Patrik
17 F	BUCEK Samuel
18 F	KUDRNA Andrej
29 F	HRIVIK Marek +A
28 D	BODAK Martin
44 D	ROSANDIC Mislav
12 F	GRIGER David
21 F	SUKEL Jakub
23 F	LISKA Adam
61 D	TRSKA Peter
27 F	KRIVOSIK Filip
72 F	KOLLAR Andrej
81 F	SISOVSKY Peter
91 F	SUKEL Matus

Head Coach: RAMSAY Craig

NOT DRESSED:

3 D STAJNOCH Martin





GRAPHICAL LINE-UPS

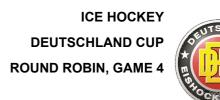


RUS - SVK

ferees CHACZEK Daniel (GER) , SCHÜTZ Markus (GER)		Linesmen GERTH Wayne (GE	ER) , MERTEN	Jonas (GER)	
am: RUS - Russia (white)		Head Coach: BRA	TASH Oleg		
	94 TAF	RASOV Daniil			
	S1 1 TIKHO	MIROV Andrei			
S3 7 VOLKO	OV Artyom	S2 6	ZAITSEV Yeg	or	
S6 83 BRYUKVIN Vladimir +A	S5 47 IGL	JMNOV Ivan	S4	10 TOLC	HINSKY Sergei
22 KUDA	AKO Vadim	21 \	YERMAKOV A	ndrei	
26 VOVCHENKO Daniil	16 KOD	OLA Vladislav		14 VC	DRONIN Kirill
73 SHEMER	ROV Alexander	5`	YUDIN Dmitry	+C	
91 GALIMOV Artyom	19 IVA	NOV Georgy		24 POI	RYADIN Pavel
	PUKHIN Ilia	59 \	VORONKOV Y	egor	
	58 ILY	IN Daniil +A Head Coach: RAM DDLA Denis		_	PLAKOV Maxim
71 GREBENSHIKOV Svyatoslav	58 ILY	IN Daniil +A Head Coach: RAM		_	PLAKOV Maxim
71 GREBENSHIKOV Svyatoslav am: SVK - Slovakia (blue)	58 ILY	IN Daniil +A Head Coach: RAM DDLA Denis RISTAN Andrej		15 TSYF	PLAKOV Maxim
71 GREBENSHIKOV Svyatoslav am: SVK - Slovakia (blue)	58 ILY S1 30 G0 92 KOSA NAK Peter +C	IN Daniil +A Head Coach: RAM DDLA Denis RISTAN Andrej	SAY Craig	15 TSYF	PLAKOV Maxim NTER Mario
71 GREBENSHIKOV Svyatoslav am: SVK - Slovakia (blue) S2 14 CERESN S4 11 ZUZIN Peter	58 ILY S1 30 G0 92 KOSA NAK Peter +C	IN Daniil +A Head Coach: RAM DDLA Denis RISTAN Andrej S3 71 E	SAY Craig	15 TSYF k +A 47 LU	
71 GREBENSHIKOV Svyatoslav am: SVK - Slovakia (blue) S2 14 CERESN S4 11 ZUZIN Peter	58 ILY S1 30 G0 92 KOSA NAK Peter +C S5 24 ZI VAN Martin	IN Daniil +A Head Coach: RAM DDLA Denis RISTAN Andrej S3 71 E	SAY Craig DALOGA Marel	15 TSYF k +A 47 LU	
71 GREBENSHIKOV Svyatoslav am: SVK - Slovakia (blue) S2 14 CERESN S4 11 ZUZIN Peter 22 CHON	58 ILY S1 30 G0 92 KOSA NAK Peter +C S5 24 ZI VAN Martin	Head Coach: RAM DDLA Denis RISTAN Andrej S3 71 E GO Tomas	SAY Craig DALOGA Marel	15 TSYF	INTER Mario
88 KARF 71 GREBENSHIKOV Svyatoslav am: SVK - Slovakia (blue) S2 14 CERESN S4 11 ZUZIN Peter 22 CHON	\$1 30 GC 92 KOSA NAK Peter +C \$5 24 ZI VAN Martin 29 HRIV	Head Coach: RAM DDLA Denis RISTAN Andrej S3 71 E GO Tomas	DALOGA Marel S6 64 KOCH Patri	15 TSYF k +A 47 LU k 17 BU	INTER Mario
88 KARF 71 GREBENSHIKOV Svyatoslav am: SVK - Slovakia (blue) S2 14 CERESN S4 11 ZUZIN Peter 22 CHON 18 KUDRNA Andrej 28 BOD 23 LISKA Adam	\$1 30 GC 92 KOSA NAK Peter +C \$5 24 ZI VAN Martin 29 HRIV	Head Coach: RAM DDLA Denis RISTAN Andrej S3 71 E GO Tomas //IK Marek +A 44	DALOGA Marel S6 64 KOCH Patri	15 TSYF k +A 47 LU k 17 BU islav 21 S	INTER Mario



SAT 9 NOV 2019 START TIME 16:30 END TIME 18:49



GAME SUMMARY



RUS - SVK 3 - 2 (1 - 0 , 0 - 1 , 1 - 1 , 1 - 0)

Spectators	Refe	rees					Li	inesmen		
6217	PIEC	HACZEK	Daniel	(GER) , SC	HÜT	Z Markus (GER)	G	ERTH Wayne (GER) , MER	RTEN Jonas (GER)	
Team Statist	tics									
Period		Score	Э	svs		SOG	PIM	TPP	PPG	SHG
1		1: ()	10: 9		10 : 10	4: 4	02:00 : 04:00	0: 0	0: 0
2		0: 1	I	9: 4		4:10	0:0	00:00 : 00:00	0: 0	0: 0
3		1: 1	I	12: 6		7:13	4: 4	02:00 : 02:00	0: 0	0: 0
ОТ		1: ()	1: 0		1: 1	0:0	00:00 : 00:00	0: 0	0: 0
Total		3: 2	2	32 : 19		22 : 34	8:8	04:00 : 06:00	0: 0	0: 0
1st Period										
Action	Time	ET/Res	Team	Туре	No.	Name	(G)) Name of Assistant(s) / A	Action Description	
GK GK Penalty Penalty Penalty Penalty Goal	00:00 00:00 04:12 11:17 11:17 15:00 19:11	06:12 13:17 13:17 17:00 1:0	SVK RUS RUS SVK SVK RUS RUS	2 min. 2 min. 2 min. 2 min. EQ	30 1 14 29 17 59	GODLA D TIKHOMIROV A VORONIN K HRIVIK M BUCEK S VORONKOV Y TOLCHINSKY S	(1)	Goalkeeper inGoalkeeper inHolding an opponentHookingTrippingHigh Sticking	On Ice RUS 110	0 16 21 22 26 4 17 18 24 71
Action	Time	ET/Res	Team	Туре	No.	Name	(G) Name of Assistant(s) / A	Action Description	
Goal 3rd Period	27:01	1:1	SVK	EQ	23	LISKA A	(1)		On Ice RUS 115	5 58 59 71 88 1 23 28 44 72
Action	Time	ET/Res	Team	Type	No.	Name	(G) Name of Assistant(s) / A	Action Description	
Goal Penalty	41:24 42:49	2 : 1 44:49	RUS RUS	EQ 2 min.		KODOLA V GALIMOV A	(1)		On Ice RUS 114	1 16 21 22 91 7 18 22 29 64
Penalty Penalty Penalty Goal	42:49 42:49 51:40 55:39	44:49 44:49 53:40 2:2	RUS SVK SVK SVK	2 min. 2 min. 2 min. EQ	22 18	ZAITSEV Y CHOVAN M KUDRNA A KRIVOSIK F	(2)	RoughingRoughingHigh Sticking	On Ice RUS 1 6 SVK 14 17	3 7 10 47 91 7 21 22 27 91
Overtime			_							
Action		ET/Res	Team	Type		Name	(G)	, , , , , , , , , , , , , , , , , , ,		
Goal GK GK	60:44 60:44	3:2	RUS RUS SVK	EQ	10	TOLCHINSKY S	(2)) 16 KODOLA V 1 TIKHOMIROV A	On Ice RUS 1 10 SVK 30 29 1 TIKHOMIROV A out 30 GODLA D - Goa	9 47 71 A - Goalkeeper
		le.								•
Goalkeeper Team : RUS							Team : S	SVK - Slovakia		
No. Name					S	OG SVS MIP	No. Na	me	SOG	SVS MIP
1 TIKHO		/ Andrei				34 32 60:44		DDLA Denis	22	19 60:44

92 KOSARISTAN Andrej

Game Statistics

Team : RUS (white)

94 TARASOV Daniil

YAYLA ARENA



SAT 9 NOV 2019 START TIME 16:30 END TIME 18:49

ICE HOCKEY DEUTSCHLAND CUP ROUND ROBIN, GAME 4



Head Co	oach: BRATASH Oleg									Sh	ots	on (Goa	ı		Time on Ice						
No. Pos	. Name	G	Α	Р	PIM	FO+	FO-	FO+/-	FO%	1	2	3 (ОТ	TS	+/-	1	2	3	ОТ	TOT	SHF	AVG
6 D	ZAITSEV Yegor	0	0	0	2	0	0	0	0.00	0	0	0	0	0	-1	5:24	5:22	5:11	0:00	15:57	25	0:38
7 D	VOLKOV Artyom	0	0	0	0	0	0	0	0.00	1	0	0	0	1	-1	5:18	3:57	4:57	0:00	14:12	25	0:34
10 F TOLCHINSKY Sergei			0	2	0	0	0	0	0.00	2	1	1	1	5	+1	5:25	4:58	4:15	0:00	14:38	24	0:36
47 F IGUMNOV Ivan			0	0	0	6	9	-3	40.00	0	1	0	0	1	-1			4:53		15:23	23	0:40
83 F	F BRYUKVIN Vladimir +A			0	0	0	0	0	0.00	2	0	0	0	2	0	5:01	7:22	7:01	0:36	20:00	30	0:40
14 F	VORONIN Kirill	0	1	1	2	0	0	0	0.00	0	0	0	0	0	+1	4:02	5:35	4:40	0:00	14:17	21	0:40
16 F	KODOLA Vladislav	1	1	2	0	6	13	-7	31.58	0	0	1	0	1	+3	5:07	5:46	6:08	0:00	17:01	23	0:44
21 D	YERMAKOV Andrei	0	1	1	0	0	0	0	0.00	1	0	0	0	1	+3			4:38		14:34	22	0:39
22 D	KUDAKO Vadim	0	1	1	0	0	0	0	0.00	1	0	0	0	1	+2			5:26		15:27	23	0:40
26 F	VOVCHENKO Daniil	0	1	1	0	0	0	0	0.00	0	0	0	0	0	+1	3:19	1:08	0:00	0:00	4:27	6	0:44
5 D	YUDIN Dmitry +C	0	0	0	0	0	0	0	0.00	0	0	0	0	0	0	5:30	4:41	5:25	0:00	15:36	25	0:37
19 F	IVANOV Georgy (BP)	0	0	0	0	4	11	-7	26.67	0	0	1	0	1	0	5:35	5:11	5:24	0:00	16:10	23	0:42
24 F	PORYADIN Pavel	0	0	0	0	0	0	0	0.00	0	0	1	0	1	0	4:19	4:35	5:01	0:00	13:55	22	0:37
73 D	SHEMEROV Alexander	0	0	0	0	0	0	0	0.00	0	1	0	0	1	0			4:27		14:21	21	0:41
91 F	GALIMOV Artyom	0	0	0	2	0	0	0	0.00	1	0	1	0	2	0	5:53	5:30	5:18	0:00	16:41	28	0:35
15 F	TSYPLAKOV Maxim	0	0	0	0	0	0	0	0.00	2	0	1	0	3	-1	3:36	4:50	4:44	0:00	13:10	19	0:41
58 F	ILYIN Daniil +A	0	0	0	0	4	5	-1	44.44	0	0	0	0	0	-1	3:32	4:17	3:52	0:00	11:41	17	0:41
59 D	VORONKOV Yegor	0	0	0	2	0	0	0	0.00	0	0	0	0	0	-1	5:02	4:57	5:31	0:00	15:30	20	0:46
71 F	GREBENSHIKOV Svyatoslav	0	0	0	0	0	0	0	0.00	0	1	1	0	2	-1	4:06	5:59	7:10	0:00	17:15	22	0:47
88 D	KARPUKHIN Ilia	0	0	0	0	0	0	0	0.00	0	0	0	0	0	-1	4:58	5:07	4:43	0:00	14:48	19	0:46
1 GK	TIKHOMIROV Andrei	0	1	1	0					0	0	0	0	0								
94 GK	TARASOV Daniil	0	0	0	0					0	0	0	0	0								
Total		3	6	9	8	20	38	-18	34.48	10	4	7	1	22								

Team : SVK (blue)																					
Head Coach: RAMSAY Craig									Sł	ots	on	Goa	ı				Tin	ne on	Ice		
No. Pos. Name	G	Α	Р	PIM	FO+	FO-	FO+/-	FO%	1	2	3	ОТ	TS	+/-	1	2	3	ОТ	ТОТ	SHF	AVG
11 F ZUZIN Peter	0	0	0	0	0	0	0	0.00	0	0	0	0	0	0	5:09	5:34	4:15	0:00	14:58	19	0:47
14 D CERESNAK Peter +C	0	1	1	0	0	0	0	0.00	0	1	2	0	3	0	6:24		8:37		20:52	26	0:48
24 F ZIGO Tomas	0	0	0	0	9	5	4	64.29	0	1	0	0	1	-1			6:05		16:04	23	0:41
47 F LUNTER Mario	0	0	0	0	0	1	-1	0.00	0	0	0	0	0	-1			5:33		17:02	21	0:48
71 D DALOGA Marek +A	0	0	0	0	0	0	0	0.00	1	1	2	0	4	-2	5:57	7:32	8:26	0:00	21:55	30	0:43
17 F BUCEK Samuel	0	0	0	2	0	0	0	0.00	2	0	3	0	5	-1	5:37	5:01	5:19	0:00	15:57	20	0:47
18 F KUDRNA Andrej	0	0	0	2	0	0	0	0.00	1	0	0	1	2	-2			4:03		15:11	21	0:43
22 D CHOVAN Martin	0	0	0	2	0	0	0	0.00	2	1	1	0	4	0			5:45		17:44	26	0:40
29 F HRIVIK Marek +A	0	0	0	2	13	4	9	76.47	0	0	0	0	0	-2			5:49		19:51	22	0:54
64 D KOCH Patrik	0	0	0	0	0	0	0	0.00	1	1	0	0	2	-1	8:00	7:01	5:46	0:00	20:47	28	0:44
12 F GRIGER David	0	0	0	0	6	2	4	75.00	1	0	0	0	1	0			2:28		8:58	13	0:41
21 F SUKEL Jakub	0	1	1	0	0	0	0	0.00	0	0	1	0	1	+2			3:56		12:38	17	0:44
23 F LISKA Adam	1	0	1	0	0	0	0	0.00	0	1	0	0	1	+1			5:28		14:27	20	0:43
28 D BODAK Martin	0	0	0	0	0	0	0	0.00	1	0	0	0	1	+1			5:39		15:38	22	0:42
44 D ROSANDIC Mislav	0	0	0	0	0	0	0	0.00	0	0	1	0	1	+1	5:37	4:13	5:37	0:00	15:27	20	0:46
27 F KRIVOSIK Filip	1	0	1	0	0	0	0	0.00	0	4	2	0	6	+1	3:07	3:50	3:13	0:00	10:10	19	0:32
61 D TRSKA Peter	0	0	0	0	0	0	0	0.00	0	0	0	0	0	0	3:09	3:48	0:50	0:00	7:47	12	0:38
72 F KOLLAR Andrej (BP)	0	2	2	0	4	0	4	100.00	1	0	0	0	1	+1			2:35		7:42	13	0:35
81 F SISOVSKY Peter	0	0	0	0	0	0	0	0.00	0	0	1	0	1	0			3:38		9:32	19	0:30
91 F SUKEL Matus	0	0	0	0	6	8	-2	42.86	0	0	0	0	0	+1	2:24	3:21	4:10	0:00	9:55	18	0:33
30 GK GODLA Denis	0	0	0	0					0	0	0	0	0								
92 GK KOSARISTAN Andrej	0	0	0	0					0	0	0	0	0								
Total	2	4	6	8	38	20	18	65.52	10	10	13	1	34								

YAYLA ARENA



SAT 9 NOV 2019 START TIME 16:30 END TIME 18:49

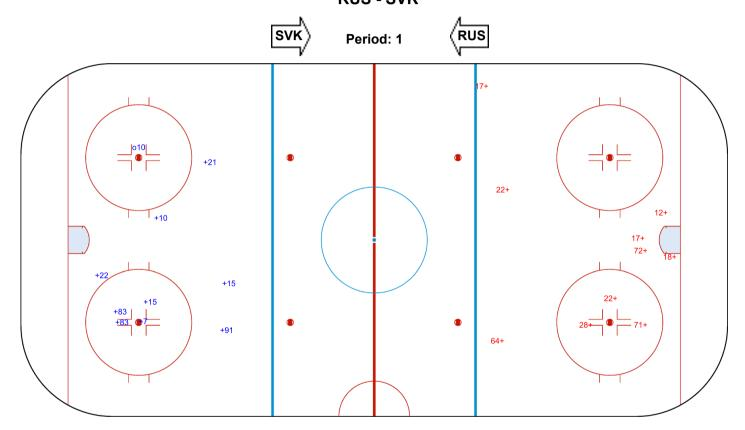


Legend: (G) +/-Assistant captain +C Goals in tournament Plus/minus net +A Captain AVG Average time on ice / shift D Defence Extra attacker **Assists** EΑ Equal strength ET/Res Penalty end time/Result of game Forward FO- Face-offs lost FO% Face-offs won as percentage Face-offs won FO+/-Face-offs net G Goals FO+ Minutes in play (GK) **GK** Goalkeeper MIP Jersey number ОТ Overtime No. Points PIM Penalties in minutes Pos. Position **PPG** Power play goals SHF Number of shifts SHG Shorthanded goals SOG Shots on goal SVS Saves TOT Total **TPP** Time on power play TS Total shots



SHOT CHART RUS - SVK

GK 30 of SVK



Shots by SVK Goals (o): 0 SSG (+): 10

SSP (>): 0 SPG (-): 0



GK 1 of RUS

Legen	d:							
GK	Goalkeeper	SPG	Shots past goal	SSG	Shots saved by goalkeeper	SSP	Shots saved by player	

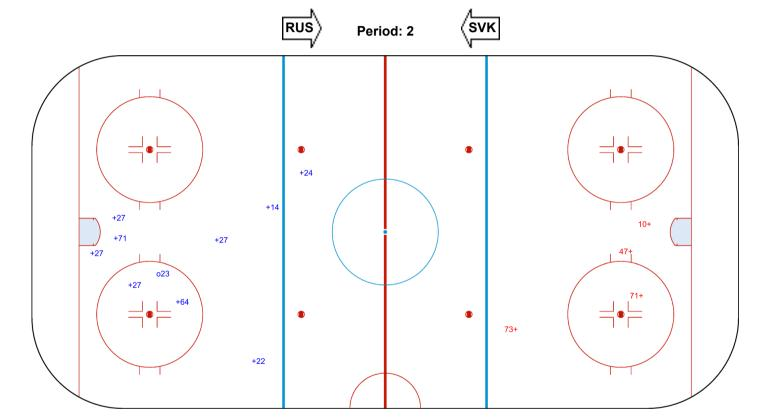


SHOT CHART RUS - SVK



o23 GK 1 of RUS

SSG (+): 9 SPG (-): 0



Shots by RUS

Goals (o): 0 SSG (+): 4 SSP (>): 0 SPG (-): 0



GK 30 of SVK

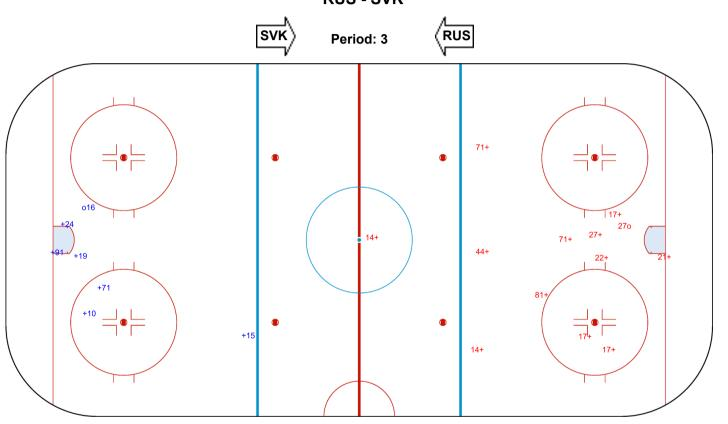
Legen	i:							
GK	Goalkeeper	SPG	Shots past goal	SSG	Shots saved by goalkeeper	SSP	Shots saved by player	



SHOT CHART RUS - SVK




GK 30 of SVK



Goals (o): 1 SSG (+): 12 SSP (>): 0 SPG (-): 0

Shots by SVK



GK 1 of RUS

Legen	d:							
GK	Goalkeeper	SPG	Shots past goal	SSG	Shots saved by goalkeeper	SSP	Shots saved by player	

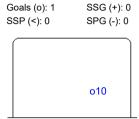


Shots by RUS

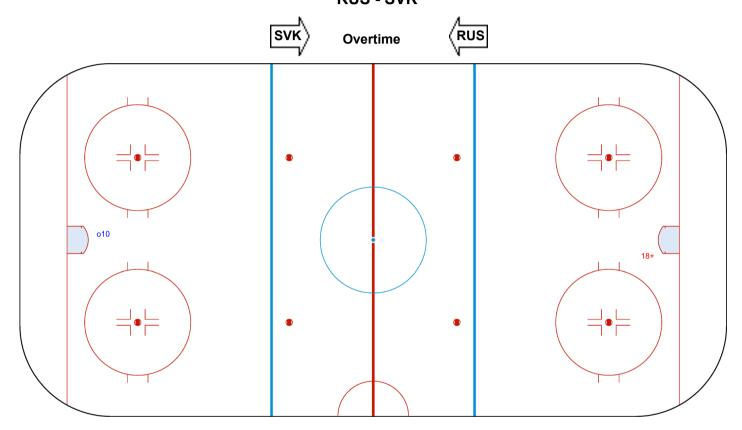
SAT 9 NOV 2019 START TIME 16:30



SHOT CHART RUS - SVK



GK 30 of SVK



Shots by SVK

Goals (o): 0 SSG (+): 1 SSP (>): 0 SPG (-): 0



GK 1 of RUS

Legen	d:							
GK	Goalkeeper	SPG	Shots past goal	SSG	Shots saved by goalkeeper	SSP	Shots saved by player	



Total wins / period

Total wins / period



FACE-OFF CHART RUS - SVK

PERIOD 1

RUS	SVK
Def. zone	Att. zone
- 19	+ 29
+ 47	- 12
- 19	+ 29
+ 47	- 29
- 58	+ 12
2 / 40%	3 / 60%
2 / 40%	3 / 60%

SVK
ıl zone
+ 24
+ 29
- 91
+ 12
+ 24
4 / 80%

RUS	SVK
Att. zone	Def. zone
- 16	+ 29
+ 58	- 91
+ 47	- 24
+ 16	- 47
3 / 75%	1 / 25%

Total wins all zones

RUS	SVK
6 / 43%	8 / 57%

PERIOD 2

RUS	SVK	RUS	SVK	
Def. zone	Att. zone	Neutra	al zone	
- 16	+ 29	+ 47	- 24	
- 16	+ 29	- 16	+ 29	
+ 58	- 91	- 58	+ 72	
- 19	+ 24	- 47	+ 91	
+ 58	- 12	+ 19	- 24	
- 16	+ 29	- 47	+ 91	
+ 47	- 29	- 19	+ 29	
- 19	+ 12	- 58	+ 24	
3 / 38%	5 / 62%	2 / 25%	6 / 75%	
			•	٠

RUS	SVK
Att. zone	Def. zone
- 19	+ 29
- 16	+ 91
- 16	+ 12
0 / 0%	3 / 100%

Total wins all zones

RUS	SVK
5 / 26%	14 / 74%

PERIOD 3

RUS	SVK
Def. zone	Att. zone
- 47	+ 29
- 16	+ 29
+ 19	- 29
+ 58	- 91
- 58	+ 24
+ 47	- 91
- 47	+ 91
- 16	+ 24
- 58	+ 72
+ 16	- 24
4 / 40%	6 / 60%

RU5	SVN
Neutra	l zone
- 47	+ 24
- 19	+ 12
- 19	+ 91
+ 19	- 29
+ 16	- 91
+ 16	- 91
- 47	+ 72
3 / 43%	4 / 57%

RUS	SVK
Att. zone	Def. zone
- 47	+ 24
- 19	+ 12
- 16	+ 91
+ 16	- 91
+ 19	- 24
- 16	+ 24
- 47	+ 72
2 / 29%	5 / 71%

Total wins all zones

RUS	SVK
9 / 38%	15 / 62%

OVERTIME

RUS	SVK
Def. zone	Att. zone

RUS	SVK	
Neutral zone		
- 16	+ 29	
0 / 0%	1 / 100%	

RUS	SVK
Att. zone	Def. zone

Total wins all zones

RUS	SVK
0 / 0%	1 / 100%

IHM037904_77B 4.0

Total wins / period

Total wins / period



Total wins / game

TOTAL

RUS SVK
Def. zone Att. zone
9 / 39% 14 / 61%

RUS	SVK	
Neutral zone		
6 / 29%	15 / 71%	

RUS	SVK	!
Att. zone	Def. zone	
5 / 36%	9 / 64%	

Total wins all zones

RUS SVK

20 / 34% 38 / 66%

HEAD TO HEAD

				S	/K							
	No.	12	24	29	47	72	91	Tot	wins RUS	Dz	Nz	Az
	16	0 - 1	1 - 2	0 - 8	1 - 0		4 - 2	19	6 32%	1 17%	3 50%	2 29%
	19	0 - 4	2 - 2	2 - 4			0 - 1	15	4 27%	1 20%	2 29%	1 33%
RUS	47	1 - 0	2 - 3	2 - 1		0 - 2	1 - 3	15	6 40%	4 67%	1 17%	1 33%
	58	1 - 1	0 - 2			0 - 2	3 - 0	9	4 44%	3 50%	0 0%	1 100%
	Tot	8	14	17	1	4	14	58	20 34%	9 39%	6 29%	5 36%
	wins SVK	6 75%	9 64%	13 76%	0 0%	4 100%	6 43%	38 66%			•	
	Dz	2 100%	2 50%	2 100%	0 0%	1 100%	2 50%	9 64%				
	Nz	2 100%	4 67%	4 80%		2 100%	3 50%	15 71%				
	Az	2 50%	3 75%	7 70%		1 100%	1 25%	14 61%				

Leg	end:									
Az	Attacking zone	Dz	Defending zone	No.	Jersey number	Nz	Neutral zone	Tot	Total face-offs played	





GAME ROSTER

SUI - RUS

Referees Linesmen

KOHLMÜLLER Lukas (GER) , SCHÜTZ Markus (GER) GERTH Wayne (GER) , JÜRGENS Kai (GER)

Goalkeepers

Team: SUI

No. Name	GP	MIP	GA	svs	SOG	svs%	GAA
1 van POTTELBERGHE	1	64:59	3	30	33	90.91	2.77
Joren							
32 DESCLOUX Gauthier	1	00:00	0	0	0	0.00	0.00
50 NYFFELER Melvin	2	60:00	2	30	32	93.75	2.00

Team: RUS

No. Name	GP	MIP	GA	SVS	SOG	SVS%	GAA
1 TIKHOMIROV Andrei	2	60:44	2	32	34	94.12	1.98
30 KONOVALOV Ilya	1	60:00	4	29	33	87.88	4.00
94 TARASOV Daniil	1	00:00	0	0	0	0.00	0.00

Team Roster

Team: SUI (red)

Team:	RUS (v	vhite)
-------	--------	--------

No. Pos	. Name	GP	G	Α	PTS	PIM	+/-	No. Pos	. Name	GP	G	Α	PTS	PIM	+/-
1 GK	van POTTELBERGHE Joren	1	0	0	0	0		1 GK	TIKHOMIROV Andrei	2	0	1	1	0	
11 F	MAILLARD Guillaume	2	0	0	0	2	0	5 D	YUDIN Dmitry	2	0	0	0	0	-1
18 F	PRASSL Raphael	2	1	0	1	0	+1	6 D	ZAITSEV Yegor	2	0	0	0	2	0
25 D	KARRER Roger	2	0	0	0	2	-1	7 D	VOLKOV Artyom	2	1	0	1	0	-1
27 D	RATHGEB Yannick	2	0	0	0	2	0	10 F	TOLCHINSKY Sergei	2	2	0	2	0	+1
31 F	MÜLLER Marco	2	0	0	0	2	0	14 F	VORONIN Kirill	2	0	1	1	2	+1
32 GK	DESCLOUX Gauthier	1	0	0	0	0		15 F	TSYPLAKOV Maxim	2	0	0	0	0	-1
33 F	BERTAGGIA Alessio	2	1	0	1	4	+2	16 F	KODOLA Vladislav	2	1	2	3	0	+3
43 D	GLAUSER Andrea	2	0	2	2	0	+1	19 F	IVANOV Georgy	2	0	1	1	0	+1
44 F	SUTER Pius	2	3	3	6	2	+1	21 D	YERMAKOV Andrei	2	1	1	2	2	+3
46 F	ROD Noah	2	1	2	3	0	+3	22 D	KUDAKO Vadim	2	0	1	1	0	+3
50 GK	NYFFELER Melvin	2	0	0	0	0		24 F	PORYADIN Pavel	2	1	0	1	0	0
51 D	PASCHOUD Claude-Curdin	2	0	1	1	0	+1	26 F	VOVCHENKO Daniil	2	0	2	2	0	+1
58 D	LECOULTRE Simon	2	0	0	0	2	+2	30 GK	KONOVALOV Ilya	1	0	0	0	0	
59 F	SIMION Dario	2	0	0	0	0	0	44 D	PROVOLNEV Vladislav	1	0	0	0	0	-1
61 D	HELDNER Fabian	2	0	1	1	0	+2	47 F	IGUMNOV Ivan	2	0	1	1	0	-2
67 F	HISCHIER Luca	1	0	1	1	0	+1	58 F	ILYIN Daniil	2	0	0	0	0	-1
72 D	EGLI Dominik	2	0	2	2	0	+2	59 D	VORONKOV Yegor	2	0	0	0	2	-1
75 F	JÄGER Ken	1	0	0	0	0	0	66 F	VERYAYEV Danil	1	0	0	0	0	0
77 F	BADER Thierry	2	0	0	0	0	+1	71 F	GREBENSHIKOV Svyatoslav	2	0	2	2	2	-1
78 F	FAZZINI Luca	2	1	1	2	0	0	73 D	SHEMEROV Alexander	1	0	0	0	0	0
84 D	KREIS Samuel	2	0	1	1	0	+1	83 F	BRYUKVIN Vladimir	2	0	0	0	2	0
91 F	FUCHS Jason	2	1	1	2	2	-1	88 D	KARPUKHIN Ilia	2	0	0	0	0	-1
95 F	MOY Tyler	2	1	1	2	0	+2	91 F	GALIMOV Artyom	1	0	0	0	2	0
98 F	MIRANDA Marco	0	0	0	0	0	0	94 GK	TARASOV Daniil	1	0	0	0	0	

Head Coach: FISCHER Patrick

Head Coach: BRATASH Oleg

Legend:

A AssistsGA Goals againstMIP Minutes and seconds played

D DefenceGAA Goals against as average per 60 minutesNo. Jersey number

SOG Shots on goal

F ForwardGK GoalkeeperPIM Penalties in minutesSVS Saves

G GoalsGP Games played

Pos. Position

SVS% Saves in percentage

PTS Points+/- Plus/minus net



LINE-UPS

SUI - RUS

Referees

KOHLMÜLLER Lukas (GER), SCHÜTZ Markus (GER)

Linesmen

GERTH Wayne (GER), JÜRGENS Kai (GER)

Goalkeepers Team: SUI

No. Name

50 NYFFELER Melvin

1 van POTTELBERGHE Joren

Team Line-ups

Team: SUI (red)

No. Pos.	Name
51 D	PASCHOUD Claude-Curdin
72 D	EGLI Dominik
44 F	SUTER Pius +A
78 F	FAZZINI Luca
91 F	FUCHS Jason
27 D	RATHGEB Yannick
58 D	LECOULTRE Simon
18 F	PRASSL Raphael
46 F	ROD Noah +C
95 F	MOY Tyler
25 D	KARRER Roger
84 D	KREIS Samuel
31 F	MÜLLER Marco +A
33 F	BERTAGGIA Alessio
67 F	HISCHIER Luca
61 D	HELDNER Fabian
11 F	MAILLARD Guillaume
59 F	SIMION Dario
75 F	JÄGER Ken
77 F	BADER Thierry

Head Coach: FISCHER Patrick

NOT DRESSED:

32 GK DESCLOUX Gauthier 43 D **GLAUSER Andrea** 98 F MIRANDA Marco

Team: RUS

No. Name

94 TARASOV Daniil 30 KONOVALOV Ilya

Team: RUS (white)

No. Pos	. Name
6 D	ZAITSEV Yegor
7 D	VOLKOV Artyom
10 F	TOLCHINSKY Sergei
47 F	IGUMNOV Ivan
83 F	BRYUKVIN Vladimir +A
21 D	YERMAKOV Andrei
22 D	KUDAKO Vadim
14 F	VORONIN Kirill
16 F	KODOLA Vladislav
71 F	GREBENSHIKOV Svyatoslav
5 D	YUDIN Dmitry +C
73 D	SHEMEROV Alexander
19 F	IVANOV Georgy
24 F	PORYADIN Pavel
91 F	GALIMOV Artyom
44 D	PROVOLNEV Vladislav
59 D	VORONKOV Yegor
15 F	TSYPLAKOV Maxim
58 F	ILYIN Daniil +A
66 F	VERYAYEV Danil

Head Coach: BRATASH Oleg

NOT DRESSED:

1 GK TIKHOMIROV Andrei 26 F **VOVCHENKO** Daniil 88 D KARPUKHIN Ilia

Leg	jend:							
D	Defence	F	Forward	No.	Jersey number	Pos.	Position	
+A	Assistant captain	+C	Captain					





GRAPHICAL LINE-UPS

SUI - RUS

Referees

KOHLMÜLLER Lukas (GER), SCHÜTZ Markus (GER)

Linesmen

GERTH Wayne (GER), JÜRGENS Kai (GER)

Team: SUI - Switzerland (red)

Head Coach: FISCHER Patrick

S1 50 NYFFELER Melvin

1 van POTTELBERGHE Joren

51 PASCHOUD Claude-Curdin S3 72 EGLI Dominik 78 FAZZINI Luca 44 SUTER Pius +A 91 FUCHS Jason S6 S5 58 LECOULTRE Simon 27 RATHGEB Yannick 46 ROD Noah +C 18 PRASSL Raphael 95 MOY Tyler 84 KREIS Samuel 25 KARRER Roger 33 BERTAGGIA Alessio 31 MÜLLER Marco +A 67 HISCHIER Luca 11 MAILLARD Guillaume 61 HELDNER Fabian 59 SIMION Dario 77 BADER Thierry 75 JÄGER Ken

Team: RUS - Russia (white) Head Coach: BRATASH Oleg

S1 94 TARASOV Daniil
30 KONOVALOV Ilya

S3 7 VOLKOV Artyom S2 6 ZAITSEV Yegor

S6 83 BRYUKVIN Vladimir +A	S5 47 IGUMI	NOV Ivan	10 TOLCHINSKY Sergei
22 KUDA	KO Vadim	21 YERMAKO	OV Andrei
71 GREBENSHIKOV Svyatoslav	16 KODOL	A Vladislav	14 VORONIN Kirill
73 SHEMER	OV Alexander	5 YUDIN Dr	nitry +C
91 GALIMOV Artyom	19 IVANO	OV Georgy	24 PORYADIN Pavel
44 PROVOLI	NEV Vladislav	59 VORONK	OV Yegor
66 VERYAYEV Danil	58 ILYIN	Daniil +A	15 TSYPLAKOV Maxim

Legend:					
Sn	Starting position	+A	Assistant captain	+C	Captain



SUN 10 NOV 2019 START TIME 11:00 END TIME 13:36



GAME SUMMARY

SUI - RUS 3 - 4 (0 - 1 , 1 - 1 , 2 - 1 , 0 - 0 , 0 - 1)

Cusatatana	Dofo						Lin			
Spectators	Referees KOHLMÜLLER Lukas (GER), SCH					7 Markus (CED)		esmen	OCENE Kei (CED)	
1312		LMULLE	K Lukas	(GER), S	CHUI	Z Markus (GER)	GE	RTH Wayne (GER) , JÜR	(GENS Kai (GER)	
eam Statis	tics									-
Period		Scor		SVS		SOG	PIM	TPP	PPG	SHG
1		0:		8:		8: 9	6:6	04:41 : 04:01	0: 1	0: 0
2		1: 1	1	14 : 10	0	11 : 15	6:8	05:05 : 02:00	0: 0	0: 0
3		2:	1	7 : 10	6	18: 8	2: 8	05:37 : 00:00	1: 0	0: 0
OT		0: 0)	5: 2	2	2: 5	2: 0	00:00 : 02:00	0: 0	0: 0
PSS		0:	1	0:	0	0: 1	0:0	00:00 : 00:00	0: 0	0: 0
Total		3: 4	4	34 : 3	6	39 : 38	16 : 22	15:23 : 08:01	1: 1	0: 0
st Period										
Action	Time	ET/Res	Team	Туре	No.	Name	(G)	Name of Assistant(s) /	Action Description	
3K	00:00		SUI		50	NYFFELER M		- Goalkeeper in		
ЭK	00:00		RUS		94	TARASOV D		- Goalkeeper in		
Penalty	03:07	05:07	RUS	2 min.	10	TOLCHINSKY S		- Hooking		
Penalty	06:01	08:01	SUI	2 min.	51	PASCHOUD CC		- Charging		
Penalty	06:42	08:42	RUS	2 min.	71	GREBENSHIKOV S		- Hooking		
Penalty	09:06	11:06	RUS	2 min.	24			- Charging		
Penalty	12:35	14:35	SUI	2 min.		KREIS S		- Tripping		
Penalty	16:53	18:13	SUI	2 min.	77	BADER T		- Tripping	0 1 0111 50	44 50 04 07
Goal	18:13	0 : 1	RUS	PP1	83	BRYUKVIN V	(1)	10 TOLCHINSKY S 6 ZAITSEV Y	On Ice SUI 504	14 58 61 67 6 7 10 47 83
								0 ZAITSEV T	KU3 94	0 / 10 4/ 63
nd Period					_	_				
Action		ET/Res				Name	(G)	Name of Assistant(s) / /		
Goal	21:36	1:1	SUI	EQ	58	LECOULTRE S	(1)	44 SUTER P	On Ice SUI 50 2	
						D.471105D.1/		91 FUCHS J	RUS 94	14 16 21 22 71
Penalty	25:04	27:04	SUI	2 min.		RATHGEB Y		- Tripping		
Penalty	25:04 28:11	27:04 1:2	SUI RUS	2 min. EQ	44	SUTER P ILYIN D		- Tripping	On Ice SUI 50 9	50 70 75 77 04
Goal	20.11	1.2	KUS	EQ	50	ILTIN D	(1)	15 TSYPLAKOV M 66 VERYAYEV D		15 44 58 59 66
Γime-out	31:58		SUI					OO VERTITUE D	1100 04	10 44 00 00 00
Penalty	34:12	36:12	RUS	2 min.	21	YERMAKOV A		- High Sticking		
Penalty	35:23	37:23	RUS	2 min.	73	SHEMEROV A		- Tripping		
Penalty	37:10	39:10	SUI	2 min.	46	ROD N		- Charging		
Penalty	37:10	39:10	RUS	2 min.	5	YUDIN D		- Charging		
Penalty	37:17	39:17	RUS	2 min.	58	ILYIN D		- Tripping		
rd Period										
Action	Time	ET/Res	Team	Туре	No.	Name	(G)	Name of Assistant(s) / /	Action Description	
Goal	41:25	2:2	SUI	EQ		MOY T	(2)		On Ice SUI 502	25 27 31 46 95
									RUS 94	5 14 16 22 71
Penalty	44:20	46:20	SUI	2 min.		ROD N		- Roughing		
Penalty	44:20	46:20	RUS	2 min.		VORONIN K		- Roughing		
Penalty	44:45	46:22	RUS	2 min.		VOLKOV A		- High Sticking	0 1 0111 ===	
Goal	46:22	3:2	SUI	PP1	33	BERTAGGIA A	(2)	95 MOY T 72 EGLI D	On Ice SUI 50	
Penalty	50:41	52:41	RUS	2 min.	16	KODOLA V		- Interference	KUS 94	14 44 58 73
Penalty	54:18	56:18	RUS	2 min.	91	GALIMOV A		- Interference - Interference		
Soal	57:01	3:3	RUS	EQ		IGUMNOV I	(1)	59 VORONKOV Y	On Ice SUI 502	25 31 33 67 84
		-		,			()	10 TOLCHINSKY S		10 44 47 59 83
Γime-out	57:44		RUS							
Overtime										
Action	Time	ET/Res	Team	Туре	No	Name	(G)	Name of Assistant(s) / /	Action Description	
Totion	Tille	LITICS	realii	Type	- 140.	Name	(6)	Trainic of Assistant(s) / /	Action Description	

62:58 64:58 SUI

Penalty

- Tripping

84 KREIS S

2 min.

YAYLA ARENA





SUN 10 NOV 2019 START TIME 11:00 END TIME 13:36

Action	Time ET/Res	Team	Type	No. Name	(G) Name of Assistant(s) / Action Description
GK	65:00	SUI			50 NYFFELER M - Goalkeeper out
GK	65:00	RUS			94 TARASOV D - Goalkeeper out

Penalty Shot Shootout

Action	Time	Result	Team	No.	Name	(G) Action Description
		0:0	RUS	10	TOLCHINSKY S	- Missed (left) 50 NYFFELER M (SUI) - on goal
		0:0	SUI	95	MOY T	- Saved by goalie 94 TARASOV D (RUS) - on goal
		0:0	RUS	83	BRYUKVIN V	- Missed (height) 50 NYFFELER M (SUI) - on goal
		1:0	SUI	44	SUTER P	- Scored 94 TARASOV D (RUS) - on goal
		0:1	RUS	47	IGUMNOV I	- Scored 50 NYFFELER M (SUI) - on goal
		0:0	SUI	72	EGLI D	- Saved by goalie 94 TARASOV D (RUS) - on goal
		0:1	RUS	91	GALIMOV A	- Scored 50 NYFFELER M (SUI) - on goal
		0:0	SUI	59	SIMION D	- Missed (right) 94 TARASOV D (RUS) - on goal
		0:1	RUS	16	KODOLA V	- Scored 50 NYFFELER M (SUI) - on goal
GWG	65:00	1:3	RUS	91	GALIMOV A	

Goalkeeper Records

Team : SUI - Switzerland Team : RUS - Russia

No. Name	SOG	SVS	MIP	No. Name	SOG	SVS	MIP
50 NYFFELER Melvin	37	34	65:00	94 TARASOV Daniil	39	36	65:00
1 van POTTELBERGHE Joren				30 KONOVALOV IIva			

Game Statistics

Team : S	am : SUI (red)																					
Head Co	each: FISCHER Patrick									Sł	ots	on	Goa	ı				Tin	ne on	Ice		
No. Pos.	. Name	G	Α	Р	PIM	FO+	FO-	FO+/-	FO%	1	2	3	ОТ	TS	+/-	1	2	3	ОТ	TOT	SHF	AVG
44 F	SUTER Pius +A	0	1	1	2	3	3	0	50.00	0	0	1	0	1	+1		6:36			21:34	34	0:38
51 D	PASCHOUD Claude-Curdin	0	0	0	2	0	0	0	0.00	0	0	0	0	0	0	5:07	4:15	4:58	0:49	15:09	27	0:33
72 D	EGLI Dominik	0	1	1	0	0	0	0	0.00	1	2	1	0	4	-1					21:15	33	0:38
78 F	FAZZINI Luca	0	0	0	0	0	0	0	0.00	0	1	3	0	4	+1		5:32		0:00		22	0:43
91 F	FUCHS Jason	0	1	1	0	9	5	4	64.29	1	1	1	0	3	+1	5:11	5:53	7:10	1:08	19:22	26	0:44
18 F	PRASSL Raphael	0	0	0	0	4	9	-5	30.77	0	1	1	0	2	0	3:52	3:07	4:06	1:48	12:53	24	0:32
27 D	RATHGEB Yannick	0	0	0	2	0	1	-1	0.00	0	0	1	0	1	+2	4:42	6:28	6:35	0:00	17:45	29	0:36
46 F	ROD Noah +C	0	0	0	4	0	1	-1	0.00	1	1	4	0	6	+1		4:00		1:22		30	0:36
58 D	LECOULTRE Simon	1	0	1	0	0	0	0	0.00	0	2	0	0	2	+1	4:07	6:40	4:31	1:42	17:00	32	0:31
95 F	MOY Tyler (BP)	1	1	2	0	4	2	2	66.67	1	0	1	0	2	+1	6:14	5:45	6:31	1:20	19:50	28	0:42
25 D	KARRER Roger	0	0	0	0	0	0	0	0.00	0	1	0	0	1	0	5:47	3:53			15:11	29	0:31
31 F	MÜLLER Marco +A	0	0	0	0	8	7	1	53.33	0	1	1	0	2	0		4:54		0:00	13:26	23	0:35
33 F	BERTAGGIA Alessio	1	0	1	0	0	0	0	0.00	0	0	1	2	3	-1		4:45			15:34	28	0:33
67 F	HISCHIER Luca	0	0	0	0	0	0	0	0.00	2	0	1	0	3	-1					12:35	21	0:35
84 D	KREIS Samuel	0	0	0	4	0	0	0	0.00	0	0	1	0	1	-2	4:24	3:24	3:41	1:16	12:45	25	0:30
11 F	MAILLARD Guillaume	0	0	0	0	0	0	0	0.00	1	1	0	0	2	0	3:22	3:38	2:29	0:00	9:29	11	0:51
59 F	SIMION Dario	0	0	0	0	0	0	0	0.00	1	0	0	0	1	-1	3:58	5:32	5:02	0:00	14:32	20	0:43
61 D	HELDNER Fabian	0	0	0	0	0	0	0	0.00	0	0	1	0	1	0	3:59	4:07	3:24	1:12	12:42	23	0:33
75 F	JÄGER Ken	0	0	0	0	0	0	0	0.00	0	0	0	0	0	-1	1:31	1:05	0:19	0:00	2:55	7	0:25
77 F	BADER Thierry	0	0	0	2	1	6	-5	14.29	0	0	0	0	0	-1	5:02	4:32	4:01	0:00	13:35	22	0:37
1 GK	van POTTELBERGHE Joren	0	0	0	0					0	0	0	0	0								
50 GK	NYFFELER Melvin	0	0	0	0					0	0	0	0	0								
Total		3	4	7	16	29	34	-5	46.03	8	11	18	2	39								

Team : F	RUS (white)																					
Head Co	oach: BRATASH Oleg									Sh	ots	on	Goa	I				Tin	ne on	Ice		
No. Pos	. Name	G	Α	Р	PIM	FO+	FO-	FO+/-	FO%	1	2	3 (OT	TS	+/-	1	2	3	ОТ	TOT	SHF	AVG
6 D	ZAITSEV Yegor	0	1	1	0	0	0	0	0.00	0	1	0	0	1	0	4:57	7:07	7:13	0:55	20:12	28	0:43
7 D	VOLKOV Artyom	0	0	0	2	0	0	0	0.00	0	0	0	0	0	0	4:25	5:58	6:07	0:00	16:30	25	0:39
10 F	TOLCHINSKY Sergei	0	2	2	2	0	0	0	0.00	1	0	0	1	2	+1	3:52	6:35	5:53	2:22	18:42	23	0:48
47 F	IGUMNOV Ivan	1	0	1	0	11	8	3	57.89	0	0	2	1	3	+1	5:31	7:35	6:11	2:13	21:30	28	0:46
83 F	BRYUKVIN Vladimir +A	1	0	1	0	0	0	0	0.00	3	3	0	0	6	+1	5:22	6:40	4:38	2:01	18:41	25	0:44

YAYLA ARENA



SUN 10 NOV 2019 START TIME 11:00 END TIME 13:36

ICE HOCKEY DEUTSCHLAND CUP ROUND ROBIN, GAME 5



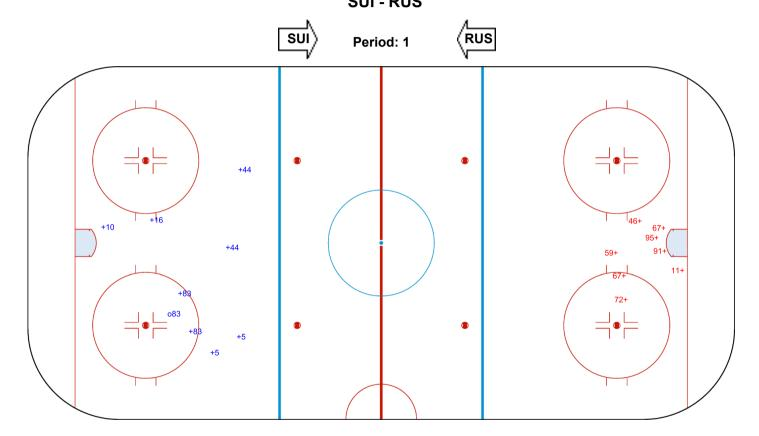
Head Co	Head Coach: BRATASH Oleg									Shots on Goal						Time on Ice						
No. Pos.	. Name	G	Α	Р	PIM	FO+	FO-	FO+/	- FO%	1	2	3	ОТ	TS	+/-	1	2	3	ОТ	TOT	SHF	AVG
14 F	VORONIN Kirill	0	0	0	2	0	0	0	0.00	0	1	0	0	1	-2	5:27	3:53	3:25	0:23	13:08	23	0:34
16 F	KODOLA Vladislav	0	0	0	2	5	8	-3	38.46	1	1	0	1	3	-2	4:18	4:12	4:38	1:46	14:54	25	0:35
21 D	YERMAKOV Andrei	0	0	0	2	0	0	0	0.00	0	1	0	0	1	-1	5:10	5:08	0:00	0:00	10:18	16	0:38
22 D	KUDAKO Vadim	0	0	0	0	0	0	0	0.00	0	1	0	0	1	-2	5:58	4:31	8:55	0:44	20:08	27	0:44
71 F	GREBENSHIKOV Svyatoslav	0	0	0	2	0	0	0	0.00	0	0	2	0	2	-2	4:15	3:35	4:29	0:00	12:19	22	0:33
5 D	YUDIN Dmitry +C	0	0	0	2	0	0	0	0.00	2	0	1	0	3	-1	5:13	4:14	3:15	0:00	12:42	20	0:38
19 F	IVANOV Georgy	0	0	0	0	11	7	4	61.11	0	0	0	0	0	0	4:54	4:04	4:54	0:31	14:23	24	0:35
24 F	PORYADIN Pavel	0	0	0	2	0	0	0	0.00	0	1	0	0	1	0	4:00	2:45	2:04	1:37	10:26	19	0:32
73 D	SHEMEROV Alexander	0	0	0	2	0	0	0	0.00	0	1	0	1	2	0	4:53	4:14	4:33	1:44	15:24	27	0:34
91 F	GALIMOV Artyom	0	0	0	2	0	2	-2	0.00	0	1	1	0	2	0	3:27	4:47	3:34	0:00	11:48	22	0:32
15 F	TSYPLAKOV Maxim (BP)	0	1	1	0	0	0	0	0.00	0	1	1	0	2	+1	3:24	2:40	4:31	0:33	11:08	16	0:41
44 D	PROVOLNEV Vladislav	0	0	0	0	0	0	0	0.00	2	1	0	1	4	+2	4:06	4:16	4:34	0:42	13:38	23	0:35
58 F	ILYIN Daniil +A	1	0	1	2	7	4	3	63.64	0	1	0	0	1	+1	4:40	3:44	3:33	0:39	12:36	20	0:37
59 D	VORONKOV Yegor	0	1	1	0	0	0	0	0.00	0	1	1	0	2	+2	4:46	4:09	4:58	0:52	14:45	25	0:35
66 F	VERYAYEV Danil	0	1	1	0	0	0	0	0.00	0	0	0	0	0	+1	4:11	2:30	3:53	0:00	10:34	18	0:35
30 GK	KONOVALOV Ilya	0	0	0	0					0	0	0	0	0								
94 GK	TARASOV Daniil	0	0	0	0					0	0	0	0	0								
Total		4	6	10	22	34	29	5	53.97	9	15	8	6	38								

Lege	end:						
(G)	Goals in tournament	*	does not count for Plus/minus	+/-	Plus/minus net	+A	Assistant captain
+C	Captain	Α	Assists	AVG	Average time on ice / shift	D	Defence
EQ	Equal strength	ET/Res	Penalty end time/Result of game	F	Forward	FO-	Face-offs lost
FO%	Face-offs won as percentage	FO+	Face-offs won	FO+/-	Face-offs net	G	Goals
GK	Goalkeeper	GWG	Game winning goal	MIP	Minutes in play (GK)	No.	Jersey number
ОТ	Overtime	Р	Points	PIM	Penalties in minutes	Pos.	Position
PP1	Power play - 1 player	PPG	Power play goals	PSS	Penalty shot shootout	SHF	Number of shifts
SHG	Shorthanded goals	SOG	Shots on goal	SVS	Saves	TOT	Total
TPP	Time on power play	TS	Total shots				



SHOT CHART SUI - RUS

GK 50 of SUI



Shots by SUI
Goals (o): 0 SSG (+): 8

SSP (>): 0



GK 94 of RUS

SPG (-): 0

Legen	i:							
GK	Goalkeeper	SPG	Shots past goal	SSG	Shots saved by goalkeeper	SSP	Shots saved by player	

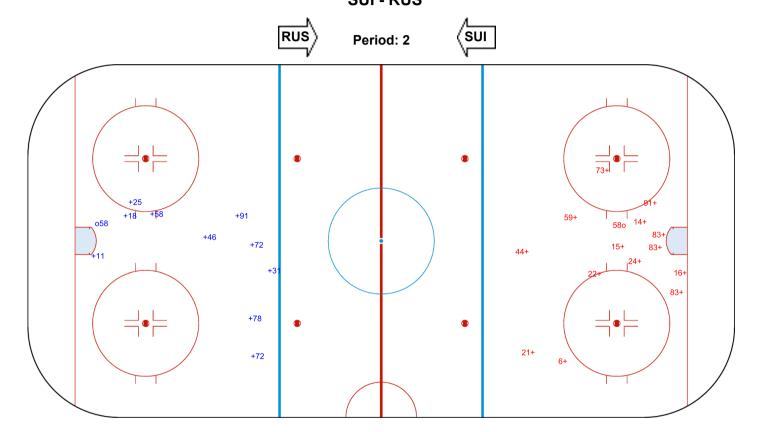




SHOT CHART SUI - RUS


o58

GK 94 of RUS



Shots by RUS

Goals (o): 1 SSG (+): 14 SSP (>): 0 SPG (-): 0



GK 50 of SUI

Legen	d:							
GK	Goalkeeper	SPG	Shots past goal	SSG	Shots saved by goalkeeper	SSP	Shots saved by player	



Shots by SUI

Goals (o): 2

SSP (>): 0

SSG (+): 16

SPG (-): 0

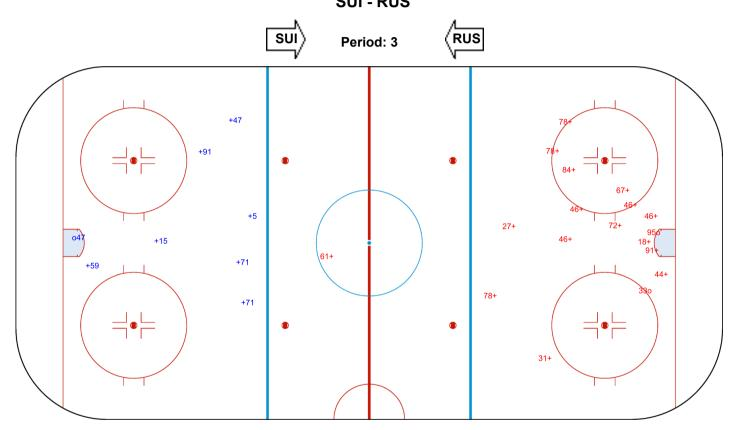
GK 94 of RUS

o33

SHOT CHART SUI - RUS



GK 50 of SUI





GK Goalkeeper SPG Shots past goal SSG Shots saved by goalkeeper SSP Shots saved by player	Lege	nd:						
	GK		SPG	SSG	Shots saved by goalkeeper	SSP	Shots saved by player	




Shots by RUS

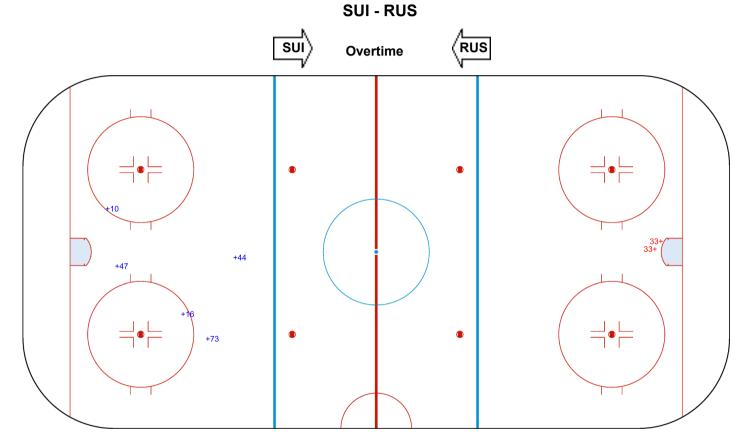
SUN 10 NOV 2019 START TIME 11:00



SHOT CHART



GK 50 of SUI



Shots by SUI
Goals (o): 0 SSG (+): 2

SSP (>): 0



GK 94 of RUS

SPG (-): 0

Legen	i:							
GK	Goalkeeper	SPG	Shots past goal	SSG	Shots saved by goalkeeper	SSP	Shots saved by player	



Total wins / period

Total wins / period



FACE-OFF CHART SUI - RUS

PERIOD 1

SUI	RUS	SUI	RUS	SUI	RUS
Def. zone	Att. zone	Neutra	al zone	Att. zone	Def. zone
- 77	+ 19	- 31	+ 47	+ 31	- 47
- 18	+ 16	+ 31	- 19	+ 31	- 16
+ 44	- 47	- 31	+ 19	+ 95	- 47
- 18	+ 19	- 18	+ 16	+ 91	- 16
+ 77	- 58			- 91	+ 19
+ 31	- 58			- 44	+ 58
- 18	+ 47			- 31	+ 16
- 44	+ 47			- 77	+ 19
				- 18	+ 19
3 / 38%	5 / 62%	1 / 25%	3 / 75%	4 / 44%	5 / 56%

Total wins all zones

SUI	RUS
8 / 38%	13 / 62%

PERIOD 2

SUI	RUS	SUI	RUS	SUI	RUS
Def. zone	Att. zone	Neutr	Neutral zone		Def. zone
+ 91	- 16	- 31	+ 47	- 77	+ 58
- 31	+ 47	+ 91	- 16	+ 95	- 19
- 46	+ 19	+ 95	- 19	+ 91	- 91
- 77	+ 58	+ 91	- 47	+ 91	- 91
- 31	+ 19			- 95	+ 47
+ 91	- 47			+ 44	- 16
- 77	+ 58			+ 31	- 58
+ 31	- 47			+ 91	- 47
3 / 38%	5 / 62%	3 / 75%	1 / 25%	6 / 75%	2 / 25%

Total wins all zones

SUI	RUS
12 / 60%	8 / 40%

PERIOD 3

ı						
	SUI	RUS	SUI	RUS	SUI	RUS
	Def. zone	Att. zone	Neutra	al zone	Att. zone	Def. zone
	+ 31	- 19	- 91	+ 47	- 77	+ 58
	+ 18	- 19	+ 31	- 19	- 27	+ 47
	- 18	+ 19	+ 18	- 16	- 91	+ 47
	- 31	+ 58	+ 18	- 16	+ 95	- 58
			+ 91	- 47	- 91	+ 19
			- 18	+ 19	- 95	+ 58
			+ 18	- 16	+ 44	- 19
					- 18	+ 16
					- 91	+ 16
Total wins / period	2 / 50%	2 / 50%	5 / 71%	2 / 29%	2 / 22%	7 / 78%

Total wins all zones

SUI	RUS
9 / 45%	11 / 55%

OVERTIME



ICE HOCKEY DEUTSCHLAND CUP ROUND ROBIN, GAME 5



	SUI	RUS
	Def. zone	Att. zone
	- 18	+ 47
Total wins / period	0 / 0%	1 / 100%

SUI	RUS
Neutra	al zone
- 44	+ 47
0 / 0%	1 / 100%
0 / 0 / 0	.,,

RUS
Def. zone

Total wins all zones

SUI	RUS
0 / 0%	2 / 100%

TOTAL

 SUI
 RUS

 Def. zone
 Att. zone

Total wins / game

8 / 38%

13 / 62%

SUI	RUS	
Neutral zone		
9 / 56%	7 / 44%	

SUI RUS	
Att. zone	Def. zone
12 / 46%	14 / 54%

l otal wins		
all zones		
SUI RUS		
29 / 46%	34 / 54%	

HEAD TO HEAD

-				RUS							
	No.	16	19	47	58	91	Tot	wins SUI	Dz	Nz	Az
	18	3 - 3	1 - 4	0 - 2			13	4 31%	1 17%	3 60%	0 0%
	27			0 - 1			1	0 0%			0 0%
	31	1 - 1	3 - 2	2 - 3	2 - 1		15	8 53%	3 50%	2 40%	3 75%
	44	1 - 0	1 - 0	1 - 2	0 - 1		6	3 50%	1 50%	0 0%	2 67%
SUI	46		0 - 1				1	0 0%	0 0%		
	77		0 - 2		1 - 4		7	1 14%	1 25%		0 0%
	91	3 - 1	0 - 2	4 - 2		2 - 0	14	9 64%	2 100%	3 75%	4 50%
	95		2 - 0	1 - 1	1 - 1		6	4 67%		1 100%	3 60%
	Tot	13	18	19	11	2	63	29 46%	8 38%	9 56%	12 46%
	wins RUS	5 38%	11 61%	11 58%	7 64%	0 0%	34 54%				
	Dz	3 50%	4 67%	3 50%	4 67%	0 0%	14 54%				
	Nz	1 20%	2 40%	4 67%			7 44%				
	Az	1 50%	5 71%	4 57%	3 60%		13 62%				

Lege	end:								
Az	Attacking zone	Dz	Defending zone	No.	Jersey number	Nz	Neutral zone	Tot	Total face-offs played



GAME ROSTER

GER - SVK

Team: SVK

Referees Linesmen

PIECHACZEK Daniel (GER), WESTHAUS Volker (GER) MERTEN Jonas (GER), PONOMARJOW Nicolaj (GER)

Goalkeepers

Team: GER

No. Name	GP	MIP	GA	SVS	SOG	SVS%	GAA
31 TREUTLE Niklas	2	64:59	4	29	33	87.88	3.69
32 REICH Kevin	1	00:00	0	0	0	0.00	0.00
35 NIEDERRERGER Mathias	1	60.00	3	29	32	90.62	3.00

No. Name	GP	MIP	GA	svs	SOG	SVS%	GAA
30 GODLA Denis	2	60:44	3	19	22	86.36	2.96
92 KOSARISTAN Andrej	2	59:32	4	23	27	85.19	4.03

Team Roster

Team:	GER (gold)							Team:	SVK (blue)						
No. Pos		GP	G	Α	PTS	PIM	+/-	No. Pos	. Name	GP	G	Α	PTS	PIM	+/-
3 D	BITTNER Dominik	2	0	1	1	0	+2	3 D	STAJNOCH Martin	0	0	0	0	0	0
6 D	SACHER Mirko	1	0	0	0	0	0	11 F	ZUZIN Peter	2	0	0	0	2	-1
7 F	KASTNER Maximilian	2	0	2	2	0	-1	12 F	GRIGER David	2	0	0	0	0	-1
9 F	BRUNNHUBER Tim	1	0	0	0	0	0	14 D	CERESNAK Peter	2	0	1	1	2	-1
11 D	NOWAK Marco	2	0	1	1	4	-1	17 F	BUCEK Samuel	2	0	1	1	2	-3
12 F	DUMONT Lucas	1	0	0	0	0	0	18 F	KUDRNA Andrej	2	1	0	1	2	-3
27 F	UVIRA Sebastian	1	0	0	0	0	0	21 F	SUKEL Jakub	2	0	1	1	0	+1
31 GK	TREUTLE Niklas	2	0	0	0	0		22 D	CHOVAN Martin	2	0	0	0	2	-1
32 GK	REICH Kevin	1	0	0	0	0		23 F	LISKA Adam	2	1	0	1	0	0
35 GK	NIEDERBERGER Mathias	1	0	0	0	0		24 F	ZIGO Tomas	2	0	0	0	0	-3
38 D	WAGNER Fabio	2	0	0	0	0	0	27 F	KRIVOSIK Filip	2	2	0	2	0	+1
41 D	MÜLLER Jonas	2	0	0	0	2	-1	28 D	BODAK Martin	2	0	0	0	0	0
49 F	KAMMERER Maximilian	2	1	1	2	0	-1	29 F	HRIVIK Marek	2	0	1	1	2	-3
52 F	ZIEGLER Sven	1	0	0	0	0	0	30 GK	GODLA Denis	2	0	0	0	0	
55 F	SCHÜTZ Felix	2	1	0	1	0	0	44 D	ROSANDIC Mislav	2	0	1	1	0	+1
59 F	WOLGEMUTH Tim	1	0	0	0	0	-1	47 F	LUNTER Mario	2	0	0	0	0	-2
67 D	EBNER Bernhard	2	0	0	0	0	-1	61 D	TRSKA Peter	2	0	0	0	0	-1
70 F	DAUBNER Maximilian	2	0	0	0	0	0	64 D	KOCH Patrik	2	0	0	0	4	-2
77 F	FISCHBUCH Daniel	2	1	3	4	2	+1	71 D	DALOGA Marek	2	0	0	0	0	-3
79 D	UGBEKILE Colin	1	0	0	0	0	0	72 F	KOLLAR Andrej	2	0	2	2	0	+1
84 F	OBLINGER Alexander	1	0	0	0	0	-1	81 F	SISOVSKY Peter	2	0	1	1	0	+1
85 D	BRANDT Marcel	2	0	1	1	0	+1	91 F	SUKEL Matus	2	0	0	0	0	+1
86 F	PIETTA Daniel	2	2	2	4	0	0	92 GK	KOSARISTAN Andrej	2	0	0	0	0	
92 F	NOEBELS Marcel	2	0	2	2	0	+2								
93 D	SEZEMSKY Simon	2	1	0	1	2	0								
95 F	TIFFELS Frederik	2	1	1	2	0	-2								
96 F	EDER Andreas	2	0	0	0	0	0								

Head Coach: SÖDERHOLM Toni Head Coach: RAMSAY Craig

Legend:

Α **Assists** D Defence GΑ Goals against

MIP Minutes and seconds played

GAA Goals against as average per 60 minutes No. Jersey number

SOG Shots on goal

Forward **GK** Goalkeeper PIM Penalties in minutes SVS Saves

G Goals GP

Games played Pos. Position

SVS% Saves in percentage

Plus/minus net

PTS Points





LINE-UPS

GER - SVK

Referees

PIECHACZEK Daniel (GER), WESTHAUS Volker (GER)

Linesmen

MERTEN Jonas (GER), PONOMARJOW Nicolaj (GER)

Goalkeepers Team: GER

No. Name

35 NIEDERBERGER Mathias

32 REICH Kevin

Team Line-ups

Team: GER (gold)

No. Pos.	Name					
11 D	NOWAK Marco +C					
67 D	EBNER Bernhard					
49 F	KAMMERER Maximilian					
55 F	SCHÜTZ Felix					
95 F	TIFFELS Frederik					
38 D	WAGNER Fabio					
85 D	BRANDT Marcel					
77 F	FISCHBUCH Daniel					
86 F	PIETTA Daniel +A					
92 F	NOEBELS Marcel +A					
3 D	BITTNER Dominik					
41 D	MÜLLER Jonas					
12 F	DUMONT Lucas					
84 F	OBLINGER Alexander					
96 F	EDER Andreas					
79 D	UGBEKILE Colin					
9 F	BRUNNHUBER Tim					
52 F	ZIEGLER Sven					
59 F	WOLGEMUTH Tim					
Head Co	Head Coach: SÖDERHOLM Toni					

NOT DRESSED:

6 D	SACHER Mirko
7 F	KASTNER Maximilian
27 F	UVIRA Sebastian
31 GK	TREUTLE Niklas
70 F	DAUBNER Maximilian
93 D	SEZEMSKY Simon
	OLLLINGITI CIIIIOII

Team: SVK No. Name

30 GODLA Denis

92 KOSARISTAN Andrej

Team: SVK (blue)

No. Pos	. Name
14 D	CERESNAK Peter +C
71 D	DALOGA Marek +A
11 F	ZUZIN Peter
24 F	ZIGO Tomas
72 F	KOLLAR Andrej
22 D	CHOVAN Martin
64 D	KOCH Patrik
17 F	BUCEK Samuel
18 F	KUDRNA Andrej
29 F	HRIVIK Marek +A
28 D	BODAK Martin
44 D	ROSANDIC Mislav
12 F	GRIGER David
23 F	LISKA Adam
81 F	SISOVSKY Peter
21 F	SUKEL Jakub
27 F	KRIVOSIK Filip
91 F	SUKEL Matus

Head Coach: RAMSAY Craig

NOT DRESSED:

3 D	STAJNOCH Martir
47 F	LUNTER Mario
61 D	TRSKA Peter

Legend	l:						
D	Defence	F	Forward	No.	Jersey number	Pos.	Position
+A	Assistant captain	+C	Captain				





GRAPHICAL LINE-UPS

GER - SVK

Refer	ees
-------	-----

PIECHACZEK Daniel (GER), WESTHAUS Volker (GER)

Linesmen

MERTEN Jonas (GER) , PONOMARJOW Nicolaj (GER)

11 NOWAK Marco +C

Team: GER - Germany (gold)

Head Coach: SÖDERHOLM Toni

S1 35 NIEDERBERGER Mathias

32 REICH Kevin

S2

49 KAMMERER Maximilian 55 SCHÜTZ Felix S5 S6 95 TIFFELS Frederik 38 WAGNER Fabio 85 BRANDT Marcel 92 NOEBELS Marcel +A 77 FISCHBUCH Daniel 86 PIETTA Daniel +A 41 MÜLLER Jonas 3 BITTNER Dominik 12 DUMONT Lucas 96 EDER Andreas 84 OBLINGER Alexander 79 UGBEKILE Colin 59 WOLGEMUTH Tim 9 BRUNNHUBER Tim 52 ZIEGLER Sven

Team: SVK - Slovakia (blue) Head Coach: RAMSAY Craig

67 EBNER Bernhard

S1 30 GODLA Denis

92 KOSARISTAN Andrej

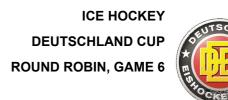
S3 71 DALOGA Marek +A S2 14 CERESNAK Peter +C

S4	11 ZUZIN Peter	S5	24 ZIGO Tomas	S6	5 72 KOLLAR Andrej
		64 KOCH Patrik		22 CHOVAN	Martin
	17 BUCEK Samuel		29 HRIVIK Marek +A		18 KUDRNA Andrej
		44 ROSANDIC Mislav	,	28 BODAK I	Martin
	81 SISOVSKY Peter		12 GRIGER David		23 LISKA Adam
	21 SUKEL Jakub		91 SUKEL Matus		27 KRIVOSIK Filip

Legend:					
Sn	Starting position	+A	Assistant captain	+C	Captain

YAYLA ARENA

SUN 10 NOV 2019 START TIME 14:30 END TIME 16:47







GER - SVK 2 - 3 (1 - 0 , 1 - 1 , 0 - 1 , 0 - 1)

	Spectators Referens																			
Spectators	s Referees							Linesmen												
4633	PIEC	HACZE	K Daniel	(GER) , WE	STH	AUS Volker (GER)	MERTEN Jonas (GER) , PONOMARJOW Nicolaj (GER)													
Team Statis	tics																			
Period		Scor	e e	svs	s sog		Р	IM	TPP	PPG	SHG									
1		1: (0	6: 3	3 4:6		0 :	2	02:00 : 00:00	0: 0	0: 0									
2		1:	1	10: 6	10: 6 7:11				02:00 : 00:00	0: 0	0: 0									
3		0:	1	5 : 10	5:10 10:6				04:00 : 00:00	0: 0	0: 0									
OT		0:	1	2: 0	2: 0 0: 3				00:00 : 00:00	0: 0	0: 0									
Total		2:	3	23 : 19		21 : 26	0 :	8	08:00 : 00:00	0: 0	0: 0									
1st Period																				
Action	Time	ET/Res	Team	Type	No.	Name		(G)	Name of Assistant(s) / A	action Description										
GK	00:00		GER	71	35	NIEDERBERGER M			- Goalkeeper in											
GK	00:00		SVK		30	GODLA D			- Goalkeeper in											
Goal	06:25	1:0	GER	EQ	96	EDER A		(1)	41 MÜLLER J	On Ice GER 35 SVK 30 2	3 12 41 85 96 1 22 27 64 91									
Penalty	11:18	13:18	SVK	2 min.	64	KOCH P			- Tripping											
2nd Period																				
Action	Time	ET/Res	Team	Type	No.	Name		(G)	Name of Assistant(s) / A	action Description										
Goal	28:35	2:0	GER	EQ	96	EDER A		(2)	11 NOWAK M	On Ice GER 35 1										
	04 		0)///		• •	0111/51 14		(4)	79 UGBEKILE C	SVK 30 21 22 27 64 91										
Goal	31:57	2:1	SVK	EQ	91	SUKEL M		(1)	21 SUKEL J	On Ice GER 35	3 49 55 79 95 4 21 27 71 91									
Penalty	35:21	37:21	SVK	2 min.	21	SUKEL J			- Hooking	OVIC 30 1	421211131									
3rd Period									Ç .											
Action	Time	ET/Res	Team	Type	No.	Name		(G)	Name of Assistant(s) / A	action Description										
Penalty	48:17	50:17	SVK	2 min.	28	BODAK M			- Slashing											
Penalty	52:00	54:00	SVK	2 min.	22	CHOVAN M			- Hooking											
Goal	55:52	2:2	SVK	EQ	27	KRIVOSIK F		(3)	44 ROSANDIC M	On Ice GER 35 3										
GK	58:17		GER						91 SUKEL M	SVK 30 2 35 NIEDERBERG	1 27 28 44 91									
OI.	JU. 17		GER							Goalkeeper out	LIX IVI =									
Time-out	59:19		SVK																	
Overtime																				
Action	Time	ET/Res	Team	Туре	No.	Name		(G)	Name of Assistant(s) / A	action Description										
GK	60:00		GER		35	NIEDERBERGER M			- Goalkeeper in											
Goal	62:08	2:3	SVK	EQ	11	ZUZIN P		(1)	72 KOLLAR A	On Ice GER 35 5										
OK	00.00		055						64 KOCH P	SVK 30 1										
GK	62:08		GER							35 NIEDERBERGI Goalkeeper out	⊨K M -									
GK	62:08		SVK							30 GODLA D - Go	alkeeper out									
Goalkeeper	Record	ls																		
Team : GEI							Tean	n : S\	VK - Slovakia											

No. Name	SOG	svs	MIP	No. Name	SOG	SVS	MIP
35 NIEDERBERGER Mathias	26	23	60:25	30 GODLA Denis	21	19	62:08
32 REICH Kevin				92 KOSARISTAN Andrej			

Game Statistics

Team : GER (gold)

YAYLA

YAYLA ARENA

ICE HOCKEY DEUTSCHLAND CUP ROUND ROBIN, GAME 6



SUN 10 NOV 2019 START TIME 14:30 END TIME 16:47

Head Coach: SÖDERHOLM Toni													Goa	ı			Time on Ice							
No. Pos.	. Name	G	Α	Р	PIM	FO+	FO-	FO+/	· FO%	1	2	3	ОТ	TS	+/-	1	2	3	ОТ	TOT	SHF	AVG		
11 D	NOWAK Marco +C	0	1	1	0	0	0	0	0.00	0	1	1	0	2	+1	4:31	6:35	5:46	0:56	17:48	25	0:42		
49 F	KAMMERER Maximilian	0	0	0	0	0	0	0	0.00	1	1	1	0	3	-1	6:00	5:37	5:47	0:34	17:58	22	0:49		
55 F	SCHÜTZ Felix	0	0	0	0	5	6	-1	45.45	0	0	0	0	0	-2	5:46	4:11	5:35	0:34	16:06	20	0:48		
67 D	EBNER Bernhard	0	0	0	0	0	0	0	0.00	0	0	2	0	2	-1	5:23	4:02	4:29	0:34	14:28	22	0:39		
95 F	TIFFELS Frederik	0	0	0	0	0	0	0	0.00	0	0	2	0	2	-1	4:45	4:49	6:43	0:43	17:00	21	0:48		
38 D	WAGNER Fabio	0	0	0	0	0	0	0	0.00	0	0	0	0	0	-1	4:33	6:00	3:46	0:40	14:59	20	0:44		
77 F	FISCHBUCH Daniel	Ō	0	0	0	0	0	0	0.00	Ō	0	0	0	0	-1				0:47	20:04	24	0:50		
85 D	BRANDT Marcel	Õ	Ō	0	Ö	0	0	0	0.00	Õ	0	2	0	2	+1		4:46			18:30	22	0:50		
86 F	PIETTA Daniel +A	0	Ō	0	Ö	8	8	0	50.00	Õ	0	0	0	0	-1		7:13			21:35	26	0:49		
92 F	NOEBELS Marcel +A	0	Ö	0	0	0	0	0	0.00	0	1	0	0	1	-1					19:55	24	0:49		
3 D	BITTNER Dominik	0	0	0	0	0	0	0	0.00	1	0	0	0	1	0	5.19	4.58	4.31	0:00	14:48	24	0:37		
12 F	DUMONT Lucas	0	0	0	0	0	0	0	0.00	0	0	1	0	1	+2	4:29	3:44	3:25	0:00	11:38	16	0:43		
41 D	MÜLLER Jonas	Õ	1	1	0	0	0	0	0.00	1	1	1	0	3	0	5:53			0:00	19:10	24	0:47		
84 F	OBLINGER Alexander	0	0	0	Ö	0	0	0	0.00	0	1	0	0	1	+1		3:09			9.13	15	0:36		
96 F	EDER Andreas (BP)	2	0	2	0	5	5	0	50.00	1	1	0	0	2	+1		4:13			15:33	24	0:38		
9 F	BRUNNHUBER Tim	0	0	0	0	1	9	-8	10.00	0	0	0	0	0	0	4.31	5.18	3:57	0:00	13:46	18	0:45		
52 F	ZIEGLER Sven	0	0	0	0	0	0	0	0.00	0	1	0	0	1	n	4:50			0:00	17:08	17	1:00		
52 T	WOLGEMUTH Tim	0	0	0	0	0	0	0	0.00	0	0	0	0	0	0	4:09			0:00	12:49	15	0:51		
79 D	UGBEKILE Colin	0	1	1	0	0	0	0	0.00	0	0	0	0	0	0	5:29			0:00	12:54	20	0:38		
32 GK	REICH Kevin	0	0	0	0	U	U	U	0.00	0	0	0	0	0	U	3.29	4.03	3.22	0.00	12.54	20	0.30		
32 GK	REICH REVIII	U	U	U	U					U	U	U	U	U										
35 GK	NIEDERBERGER Mathias	0	0	0	0					0	0	0	0	0										
Total		2	3	5	0	19	28	-9	40.43	4	7	10	0	21										

Team : SVK (blue)																						
Head Coach: RAMSAY Craig							Shots on Goal						Time on Ice									
No. Pos. Name		G	Α	Р	PIM	FO+	FO-	FO+/	- FO%	1	2	3	ОТ	TS	+/-	1	2	3	ОТ	TOT	SHF	AVG
11 F	ZUZIN Peter	1	0	1	0	0	0	0	0.00	0	1	0	1	2	+1	4:15	5:16	4:22	0:30	14:23	23	0:37
14 D	CERESNAK Peter +C (BP)	0	0	0	0	0	0	0	0.00	0	0	0	0	0	+1	6:50	6:29	7:18	0:54	21:31	31	0:41
24 F	ZIGO Tomas	0	0	0	0	9	6	3	60.00	0	0	0	0	0	0	5:33	4:29	5:15	0:54	16:11	23	0:42
71 D	DALOGA Marek +A	0	0	0	0	0	0	0	0.00	1	0	1	2	4	+1	8:15	7:25	7:19	0:41	23:40	31	0:45
72 F	KOLLAR Andrej	0	1	1	0	0	0	0	0.00	0	1	0	0	1	+1	4:20	3:42	3:30	0:30	12:02	18	0:40
17 F	BUCEK Samuel	0	0	0	0	0	0	0	0.00	0	0	1	0	1	0	5:26	4:51	4:43	0:00	15:00	20	0:45
18 F	KUDRNA Andrej	0	0	0	0	0	0	0	0.00	1	2	1	0	4	0	3:43	4:06	4:46	0:41	13:16	23	0:34
22 D	CHOVAN Martin	0	0	0	2	0	0	0	0.00	1	0	1	0	2	-2	6:44	7:58	7:35	0:00	22:17	32	0:41
29 F	HRIVIK Marek +A	0	0	0	0	4	3	1	57.14	0	0	0	0	0	0	4:46	5:46	4:31	0:41	15:44	22	0:42
64 D	KOCH Patrik	0	1	1	2	0	0	0	0.00	0	4	1	0	5	-1	6:02	7:46	7:50	0:30	22:08	36	0:36
12 F	GRIGER David	0	0	0	0	7	7	0	50.00	1	1	0	0	2	0	4:31	6:18	4:32	0:00	15:21	18	0:51
23 F	LISKA Adam	0	0	0	0	0	0	0	0.00	2	0	0	0	2	0	5:38	6:52	5:54	1:05	19:29	29	0:40
28 D	BODAK Martin	0	0	0	2	1	0	1	100.00	0	0	0	0	0	+1	6:30	5:20	5:32	0:00	17:22	28	0:37
44 D	ROSANDIC Mislav	0	1	1	0	0	0	0	0.00	0	0	0	0	0	+1	5:55	4:50	5:06	0:00	15:51	24	0:39
81 F	SISOVSKY Peter	0	0	0	0	0	0	0	0.00	0	0	0	0	0	0	4:28	6:18	4:12	0:00	14:58	20	0:44
21 F	SUKEL Jakub	0	1	1	2	0	0	0	0.00	0	0	0	0	0	0	4:28	3:09	3:42	0:00	11:19	17	0:39
27 F	KRIVOSIK Filip	1	0	1	0	0	0	0	0.00	0	1	1	0	2	0	5:07	3:55	3:08	0:00	12:10	21	0:34
91 F	SUKEL Matus	1	1	2	0	7	3	4	70.00	0	1	0	0	1	0	5:06	3:34	6:02	0:00	14:42	21	0:42
30 GK	GODLA Denis	0	0	0	0	-	-			0	0	Ō	Ō	0	-							
92 GK	KOSARISTAN Andrej	0	0	0	0					0	0	0	0	0								
Total		3	5	8	8	28	19	9	59.57	6	11	6	3	26								

YAYLA ARENA



SUN 10 NOV 2019 START TIME 14:30 END TIME 16:47



Legend: Goals in tournament (G) +/-Plus/minus net +A Assistant captain +C Captain Assists AVG Defence **EQ** Equal strength Α Average time on ice / shift D ET/Res Penalty end time/Result of game Forward FO- Face-offs lost FO% Face-offs won as percentage FO+ Face-offs won FO+/- Face-offs net G **GK** Goalkeeper Goals MIP Minutes in play (GK) Jersey number **OT** Overtime Р Points No. PIM Pos. **PPG** Power play goals Penalties in minutes Position SHF Number of shifts SHG Shorthanded goals SOG Shots on goal SVS Saves TOT Total **TPP** Time on power play TS Total shots



SUN 10 NOV 2019 START TIME 14:30

Shots by SVK

SSG (+): 6

SPG (-): 0

GK 35 of GER

Goals (o): 0

SSP (>): 0

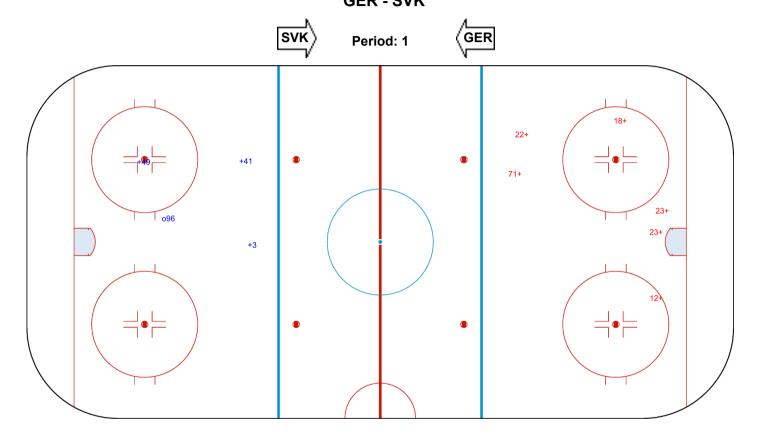
SHOT CHART GER - SVK

Shots by GER Goals (o): 1 SSG (+): 3 SSP (<): 0

SPG (-): 0

o96

GK 30 of SVK



GK Goalkeeper SPG Shots past goal SSG Shots saved by goalkeeper SSP Shots saved by player	Leg	jend:					
	GK	Goalkeeper	SPG	SSG	Shots saved by goalkeeper	SSP	



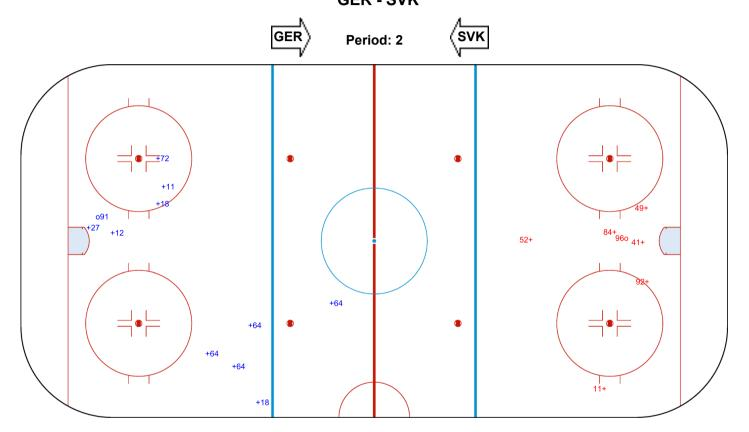
SUN 10 NOV 2019 START TIME 14:30

SHOT CHART GER - SVK

Shots by SVK Goals (o): 1 SSG (+): 10 SSP (<): 0 SPG (-): 0

o91

GK 35 of GER



Shots by GER Goals (o): 1 SSG (+): 6

SSP (>): 0 SPG (-): 0



GK Goalkeeper SPG Shots past goal SSG Shots saved by goalkeeper SSP Shots saved by player	Leg	end:						
	GK		SPG		Shots saved by goalkeeper	SSP	Shots saved by player	

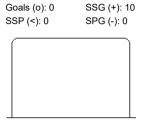


Shots by GER

SUN 10 NOV 2019 START TIME 14:30

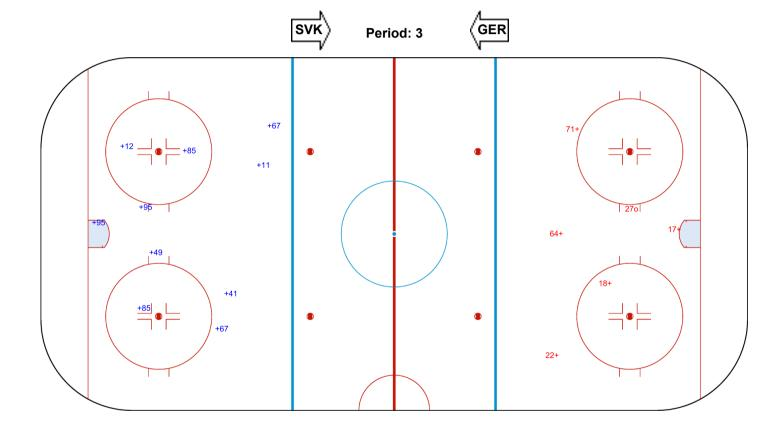


SHOT CHART GER - SVK



SSG (+): 10

GK 30 of SVK



Shots by SVK Goals (o): 1

SSG (+): 5 SSP (>): 0 SPG (-): 0



GK 35 of GER

Legen	d:							
GK	Goalkeeper	SPG	Shots past goal	SSG	Shots saved by goalkeeper	SSP	Shots saved by player	



SUN 10 NOV 2019 START TIME 14:30



Shots by SVK

SSG (+): 2

SPG (-): 0

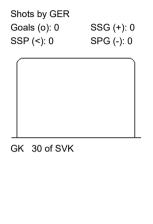
GK 35 of GER

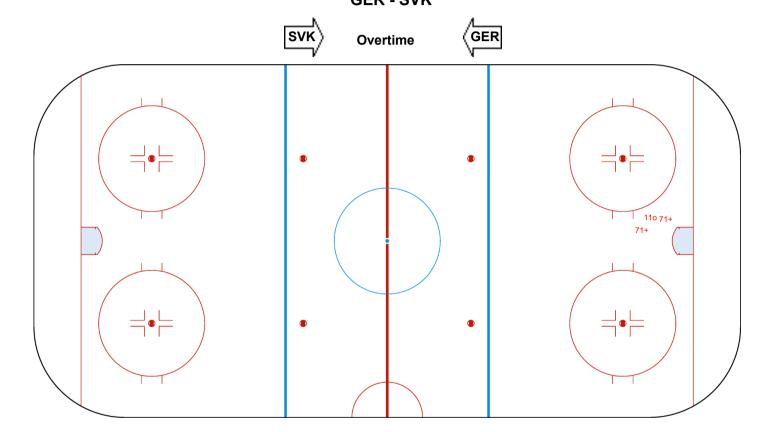
o11

Goals (o): 1

SSP (>): 0

SHOT CHART GER - SVK





Legend							
GK	Goalkeeper	SPG	Shots past goal	SSG	Shots saved by goalkeeper	SSP	Shots saved by player

Total wins / period

Total wins / period



SUN 10 NOV 2019 START TIME 14:30



FACE-OFF CHART GER - SVK

PERIOD 1

GER	SVK	GER	SVK	GER	SVK
Def. zone	Att. zone	Neutra	ıl zone	Att. zone	Def. zone
- 86	+ 29	+ 55	- 24	- 55	+ 24
- 96	+ 24	+ 86	- 29	- 86	+ 91
		- 9	+ 12	- 96	+ 91
		- 55	+ 28	+ 86	- 29
		- 55	+ 91	+ 9	- 91
				- 86	+ 12
0 / 0%	2 / 100%	2 / 40%	3 / 60%	2 / 33%	4 / 67%

Total wins all zones

GER	SVK
4 / 31%	9 / 69%

PERIOD 2

GER	SVK	GER	SVK	GER	SVK
Def. zone	Att. zone	Neutr	al zone	Att. zone	Def. zone
- 86	+ 29	- 55	+ 24	- 96	+ 12
+ 96	- 12	- 9	+ 91	- 9	+ 91
- 86	+ 29	- 9	+ 24	- 55	+ 24
+ 86	- 12	- 96	+ 24	- 55	+ 91
- 86	+ 12	- 9	+ 24	+ 96	- 24
+ 86	- 12	- 86	+ 12	- 9	+ 24
				+ 86	- 12
3 / 50%	3 / 50%	0 / 0%	6 / 100%	2 / 29%	5 / 71%

Total wins all zones

GER	svk
5 / 26%	14 / 74%

PERIOD 3

GER	SVK	GER	SVK	GER	SVK
Def. zone	Att. zone	Neutra	al zone	Att. zone	Def. zone
- 9	+ 12	+ 55	- 24	+ 86	- 12
		- 9	+ 24	+ 96	- 12
		+ 55	- 24	+ 96	- 12
		+ 55	- 24	- 96	+ 91
				+ 55	- 24
				+ 86	- 29
				+ 86	- 91
				- 9	+ 12
				+ 96	- 91
0 / 0%	1 / 100%	3 / 75%	1 / 25%	7 / 78%	2 / 22%

Total wins all zones

GER	SVK
10 / 71%	4 / 29%

OVERTIME

SVK
Att. zone

GER	SVK					
Neutra	ıl zone					
- 86	+ 29					
0 / 0%	1 / 100%					

GER	SVK
Att. zone	Def. zone

Total wins all zones

GER	SVK
0 / 0%	1 / 100%

Total wins / period

Total wins / period

TOTAL



SUN 10 NOV 2019 START TIME 14:30



 GER
 SVK

 Def. zone
 Att. zone

 Total wins / game
 3 / 33%
 6 / 67%

GER	SVK					
Neutral zone						
5 / 31%	11 / 69%					

SVK
Def. zone
11 / 50%

all zones						
GER	SVK					
19 / 40%	28 / 60%					

Total wins

HEAD TO HEAD

				SVK							
	No.	12	24	28	29	91	Tot	wins GER	Dz	Nz	Az
	9	0 - 3	0 - 4			1 - 2	10	1 10%	0 0%	0 0%	1 25%
	55		5 - 3	0 - 1		0 - 2	11	5 45%		4 57%	1 25%
GER	86	4 - 3			3 - 4	1 - 1	16	8 50%	2 33%	1 33%	5 71%
	96	3 - 1	1 - 2			1 - 2	10	5 50%	1 50%	0 0%	4 57%
	Tot	14	15	1	7	10	47	19 40%	3 33%	5 31%	11 50%
	wins SVK	7 50%	9 60%	1 100%	4 57%	7 70%	28 60%				
	Dz	3 43%	3 60%		0 0%	5 63%	11 50%				
	Nz	2 100%	5 56%	1 100%	1 50%	2 100%	11 69%				
	Az	2 40%	1 100%		3 100%		6 67%				

Leg	end:									
Az	Attacking zone	Dz	Defending zone	No.	Jersey number	Nz	Neutral zone	Tot	Total face-offs played	





TEAM STATISTICS

As of SUN 10 NOV 2019

Including Game #6

Scoring Efficiency

(Ranked by highest SG% / highest GP)

Power Play

(Ranked by highest PP% / highest GP)

Penalty Killing

(Ranked by highest PK% / highest GP)

R Team	GP GF SSG	SOG	SG%	R Team	GP	ADV P	PGF	PP%	TPP	M:S	R Team	GP [ovg	PPGA PK%	TSH	M:S
1 SUI 2 RUS 3 GER 4 SVK	3 12 88 3 10 82 3 9 78 3 7 88	92 8 87	12.00 10.87 10.34 7.61	1 GER 2 SUI 3 RUS 4 SVK	3 3 3	11 12 9 7		18.18 16.67 11.11 0.00	25:09 15:31	09:18 12:34 15:31 00:00	1 SVK 2 RUS 2 SUI 4 GER	3 3 3	9 13 13 4	2 84.62	25:34 22:27	

Goalkeeping

(Ranked by highest SVS%)

Penalties

(Ranked by highest PIM)

R Team	GP GA	svs	SOG	SVS%	GAA S	SHGA PPGA		so I	ENG	R Team	GP	2	5	10	GM	MP	PIM	PAVG
1 RUS	3 9	97	106	91.51	2.91	0 :	2	0	0	1 RUS	3	18	0	0	0	0	36	12:00
2 SUI	3 9	94	103	91.26	2.84	0 :	2	0	0	2 SUI	3	17	0	0	0	0	34	11:00
3 GER	3 10	81	91	89.01	3.24	0	1	0	0	3 SVK	3	12	0	0	0	0	24	8:00
4 SVK	3 10	61	71	85.92	3.29	0)	0	1	4 GER	3	5	0	0	0	0	10	3:00

Shorthanded Goals

(Ranked by highest NET / lowest GP)

R Team	GP	SHGF	SHGA	NET
1 GER 1 RUS	3	0	0	0
1 SUI	3	0	0	Ö
1 SVK	3	0	0	0

Attendance

(Ranked by highest average attendance)

	R Team	GP	Spect	AVG
3 RUS 3 13554 451 8 4 SUI 3 13429 447 0	2 SVK 3 RUS 4 SUI	3 3 3	13750 13554 13429	4625 4583 4518 4476 4550

Legend	l :				
2	Two (2) minute penalties	5	Five (5) minute penalties	10	Ten (10) minute penalties
ADV	Advantage (times on power play)	AVG	Average	DVG	Disadvantage (number of times shorthanded)
ENG	Empty net goals	GA	Goals against	GAA	Goals against as average per 60 minutes
GF	Goals for	GM	Game misconducts	GP	Number of games played
MP	Match penalties	M:S	Average time in min. and sec.	NET	SHGF - SHGA
PAVG	PIM in average	PIM	Penalties in minutes	PK%	Penalty killing percentage
PPGA	Power play goals against	PPGF	Power play goals for	PP%	Power play eff. as percentage
R	Ranking	SG%	Percentage of goals from total shots	SHGA	Shorthanded goals against
SHGF	Shorthanded goals for	SO	Shutouts	SOG	Shots on goal
Spect	Spectators	SSG	Shots saved by goalkeeper	SVS	Saves
SVS%	SVS as percentage of total SOG	TPP	Time of power play	TSH	Time shorthanded in min. and sec.





PLAYER STATISTICS BY TEAM



As of SUN 10 NOV 2019 Including Game #6

GER - Germany

Playing Statistics

No.	Name	Pos.	GP	G	A F	PTS	PIM	+/ -	GWG I	PPG S	SHG S	OG	SG%	TM	M/G	TSh	AT/S
3	BITTNER Dominik	D	3	0	1	1	0	+2	0	0	0	3	0.00	41:40	13:53	65	0:38
6	SACHER Mirko	D	1	0	0	0	0	0	0	0	0	0	0.00	14:56	14:56	25	0:35
7	KASTNER Maximilian	F	2	0	2	2	0	-1	0	0	0	5	0.00	35:17	17:38	44	0:48
9	BRUNNHUBER Tim	F	2	0	0	0	0	0	0	0	0	1	0.00	26:56	13:28	36	0:44
11	NOWAK Marco	D	3	0	2	2	4	0	0	0	0	9	0.00	49:39	16:33	72	0:41
12	DUMONT Lucas	F	2	0	0	0	0	+2	0	0	0	1	0.00	23:54	11:57	33	0:43
27	UVIRA Sebastian	F	1	0	0	0	0	0	0	0	0	0	0.00	16:19	16:19	23	0:42
31	TREUTLE Niklas	GK	2	0	0	0	0		0	0	0	0	0.00				
32	REICH Kevin	GK	2	0	0	0	0		0	0	0	0	0.00				
35	NIEDERBERGER Mathias	GK	2	0	0	0	0		0	0	0	0	0.00				
38	WAGNER Fabio	D	3	0	0	0	0	-1	0	0	0	0	0.00	42:13	14:04	62	0:40
41	MÜLLER Jonas	D	3	0	1	1	2	-1	0	0	0	4	0.00	49:18	16:26	62	0:47
49	KAMMERER Maximilian	F	3	1	1	2	0	-2	0	0	0	6	16.67	47:59	15:59	57	0:50
52	ZIEGLER Sven	F	2	0	0	0	0	0	0	0	0	3	0.00	31:38	15:49	34	0:55
55	SCHÜTZ Felix	F	3	1	0	1	0	-2	1	0	0	4	25.00	47:21	15:47	61	0:46
59	WOLGEMUTH Tim	F	2	0	0	0	0	-1	0	0	0	1	0.00	23:40	11:50	30	0:47
67	EBNER Bernhard	D	3	0	0	0	0	-2	0	0	0	3	0.00	40:19	13:26	61	0:39
70	DAUBNER Maximilian	F	2	0	0	0	0	0	0	0	0	1	0.00	26:35	13:17	33	0:48
77	FISCHBUCH Daniel	F	3	1	3	4	2	0	0	0	0	9	11.11	52:03	17:21	70	0:44
79	UGBEKILE Colin	D	2	0	1	1	0	0	0	0	0	1	0.00	26:02	13:01	37	0:42
84	OBLINGER Alexander	F	2	0	0	0	0	0	0	0	0	2	0.00	21:54	10:57	31	0:42
85	BRANDT Marcel	D	3	0	1	1	0	+2	0	0	0	4	0.00	45:01	15:00	63	0:42
86	PIETTA Daniel	F	3	2	2	4	0	-1	0	0	0	9	22.22	56:37	18:52	77	0:44
92	NOEBELS Marcel	F	3	0	2	2	0	+1	0	0	0	4	0.00	57:13	19:04	76	0:45
93	SEZEMSKY Simon	D	2	1	0	1	2	0	0	1	0	4	25.00	31:54	15:57	50	0:38
95	TIFFELS Frederik	F	3	1	1	2	0	-3	0	1	0	10	10.00	52:48	17:36	65	0:48
96	EDER Andreas	F	3	2	0	2	0	+1	0	0	0	3	66.67	44:07	14:42	62	0:42

Goalkeeping Statistics

No.	Name	GPT G	KD	GPI	MIP	MIP%	GA	svs	SOG	svs%	GAA	SO W L
31	TREUTLE Niklas	3	2	1	64:59	35.05	4	29	33	87.88	3.69	0 0 1
32	REICH Kevin	3	2	0	00:00	0.00	0	0	0	0.00	0.00	0 0 0
35	NIEDERBERGER Mathias	3	2	2	120.25	64 95	6	52	58	89 66	2 99	0 1 1

Legen	d:		·		·
Α	Assists	AT/S	Average time per shift	D	Defence
F	Forward	G	Goals	GA	Goals against
GAA	Goals against as average per 60 minutes	GK	Goalkeeper	GKD	Goalkeeper dressed
GP	Number of games played	GPI	Games played in	GPT	Number of games played by team
GWG	Game winning goals	L	Number of games lost	MIP	Minutes and seconds played
MIP%	MIP as percentage	M/G	Minutes per game	No.	Jersey number
PIM	Penalties in minutes	Pos.	Position on team	PPG	Power play goals
PTS	Points	SG%	Percentage of goals from total shots	SHG	Shorthanded goals
so	Shutouts	SOG	Shots on goal	SVS	Saves
SVS%	SVS as percentage of total SOG	TM	Total minutes played	TSh	Total shifts played
w	Number of games won	+/-	Plus/minus net		

correction TOI from Game # 6





PLAYER STATISTICS BY TEAM

As of SUN 10 NOV 2019 Including Game #5

RUS - Russia

Playing Statistics

	Name	Pos.	GP	G	A	PTS	PIM	+/ -	GWG F	PPG S	HG S	OG	SG%	TM	M/G	TSh	AT/S
1	TIKHOMIROV Andrei	GK	2	0	1	1	0		0	0	0	0	0.00				
5	YUDIN Dmitry	D	3	0	0	0	2	-2	0	0	0	7	0.00	41:51	13:57	67	0:37
6	ZAITSEV Yegor	D	3	0	1	1	2	0	0	0	0	1	0.00	54:24	18:08	80	0:40
7	VOLKOV Artyom	D	3	1	0	1	2	-1	0	0	0	3	33.33	45:43	15:14	73	0:37
10	TOLCHINSKY Sergei	F	3	2	2	4	2	+2	1	0	0	10	20.00	47:45	15:55	67	0:42
14	VORONIN Kirill	F	3	0	1	1	4	-1	0	0	0	2	0.00	43:20	14:26	70	0:37
15	TSYPLAKOV Maxim	F	3	0	1	1	0	0	0	0	0	7	0.00	34:58	11:39	53	0:39
16	KODOLA Vladislav	F	3	1	2	3	2	+1	0	0	0	6	16.67	49:28	16:29	74	0:40
19	IVANOV Georgy	F	3	0	1	1	0	+1	0	0	0	3	0.00	45:33	15:11	70	0:39
21	YERMAKOV Andrei	D	3	1	1	2	4	+2	0	0	0	5	20.00	39:21	13:07	64	0:36
22	KUDAKO Vadim	D	3	0	1	1	0	+1	0	0	0	2	0.00	51:01	17:00	75	0:40
24	PORYADIN Pavel	F	3	1	0	1	2	0	0	0	0	6	16.67	37:46	12:35	64	0:35
26	VOVCHENKO Daniil	F	2	0	2	2	0	+1	0	0	0	0	0.00	18:46	9:23	28	0:40
30	KONOVALOV Ilya	GK	2	0	0	0	0		0	0	0	0	0.00				
44	PROVOLNEV Vladislav	D	2	0	0	0	0	+1	0	0	0	5	0.00	26:31	13:15	44	0:36
47	IGUMNOV Ivan	F	3	1	1	2	0	-1	0	0	0	4	25.00	53:52	17:57	77	0:41
58	ILYIN Daniil	F	3	1	0	1	2	0	0	0	0	2	50.00	36:55	12:18	62	0:35
59	VORONKOV Yegor	D	3	0	1	1	2	+1	0	0	0	3	0.00	46:09	15:23	73	0:37
66	VERYAYEV Danil	F	2	0	1	1	0	+1	0	0	0	3	0.00	23:20	11:40	40	0:35
71	GREBENSHIKOV Svyatoslav	F	3	0	2	2	4	-3	0	0	0	5	0.00	45:09	15:03	72	0:37
73	SHEMEROV Alexander	D	2	0	0	0	2	0	0	0	0	3	0.00	29:45	14:52	48	0:37
83	BRYUKVIN Vladimir	F	3	1	0	1	2	+1	0	1	0	9	11.11	55:10	18:23	78	0:42
88	KARPUKHIN Ilia	D	2	0	0	0	0	-1	0	0	0	1	0.00	30:16	15:08	45	0:40
91	GALIMOV Artyom	F	2	0	0	0	4	0	0	0	0	4	0.00	28:29	14:14	50	0:34
94	TARASOV Daniil	GK	2	0	0	0	0		0	0	0	0	0.00				

Goalkeeping Statistics

No.	Name	GPT G	KD	GPI	MIP	MIP%	GA	svs	SOG	SVS%	GAA	SO W L
1	TIKHOMIROV Andrei	3	2	1	60:44	32.70	2	32	34	94.12	1.98	0 1 0
30	KONOVALOV Ilya	3	2	1	60:00	32.30	4	29	33	87.88	4.00	0 0 1
94	TARASOV Daniil	3	2	1	65:00	35.00	3	36	39	92.31	2.77	0 0 0

Legen	d:				
Α	Assists	AT/S	Average time per shift	D	Defence
F	Forward	G	Goals	GA	Goals against
GAA	Goals against as average per 60 minutes	GK	Goalkeeper	GKD	Goalkeeper dressed
GP	Number of games played	GPI	Games played in	GPT	Number of games played by team
GWG	Game winning goals	L	Number of games lost	MIP	Minutes and seconds played
MIP%	MIP as percentage	M/G	Minutes per game	No.	Jersey number
PIM	Penalties in minutes	Pos.	Position on team	PPG	Power play goals
PTS	Points	SG%	Percentage of goals from total shots	SHG	Shorthanded goals
so	Shutouts	SOG	Shots on goal	SVS	Saves
SVS%	SVS as percentage of total SOG	TM	Total minutes played	TSh	Total shifts played
W	Number of games won	+/-	Plus/minus net		





PLAYER STATISTICS BY TEAM

As of SUN 10 NOV 2019 Including Game #5

SUI - Switzerland

Playing Statistics

riayi	ng statistics																
No.	Name	Pos.	GP	G	A	PTS	PIM	+/ -	GWG P	PG S	HG S	OG	SG%	TM	M/G	TSh	AT/S
1	van POTTELBERGHE Joren	GK	2	0	0	0	0		0	0	0	0	0.00				
11	MAILLARD Guillaume	F	3	0	0	0	2	0	0	0	0	6	0.00	31:51	10:37	46	0:41
18	PRASSL Raphael	F	3	1	0	1	0	+1	0	0	0	6	16.67	47:14	15:44	80	0:35
25	KARRER Roger	D	3	0	0	0	2	-1	0	0	0	1	0.00	41:25	13:48	73	0:34
27	RATHGEB Yannick	D	3	0	0	0	4	+2	0	0	0	6	0.00	43:55	14:38	71	0:37
31	MÜLLER Marco	F	3	0	0	0	2	0	0	0	0	5	0.00	39:42	13:14	71	0:33
32	DESCLOUX Gauthier	GK	1	0	0	0	0		0	0	0	0	0.00				
33	BERTAGGIA Alessio	F	3	2	0	2	4	+1	0	1	0	5	40.00	44:39	14:53	83	0:32
43	GLAUSER Andrea	D	2	0	2	2	0	+1	0	0	0	1	0.00	22:46	11:23	43	0:31
44	SUTER Pius	F	3	3	4	7	4	+2	1	0	0	8	37.50	62:53	20:57	99	0:38
46	ROD Noah	F	3	1	2	3	4	+4	0	1	0	13	7.69	58:20	19:26	93	0:37
50	NYFFELER Melvin	GK	3	0	0	0	0		0	0	0	0	0.00				
51	PASCHOUD Claude-Curdin	D	3	0	1	1	2	+1	0	0	0	2	0.00	47:14	15:44	82	0:34
58	LECOULTRE Simon	D	3	1	0	1	2	+3	0	0	0	3	33.33	46:46	15:35	86	0:32
59	SIMION Dario	F	3	0	0	0	0	-1	0	0	0	4	0.00	35:40	11:53	58	0:36
61	HELDNER Fabian	D	3	0	1	1	0	+2	0	0	0	1	0.00	41:46	13:55	81	0:30
67	HISCHIER Luca	F	2	0	1	1	0	0	0	0	0	4	0.00	23:40	11:50	44	0:32
72	EGLI Dominik	D	3	0	3	3	0	+1	0	0	0	10	0.00	56:42	18:54	93	0:36
75	JÄGER Ken	F	2	0	0	0	0	-1	0	0	0	3	0.00	12:56	6:28	22	0:35
77	BADER Thierry	F	3	0	0	0	2	0	0	0	0	1	0.00	38:49	12:56	62	0:37
78	FAZZINI Luca	F	3	1	1	2	0	+1	0	0	0	5	20.00	48:55	16:18	70	0:41
84	KREIS Samuel	D	3	0	1	1	4	-1	0	0	0	1	0.00	47:26	15:48	89	0:31
91	FUCHS Jason	F	3	1	2	3	2	0	0	0	0	8	12.50	55:45	18:35	80	0:41
95	MOY Tyler	F	3	2	2	4	0	+3	1	0	0	7	28.57	51:11	17:03	78	0:39
98	MIRANDA Marco	F	0	0	0	0	0	0	0	0	0	0	0.00	0:00	0:00	0	0:00

Goalkeeping Statistics

No. Name	GPT GKD	GPI	MIP	MIP%	GA	svs	SOG	SVS%	GAA	SO W L
1 van POTTELBERGHE Joren	3 2	1	64:59	34.20	3	30	33	90.91	2.77	0 1 0
32 DESCLOUX Gauthier	3 1	0	00:00	0.00	0	0	0	0.00	0.00	0 0 0
50 NYFFELER Melvin	3 3	2	125:00	65.80	5	64	69	92.75	2.40	0 1 0

Legen	d:				
Α	Assists	AT/S	Average time per shift	D	Defence
F	Forward	G	Goals	GA	Goals against
GAA	Goals against as average per 60 minutes	GK	Goalkeeper	GKD	Goalkeeper dressed
GP	Number of games played	GPI	Games played in	GPT	Number of games played by team
GWG	Game winning goals	L	Number of games lost	MIP	Minutes and seconds played
MIP%	MIP as percentage	M/G	Minutes per game	No.	Jersey number
PIM	Penalties in minutes	Pos.	Position on team	PPG	Power play goals
PTS	Points	SG%	Percentage of goals from total shots	SHG	Shorthanded goals
so	Shutouts	SOG	Shots on goal	SVS	Saves
SVS%	SVS as percentage of total SOG	TM	Total minutes played	TSh	Total shifts played
w	Number of games won	+/-	Plus/minus net		





PLAYER STATISTICS BY TEAM



As of SUN 10 NOV 2019 Including Game #6

SVK - Slovakia

Playing Statistics

No.	Name	Pos.	GP	G	Α	PTS	PIM	+/ -	GWG	PPG	SHG S	OG	SG%	TM	M/G	TSh	AT/S
3	STAJNOCH Martin	D	0	0	0	0	0	0	0	0	0	0	0.00	0:00	0:00	0	0:00
11	ZUZIN Peter	F	3	1	0	1	2	0	1	0	0	5	20.00	41:38	13:52	63	0:39
12	GRIGER David	F	3	0	0	0	0	-1	0	0	0	4	0.00	38:34	12:51	52	0:44
14	CERESNAK Peter	D	3	0	1	1	2	0	0	0	0	4	0.00	63:22	21:07	90	0:42
17	BUCEK Samuel	F	3	0	1	1	2	-3	0	0	0	7	0.00	46:33	15:31	63	0:44
18	KUDRNA Andrej	F	3	1	0	1	2	-3	0	0	0	9	11.11	41:45	13:55	65	0:38
21	SUKEL Jakub	F	3	0	2	2	2	+1	0	0	0	1	0.00	37:00	12:20	55	0:40
22	CHOVAN Martin	D	3	0	0	0	4	-3	0	0	0	8	0.00	58:47	19:35	90	0:39
23	LISKA Adam	F	3	1	0	1	0	0	0	0	0	3	33.33	50:05	16:41	73	0:41
24	ZIGO Tomas	F	3	0	0	0	0	-3	0	0	0	2	0.00	45:17	15:05	67	0:40
27	KRIVOSIK Filip	F	3	3	0	3	0	+1	0	0	0	12	25.00	35:40	11:53	63	0:33
28	BODAK Martin	D	3	0	0	0	2	+1	0	0	0	1	0.00	49:36	16:32	76	0:39
29	HRIVIK Marek	F	3	0	1	1	2	-3	0	0	0	2	0.00	52:16	17:25	67	0:46
30	GODLA Denis	GK	3	0	0	0	0		0	0	0	0	0.00				
44	ROSANDIC Mislav	D	3	0	2	2	0	+2	0	0	0	6	0.00	48:19	16:06	73	0:39
47	LUNTER Mario	F	2	0	0	0	0	-2	0	0	0	2	0.00	31:17	15:38	45	0:41
61	TRSKA Peter	D	2	0	0	0	0	-1	0	0	0	0	0.00	18:23	9:11	31	0:35
64	KOCH Patrik	D	3	0	1	1	6	-3	0	0	0	7	0.00	61:03	20:21	93	0:39
71	DALOGA Marek	D	3	0	0	0	0	-2	0	0	0	13	0.00	66:49	22:16	91	0:44
72	KOLLAR Andrej	F	3	0	3	3	0	+2	0	0	0	3	0.00	19:44	6:34	31	0:38
81	SISOVSKY Peter	F	3	0	1	1	0	+1	0	0	0	2	0.00	38:24	12:48	61	0:37
91	SUKEL Matus	F	3	1	1	2	0	+1	0	0	0	1	100.00	39:56	13:18	63	0:38
92	KOSARISTAN Andrej	GK	3	0	0	0	0		0	0	0	0	0.00				

Goalkeeping Statistics

No. Name	GPT GKD	GPI	MIP	MIP%	GA	svs	SOG	SVS%	GAA	SO W L	
30 GODLA Denis	3 3	2	122:52	67.36	5	38	43	88.37	2.44	0 1 1	
92 KOSARISTAN Andrej	3 3	1	59:32	32.64	4	23	27	85.19	4.03	0 0 1	

Legen	d:				
Α	Assists	AT/S	Average time per shift	D	Defence
F	Forward	G	Goals	GA	Goals against
GAA	Goals against as average per 60 minutes	GK	Goalkeeper	GKD	Goalkeeper dressed
GP	Number of games played	GPI	Games played in	GPT	Number of games played by team
GWG	Game winning goals	L	Number of games lost	MIP	Minutes and seconds played
MIP%	MIP as percentage	M/G	Minutes per game	No.	Jersey number
PIM	Penalties in minutes	Pos.	Position on team	PPG	Power play goals
PTS	Points	SG%	Percentage of goals from total shots	SHG	Shorthanded goals
so	Shutouts	SOG	Shots on goal	SVS	Saves
SVS%	SVS as percentage of total SOG	TM	Total minutes played	TSh	Total shifts played
W	Number of games won	+/-	Plus/minus net		

correction TOI from Game # 6





GOALKEEPERS

As of SUN 10 NOV 2019

Including Game #6

(Ranked by highest SVS% / lowest GAA / highest GPI)

Rank	Name	No.	Team	GKD	GPI	MIP	MIP%	sog	GA :	svs	SVS%	GAA	PPGA	SHGA	so
1	NYFFELER Melvin	50	SUI	3	2	125:00	65.80	69	5	64	92.75	2.40	1	0	0
2	NIEDERBERGER Mathias	35	GER	2	2	120:25	64.95	58	6	52	89.66	2.99	0	0	0
3	GODLA Denis	30	SVK	3	2	122:52	67.36	43	5	38	88.37	2.44	0	0	0

(Goalkeepers with less than 40% of their team's total minutes (MIP% less 40)

Name	No.	Team	GKD	GPI	MIP	MIP% S	OG	GA	svs	SVS%	GAA	PPGA	SHGA	SO
TIKHOMIROV Andrei	1	RUS	2	1	60:44	32.70	34	2	32	94.12	1.98	0	0	C
TARASOV Daniil	94	RUS	2	1	65:00	35.00	39	3	36	92.31	2.77	1	0	(
van POTTELBERGHE Joren	1	SUI	2	1	64:59	34.20	33	3	30	90.91	2.77	1	0	0
TREUTLE Niklas	31	GER	2	1	64:59	35.05	33	4	29	87.88	3.69	1	0	C
KONOVALOV Ilya	30	RUS	2	1	60:00	32.30	33	4	29	87.88	4.00	1	0	0
KOSARISTAN Andrej	92	SVK	3	1	59:32	32.64	27	4	23	85.19	4.03	0	0	C

Legend:

GA Goals against
 GPI Games played in
 No. Jersey number
 SO Shutouts (no GA in

SO Shutouts (no GA in a game)SVS% SVS as percentage of total SOG

GAA Goals against as average per 60 minutes

MIP Minutes and seconds playedPPGA Power play goals againstSOG Shots on goal (G+SSG)

GKD Goalkeeper dressedMIP% MIP as percentageSHGA Shorthanded goals against

SVS Saves





SCORING LEADERS

As of SUN 10 NOV 2019 Including Game #6

(Ranked by highest PTS/ highest G/ lowest GP)

Rank Name	No.	Team	Pos.	GP	G	Α	PTS	PIM	+/-
1 SUTER Pius	44	SUI	F	3	3	4	7	4	+2
2 MOY Tyler	95	SUI	F	3	2	2	4	0	+3
2 PIETTA Daniel	86	GER	F	3	2	2	4	0	-1
2 TOLCHINSKY Sergei	10	RUS	F	3	2	2	4	2	+2
5 FISCHBUCH Daniel	77	GER	F	3	1	3	4	2	0
6 KRIVOSIK Filip	27	SVK	F	3	3	0	3	0	+1
7 FUCHS Jason	91	SUI	F	3	1	2	3	2	0
7 KODOLA Vladislav	16	RUS	F	3	1	2	3	2	+1
7 ROD Noah	46	SUI	F	3	1	2	3	4	+4
10 EGLI Dominik	72	SUI	D	3	0	3	3	0	+1
10 KOLLAR Andrej	72	SVK	F	3	0	3	3	0	+2
12 BERTAGGIA Alessio	33	SUI	F	3	2	0	2	4	+1
12 EDER Andreas	96	GER	F	3	2	0	2	0	+1
14 FAZZINI Luca	78	SUI	F	3	1	1	2	0	+1
14 IGUMNOV Ivan	47	RUS	F	3	1	1	2	0	-1
14 KAMMERER Maximilian	49	GER	F	3	1	1	2	0	-2
14 SUKEL Matus	91	SVK	F	3	1	1	2	0	+1
14 TIFFELS Frederik		GER	F	3	1	1	2	0	-3
14 YERMAKOV Andrei		RUS	D	3	1	1	2	4	+2
20 GLAUSER Andrea	43	SUI	D	2	0	2	2	0	+1
20 KASTNER Maximilian	7	GER	F	2	0	2	2	0	-1
20 VOVCHENKO Daniil		RUS	F	2	0	2	2	0	+1
23 GREBENSHIKOV Svyatoslav		RUS	F	3	0	2	2	4	-3
23 NOEBELS Marcel		GER	F	3	0	2	2	0	+1
23 NOWAK Marco	11	GER	D	3	0	2	2	4	0
23 ROSANDIC Mislav		SVK	D	3	0	2	2	0	+2
23 SUKEL Jakub		SVK	F	3	0	2	2	2	+1
28 SEZEMSKY Simon		GER	D	2	1	0	1	2	0
29 BRYUKVIN Vladimir		RUS	F	3	1	0	1	2	+1
29 ILYIN Daniil	58	RUS	F	3	1	0	1	2	0
29 KUDRNA Andrej		SVK	F	3	1	0	1	2	-3
29 LECOULTRE Simon		SUI	D	3	1	0	1	2	+3
29 LISKA Adam		SVK	F	3	1	0	1	0	0
29 PORYADIN Pavel		RUS	F	3	1	0	1	2	0
29 PRASSL Raphael	18	SUI	F	3	1	0	1	0	+1
29 SCHÜTZ Felix	55	GER	F	3	1	0	1	0	-2
29 VOLKOV Artyom	7	RUS	D	3	1	0	1	2	-1
29 ZUZIN Peter	11	SVK	F	3	1	0	1	2	0

Legen	d:					
Α	Assists	D	Defence	F	Forward	
G	Goals	GP	Number of games played	No.	Jersey number	
PIM	Penalties in minutes	Pos.	Position	PTS	Points	
+/-	Plus/minus net					





GOAL SCORING LEADERS

As of SUN 10 NOV 2019 Including Game #6

(Ranked by highest G/ lowest GP)

Rank	Name	No.	Team	Pos.	GP	G	S	SG%	PPG	SHG	+/-
1	KRIVOSIK Filip	27	SVK	F	3	3	12	25.00	0	0	+1
1	SUTER Pius	44	SUI	F	3	3	8	37.50	0	0	+2
3	BERTAGGIA Alessio	33	SUI	F	3	2	5	40.00	1	0	+1
3	EDER Andreas	96	GER	F	3	2	3	66.67	0	0	+1
3	MOY Tyler	95	SUI	F	3	2	7	28.57	0	0	+3
3	PIETTA Daniel	86	GER	F	3	2	9	22.22	0	0	-1
3	TOLCHINSKY Sergei	10	RUS	F	3	2	10	20.00	0	0	+2
8	SEZEMSKY Simon	93	GER	D	2	1	4	25.00	1	0	0
9	BRYUKVIN Vladimir	83	RUS	F	3	1	9	11.11	1	0	+1
9	FAZZINI Luca	78	SUI	F	3	1	5	20.00	0	0	+1
9	FISCHBUCH Daniel	77	GER	F	3	1	9	11.11	0	0	0
9	FUCHS Jason	91	SUI	F	3	1	8	12.50	0	0	0
9	IGUMNOV Ivan	47	RUS	F	3	1	4	25.00	0	0	-1
9	ILYIN Daniil	58	RUS	F	3	1	2	50.00	0	0	0
9	KAMMERER Maximilian	49	GER	F	3	1	6	16.67	0	0	-2
9	KODOLA Vladislav	16	RUS	F	3	1	6	16.67	0	0	+1
9	KUDRNA Andrej	18	SVK	F	3	1	9	11.11	0	0	-3
9	LECOULTRE Simon	58	SUI	D	3	1	3	33.33	0	0	+3
9	LISKA Adam	23	SVK	F	3	1	3	33.33	0	0	0
9	PORYADIN Pavel	24	RUS	F	3	1	6	16.67	0	0	0
9	PRASSL Raphael	18	SUI	F	3	1	6	16.67	0	0	+1
9	ROD Noah	46	SUI	F	3	1	13	7.69	1	0	+4
9	SCHÜTZ Felix	55	GER	F	3	1	4	25.00	0	0	-2
9	SUKEL Matus	91	SVK	F	3	1	1	100.00	0	0	+1
9	TIFFELS Frederik	95	GER	F	3	1	10	10.00	1	0	-3
9	VOLKOV Artyom	7	RUS	D	3	1	3	33.33	0	0	-1
9	YERMAKOV Andrei	21	RUS	D	3	1	5	20.00	0	0	+2
9	ZUZIN Peter	11	SVK	F	3	1	5	20.00	0	0	0

- 1	∟eger	10:						
I	D	Defence	F	Forward	G	Goals	GP	Number of games played
I	No.	Jersey number	Pos.	Position	PPG	Power play goals	S	Shots
- 19	SG%	Percentage of goals from total shots	SHG	Shorthanded goals	+/-	Plus/minus net		





ASSIST LEADERS

As of SUN 10 NOV 2019

Including Game #6

(Ranked by highest A/ lowest GP)

				(I Carr	ked by nighe	St A lowe	331 OI)
Rank	Name	No.	Team	Pos.	GP	Α	+/-
1	SUTER Pius	44	SUI	F	3	4	+2
2	EGLI Dominik	72	SUI	D	3	3	+1
2	FISCHBUCH Daniel	77	GER	F	3	3	0
2	KOLLAR Andrej	72	SVK	F	3	3	+2
5	GLAUSER Andrea	43	SUI	D	2	2	+1
	KASTNER Maximilian	7	GER	F	2	2	-1
5	VOVCHENKO Daniil	26	RUS	F	2	2	+1
8	FUCHS Jason	91	SUI	F	3	2	0
8	GREBENSHIKOV Svyatoslav	71	RUS	F	3	2	-3
8	KODOLA Vladislav	16	RUS	F	3	2	+1
8	MOY Tyler	95	SUI	F	3	2	+3
8	NOEBELS Marcel	92	GER	F	3	2	+1
8	NOWAK Marco	11	GER	D	3	2	0
8	PIETTA Daniel		GER	F	3	2	-1
8	ROD Noah	46	SUI	F	3	2	+4
8	ROSANDIC Mislav	44	SVK	D	3	2	+2
8	SUKEL Jakub	21	SVK	F	3	2	+1
8	TOLCHINSKY Sergei	10	RUS	F	3	2	+2
19	HISCHIER Luca	67	SUI	F	2	1	0
19	TIKHOMIROV Andrei	1	RUS	GK	2	1	+1
19	UGBEKILE Colin	79	GER	D	2	1	0
19	VERYAYEV Danil	66	RUS	F	2	1	+1
23	BITTNER Dominik	3	GER	D	3	1	+2
23	BRANDT Marcel	85	GER	D	3	1	+2
23	BUCEK Samuel	17	SVK	F	3	1	-3
23	CERESNAK Peter	14	SVK	D	3	1	0
	FAZZINI Luca	78	SUI	F	3	1	+1
23	HELDNER Fabian	61	SUI	D	3	1	+2
23	HRIVIK Marek		SVK	F	3	1	-3
23	IGUMNOV Ivan	47	RUS	F	3	1	-1
	IVANOV Georgy	19		F	3	1	+1
	KAMMERER Maximilian	49		F	3	1	-2
	KOCH Patrik	64		D	3	1	-3
23	KREIS Samuel		SUI	D	3	1	-1
23	KUDAKO Vadim	22	RUS	D	3	1	+1
23	MÜLLER Jonas		GER	D	3	1	-1
	PASCHOUD Claude-Curdin		SUI	D	3	1	+1
	SISOVSKY Peter		SVK	F	3	1	+1
	SUKEL Matus		SVK	F	3	1	+1
23	TIFFELS Frederik	95	GER	F	3	1	-3
	TSYPLAKOV Maxim	15	RUS	F	3	1	0
23	VORONIN Kirill	14	RUS	F	3	1	-1
23	VORONKOV Yegor	59	RUS	D	3	1	+1
	YERMAKOV Andrei		RUS	D	3	1	+2
23	ZAITSEV Yegor	6	RUS	D	3	1	0



Legend: Assists

A No. D Defence Forward GP Number of games played Pos. Position Jersey number +/-Plus/minus net

IHM037000_85D 6.0





DEFENCEMEN SCORING LEADERS

As of SUN 10 NOV 2019 Including Game #6

(Ranked by highest PTS / highest G / lowest GP)

Rank	Name	No.	Team	GP	G	А	PTS	PIM	+/-
1	EGLI Dominik	72	SUI	3	0	3	3	0	+1
2	YERMAKOV Andrei	21	RUS	3	1	1	2	4	+2
3	GLAUSER Andrea	43	SUI	2	0	2	2	0	+1
4	NOWAK Marco	11	GER	3	0	2	2	4	0
4	ROSANDIC Mislav	44	SVK	3	0	2	2	0	+2
6	SEZEMSKY Simon	93	GER	2	1	0	1	2	0
7	LECOULTRE Simon	58	SUI	3	1	0	1	2	+3
7	VOLKOV Artyom	7	RUS	3	1	0	1	2	-1
9	UGBEKILE Colin	79	GER	2	0	1	1	0	0
10	BITTNER Dominik	3	GER	3	0	1	1	0	+2
10	BRANDT Marcel	85	GER	3	0	1	1	0	+2
10	CERESNAK Peter	14	SVK	3	0	1	1	2	0
10	HELDNER Fabian	61	SUI	3	0	1	1	0	+2
10	KOCH Patrik	64	SVK	3	0	1	1	6	-3
10	KREIS Samuel	84	SUI	3	0	1	1	4	-1
10	KUDAKO Vadim	22	RUS	3	0	1	1	0	+1
10	MÜLLER Jonas	41	GER	3	0	1	1	2	-1
10	PASCHOUD Claude-Curdin	51	SUI	3	0	1	1	2	+1
10	VORONKOV Yegor	59	RUS	3	0	1	1	2	+1
10	ZAITSEV Yegor	6	RUS	3	0	1	1	2	0

 Legend:

 A
 Assists
 G
 Goals
 GP
 Number of games played

No. Jersey number PIM Penalties in minutes PTS Points +/- Plus/minus net





FACE-OFF LEADERS

As of SUN 10 NOV 2019

Including Game #6

(Ranked by highest FO%)

Rank	Name	No.	Team	Pos.	GP	FO+	FO-	FO+/-	FO%
1	GRIGER David	12	SVK	F	3	25	15	10	62.50
2	HRIVIK Marek	29	SVK	F	3	27	17	10	61.36
3	KASTNER Maximilian	7	GER	F	2	21	15	6	58.33
4	PIETTA Daniel	86	GER	F	3	32	23	9	58.18
5	EDER Andreas	96	GER	F	3	16	12	4	57.14
6	FUCHS Jason	91	SUI	F	3	27	22	5	55.10
7	ZIGO Tomas	24	SVK	F	3	21	18	3	53.85
8	SUKEL Matus	91	SVK	F	3	18	16	2	52.94
9	SCHÜTZ Felix	55	GER	F	3	11	10	1	52.38
10	ILYIN Daniil	58	RUS	F	3	18	18	0	50.00
11	MÜLLER Marco	31	SUI	F	3	22	25	-3	46.81
12	IGUMNOV Ivan	47	RUS	F	3	23	27	-4	46.00
13	IVANOV Georgy	19	RUS	F	3	20	24	-4	45.45
14	PRASSL Raphael	18	SUI	F	3	18	28	-10	39.13
15	KODOLA Vladislav	16	RUS	F	3	14	31	-17	31.11
16	BRUNNHUBER Tim	9	GER	F	2	6	16	-10	27.27
17	BADER Thierry	77	SUI	F	3	5	16	-11	23.81

Note:

Average of four face-offs per game played required for ranking.

Legend:

F Forward FO+ Face-offs won FO- Face-offs lost

FO+/- Face-offs net FO% Face-offs won as percentage GP Number of games played

No. Jersey number Pos. Position





PLUS-MINUS LEADERS

As of SUN 10 NOV 2019 Including Game #6

(Ranked by highest +/- / highest + /lowest GP)

Rank	Name	No.	Team	Pos.	GP	+	-	+/-
1	ROD Noah	46	SUI	F	3	4	0	+4
2	LECOULTRE Simon	58	SUI	D	3	3	0	+3
2	MOY Tyler	95	SUI	F	3	3	0	+3
4	SUTER Pius	44	SUI	F	3	6	4	+2
5	TOLCHINSKY Sergei	10	RUS	F	3	4	2	+2
	YERMAKOV Andrei	21	RUS	D	3	4	2	+2
	BITTNER Dominik	3	GER	D	3	3	1	+2
7	BRANDT Marcel	85	GER	D	3	3	1	+2
7	ROSANDIC Mislav	44	SVK	D	3	3	1	+2
10	DUMONT Lucas	12	GER	F	2	2	0	+2
	HELDNER Fabian	61	SUI	D	3	2	0	+2
11	KOLLAR Andrej	72	SVK	F	3	2	0	+2
11	RATHGEB Yannick	27	SUI	D	3	2	0	+2
14	FAZZINI Luca	78	SUI	F	3	5	4	+1
15	KODOLA Vladislav	16	RUS	F	3	4	3	+1
15	KRIVOSIK Filip	27	SVK	F	3	4	3	+1
15	KUDAKO Vadim	22	RUS	D	3	4	3	+1
15	NOEBELS Marcel	92	GER	F	3	4	3	+1
15	SUKEL Jakub	21	SVK	F	3	4	3	+1
15	SUKEL Matus	91	SVK	F	3	4	3	+1
21	GLAUSER Andrea	43	SUI	D	2	3	2	+1
22	BODAK Martin	28	SVK	D	3	3	2	+1
22	EDER Andreas	96	GER	F	3	3	2	+1
22	EGLI Dominik	72	SUI	D	3	3	2	+1
25	PROVOLNEV Vladislav	44	RUS	D	2	2	1	+1
	VOVCHENKO Daniil	26	RUS	F	2	2	1	+1
27	BERTAGGIA Alessio	33	SUI	F	3	2	1	+1
27	BRYUKVIN Vladimir	83	RUS	F	3	2	1	+1
	PASCHOUD Claude-Curdin	51	SUI	D	3	2	1	+1
27	VORONKOV Yegor	59	RUS	D	3	2	1	+1

Legend:							
D	Defence	F	Forward	GP	Number of games played	No.	Jersey number
Pos.	Position	+	Positive participation	-	Negative participation	+/-	Plus/minus net





MOST PENALISED PLAYERS

As of SUN 10 NOV 2019 Including Game #6

(Ranked by highest PIM / lowest GP)

Rank Name	No.	Team	Pos.	GP	PIM	2	5	10	GM	MP	PAVG
1 KOCH Patrik	64	SVK	D	3	6	3	0	0	0	0	2:00
2 GALIMOV Artyom	91	RUS	F	2	4	2	0	0	0	0	2:00
3 BERTAGGIA Alessio	33	SUI	F	3	4	2	0	0	0	0	1:20
3 CHOVAN Martin	22	SVK	D	3	4	2	0	0	0	0	1:20
3 GREBENSHIKOV Svyatoslav	71	RUS	F	3	4	2	0	0	0	0	1:20
3 KREIS Samuel	84	SUI	D	3	4	2	0	0	0	0	1:20
3 NOWAK Marco	11	GER	D	3	4	2	0	0	0	0	1:20
3 RATHGEB Yannick		SUI	D	3	4	2	0	0	0	0	1:20
3 ROD Noah		SUI	F	3	4	2	0	0	0	0	1:20
3 SUTER Pius		SUI	F	3	4	2	0	0	0	0	1:20
o corentado	• •	00.		Ü	•	_	Ū	Ü	Ü	Ū	1.20
3 VORONIN Kirill	14	RUS	F	3	4	2	0	0	0	0	1:20
3 YERMAKOV Andrei	21	RUS	D	3	4	2	0	0	0	0	1:20
13 SEZEMSKY Simon		GER	D	2	2	1	0	0	0	0	1:00
13 SHEMEROV Alexander		RUS	D	2	2	1	0	0	0	0	1:00
15 BADER Thierry	77	SUI	F	3	2	1	0	0	0	0	0:40
15 BODAK Martin	28	SVK	D	3	2	1	0	0	0	0	0:40
15 BRYUKVIN Vladimir	83	RUS	F	3	2	1	0	0	0	0	0:40
15 BUCEK Samuel	17	SVK	F	3	2	1	0	0	0	0	0:40
15 CERESNAK Peter	14	SVK	D	3	2	1	0	0	0	0	0:40
15 FISCHBUCH Daniel	77	GER	F	3	2	1	0	0	0	0	0:40
15 FUCHS Jason	91	SUI	F	3	2	1	0	0	0	0	0:40
15 HRIVIK Marek	29	SVK	F	3	2	1	0	0	0	0	0:40
15 ILYIN Daniil	58	RUS	F	3	2	1	0	0	0	0	0:40
15 KARRER Roger	25	SUI	D	3	2	1	0	0	0	0	0:40
15 KODOLA Vladislav	16	RUS	F	3	2	1	0	0	0	0	0:40
15 KUDRNA Andrej	18	SVK	F	3	2	1	0	0	0	0	0:40
15 LECOULTRE Simon	58	SUI	D	3	2	1	0	0	0	0	0:40
15 MAILLARD Guillaume	11	SUI	F	3	2	1	0	0	0	0	0:40
15 MÜLLER Jonas	41	GER	D	3	2	1	0	0	0	0	0:40
15 MÜLLER Marco	31	SUI	F	3	2	1	0	0	0	0	0:40
15 PASCHOUD Claude-Curdin	51	SUI	D	3	2	1	0	0	0	0	0:40
15 PORYADIN Pavel	24	RUS	F	3	2	1	0	0	0	0	0:40
15 SUKEL Jakub	21	SVK	F	3	2	1	0	0	0	0	0:40
15 TOLCHINSKY Sergei		RUS	F	3	2	1	0	0	0	0	0:40
15 VOLKOV Artyom		RUS	D	3	2	1	0	0	0	0	0:40
15 VORONKOV Yegor	59	RUS	D	3	2	1	0	0	0	0	0:40
15 YUDIN Dmitry		RUS	D	3	2	1	0	0	0	0	0:40
15 ZAITSEV Yegor	6	RUS	D	3	2	1	0	0	0	0	0:40
15 ZUZIN Peter		SVK	F	ა 3	2	1	0	0	0	0	0:40
13 ZUZIN FELEI	11	SVK	Г	3	4	1	U	U	U	U	0.40

Legend	:				
2	Two (2) minute penalties	5	Five (5) minute penalties	10	Ten (10) minute penalties
D	Defence	F	Forward	GM	Game misconducts
GP	Games played	MP	Match penalties	No.	Jersey number
PAVG	PIM (average) per game	PIM	Penalties in minutes	Pos.	Position



BEST PLAYER OF THE GAME SELECTED BY THE TEAM

As of SUN 10 NOV 2019

Game No. Home	Guest	Best Players	Best F	Players
1 SVK	SUI	SVK: 29. HRIVIK Mar	ek SUI:	50. NYFFELER Melvin
2 GER	RUS	GER: 95. TIFFELS Fre	ederik RUS:	16. KODOLA Vladislav
3 GER	SUI	GER: 77. FISCHBUCH	H Daniel SUI:	44. SUTER Pius
4 RUS	SVK	RUS: 19. IVANOV Ge	orgy SVK:	72. KOLLAR Andrej
5 SUI	RUS	SUI: 95. MOY Tyler	RUS:	15. TSYPLAKOV Maxim
6 GER	SVK	GER: 96. EDER Andre	eas SVK:	14. CERESNAK Peter