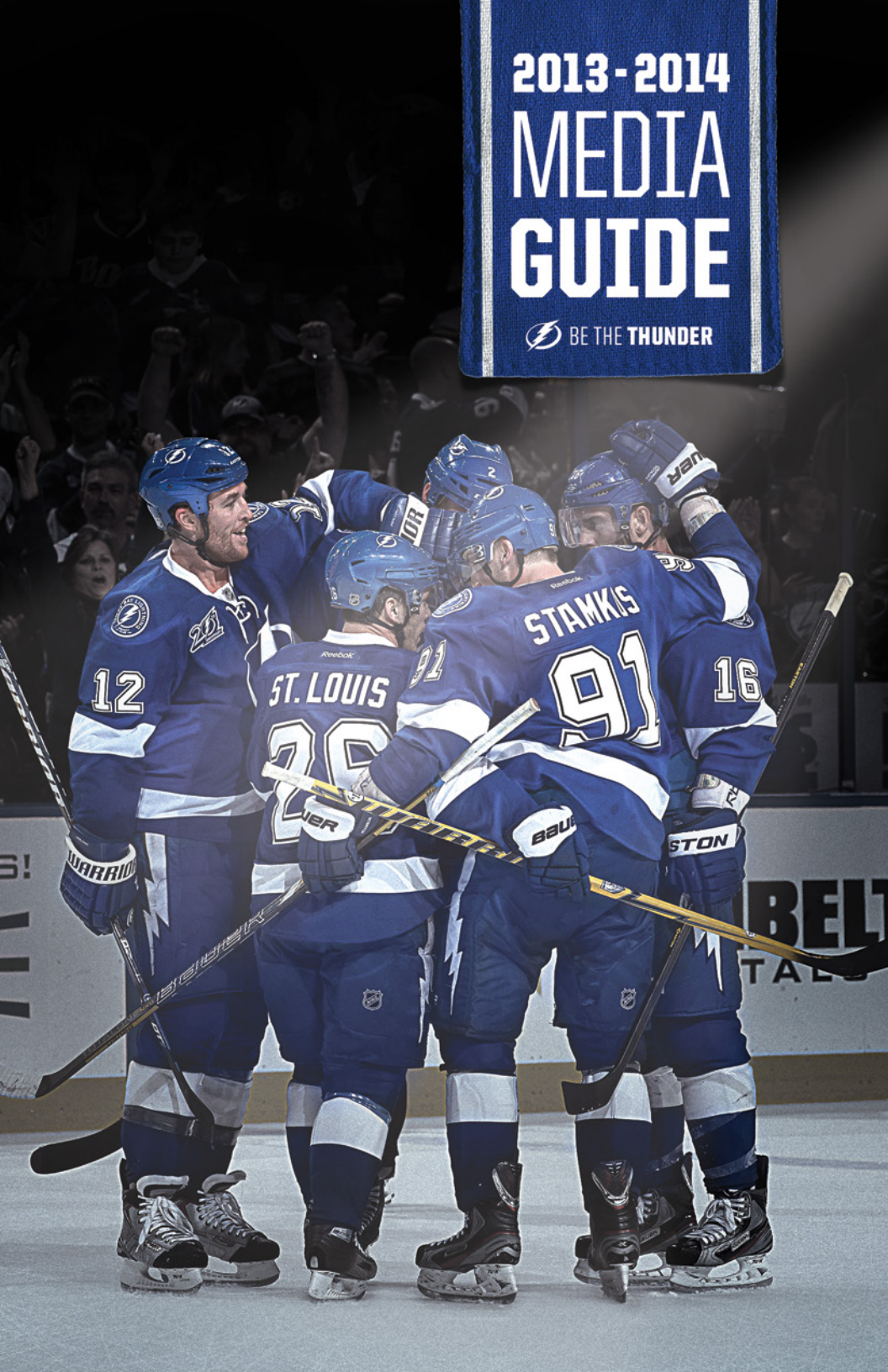


2013-2014 MEDIA GUIDE

 BE THE THUNDER



2013 - 2014 MEDIA GUIDE



BE THE **THUNDER**

TABLE OF CONTENTS

ADMINISTRATION

Company Directory	2 - 3
Executives	4 - 9
Scouting Staff	10
Coaching Staff	11 - 14
Hockey Operations	15 - 18
Broadcast	18 - 20

2012-2013 PLAYER ROSTER

2012-2013 Player Roster	21 - 101
Minor League Affiliates	102 - 104

NHL OPPONENTS

2012-2013 Eastern Conference Opponents	105 - 134
2012-2013 Western Conference Opponents	135 - 150

2012-2013 SEASON IN REVIEW

Final Standings, Individual Leaders, Award Winners	152 - 155
Team Statistics, Game-by-Game Results	156 - 157
Home and Away Results	158 - 159
Season Summary, Special Teams, Overtime/Shootout	160 - 162
Highs and Lows, Injuries	163 - 164
2012-2013 Transactions	165
Win / Loss Record	166

HISTORY & RECORDS

Season Records	168 - 169
Special Teams	170
Season Leaders	171
All-Time Records	172 - 173
Last Trade With	174
Records vs. Opponents	175
Overtime/Shootout Register	176 - 177
Overtime History	178
Year by Year Streaks	179
All-Time Hat Tricks	180
All-Time Attendance	181
All-Time Shutouts/Penalty Shots	182 - 183
Best and Worst Record	184

Season Openers and Closers	185 - 187
Year by Year Individual Statistics and Game Results	188 - 225
All-Time Lightning Preseason Results	226
All-Time Personnel History, Awards & Honors	227
All-Time Sweater Numbers	228 - 229
All-Time Draft Selections	230 - 231
All-Time Player Acquisitions & Trades	232 - 235
All-Time Skater Register	236 - 246
All-Time Goaltending Register	247 - 249
Youngest and Oldest Players	249
Lightning and Tampa Bay Times Forum Firsts	249
Team History	250 - 251
All-Time Individual Record	252 - 254
All-Time Team Records	254 - 260

PLAYOFF HISTORY & RECORDS

All-Time Playoff Scoring	262
Playoff Firsts	263
All-Time Playoff Results	264 - 265
Team Playoff Records	266 - 267
Individual Playoff Records	268 - 270

MISCELLANEOUS

In the Community	272
NHL Executives	273
NHL Officials and Referees	274
Terms Glossary	275
Medical Glossary	276 - 278
Broadcast Schedule	279
Media Regulations and Policies	280 - 281
Frequently Asked Questions	282 - 283

EXECUTIVE EDITOR	Bill Wickett
EDITORS	Brian Breseman, Trevor van Knotsenburg
CONTRIBUTORS	Michelle Holden, Mitchell Margolis, Turner Batten
PHOTOGRAPHY	Getty Images, Scott Audette
LAYOUT & DESIGN	Justin Langley



CLUB DIRECTORY

EXECUTIVE STAFF

Owner, Governor & Chairman
Chief Executive Officer and Alternate Governor
Chief Operating Officer
VP and General Manager
Exec. VP, Finance
Exec. VP, Marketing & Communications
Exec. VP, Sales
EVP and General Counsel
Sr. VP, Corporate Sponsorships & Activation
VP, Corporate Relations
VP Partnerships
VP, H.R.
VP, Corporate & Community Affairs
VP, Guest Experience
VP, Event Booking
VP, Ticket Ops
VP, Game Presentation
VP, Philanthropy & Community Initiatives
Sr. VP, Marketing
Exec. Asst. to Owner and CEO / EVP Finance
Exec. Asst. to COO/General Counsel

Jeff Vinik
Tod Leiweke
Steve Griggs
Steve Yzerman
Robert Canton
Bill Wickett
Jamie Spencer
Jim Shimberg
Bill Abercrombie
Phil Esposito
Kyle Draper
Keith Harris
Dave Andreychuk
Mary Milne
Elmer Straub
Jim Mannino
John Franzone
Elizabeth Frazier
Lynn Wittenburg
Sharon Love Lewis
Sabrina Odria

HOCKEY OPERATIONS

Asst. G.M., G.M., Syracuse Crunch
Asst. G.M., Director of Player Personnel
Senior Advisor to the General Manager
Director of Amateur Scouting
Head Scout, Amateur
Director of Team Services
Manager of Hockey Administration
Head Athletic Trainer
Assistant Trainer
Massage Therapist
Equipment Manager
Assistant Equipment Managers
Statistical Analyst

Julien BriseBois
Pat Verbeek
Tom Kurvers
Al Murray
Darryl Plandowski
Ryan Belec
Elizabeth Sylvia
Tom Mulligan
Mike Poirier
Christian Rivas
Ray Thill
Rob Kennedy, Clay Roffer
Michael Peterson

COACHING STAFF

Head Coach
Associate Coach
Assistant Coach
Assistant Coach
Player Development Coach
Goaltending Coach
Head Video Coach
Video Coordinator
Strength & Conditioning Coach

Jon Cooper
Rick Bowness
Steve Thomas
George Gwozdecky
Stacy Roest
Frantz Jean
Nigel Kirwan
Brian Garlock
Mark Lambert

MEDIA

Director of Public Relations
P.R. Coordinator
Beat Reporter/ Media Relations Assistant

Brian Breseman
Trevor van Knotsenburg
Missy Ziellinski

COMMUNITY RELATIONS AND LIGHTNING FOUNDATION

Senior Director of Community Relations
Community Relations Coordinators

Kasey Smith
Heidi Hamlin
Kelley Cureton
Brian Bradley
Tom Garavaglia

Director, Youth Hockey
Coordinator, Youth Hockey

FINANCE

VP, Finance
Director of Business Strategy
Business Analyst
Finance Manager
Senior Accountant
Manager, Accounts Payable
Manager, Accounts Receivable

Doug Riefler
Chris Kamke
Matthew Samost
Michelle Davidson
Tim Ennis
Donna Clark
Angela Edwards

HUMAN RESOURCES

Associate General Counsel
Human Resources Manager
Human Resources Assistant
Front Desk Administrator

Danna Haydar
Nicole Parente
Caitlyn Schultz
Audrey Flowers

INFORMATION TECHNOLOGY

Director of IT
IT Help Desk

Ian Steele
Bryan Ririe

TICKET OFFICE

Sports Ticket Supervisor
Event Ticket Supervisor
Premium / Staffing Supervisor
Box Office Coordinators

Helen Junker
Bobby Loman
Missy Davis
Alayn Hornick
Justin Andrews
Chris Sprunger

CORPORATE PARTNERSHIP AND ACTIVATION

Sr. Director of Partnership Development & Activation
Director of Partnership Activation
Manager of Partnership Development

Mike Harrison
Julia Wyman
Suzy O'Malley



BE THE THUNDER™

Corporate Partnership Sales Managers

Sr. Corporate Partnership Activation Manager
Corporate Partnership Activation

Tim Post
Bob Rossi
Erik Langner
Amy Bigelow
Nicole Pincus
Bree Maddocks

TICKET SALES

Sr. Director of New Business Development
Directors Inside Sales
Directors Group Sales
Director, Season Ticket Membership
Corporate Sales Managers

Ryan Bringer
Ryan Cook
Ryan Niemeyer
Travis Pellemounter
Madeline Anthony
Ryan Wellman
Rich Sadowsky
Trent Gerhart
Adam Lawson
Michael Lopez
Gary Napert

Suite Sales Director
Suite Sales Managers

Rich Sadowsky
Mike Sarage
Brian Specia
Jim Van Dam
Matt Hill
Adam Laws
Katie Valone

Group Event Coordinator

Alison Goodman
Brian Boksen
Chris Duffy
Disin Crean
Kate Kasunic
Stephen Gerhard
Tyler Thompson
TJ Abone

Account Representatives

Emily Williams
Tony Econ
Grant Smith
Tommy Curtis
Daniel Lozada
Caroline Wright
TJ Aufiero

Database Coordinator

CLIENT SALES AND SERVICES

Director of Executive Suite Services
Executive Suite Specialists

Amanda Straub
Toni Angeli
Danielle Lail
Alyson Bradley
Shannon Dixie
Vince Massi
Dan Schlindwein
Joe Russano
Justin Versaggi
Lakisha Sharpe
Thomas Gregory
Erin Bailey
Charlene Beverly

Account Membership Executives

Manager of Member Services
Season Ticket Membership Asst. Mgr.
Coordinator, Member Services
Coordinator, Ticket Services

MARKETING

Director of Marketing
Digital Media, Director
Digital Media Manager
Marketing Manager, Events
Marketing Manager, Sports
Creative Services Manager
Social Media Manager
Graphic Designers

Kelsey Carlson
James Royer
Julie Dolak
Jennifer Renspie
Erin Allison
Brittany Austin
Caitly Kauffman
Tucker Brooks
Carolina Bermudez
Jenna Debrueler
Michelle Gingras
Bryan Babcock
Justin Savoie
Patrick Abts
Patrick Gardiner

Marketing Coordinator
Feature Reporter
Web Video Coordinator
Mobile Marketing
Database Marketing Coordinator
ThunderBug

ARENA MANAGEMENT

General Manager, Tampa Bay Times Forum
General Manager, SportService
Directors, Arena Departments

Darryl Benge
Bruce Ground
Rhett Blewett
Maurizio Manetti
Steven Butler
Kevin Alexander
Amy Ford
Tom Miracle
Stevan Simms
Tripp Turbiville
Susan Danielik
Samantha Nemeroff
Sam Carr

Managers, Arena Departments

Hospitality Coordinator
Operations Analyst

GAME PRODUCTION/BROADCAST

Director of Broadcasting & Programming
Managers, A/V
Director of Production Systems
Flagship Station, Television
Radio Stations

Matt Sammon
JC Kent
Jorge Rosell
Sun Sports Network
WDAE 970
WWJB 1450
WSRQ 1530/107.5
WWCN 770
WYCG 104.9
WBSR 1450
WDGF 1350

TV Play-by-Play
TV Color
TV Rinkside Reporter
Radio Play-by-Play
Radio Analyst

Rich Peckham
Bobby "The Chief" Taylor
Paul Kennedy
David Mishkin
Phil Esposito

JEFF VINIK

CHAIRMAN & GOVERNOR, TAMPA BAY LIGHTNING



JEFF VINIK purchased the Tampa Bay Lightning on March 3, 2010, promising a comprehensive transformation of the franchise and aiming to secure its place as a leader in the Tampa Bay community.

Upon purchasing the Lightning, Vinik, 54, pledged to make the Lightning organization "world-class," creating a first-rate fan experience while putting together a team of which Tampa Bay sports fans would be proud, on and off the ice. He promptly hired Hockey Hall-of-Famer and four-time Stanley Cup Champion Steve Yzerman as vice president and general manager, and then named lauded sports business executive Tod Leiweke to be the chief executive officer of the Lightning and the Tampa Bay Times Forum.

The transformation of the franchise began to take shape shortly thereafter with a much-improved product on the ice and a series of announcements off of it, demonstrating Vinik's desires to create a world-class franchise. That vision began with a new logo and jersey system that debuted for the 2011-12 NHL season, and a \$47 million privately-funded building renovation to the publicly-owned Tampa Bay Times Forum. Furthering his commitment to enhancing the fan experience, Vinik funded \$5-million for a new scoreboard that stretches 50 feet wide by 28 feet high, which at the time was the largest indoor center-hung scoreboard in the United States and Canada.

Vinik, along with his wife, Penny, made an impact in the Tampa Bay community in 2011 by pledging more than \$10 million to be donated through the Lightning Foundation during a span of five years to the Lightning Community Heroes program. The organization also committed 4,000

hours of community service each year through its employee volunteer program, C.H.A.R.G.E. Between July 2012 and June 2013, the Lightning staff surpassed its goal and volunteered more than 5,000 hours at various charitable outings around the Bay area.

On the ice, Vinik's Lightning have experienced several short term successes while Steve Yzerman has implemented a plan for the organization, with the long-term goal of being competitive at a high level in the NHL for years to come. The Lightning organization's depth has been greatly improved since Vinik bought the team, winning the AHL's Calder Cup championship in 2012 and reaching the Calder Cup Final in 2013. Vinik supported the tough decision during the summer of 2013 to buy-out Lightning captain Vincent Lecavalier's contract, which will give the club more flexibility under the new CBA perimeters.

Vinik was the founder and chairman of Vinik Asset Management and a minority owner of the Boston Red Sox. He grew up in New Jersey and attended high school in New York City before graduating from Duke University with a Bachelor of Science degree in Engineering and Economics with Summa Cum Laude honors. Jeff went on to earn his Masters of Business Administration degree from the Harvard Business School, graduating in 1985.

Jeff was awarded Duke University's Distinguished Young Alumni Award in 1994 and serves on the Duke University Board of Trustees. In May 2012, the family made a \$10-million donation to Duke to establish a faculty challenge fund that will be used to hire and retain professors who focus on complex societal challenges such as engineering and related areas in energy, global health, brain sciences and the environment.

He moved his business and family to Tampa during the 2012-13 season and now resides in South Tampa along with his wife Penny and four children, Danny, Jared, Kyra and Joshua.



BE THE THUNDER™

TOD LEIWEKE

CEO & ALTERNATE GOVERNOR



TOD LEIWEKE (LIGH-wih-kee) was named chief executive officer of Tampa Bay Sports and Entertainment, which includes the Tampa Bay Lightning, Tampa Bay Storm and the Tampa Bay Times Forum, on July 26, 2010. Now entering his fourth NHL season, he also serves as an Alternate Governor for the Lightning. Leiweke is responsible for all business operations of the Lightning, Storm and the Times Forum.

Leiweke, who is in his 31st season in professional sports, has helped rejuvenate the Lightning fan base. Spurred by an improved product on the ice which has seen the Lightning tie the franchise record for wins in a season with 46 in 2010-11 and for home wins with 25 in 2011-12, including an appearance in the 2011 Eastern Conference Final, Leiweke has led the team's transformation off the ice which has resulted in the more than doubling of the team's season ticket base while vastly increasing its footprint in the community. Under Leiweke's guidance, the Lightning have seen ticket revenues grow year-over-year since joining the organization. Despite the shortened 2012-13 regular season, the Lightning's overall average attendance grew by nearly 2,000 people per game since the 2010-11 season.

Instrumental in kick starting the transformation of the franchise, Leiweke helped to develop the Bolts' new jersey system and logo, with all Season Ticket Members receiving their own revolutionary jersey with a chip implanted in the sleeve that grants them access to a variety of discounts and benefits. The Times Forum itself underwent a \$42 million, privately-funded renovation during the summer of 2011 and received a new \$5 million high-definition center-hung scoreboard, the then largest in the United States and Canada, during the summer of 2012. The newly renovated arena was lauded by fans, media and partners alike during the 2011-12 season. The project, spearheaded by Leiweke, included Coors Light Between the Pipes, a signature stage with pipe organ; new seats throughout the arena; reconstructed executive suites; the Bud Light Party Deck, a paradise deck overlooking downtown; and a grand entry with an improved, guest-friendly McDonald's Ticket Office and merchandise store, Tampa Bay Sports. During the summer of 2013, Leiweke oversaw renovations to the Lightning's locker room in preparation for their upcoming 2013-14 season.

Under Leiweke the team continues to grow as a member of the community, exceeding the 5,000 hours of community service committed through its employees this past year through the C.H.A.R.G.E. program and the distribution of \$10 million over five years to community heroes through the Lightning Foundation and the Vinik family. Along with his wife, Tara, Leiweke serves as an honorary chair at the annual FARA Energy Ball's held in Tampa. The event promotes research and raises awareness for Friedreich's Ataxia (FA), a rare debilitating neuromuscular disease that is caused by a lack of energy production required for human cells to function properly.

Leiweke was previously CEO of the Seattle Seahawks and Vulcan Sports & Entertainment for seven years, also overseeing all aspects of the Portland Trail Blazers and Seattle Sounders FC. He was also president of First & Goal Inc., which operates Qwest Field and Qwest Field Event Center for the state of Washington. Leiweke was recognized for his efforts in 2009 being named a finalist by Street & Smith's Sports Business Journal as the 2009 Sports Executive of Year. Along with that nomination, he was named CEO of the Year by the Puget Sound Business Journal and also CEO of the Year by the Seattle Sports Commission.

In 2005, Qwest Field was named by The Sporting News as the finest venue in the NFL. That year the team won the NFC Championship and advanced to their first Super Bowl. The on-field success also helped spur an unprecedented string of sellouts. His leadership also helped Sounders FC set a MLS record for season ticket sales more than six months before the first home game. Leiweke chaired a 2008-09 United Way campaign that raised more than \$100 million to help fight family homelessness, capped with a climb of Mt. Rainier (14,410 ft) alongside Roger Goodell. Leiweke was instrumental in forming the "Spirit of 12" Partnerships which raised more than \$1.5 million under him.

Before joining the Seahawks, Leiweke served as president of the Minnesota Wild and chief operating officer of Minnesota Sports & Entertainment. Under Leiweke's leadership the Sports Fans of America Association, Inc. awarded its 2003 NHL Sports Fan's Quality Award to the Wild as the league's "Fan Friendliest" team. In an ESPN survey conducted in 2003, the team was ranked number one for stadium experience and number two for fan relationships among 123 sports franchises. Leiweke has also held executive positions with the PGA Tour, the NHL's Vancouver Canucks and the NBA's Golden State Warriors.

Leiweke, 53, is a native of St. Louis, Missouri and is married to Tara. The couple has two children, Tyler and Tori, and the family resides on Davis Islands in Tampa.

STEVE GRIGGS

CHIEF OPERATING OFFICER

STEVE GRIGGS was named chief operating officer of the Tampa Bay Lightning, Tampa Bay Storm and Tampa Bay Times Forum on August 31, 2010. As chief operating officer, Griggs oversees the organization's broadcast and community relations, game presentation, and marketing departments; ticket sales and service, suite sales and service, and the sponsorship department, which includes corporate partnerships, service, and activation. He also oversees all concerts and events held at the Tampa Bay Times Forum.

During Griggs' first year on the job, the Lightning saw a significant increase in attendance from the previous season, jumping nearly 12 percent from 15,497 per game in 2009-10 to 17,269 in 2010-11. Under Griggs' leadership the team has seen nearly a 25 percent increase overall in average attendance from 2009-10 to 2012-13. That can be attributed to increases in brand management, increased value, enhanced customer service as well as overall fan experience. Under Griggs' guidance, the Bolts also have seen a significant boost in corporate partnerships as well as higher renewal and activation rates. The Lightning have also posted season ticket renewal rates of more than 90 percent and nearly doubled the base since the 2009-10 season.

Griggs was instrumental in generating the Bolts' "ALL IN" campaign that galvanized the fan base and served as a rallying cry during the 2010-11 season and the team's subsequent trip to within one game of the Stanley Cup Final. He then followed that up with the unifying "Be the Thunder" campaign, now entering its third consecutive season, which pays tribute to the Lightning's passionate fan base and makes them part of the team. Griggs played an integral role in the Times Forum's \$42 million transformation which has enhanced the experience of fans, season ticket members, and corporate partners. During the summer of 2012, the building transformation continued with the installation of a \$5 million, center-hung scoreboard that is the largest in the United States and Canada. In 2011 ESPN the Magazine named Tampa Bay the No. 2 team of 123 major sports franchises in their "Ultimate Standings", marking the second consecutive year a team with Griggs as an executive had ranked second, after he helped the NBA's Orlando Magic earn the distinction the previous year.

Before coming to Tampa Bay, he spent nearly three years serving as executive vice president of sales and marketing for the Magic. During his time in Orlando, Griggs oversaw the Magic's corporate partnerships, premium sales and services, season ticket services and operations, brand management, event presentation and ticket sales departments. Griggs also directed strategic sales and marketing efforts for the new Amway Center, which opened in October 2010.



Griggs was extremely influential in growing the Orlando season ticket base to more than 14,000, sporting 75 consecutive sellouts and ranking second overall in the ESPN Ultimate Standings. Griggs also established the Champions of the Community partnership program for the team's founding partners of the new Amway Center. He led all digital signage platforms that made the Amway Center one of the most technologically advanced buildings in North America. Griggs re-engineered the Magic brand while introducing a new primary logo, new third jersey and establishing the BeMagic and EnterLegend campaigns.

Prior to joining the Magic, Griggs served for eight years as the vice president of sales and service for the Minnesota Wild of the National Hockey League and its parent company, Minnesota Sports & Entertainment (MSE). In Minnesota, Griggs' responsibilities included overseeing all Minnesota Wild and MSE ticket sales and service, corporate sales and service, suite sales and service, retail operations as well as group and event suite sales. Under his leadership, the club entered its seventh NHL season having sold out every home game in franchise history, posting 284 consecutive sellouts.

Prior to joining the Wild, Griggs served as the vice president of corporate sales and service for Sportsco International, LP and SkyDome. The Aurora, Ontario native also worked for both the NBA's Toronto Raptors (1994-99) and the NHL's Toronto Maple Leafs (1998-99) as the director of ticket sales and service, where he led the sales and relocation efforts from historic Maple Leaf Gardens into Air Canada Centre in Toronto.

Griggs, and his wife, Janell, have a daughter, Madeline, and a son, Jack.



BE THE THUNDER™

STEVE YZERMAN

VICE PRESIDENT & GENERAL MANAGER, ALTERNATE GOVERNOR

The Tampa Bay Lightning hired **STEVE YZERMAN** as vice president and general manager on May 25, 2010, making him the sixth in franchise history. Having finished his third season in Tampa Bay, Yzerman is responsible for all Lightning hockey operations, including the coaching and scouting staffs, player procurement and development, and minor league affiliations and operations. Also serving as alternate governor, he reports directly to owner and governor Jeff Vinik.

Yzerman has been meticulous in his approach to running the Lightning's hockey operations department, with an emphasis on drafting and development. Despite Tampa Bay going to the Eastern Conference Final during just his first season with the team, Yzerman has remained methodical in the process and refused to sacrifice sustained, long-term success for the sake of short-term goals. Instead he has focused on the draft and cultivating the team's young talent.

The result has been the kind of depth the Lightning organization has never seen, highlighted by the development of the AHL's previous two most valuable players, including Tyler Johnson, as well as the 2011-12 AHL defenseman of the year in Mark Barberio. In 2012-13 that depth started to break through at the NHL level. Tampa Bay prospects Johnson, Alex Killorn, Radko Gudas, Richard Panik, Ondrej Palat and Barberio made their NHL debuts this past season. Also playing in his first NHL game was defenseman Andrej Sustr, a highly-recruited free agent from the University of Nebraska-Omaha, marking the second consecutive year Yzerman and his staff were able to lure a highly-touted college free agent to the Bolts' organizational roster. J.T. Brown from the University of Minnesota-Duluth, joined the team in 2012. Yzerman also used the team's depth at forward to address other areas at the 2013 trade deadline as he sent Cory Conacher to the Ottawa Senators in exchange for goaltender Ben Bishop. The move gives the Lightning what is expected to be a strong goaltending tandem consisting of Bishop and Anders Lindback, the tallest duo in NHL history, heading into 2013-14.

Prior to joining the Lightning, Yzerman, 48, spent four seasons as vice president with the Red Wings. During that time he worked closely with general manager Ken Holland, senior vice president Jim Devellano and then-assistant




general manager Jim Nill on evaluating talent at both the professional and amateur levels. Yzerman is a four-time Stanley Cup Champion, winning three as a player (1997, 1998 and 2002) and another as a member of Detroit's management team (2008). Overall he spent 27 seasons with the franchise. He was inducted into the Hockey Hall of Fame in 2009, his first year of eligibility.

After retiring from the game, Yzerman became an integral part of Hockey Canada's management team. He served as general manager for Canada at the 2007 and 2008 IIHF World Championships, bringing home gold and silver respectively. He returned to the post at last summer's tournament in Stockholm, Sweden and Helsinki, Finland. He then led Hockey Canada to a magical moment when his team defeated the United States in overtime to win the Gold Medal on home ice at the 2010 Winter Olympics in Vancouver, where he served as executive director. He will hold the same position for the 2014 games in Sochi, Russia. Yzerman also won an Olympic Gold Medal as a player with Canada in 2002.

Yzerman and his wife, Lisa, have three daughters.

JULIEN BRISEBOIS

ASSISTANT GENERAL MANAGER



JULIEN BRISEBOIS enters his fourth season as assistant general manager of the Tampa Bay Lightning after being named to the position on July 16, 2010. He reports directly to vice president and general manager Steve Yzerman and assists him in all aspects of player personnel decisions, contract preparation and negotiation, as well as salary arbitration for the Lightning and the Syracuse Crunch of the American Hockey League, for whom he also serves as general manager. BriseBois also manages interpretation of the NHL's collective bargaining agreement and the salary cap for Tampa Bay.

As general manager of the Lightning's top affiliate, the Syracuse Crunch, BriseBois has been the architect of teams that have reached the Calder Cup Finals in back-to-back seasons, including winning the championship in 2012. Last season, the Crunch won the East Division and led the AHL in scoring during the regular season. Syracuse lost to the Grand Rapids Griffins in Game 6 of the Calder Cup Final after another impressive postseason run. During the 2011-12 season, BriseBois' Norfolk Admirals set a professional sports record with a 28-game winning streak that propelled Norfolk to the AHL's best

regular season record. The team's regular season success continued in the playoffs as the Admirals went on to win the organization's first Calder Cup, the first championship by a Lightning AHL affiliate. BriseBois was instrumental in helping build the organization's depth with signings that proved instrumental to both the Lightning and the Admirals, demonstrated by nine players being recalled to Tampa Bay during the season. In 2010-11, the BriseBois-led Admirals made the postseason for the first time in their affiliation with the Lightning. Also during that season, the Hockey News recognized BriseBois as a top hockey executive under 40 years of age in their annual "Top 40 Under 40" listing.

Prior to coming to Tampa Bay, BriseBois, 35, spent nine seasons with the Montreal Canadiens after joining the organization on September 1, 2001 as director of legal affairs. In July of 2003 he added director of hockey operations to his duties before being named vice president of hockey operations on July 24, 2006. On August 23, 2007 BriseBois was named the general manager of Montreal's top affiliate, the Hamilton Bulldogs of the AHL, making him the youngest in the league at the time. During that time he retained his position with the Canadiens. The Bulldogs improved in each year under BriseBois' tenure, going from 36-34-10 in 2007-08 to 52-17-11 in 2009-10. In three seasons under his guidance Hamilton went 137-78-25.

A native of Greenfield Park, Quebec, BriseBois was employed by the Heenan Blaikie Law Firm before joining Montreal. During that time he worked in the field of sports law, where he represented several NHL and Major League Baseball clubs in arbitration cases as well as acting as an advisor in contract negotiations. BriseBois also participated in the reform of the Constitution and By-Laws of the Quebec Major Junior Hockey League.

BriseBois is a graduate of the University of Montreal Faculty of Law and earned a Master's degree in business administration from the John Molson School of Business at Concordia University. He is a member of the Quebec Bar, the American Bar Association and the Sports Lawyers Association. BriseBois also sits on the AHL Competition Committee and the AHL CBA Committee.

PAT VERBEEK

ASSISTANT GENERAL MANAGER, DIRECTOR OF PLAYER PERSONNEL



NHL veteran **PAT VERBEEK** enters his fourth season with the Tampa Bay Lightning, his third as assistant general manager. He was hired by the Lightning as director of professional scouting on June 8, 2010 and then named assistant general manager on July 1, 2011. Verbeek oversees all of the team's professional scouting operations, aids in player procurement and reports directly to the general manager.

Before joining the Lightning, Verbeek, 48, spent four seasons as a pro scout with the Detroit Red Wings, assisting the management staff as the organization both built from within and made key acquisitions from outside to build a deep and talented roster. He scouted select teams at both the AHL and NHL levels, providing key information to the Detroit coaching and management staffs regarding potential trades and free agent acquisitions.

A native of Sarnia, Ontario, Verbeek played for five different teams during a 20-year NHL career. He appeared in 1,424 games with the New Jersey Devils, Hartford Whalers, New York Rangers, Dallas Stars and Red Wings, compiling 522 goals and 1,063 points. He is the only player in NHL history to total more

than 500 goals and 2,500 career penalty minutes. Verbeek also won the Stanley Cup with Dallas in 1999.

Verbeek was originally drafted by New Jersey in the third round, 43rd overall, of the 1982 NHL Entry Draft.



BE THE THUNDER™

TOM KURVERS

SENIOR ADVISOR TO THE GENERAL MANAGER



TOM KURVERS enters his sixth season with the Tampa Bay Lightning, his third as senior advisor to the general manager after being originally hired on July 9, 2008. Kurvers served three years as assistant general manager from 2008-11 and also oversaw the Lightning's hockey operations department on an interim basis from April through May of 2010.

Kurvers' role with Tampa Bay is multi-purpose. He oversees the scouting and signing of all college free agents and works directly with the team's amateur scouting staff on possible free agent targets. Kurvers also advises the general manager on potential trades and free agent signings at the professional level.

Prior to joining the Lightning Kurvers served three seasons as director of player personnel for the Phoenix Coyotes. As director of player personnel he oversaw all aspects of the team's scouting, including both the Coyotes' amateur and pro scouting departments. He spent a total of 11 years with the Coyotes, including one as a radio analyst and seven as a professional scout. He also served as interim

assistant coach for the final two months of the 2003-04 season.

Kurvers played 11 NHL seasons from 1984-95, appearing in 659 regular season games, with 93 goals and 328 assists for 421 points. He also played in 58 NHL playoff games, recording eight goals and 30 points. He was a Stanley Cup Champion with the 1986 Montreal Canadiens.

Before joining the professional ranks Kurvers had an outstanding college career at the University of Minnesota - Duluth, setting numerous school records including most career goals by a defenseman (43), most career assists (152) and assists by a defenseman (career -149 and season -58). In 1984, he was honored with the Hobey Baker Award, WCHA MVP and was named an All-American. Kurvers was named to the WCHA Top 50 of All-Time Team, and has been inducted into both the UMD and Bloomington Jefferson High School Athletic Hall of Fames.

Kurvers received his undergraduate Bachelor of Arts degree in communications from UMD in 1984. While an active NHL player he began graduate studies in 1991, completing courses in the off-seasons through 1996. Highlighted in the curriculum was an accredited seminar sponsored by the world renowned Aspen Institute. Upon retirement in 1997, he earned his Masters of Business Administration degree in sports management from the University of St. Thomas.

AL MURRAY

DIRECTOR OF AMATEUR SCOUTING



AL MURRAY enters his fourth season with the Lightning after being named to the position of director of amateur scouting on August 16, 2010. Murray will oversee all amateur scouting operations, run the draft and report directly to the general manager.

Before coming to Tampa Bay, Murray served with Hockey Canada for three years as head scout of men's national teams. During his time with Hockey Canada, he was responsible for all player evaluations and selections for National Junior Team as well as the National Men's Under-18 Team. He also worked with regional under-17 programs. Murray won the Gold Medal at both the 2008 and 2009 World Junior Championships, and won gold at the 2008 World Under-18 Championship. He won championships with the National Men's Summer Under-18 Team at the 2008, 2009 and 2010 Ivan Hlinka Memorial Tournaments.

Prior to joining Hockey Canada, Murray spent 12 years with the Los Angeles Kings, serving as director of amateur scouting. In that position he was responsible for the team's amateur scouting operation, including scheduling, assignments, evaluation of talent and development of the final list of players leading up to the NHL Entry Draft. Before Murray was named to that position he spent six years as the Kings' western scouting coordinator.

Murray served as head coach of the University of Regina's men's hockey team from 1985-88. Before that he served as the development coordinator for the Ottawa District Hockey Association, one of Hockey Canada's 13 branches. Murray also spent time as the head coach of the Kemptville 73s (Junior B) and Ottawa Senators (Junior A). He also won a bronze medal as an assistant coach with the University of Ottawa men's team at the 1981 CIAU championship.

Murray lives in Regina, Saskatchewan with his wife, Lori, and their three sons, Matt, Jake and Troy.

DARRYL PLANDOWSKI

HEAD AMATEUR SCOUT



Scouting veteran **DARRYL PLANDOWSKI** enters his sixth season as head amateur scout. He aids in managing the team's amateur scouting staff and aids in draft preparation and execution.

Before joining the Lightning, he spent two seasons as an amateur scout for the Pittsburgh Penguins. Prior to that, he served eight years in the same capacity for the Buffalo Sabres. Before entering the NHL, Plandowski spent four seasons as a scout for the Seattle Thunderbirds of the Western Hockey League and two seasons as an assistant coach.

Plandowski played college hockey at Northern Michigan University from 1987 until 1991, recording 53 goals and 131 career points in 166 career games.

Plandowski resides in Halifax, Nova Scotia and has three sons, Marshall, Oscar and Jack.

SCOUTING STAFF



MIKAEL ANDERSSON
European Scout



MICHEL BOUCHER
Amateur Scout



JOHN BURKART
Amateur Scout



GERRY O' FLAHERTY
Professional Scout



KARI KETTUNEN
European Scout



ROB KITAMURA
Amateur Scout



JAMIE PUSHOR
Professional Scout



ANTON ROUTA
European Scout



BRAD WHELEN
Amateur Scout



CHRIS YZERMAN
Amateur Scout



BE THE **THUNDER**™

JON COOPER

HEAD COACH, TAMPA BAY LIGHTNING

JON COOPER was named the eighth head coach in Lightning franchise history on March 25, 2013. Cooper joined the Lightning after having spent the previous three seasons behind the bench of Tampa Bay's top minor league affiliates, the Norfolk Admirals from 2010-12 and the 2012-13 with the Syracuse Crunch, compiling a 133-62-26 (.661) record in 221 AHL games.

Cooper, 45, made his NHL head coaching debut with the Lightning on March 29, 2013 in a 5-4 shootout victory against the New Jersey Devils at the Tampa Bay Times Forum. He guided the Lightning to a record of 5-8-3 over their final 16 games of the 2012-13 season after replacing Guy Boucher. In the summer of 2013, Cooper served as a coaching assistant at USA Hockey's National Junior Evaluation Camp in Lake Placid, New York.

Prior to being named the bench boss of the Lightning, Cooper was awarded the Louis A.R. Pieri Memorial Award as the AHL's top coach in 2012 after guiding the Admirals to the Calder Cup Championship. He led Norfolk to a 94-44-18 record in the regular season and a 17-7 mark in the playoffs during two seasons behind the bench. In 2011-12, the Cooper-led Admirals set franchise records with 55 wins and 113 points en route to the franchise's first Championship. Along the way, Cooper and his team set a North American professional sports record, winning a remarkable 28 consecutive games. That season Norfolk earned the Macgregor Kilpatrick Trophy as the AHL's regular season points champion, while also capturing the league's East Division title.

In 2012-13, Cooper led the Crunch to a 39-18-8 record, the best in the AHL, despite a number of key players being recalled to the Lightning. Syracuse's 218 goals were also the most in the league. More than 10 players were recalled during the season and remained with the Lightning, giving Cooper familiarity with a number of players. Cooper



previously ran the Lightning's development camps during his time in the organization.

Before joining the AHL ranks, Cooper also found success in the USHL with the Green Bay Gamblers, posting an 84-27-9 record in two seasons. Under Cooper's guidance the Gamblers posted back-to-back seasons with the best record in the USHL and won the 2010 Clark Cup. In 2008-09, Cooper's first season, Green Bay saw a 50-point improvement from the previous year, setting a USHL record for largest single-season improvement. He was rewarded with the 2009 and 2010 USHL General Manager of the Year Awards, as well as being named the 2010 USHL Coach of the Year.

A native of Prince George, British Columbia, Cooper played high school hockey at Notre Dame in Wilcox, Saskatchewan. He then moved on to Hofstra University, where he played four seasons of division I lacrosse. Cooper also played one season on Hofstra's hockey team. He then went on to earn a law degree from Thomas M. Cooley Law School in Lansing, Michigan, eventually closing his practice in 2003 to pursue a career in coaching.

Cooper and his wife, Jessie, live in South Tampa with their three children, twins Julia and Josephine, and son Jonathan.

JON COOPER'S HEAD COACHING RECORD

SEASON	TEAM	LEAGUE	GP	W	L	OTL	PCT	RESULT
2006-07	St. Louis Bandits	NAHL	62	43	14	5	0.734	Won Robertson Cup
2007-08	St. Louis Bandits	NAHL	58	47	9	2	0.828	Won Robertson Cup
2008-09	Green Bay Gamblers	USHL	60	39	17	4	0.683	
2009-10	Green Bay Gamblers	USHL	60	45	10	5	0.792	Won Clark Cup
2010-11	Norfolk Admirals	AHL	80	39	26	15	0.581	
2011-12	Norfolk Admirals	AHL	76	55	18	3	0.743	Won Calder Cup
2012-13	Syracuse Crunch	AHL	65	39	18	8	0.662	
2012-13	Tampa Bay	NHL	16	5	8	3	0.406	
NHL TOTALS			16	5	8	3	0.406	

RICK BOWNESS

ASSOCIATE COACH



RICK BOWNESS enters his first season with the Lightning after being named to the position on June 3, 2013, bringing with him more than 24 years of NHL experience. Bowness spent the previous seven seasons with the Vancouver Canucks, beginning his tenure there as an assistant and later being elevated to associate coach. The Canucks reached the Stanley Cup Playoffs in all but one of Bowness' seasons behind the bench, including an appearance in the 2011 Stanley Cup Final. Bowness' focus will be on the defensive unit.

Bowness, 58, has served on the coaching staff of six teams during his coaching career, the Winnipeg Jets (1984-89), Boston Bruins (1991-92), Ottawa Senators (1992-96), New York Islanders (1996-98), Phoenix Coyotes (1999-06) and the Canucks (2007-13), in varying capacities. He was the head coach on five occasions, with the Jets in 1988-89, Bruins in 1991-92, Senators from 1992-96, Islanders from 1996-98 and in Phoenix in 2003-04.

A native of Moncton, New Brunswick, Bowness began his coaching career with the Sherbrooke Jets of the American Hockey League, serving as a player/coach during the 1982-83 season. He spent the following four seasons as an assistant coach for the Winnipeg Jets before returning to his hometown in 1987 to act as the coach and general manager of the Moncton Hawks of the AHL. Bowness had his first NHL head coaching stint when he took over as interim head coach for Winnipeg for the final 28 games of the 1988-89 season.

The following year, Bowness joined the Bruins organization. He coached the Maine Mariners of the AHL for two seasons before taking over as head coach in Boston for the 1991-92 season. That year he led the Bruins to a 36-32-12 record and a trip to the Eastern Conference Final. From there Bowness was named the first head coach of the Ottawa Senators and spent three and a half years with the expansion franchise. Bowness joined the Islanders on December 30, 1995 and worked two seasons as associate coach. He took over head coaching duties in January of 1997. Bowness then went on to coach in Phoenix for the following six seasons, including a stint as interim head coach in 2003-04.

Rick and his wife, Judy, reside in Tampa and have two sons, Ryan and Ricky, and a daughter, Kristen.

GEORGE GWOZDECKY

ASSISTANT COACH



GEORGE GWOZDECKY enters his first season with the Lightning after being named to the position on August 9, 2013. Gwozdecky most recently served as head coach for the University of Denver Pioneers men's hockey team. His focus will be on the Lightning's forwards.

Gwozdecky, 60, spent 19 seasons at Denver as head coach, leading the Pioneers to back-to-back NCAA National Championships in 2004 and 2005 and earned National Coach of the Year honors in 1993 and 2005. With Gwozdecky behind the bench, Denver became a perennial Top 10 program that, in addition to two national championships, also won three WCHA regular season and four WCHA playoff titles. They are the only team in NCAA hockey to have recorded at least 20 wins in each of the previous 12 seasons. During his tenure with the Pioneers, Gwozdecky helped the team to 15 20-win seasons, nine with 25 or more and a pair of campaigns with at least 30.

Prior to coaching Denver, Gwozdecky was head coach for the Miami (Ohio) University Red Hawks.

He served there for five seasons, winning the school's first CCHA title and earning its first NCAA tournament bid. While at Miami he won the Spencer Penrose Award as National Coach of the Year as well as a pair of CCHA Coach of the Year honors. He was added to the Miami University "Cradle of Coaches" Hall of Fame in 2006. Before joining the Red Hawks he served as an assistant for the Michigan State Spartans following a stint as the bench boss at the University of Wisconsin-River Falls.

Gwozdecky was a four-year letterman at the University of Wisconsin and graduated in 1978 with a degree in physical education. The forward was a member of the Badgers' 1977 National Championship team.

A native of Thunder Bay, Ontario, Gwozdecky ranks 11th all-time in NCAA men's hockey for wins with 593. Gwozdecky is also the only coach in NCAA hockey history to win a Division I National Championship as a player (Wisconsin, 1977), assistant coach (Michigan State, 1986) and as a head coach (Denver, 2004 and 2005). Gwozdecky was inducted into the Wisconsin Hockey Hall of Fame in 1994.

George and his wife, Bonnie, reside in Tampa and have a daughter, Adrienne.



BE THE THUNDER™

STEVE THOMAS

ASSISTANT COACH



NHL veteran **STEVE THOMAS** was named an assistant coach with the Lightning on July 1, 2013 after serving as Tampa Bay's player development coach (2012-13) and player development coordinator (2010-12) over the previous three seasons. Thomas will assist the coaching staff by observing the game from the press box. During the 2012-13 season, Thomas split time on the bench with Lightning head coach Jon Cooper and watching from the press box.

During Thomas' role as Player Development Coach, he worked specifically with individual players on all aspects of the game, both on and off the ice. Thomas split his time between coaching with the Lightning and the team's top AHL affiliate, the Syracuse Crunch. He also planned and ran the team's prospect and development camps during the offseason.

A native of Stockport, Great Britain, Thomas played in 1,235 NHL games during his 20-year career (1984-04) with the Toronto Maple Leafs, Chicago Blackhawks, New York Islanders, New Jersey Devils, Anaheim Ducks and Detroit Red Wings. He amassed 421 goals and 933 points with 1,306 penalty

minutes during his tenure. Thomas also appeared in 174 career Stanley Cup Playoff games, recording 54 goals and 107 points.

FRANTZ JEAN

GOALTENDING COACH



The Lightning named **FRANTZ JEAN** as goaltending coach on September 7, 2010. Entering his fourth season, he works with all goaltenders in the organization. Jean has been involved in coaching for close to 20 years.

In his first three seasons with the Lightning, Jean guided the organization's goaltenders towards the 2013 Calder Cup Finals (AHL), 2012 Calder and Kelly Cup (ECHL) Championships, as well as the 2011 NHL Eastern Conference Final. Last season he helped guide newly acquired goaltender Cedrick Desjardins to three shutouts over his 14 games with the Syracuse Crunch. In the postseason, Desjardins recorded three more shutouts and helped the Crunch reach the Calder Cup Finals. During the 2012 AHL playoffs, Jean helped guide the Norfolk Admirals goaltending duo to the best save percentage and goals-against average in the postseason, winning the Calder Cup in the process. Jean has also been instrumental in tutoring goaltenders at the ECHL level with the Florida Everblades.

In 2011, the Lightning reached the Eastern Conference Final while both Tampa Bay goalies were in the Top 10 for save percentage and goals-against average.

Prior to joining Tampa Bay Jean spent 12 years with the Moncton Wildcats of the QMJHL. During Jean's time with the Wildcats, the team allowed the least number of goals in the league on four occasions (1999-00, 2005-06, 2008-09, 2009-10). Jean's goaltenders were named defensive player of the year or goaltender of the year on three occasions while one of his protégés was also named league most valuable player. Jean has had his goaltenders named to the first or second all-star teams on five occasions and six of his goalies have either been drafted or signed as a free agent in the NHL.

Jean was also selected twice to the Hockey Canada U-18 National Team coaching staff, winning two consecutive Gold Medals (2009 and 2010) at the Ivan Hlinka Memorial International Tournament.

Jean played major junior hockey with St. Hyacinthe and Victoriaville of the QMJHL, and after a tryout with the Montreal Canadiens in 1991, earned a scholarship to the Université de Moncton where he played for four and a half seasons with les Aigles Bleus, winning the 1994-95 national championship and being named to the 1992-93 AUSA First All-Star Team.

Since 2005, Jean also operates his own goaltending school, Pro Tek Goaltending, in five Canadian cities.

Frantz and his wife, Chantal, have one son, Neka, and reside in Tampa.

NIGEL KIRWAN

HEAD VIDEO COACH



An original member of the Lightning organization, head video coordinator **NIGEL KIRWAN** is in his 22nd year with the Lightning, 18th as a member of the coaching staff. He is responsible for breakdown of pre-scout and game film, formulation of scouting reports on opposing clubs and the creation of highlight and specialty film for use by the Lightning coaches and players. Additionally, Kirwan has previously coached Lightning prospects during team rookie and development camps.

Kirwan coached amateur hockey at various levels in both Canada and the United States for 17 years and is very active in youth hockey camps and clinics. He has also served as the video coach for Team USA at the 2009 and 2008 World Championships in Switzerland and Canada, respectively.

A native of Winnipeg, Manitoba, Kirwan attended the University of Western Ontario and the University of Tampa. He started with the Lightning as a member of the front office staff for four years before then-coach Terry Crisp hired him prior to the start of the 1996-97 season.

Kirwan resides in Tampa.

BRIAN GARLOCK

VIDEO COORDINATOR



BRIAN GARLOCK enters his first season as video coordinator with the Lightning after spending two years under Jon Cooper at both the Syracuse Crunch and Norfolk Admirals. He worked with the Green Bay Gamblers and St. Louis Bandits of the United States Hockey League as an assistant coach, where he also worked under Cooper. Garlock hails from Big Rapids, Michigan, where he played on the Big Rapids High School Varsity team for four years.

He is currently single and resides in Brandon.

MARK LAMBERT

STRENGTH & CONDITIONING COACH



MARK LAMBERT enters his third season with the Lightning as strength and conditioning coach. An industry veteran of 16 years, Lambert has worked with hundreds of athletes ranging from the amateur ranks to the professional tiers as well. With the Lightning, Lambert is responsible for overseeing all planning for in- and off-season player workout regiments to optimize performance.

Prior to joining Tampa Bay, Lambert served as the head strength coach at Axxeleration Inc., which specializes in enhancing the performance level of both collegiate and professional athletes, while also minimizing the risk of injury through the approach of testing muscular power, strength, strength ratios, body composition and muscle fiber dominance. Lambert is also no stranger to the game of hockey, having previously worked at various levels of the game including the CHL, college and midget hockey.

A frequent author of numerous fitness-related news articles, Lambert also has previously given numerous lectures on nutrition and topics regarding personal health.

He is single and resides in Tampa.

DR. IRA GUTTENTAG

MEDICAL DIRECTOR



A leader in the area of Sports Medicine and Arthroscopic Surgery, **DR. IRA GUTTENTAG** is entering his 12th year as medical director of the Lightning. With his extensive surgical experience, Dr. Guttentag utilizes the latest technology in treating sports injuries in athletes of all ages and levels.

A graduate of the University of South Florida College of Medicine, Dr. Guttentag completed his orthopedic training at New York City's Montefiore/Albert Einstein Hospital. Dr. Guttentag moved to Tampa for a one-year fellowship at the Matthews Orthopedic Clinic in Sports Medicine and Knee and Shoulder Reconstructive Surgery and has since become a fixture in the area's medical community. Since moving to the Tampa Bay area, he has served as team physician for Saint Leo University, The Tampa Tritons and the Tampa Bay Firesticks and as assistant team physician for the Orlando Predators. Dr. Guttentag also acts as orthopedic consultant for many Pasco County High Schools.

Dr. Guttentag resides in South Tampa with his wife and three children.

TOM MULLIGAN

HEAD ATHLETIC TRAINER



Entering his 12th year with the Lightning as head athletic trainer, **TOM MULLIGAN** oversees each aspect of the organization's medical and training operations.

Prior to joining the Lightning organization, Mulligan spent four seasons as the head athletic trainer and physical therapist for the Providence Bruins of the American Hockey League. While with the Bruins, Mulligan's responsibilities included all traditional athletic training duties as well as massages and strength and conditioning of all players. He also served as the head athletic trainer for Team USA during the 2008 and 2012 IIHF World Championships in Canada and Sweden/Finland, respectively. Mulligan will serve on the staff of Team USA as an athletic trainer at the 2014 Winter Olympics in Sochi, Russia.

Mulligan is a 1997 graduate of Quinnipiac College in Hamden, Connecticut, earning a Bachelor of Science degree in Physical Therapy with a minor in Biology. While at Quinnipiac he served as a student athletic trainer for the men's ice hockey team for three seasons and also provided services to all other sports programs at the school.

A native of New Bedford, Massachusetts, Mulligan and his wife, Kellie, reside in Tampa, with their sons, Tyler and Zach, and their daughter, Abigail.

MIKE POIRIER

ASSISTANT ATHLETIC TRAINER



MIKE POIRIER is in his sixth season as assistant athletic trainer for the Lightning. He will assist Tom Mulligan with all medical and training operations.

A native of Smithfield, Rhode Island, Poirier joined the Lightning after serving as head athletic trainer for the Providence Bruins of the American Hockey League from 2002-08. He joined the Bruins after spending the previous year as an athletic trainer with the National Football League's New England Patriots as they won Super Bowl XXXVI.

Poirier, 34, graduated from Tulane University in New Orleans, Louisiana with a B.S. in Exercise Science in 1999. He earned his M.S. in sports administration from Mississippi State University in 2001 and also is a certified strength and conditioning specialist. Poirier, who was a graduate assistant trainer with the MSU football team from 1999-01, also worked at the Patriots' training camps from 1996-2001.

Poirier resides in Valrico with his wife Mandy and their daughters, Emmie and Elle.

CHRISTIAN RIVAS

MASSAGE THERAPIST



CHRISTIAN RIVAS enters his fourth season as massage therapist for the Tampa Bay Lightning. He joined the team prior to the 2010-11 campaign after arriving from the New York area, where he previously worked at PHP Hockey Performance Training Center in Darien, Connecticut as well as SPORTSLAB NYC in New York. While at PHP Hockey he worked alongside Lightning forward Martin St. Louis.

Rivas, a specialist in active release techniques (ART), worked previously with NHL, NFL, NBA and MLB players during their off-season training. He also has extensive experience in other soft tissue manipulation modalities, ranging from sports massage to osteopathic articular pumping, to name a few. Rivas' focus is to attempt to release areas of congestion, tightness and scarring of involved structures.

The New York native attended Sutherland Academy of Osteopathic Medicine in Ontario, Canada and the Academy of Massage Therapy in New Jersey. He is nationally certified to practice massage through NCBTMB, is a certified flexibility specialist and a specialist in ART, while also being licensed by the

University of the State of New York Licensing Board.

Rivas served in the same position with Team USA at the 2012 IIHF World Championships in Finland/Sweden.

Christian resides in Tampa.

RAY THILL

EQUIPMENT MANAGER



In his 15th year with the Lightning, equipment manager **RAY THILL** is responsible for all equipment maintenance, inventory and ordering.

Prior to joining the Lightning, Thill served as the equipment manager for the Detroit Vipers of the IHL for one season. Thill also spent four seasons on the equipment staff of the Chicago Wolves of the IHL, winning a Turner

Cup Championship with the Wolves in 1997-98. He also served as the equipment manager for Team USA at the 2008, 2009 and 2012 World Championships in Canada, Switzerland and Finland/Sweden respectively. Thill was also selected to participate in the 2012 NHL All-Star Game in Ottawa. Thill will serve on the staff of Team USA as an equipment manager at the 2014 Winter Olympics in Sochi, Russia.

A native of Chicago, Thill and his wife, Leighann, reside in Tampa.

ROB KENNEDY

ASSISTANT EQUIPMENT MANAGER



ROB KENNEDY enters his seventh season as assistant equipment manager with the Lightning in 2013-14.

Prior to joining Tampa Bay, Kennedy spent the two seasons with the Florida Panthers organization after two years as the head equipment manager for the AHL's Cleveland Barons. Prior to joining the Barons he served as head equipment manager of the Muskegon Fury for three years, where he earned a Colonial Cup Championship in 2002. Kennedy also won the IHL's Turner Cup with the Chicago Wolves in 2000. He was a member of the equipment staff for the 2012 NHL All-Star Game in Ottawa. Kennedy also served as an equipment assistant for Team USA at the 2012 IIHF World Championships in Finland/Sweden.


He and his wife, Heather, have a son, Quinn, and daughter, Allison.



BE THE THUNDER™

CLAY ROFFER

ASSISTANT EQUIPMENT MANAGER



CLAY ROFFER enters his seventh season as assistant equipment manager for the Lightning. He joined the Lightning three games into the 2007-08 season.

Roffer began the 2007-08 season with the Chicago Wolves in the Atlanta Thrashers organization before joining Tampa Bay. He joined the Wolves during the 2006-07 Calder Cup Playoffs. Prior to joining Chicago, Roffer served as the head equipment manager for the Bloomington Prairie Thunder of the United Hockey League and the Fayetteville FireAntz of the Southern Professional Hockey League for one season each.

A native of Miami, Florida, Roffer began his career in professional hockey in 1999 as a locker room attendant for the Miami Matadors of the ECHL. He went on to serve as assistant equipment manager for the ACHL's Orlando Seals from 2002-04 and won the ACHL Championship with the Seals in 2004. He also served on the training staff for the 2004 WHA2 All-Star Game and the 2012 NHL All-Star Game in Ottawa.

Roffer has a degree in business management and a minor in mass communications from the University of Central Florida. He resides in Tampa with his wife, Jessie.

RYAN BELEC

DIRECTOR OF TEAM SERVICES



In his 14th season with the Lightning and sixth as director of team services, **RYAN BELEC** oversees Lightning team travel, including air and ground transportation, as well as hotel accommodations and team catering. Additionally, he is responsible for player reassignments and relocation.

Before being named director of team services, Belec served in the position of assistant to the general manager for eight seasons. He assisted the general manager with every aspect of hockey operations for the Lightning. He also served as vice president of hockey operations for the Johnstown Chiefs of the ECHL during the 2006-07 season.

A 2000 graduate of the Laurentian University School of Sports Administration in Sudbury, Ontario, Belec owns a Bachelor of Commerce degree in Sports Administration.

Belec and his wife, Jaime, reside in Tampa with their twin boys, Carson and Ryder.

LIZ SYLVIA

MANAGER OF HOCKEY ADMINISTRATION



LIZ SYLVIA is in her ninth year with the Lightning and will assist vice president and general manager Steve Yzerman with the administrative functions of hockey operations.

Sylvia is responsible for all administrative procedures involved in maintaining player and coach contracts as well as the transfers and trades of players. In addition, Sylvia prepares written agreements between the Lightning and its minor league affiliates while coordinating correspondence with NHL officers and team executives.

Prior to joining the Lightning, the Massachusetts native served as the executive assistant to the president and CEO of the American Hockey League. She held that position for six years after previously working with the AHL's Beast of New Haven.

A graduate of St. Anselm College in Manchester, New Hampshire, Sylvia resides in Tampa with her fiancé, Jamie.

MICHAEL PETERSON

STATISTICAL ANALYST



MICHAEL PETERSON enters his fifth season as statistical analyst for the Tampa Bay Lightning. He is responsible for assisting management and the coaching staff by providing analytical and statistical evaluation for hockey operations, contract valuation, as well as giving recommendations for the draft, free agency, trades and other areas as needed. Peterson also assists other departments with special statistical projects, including ticket sales, pricing and revenue. He reports to both the general manager and assistant general manager.

Prior to joining the Lightning, Peterson worked on a consultant basis with the Tampa Bay Rays and Cleveland Indians of Major League Baseball. He also served as an instructor at both DeVry University and Valencia Community College in Orlando, Florida.

A native of Midland, Texas, Peterson holds degrees in computer science and mathematics from Texas Tech University, from which he graduated Summa Cum Laude, as well as a MBA from the DeVos Sport Business Management School at the University of Central Florida. He also worked as a research and

graduate assistant while at UCF.

Michael and his wife, Amanda, reside in Tampa

RICK PECKHAM

TELEVISION PLAY-BY-PLAY ANNOUNCER



A veteran of broadcasting professional hockey for the past 35 seasons, **RICK PECKHAM** will return to the broadcast booth in 2013-14 for his 19th year as the play-by-play announcer for the Tampa Bay Lightning.

The 1977 graduate of Kent State University with a B.A. in telecommunications had been the play-by-play announcer for Hartford Whalers games on SportsChannel New England from 1984 through 1995. Peckham has also broadcast NHL action on the NBC Sports Network, SportsChannel America, and ESPN. He also called games on both television and radio for the American Hockey League's Rochester Americans from 1977-84.

He also has announced US Open tennis, Arena Football's Tampa Bay Storm, NFL and NBA telecasts for ESPN International and college basketball.

Peckham is also involved in the Lightning's community efforts. He is instrumental in the 'Hockey by the Numbers' program which uses hockey statistics to help teach math in Hillsborough County

schools. Peckham is also active in the Lightning's volunteer program, C.H.A.R.G.E., working with Meals on Wheels Tampa and other local charities.

Rick and his wife, Vickie, reside in Lutz with their sons, Alex and Matthew.



BE THE THUNDER™

BOBBY “THE CHIEF” TAYLOR

TELEVISION COLOR ANALYST



Television analyst **BOBBY TAYLOR** returns for his 20th year with the Lightning broadcast team. “The Chief” is in his 37th season as an NHL analyst, having joined the Lightning following 17 years as a color analyst for the Philadelphia Flyers starting in 1976. While in Philadelphia, Taylor held the analyst position in both television and radio. In addition, Taylor worked the 1995, 1997, 1998 and 1999 Stanley Cup Playoffs on ESPN2.

A native of Calgary, Alberta, Taylor played five NHL seasons as a goaltender with Philadelphia and the Pittsburgh Penguins, helping the Flyers to the 1974 and 1975 Stanley Cup Championships. Additionally, Taylor possesses a degree in marketing, having graduated from Seattle University in 1973.

Bobby has three children, Erin and twins Casey and Shana. Him and his wife, Jan, reside in Tampa with her sons Michael and Justin.

PAUL KENNEDY

TELEVISION HOST



Broadcasting veteran **PAUL KENNEDY** returns to the Lightning television team for the 10th year as host and rink side reporter for most Lightning games on Sun Sports after returning to hockey in 2003-04.

Kennedy's history with the Lightning can be traced back to Day 1, when he served as host of Sun Sports' NHL Expansion Draft coverage in 1992 as the Lightning welcomed the likes of Brian Bradley and John Tucker. He also served as the Lightning's pre-game host for the franchise's first two seasons.

Kennedy is Sun Sports' sports director and primary host and play-by-play announcer. Since joining the regional sports network at its inception in 1988, Kennedy has called the action on numerous local, regional and national sporting events, making him one of the most well-known and respected sports talents in Florida. In 2000, the National Sportscasters and Sportswriters Association (NSSA) named Kennedy “Florida Sportscaster of the Year.” In 2013 he begins his 25th season serving as host for the Orlando Magic of the NBA on Sun Sports.

Prior to Sun Sports, Kennedy was the “Voice of the Crimson Tide” for five years at Alabama.

He holds degrees in Political Science and English Literature from Virginia Polytechnic Institute. He resides in Orlando.

MATT SAMMON

DIRECTOR OF BROADCASTING & PROGRAMMING



This is Matt Sammon's 12th season with the Lightning and his sixth being in charge of radio and broadcast programming. The 2013-14 season will also mark his eighth on the air as game day host of the Lightning Radio Network.

A native of Fairport, New York, Sammon grew up in the Tampa Bay area and is a long-time supporter of the Lightning. After graduating from Armwood High School in Tampa, he earned his B.A. in Communications at the University of Alabama. During a seven-year stint at WDAE-AM in Tampa, he was the station's executive producer and a weekend talk show host before being named game day host of the Lightning Radio Network prior to the 2006-07 season. He was also a weekend disc jockey at WTBT-FM, WSSR-FM, and WMTX-FM while at WDAE.

Matt and his wife, Jennifer, reside in Lutz with their son, Patrick Liam.

DAVE MISHKIN

RADIO PLAY-BY-PLAY ANNOUNCER



DAVE MISHKIN brings his energetic style back for an 12th year as radio play-by-play announcer for all games on AM 970 WFLA.

In addition to broadcasting games, Mishkin is a regular contributor to tampabaylightning.com, where fans can read his weekly column, "Mishkin's Moments". In 2004, Mishkin began his "Score With Reading" program, in which he visits Hillsborough County Elementary Schools and reads a story called "The Magic Hockey Stick". To date, he has read to over 22,000 children. Last season, the Score with Reading program was expanded to incentivize students and teachers with Mishkin being the face of the new and improved program. He also posts regular Lightning updates on Twitter and can be found at @DaveMishkin.

Prior to joining the Lightning, Mishkin spent eight seasons as the television and radio voice of the AHL's Hershey Bears. While with the Bears, Mishkin maintained a variety of roles outside of broadcasting, including media and public relations and also hockey operations. While with the Hershey organization, Mishkin also served for three years as the play-by-play broadcaster and media relations director for

the company's soccer team in the A-League, the Hershey Wildcats.

A 1991 Yale graduate, Mishkin broke into professional hockey as play-by-play broadcaster for the Johnstown Chiefs of the ECHL. While a student at Yale he also worked in the University's Sports Information Office for the 1990-91 academic school year and served as Sports Director for the school radio station, WYBC, from 1988-91.

David and his wife, Dulcie, reside in Brandon with their son, Eli, and daughter, Maddie.

PHIL ESPOSITO

RADIO ANALYST



NHL Hall-of-Famer and Lightning founder Phil Esposito returns for his 14th year as radio analyst for Lightning home games. He also serves the team as vice president of corporate relations.

A Lightning founder and the team's general manager during its first seven seasons, Esposito joined the Lightning radio team during the 1999-00 season. Prior to joining the Lightning broadcast team, he worked as a television analyst for FOX television in Los Angeles and UPN 38 WSBK-TV in Boston. Esposito has also served as a broadcast analyst for the New York Rangers on MSG Network, and was the Rangers' Vice President & General Manager from 1986-88.

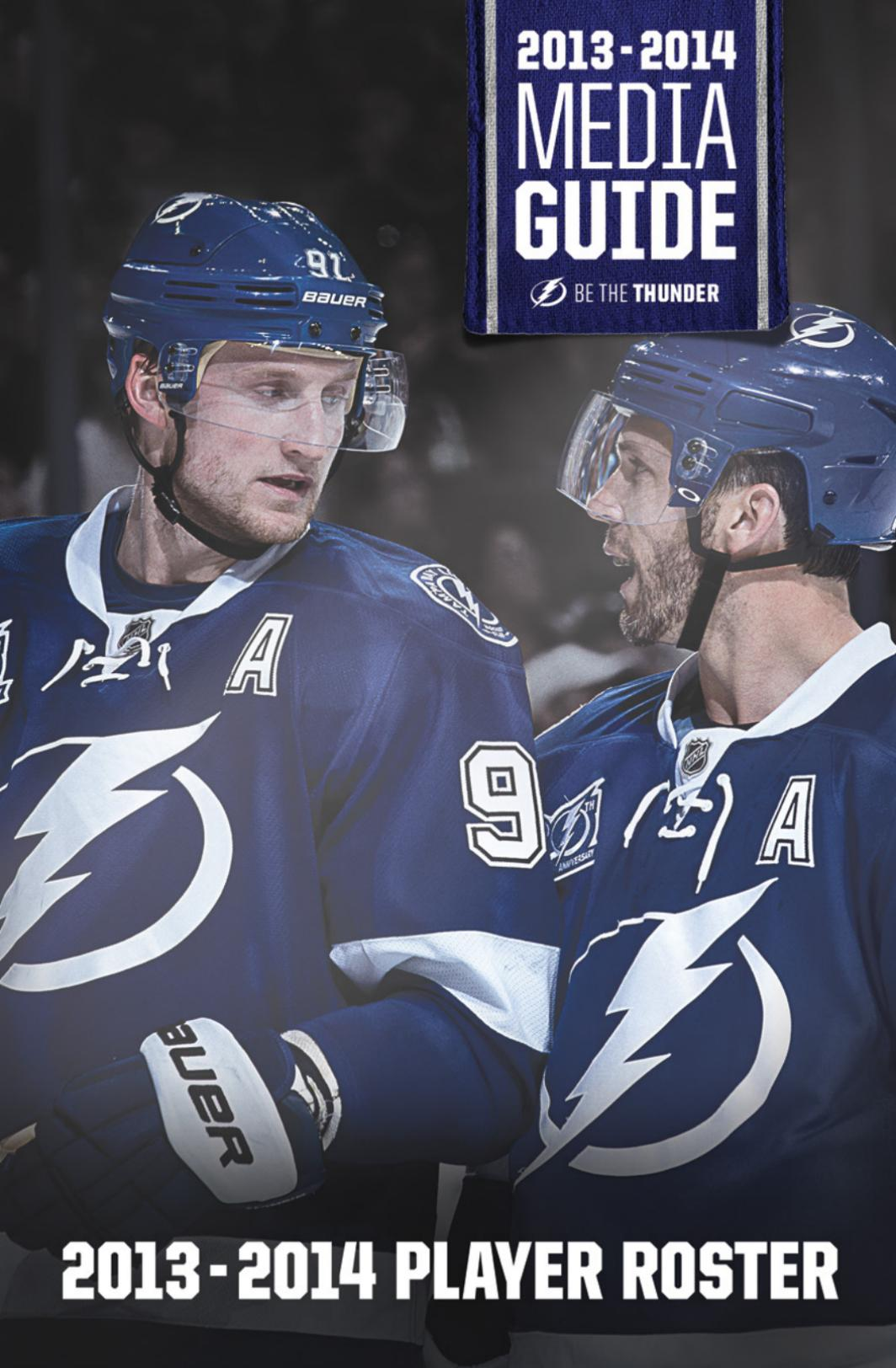
Esposito's spectacular 18-year playing career was highlighted by two Stanley Cup Championships with the Boston Bruins, in 1970 and 1972. Originally a member of the Chicago Blackhawks (1963-67), Esposito was the central figure in one of hockey's biggest trades when he was sent to Boston in 1967. During the next eight seasons, he virtually rewrote the NHL record books. He became the first player in NHL history to record 100 points in a season (1969-70) and, two seasons later, set single season standards of 76 goals and 152 points, which stood until Wayne Gretzky eclipsed those marks a decade

later. His 717 career goals place him fifth on the all-time list, and his 1,590 points are 10th all-time.

Phil and his wife, Bridget, reside in Tampa.




BE THE THUNDER™



**2013-2014
MEDIA
GUIDE**

 **BE THE THUNDER**

2013-2014 PLAYER ROSTER



KEITH AULIE

POSITION Defense

HEIGHT 6-6

WEIGHT 227

SHOOTS Left

ACQUIRED In a trade from Toronto in exchange for Carter Ashton on February 27, 2012

BORN June 11, 1989 (Rouleau, Saskatchewan)

SEASON NHL - 4th, Lightning - 3rd

CAREER STATISTICS

SEASON	TEAM	LEAGUE	REGULAR SEASON							PLAYOFFS				
			GP	G	A	TP	+/-	PIM		GP	G	A	TP	PIM
2004-05	NOTRE DAME	SJHL	38	2	7	9	-	53		-	-	-	-	-
2005-06	BRANDON	WHL	38	0	2	2	-	32		4	0	0	0	4
2006-07	BRANDON	WHL	66	1	8	9	-	82		11	0	2	2	14
2007-08	BRANDON	WHL	72	5	12	17	-	81		6	0	3	3	11
2008-09	BRANDON	WHL	58	6	27	33	-	83		12	2	7	9	12
2009-10	ABBOTSFORD	AHL	43	2	4	6	-	32		-	-	-	-	-
	TORONTO	AHL	5	0	0	0	-	6		-	-	-	-	-
2010-11	TORONTO	AHL	36	3	6	9	-	61		-	-	-	-	-
	TORONTO	NHL	40	2	0	2	-1	32		-	-	-	-	-
2011-12	TORONTO	AHL	23	0	1	1	-	30		-	-	-	-	-
	TORONTO	NHL	17	0	2	2	-2	16		-	-	-	-	-
	TAMPA BAY	NHL	19	0	1	1	-5	13		-	-	-	-	-
	NORFOLK	AHL	3	0	2	2	-	6		18	1	5	6	10
2012-13	SYRACUSE	AHL	20	3	3	6	-	34		-	-	-	-	-
	TAMPA BAY	NHL	45	2	5	7	1	60		-	-	-	-	-
TAMPA BAY TOTALS			64	2	6	8	-4	73		-	-	-	-	-
NHL TOTALS			121	4	8	12	-7	121		-	-	-	-	-

2012-2013 SEASON

Played in 45 games with the Lightning, collecting 2 goals and 7 points to go along with 60 penalty minutes...Set career-highs for assists (5), points (7), penalty minutes (60) and plus/minus (+1), and tied his career-high with two goals...Ranked 1st on the team for hits with 91 and was 2nd in penalty minutes...Skated in his 100th career NHL game on 3/12 at FLA...Scored his 1st Lightning goal on 1/22 at CAR...Skated in 20 games with Syracuse, posting three goals and three assists to go along with 34 penalty minutes and a plus-4 rating.

CAREER

2011-12: Played in 19 games with the Lightning, collecting 1 assist and 13 penalty minutes...Recorded his 1st point as a Bolt on 3/29 at NJD...Made Lightning debut on 3/2 vs. NYR...Acquired from Toronto on 2/27 in exchange for Carter Ashton...Skated in 3 regular season games with the Norfolk Admirals, recording 3 assists...Skated in 18 Calder Cup playoff games, notching a goal and 6 points...Won Calder Cup with the Admirals...Appeared in 17 games with the Maple Leafs prior to being traded to Tampa Bay, registering 2 assists and 16 penalty minutes...Registered 1st point of the season on 1/3 vs. TBL...Played in 23 games with the Toronto Marlies (AHL), tallying an assist and 30 penalty minutes...**2010-11:** Played in 40 games with the Maple Leafs, recording 2 goals and 32 penalty minutes...Made his NHL debut on 11/13 vs. VAN...Scored 1st career NHL goal and point on 3/8 at NYI (Al Montoya)...Played in 36 games with the Marlies, tallying 3 goals and 9 points with 61 penalty minutes...Represented the Marlies at the AHL All-Star Classic in Hershey, PA...**2009-10:** Played 43 games with the Abbotsford Heat (AHL), collecting two goals and six points to go along with 32 penalty minutes...Played in 1st professional game on 10/9 as a member of the Heat...Scored his 1st AHL/pro goal and point on 10/16 vs. MIL...Traded by Calgary to Toronto on 1/31...Played in five games with the Marlies, collecting six penalty minutes...Sustained a season-ending shoulder injury on 2/13 at MTB and missed the final 25 games of the season...**JUNIOR CAREER:** Appeared in 234 career games with the Brandon Wheat Kings, collecting 12 goals and 61 points to go along with 278 penalty minutes...**2008-09:** Played in 58 games with the Wheat Kings, serving as the team's captain, recording 6 goals and 33 points to go along with 83 penalty minutes...Ranked 2nd for points among Brandon defensemen...Won the Darryl K. (Doc) Seamon Trophy (former Calgary Flames owner) for the 2nd time as the Scholastic Player of the Year in the Western Hockey League...Named to the WHL East First All-Star Team...Played in 12 playoff games, collecting 2 goals and 9 points with 12 penalty minutes...Played 6 games for Team Canada at the IIHF World Jr. Championship, tallying an assist and 2 penalty minutes...Won the Gold Medal with Team Canada that year...**2007-08:** Played in 72 games for Brandon, registering 5 goals and 17 points with 81 penalty minutes...Played in 6 playoff games, tallying 3 assists and 11 penalty minutes...**2006-07:** Played in 66 games with the Wheat Kings, collecting a goal and 9 points with 82 penalty minutes...Appeared in 11 playoff contests, recording 2 assists and 14 penalty minutes...**2005-06:** Played in 38 games with Brandon, notching 2 assists and 32 penalty minutes...Appeared in 4 playoff games, collecting 4 penalty minutes.



BE THE THUNDER™



TRANSACTIONS

Acquired by the Lightning from the Toronto Maple Leafs in exchange for forward Carter Ashton on February 27, 2012...
Traded by Calgary along with Dion Phaneuf and Fredrik Sjöström to the Toronto Maple Leafs for Matt Stajan, Ian White, Niklas Hagman and Jamal Mayers on January 31, 2010...Originally selected by the Flames in the fourth round, 116th overall, in the 2007 NHL Entry Draft

NHL AND LIGHTNING FIRSTS

GAME:

NHL 11/13/10 vs. VAN
Lightning 3/2/12 vs. NYR

GOAL:

NHL 3/8/11 at NYI (Montoya)
Lightning 1/22/13 at CAR (Ward)

ASSIST:

NHL 1/3/12 vs. TBL
Lightning 3/29/12 at NJD

CAREER HIGHLIGHTS

GOALS:

Game: 1 (4 times, last: Apr. 4 at CAR)
Season: 2 (2 times, last: 2012-13)
Multi-Goal Games: 0
In 2012-13: 0
Hat Tricks: 0
Streak: 0
In 2012-13: 0

ASSISTS:

Game: 1 (5 times, last: Apr. 24 vs. TOR)
Season: 5 (2012-13)
Streak: 0
In 2012-13: None

POINTS:

Game: 1 (12 times, last - Apr. 24 vs. TOR)
Season: 7 (2012-13)
Multi-Point Games: 0
In 2012-13: 0
Streak: 0
In 2012-13: 0

SHOOTOUT STATISTICS:

Career: 0-0 (00.0%)
In 2012-13: 0-0 (00.0%)

MOST PIM IN A GAME:

16 (1/25/13 vs. OTT)

MOST SHOTS IN A GAME:

4 (Apr. 21 vs. CAR)

AULIE VS. THE NHL

	GP	G	A	P	PIM
ANA	1	0	0	0	0
BOS	9	1	0	1	19
BUF	11	0	0	0	5
CGY	1	0	0	0	2
CAR	8	2	0	2	4
CHI	1	0	0	0	2
COL	1	0	0	0	0
CBJ	0	0	0	0	0
DAL	1	0	0	0	0
DET	2	0	0	0	0
EDM	2	0	1	1	0
FLA	6	0	0	0	7
LAK	0	0	0	0	0
MIN	1	0	0	0	4
MTL	8	0	0	0	2
NSH	1	0	0	0	0
NJD	7	0	2	2	11
NYI	7	1	0	1	8
NYR	5	0	0	0	2
OTT	7	0	0	0	23
PHI	7	0	1	1	5
PHX	0	0	0	0	0
PIT	6	0	0	0	6
SJS	0	0	0	0	0
STL	1	0	0	0	0
TBL	3	0	1	1	2
TOR	5	0	1	1	7
VAN	3	0	0	0	2
WSH	8	0	2	2	4
WPG	9	0	0	0	6



BEN BISHOP

POSITION Goaltender

HEIGHT 6-7

WEIGHT 209

CATCHES Left

ACQUIRED In a trade from Ottawa in exchange for Cory Conacher and a 4th round 2013 draft pick on April 3, 2013

BORN November 21, 1986 (Denver, Colorado)

SEASON NHL - 5th, Lightning - 2nd

CAREER STATISTICS

			REGULAR SEASON											PLAYOFFS							
SEASON	TEAM	LEAGUE	GP	W	L	T	OT	SO	GA	SA	SV%	GAA	GP	W	L	SO	GA	SV%	GAA		
2005-06	U. OF MAINE	H-EAST	31	21	8	2	-	0	68	-	-	2.28	-	-	-	-	-	-	-		
2006-07	U. OF MAINE	H-EAST	34	21	9	2	-	3	68	-	-	2.14	-	-	-	-	-	-	-		
2007-08	U. OF MAINE	H-EAST	34	13	18	3	-	2	80	-	-	2.43	-	-	-	-	-	-	-		
2008-09	PEORIA	AHL	5	2	2	1	-	0	12	131	.908	2.38	-	-	-	-	-	-	-		
	ST. LOUIS	NHL	6	1	1	-	1	0	12	112	.893	2.94	-	-	-	-	-	-	-		
2009-10	PEORIA	AHL	33	15	16	-	1	1	89	771	.900	2.81	-	-	-	-	-	-	-		
	PEORIA	AHL	48	23	18	-	4	0	129	1,302	.901	2.77	-	-	-	-	-	-	-		
2010-11	UNITED STATES	WC	1	0	0	-	-	0	0	5	1.000	0.00	-	-	-	-	-	-	-		
	ST. LOUIS	NHL	7	3	4	-	0	1	17	168	.899	2.76	-	-	-	-	-	-	-		
2011-12	PEORIA	AHL	35	17	14	-	2	2	87	924	.914	2.55	1	0	1	0	2	.895	2.04		
	PEORIA	AHL	38	24	14	-	0	6	85	1,184	.928	2.26	-	-	-	-	-	-	-		
2012-13	OTTAWA	NHL	10	3	3	-	2	0	22	243	.909	2.48	-	-	-	-	-	-	-		
	BINGHAMTON	AHL	3	2	1	-	0	0	7	125	.944	2.35	-	-	-	-	-	-	-		
	BINGHAMTON	AHL	13	8	3	-	2	0	34	475	.928	2.59	-	-	-	-	-	-	-		
	OTTAWA	NHL	13	8	5	-	0	1	31	399	.922	2.45	-	-	-	-	-	-	-		
	TAMPA BAY	NHL	9	3	4	-	1	1	25	302	.917	2.99	-	-	-	-	-	-	-		
	UNITED STATES	WC	5	3	2	-	0	0	14	-	-	2.65	-	-	-	-	-	-	-		
TAMPA BAY TOTALS			9	3	4	-	1	1	25	302	.917	2.99	-	-	-	-	-	-	-		
NHL TOTALS			45	18	17	-	4	3	107	1224	.913	2.67	-	-	-	-	-	-	-		

2012-2013 SEASON

Played in 9 games with the Lightning, compiling a record of 3-4-1 with a 2.99 goals against average and .917 save percentage including a shutout...Recorded a shutout, making 45 saves, in his Lightning debut on 4/4 at CAR...Became the 2nd goalie in Lightning history to notch a shutout in his team debut (Roloson - 1/4/11)...Tied the Lightning franchise record for most saves (45) in a shutout on 4/4 at CAR, matching Daren Puppa (11/27/95)...Acquired from the Ottawa Senators on 4/3 in exchange for Cory Conacher and a 4th round 2013 draft pick...Played in 13 games with the Senators, compiling a record of 8-5-0 to go along with a 2.45 goals against average, .922 save percentage and 1 shutout...Recorded his 1st shutout of the season on 3/28 vs. NYR, making 24 saves...Played in 13 games with the Binghamton Senators (AHL), posting a record of 8-3-2 to go along with a 2.59 goals against average and .928 save percentage...Represented USA at the 2013 IIHF World Championships, helping them win the Bronze Medal.

CAREER

2011-12: Appeared in 10 games with the Ottawa Senators, posting a record of 3-3-2 to go along with a 2.48 goals-against average and .909 save percentage...Won his Senators debut on 3/6 at TBL in a 7-3 victory, registering 25 saves...Was acquired by the Senators from the St. Louis Blues on 2/26 for a 2nd-round pick...Started in 3 games with Binghamton (AHL), posting a 2-1-0 record...Prior to the trade to Ottawa, had appeared in 38 games with the Peoria Rivermen (AHL), compiling a record of 24-24-0, including 6 shutout victories, which ranked 1st among all AHL goalies...Was recognized as the MVP of the 2012 AHL All-Star Classic in Atlantic City, NJ...Was named to the 2011-12 AHL second all-star team.
2010-11: Played in 7 games for the Blues, posting a 3-4-0 with a 2.76 goals-against average and .899 save percentage...Recorded his 1st career shutout on 2/25 at EDM...Appeared in 35 games with Peoria, posting a record of 17-14-2 to accompany a 2.55 goals-against average and .914 save percentage...Played in 1 playoff game with the Rivermen, stopping 17 of 19 shots faced...
2009-10: Played in 48 games with Peoria, posting a professional career-high 23 wins and an overall record of 23-18-4 to go along with a 2.77 goals-against average and .901 save percentage...
2008-09: Played in 33 games with the Rivermen, posting a record of 15-16-1 with a 2.81 goals-against average and an .897 save percentage...Made his NHL debut with the Blues on 10/24 vs. LAK and saw action in 6 games with St. Louis, posting a 1-1-1 record, 2.94 goals-against average and .893 save percentage...
2007-08: Dressed in 5 games with Peoria, posting a 2-2-1 record along with a 2.38 goals-against average and .908 save percentage...
COLLEGE CAREER: Played in 99 games over 3 seasons with the University of Maine, compiling a record of 55-35-7 to go along with a 2.29 goals-against average and 5 shutouts...
2007-08: Posted a 13-18-0 record in his final year at Maine, finishing with a 2.43 goals-against average



BE THE THUNDER™



and .920 save percentage...Named to the Hockey East second all-star team...**2006-07:** Played in 34 games with Maine, posting a 21-9-2 record with a 2.14 goals-against average...His 819 saves on the season were 5th-most in a single season at Maine...His goals-against average ranked 8th in the nation and his save percentage ranked 9th...Notched a collegiate personal-best 3 shutouts during the season...**2005-06:** Played in 31 games his freshman season, notching a record of 21-8-2 with a 2.28 goals-against average...Ranked among the top freshman goaltenders in goals-against average.

TRANSACTIONS

Signed a two-year contract extension on April 15, 2013...Acquired by Tampa Bay from the Ottawa Senators in exchange for Cory Conacher and a 2013 4th round selection on April 3, 2013...Acquired by the Senators from the St. Louis Blues for Ottawa's 2nd round selection in the 2013 NHL Draft on February 26, 2012...Selected by the Blues in the third round, 85th overall, in the 2005 NHL Draft.

NHL AND LIGHTNING FIRSTS

GAME:

NHL 10/24/08 vs. LAK
Lightning 4/4/13 at CAR

WIN:

NHL 10/25/08 vs. FLA
Lightning 4/4/13 at CAR

SHUTOUT:

NHL 2/25/11 at EDM
Lightning 4/4/13 at CAR

CAREER HIGHLIGHTS

LONGEST WINNING STREAK:

4 (2 times; last 3/16-3/28/13)
In 2012-13: 4 (2 times; last 3/16-3/28/13)

LONGEST SHUTOUT STREAK:

10:27 (3/25-3/30/13)
In 2012-13: 10:27 (3/25-3/30/13)

MOST SHOTS FACED IN A GAME:

45 (2 times; last - 4/4/13 at CAR)

MOST SAVES IN A GAME:

45 (4/4/13 at CAR)
In 2012-13: 45 (4/4/13 at CAR)

SHOOTOUTS:

17/22 (0.773 SV%, 4-1 record)

PENALTY SHOTS:

None
In 2012-13: None

BISHOP VS. THE NHL

	GP	W-L-T-OT	SO	GA	GAA	SV%
ANA	1	1-0-0-0	0	0	0.00	1.000
BOS	1	0-1-0-0	0	3	3.10	.889
BUF	2	1-0-0-1	0	6	2.79	.922
CGY	2	0-2-0-0	0	7	3.56	.857
CAR	1	1-0-0-0	1	0	0.00	1.000
CHI	1	0-1-0-0	0	4	7.27	.778
COL	0	0-0-0-0	0	0	0.00	.000
CBJ	1	1-0-0-0	0	1	1.09	.950
DAL	0	0-0-0-0	0	0	0.00	.000
DET	1	0-0-0-0	0	0	0.00	1.000
EDM	1	1-0-0-0	1	0	0.00	1.000
FLA	1	1-0-0-0	0	0	0.00	1.000
LAK	2	0-0-0-0	0	4	4.00	.840
MIN	0	0-0-0-0	0	0	0.00	.000
MTL	5	2-1-0-1	0	9	2.02	.930
NSH	0	0-0-0-0	0	0	0.00	.000
NJD	3	2-1-0-0	0	4	1.27	.960
NYI	3	1-2-0-0	0	11	3.69	.859
NVR	3	3-0-0-0	1	3	1.26	.952
OTT	1	1-0-0-0	0	2	2.00	.939
PHI	1	0-1-0-0	0	2	2.03	.951
PHX	0	0-0-0-0	0	0	0.00	.000
PIT	2	0-1-0-0	0	9	6.07	.852
SJS	1	0-0-0-1	0	4	3.69	.907
STL	0	0-0-0-0	0	0	0.00	.000
TBL	2	1-1-0-0	0	8	4.00	.862
TOR	5	2-3-0-0	0	16	3.24	.872
VAN	0	0-0-0-0	0	0	0.00	.000
WSH	3	0-2-0-0	0	10	4.41	.884
WPG	2	0-1-0-1	0	4	1.94	.945



ERIC BREWER

POSITION Defense

HEIGHT 6-4

WEIGHT 216

SHOOTS Left

ACQUIRED In a trade with St. Louis in exchange for Brock

Beukeboom and a third-round pick at the 2011 NHL Entry Draft on February 18, 2011

BORN April 17, 1979 (Vernon, British Columbia)

SEASON NHL - 15th, Lightning - 4th

CAREER STATISTICS

SEASON	TEAM	LEAGUE	GP	G	A	P	+/-	PIM	PPG	SHG	GWG	S	PLAYOFFS				
													GP	G	A	P	PIM
1995-96	PRINCE GEORGE	WHL	63	4	10	14	-	25	-	-	-	-	-	-	-	-	-
1996-97	PRINCE GEORGE	WHL	71	5	24	29	-	81	-	-	-	-	15	2	4	6	16
1997-98	PRINCE GEORGE	WHL	34	5	28	33	-	45	-	-	-	-	11	4	2	6	19
	CANADA	WJC-A	7	0	2	2	-	8	-	-	-	-	-	-	-	-	-
1998-99	NY ISLANDERS	NHL	63	5	6	11	-14	32	2	0	0	63	-	-	-	-	-
1999-00	NY ISLANDERS	NHL	26	0	2	2	-11	20	0	0	0	30	-	-	-	-	-
	LOWELL	AHL	25	2	2	4	-	26	1	0	0	35	7	0	0	0	0
2000-01	EDMONTON	NHL	77	7	14	21	15	53	2	0	2	91	6	1	5	6	2
	CANADA	WC-A	7	0	2	2	-	6	-	-	-	-	-	-	-	-	-
2001-02	EDMONTON	NHL	81	7	18	25	-5	45	6	0	2	165	-	-	-	-	-
	CANADA	OLYMP	6	2	0	2	-	0	-	-	-	-	-	-	-	-	-
	CANADA	WC-A	7	2	3	5	-	4	-	-	-	-	-	-	-	-	-
2002-03	EDMONTON	NHL	80	8	21	29	-11	45	1	0	1	147	6	1	3	4	6
	CANADA	WC-A	9	1	2	3	-	8	-	-	-	-	-	-	-	-	-
2003-04	EDMONTON	NHL	77	7	18	25	-6	67	3	0	1	135	-	-	-	-	-
	CANADA	WC-A	9	1	1	2	-	6	-	-	-	-	-	-	-	-	-
2004-05	CANADA	W-CUP	6	1	3	4	-	4	-	-	-	-	-	-	-	-	-
2005-06	ST. LOUIS	NHL	32	6	3	9	-17	45	1	0	1	64	-	-	-	-	-
2006-07	ST. LOUIS	NHL	82	6	23	29	-10	69	2	0	1	111	-	-	-	-	-
	CANADA	WC-A	9	1	3	4	-	6	-	-	-	-	-	-	-	-	-
2007-08	ST. LOUIS	NHL	77	1	21	22	-18	91	0	0	0	101	-	-	-	-	-
2008-09	ST. LOUIS	NHL	28	1	5	6	-14	24	1	0	0	49	-	-	-	-	-
2009-10	ST. LOUIS	NHL	59	8	7	15	-17	46	0	0	0	84	-	-	-	-	-
2010-11	ST. LOUIS	NHL	54	8	6	14	1	57	0	0	1	86	-	-	-	-	-
	TAMPA BAY	NHL	22	1	1	2	5	24	0	0	0	24	18	1	6	7	14
2011-12	TAMPA BAY	NHL	82	1	20	21	-5	49	0	0	0	83	-	-	-	-	-
2012-13	TAMPA BAY	NHL	48	4	8	12	3	30	1	0	1	56	-	-	-	-	-
TAMPA BAY TOTALS			152	6	29	35	3	103	1	0	1	163	18	1	6	7	14
NHL TOTALS			888	70	173	243	-104	697	19	0	10	1289	30	3	14	17	22

2012-2013 SEASON

Played in all 48 games with the Lightning, recording 4 goals and 12 points to go along with 30 penalty minutes...Was 1 of 2 defensemen on the Bolts to record a game-winning goal...Ranked 1st on the team for blocked shots with 94 and was 2nd for hits with 88...Recorded an assist and tied his career-high with a plus-4 rating on 4/4 at CAR...Fired a season-high 5 shots on goal on 4/2 vs. FLA...Scored 2 goals in a game for the 2nd time in his career (3/7/04 at CHI) in the Lightning season opener on 1/19 vs. WSH.

CAREER

2011-12 SEASON: Played in 82 games with the Lightning, posting 1 goal and 21 points to go along with 49 penalty minutes...Ranked tied for 1st among Lightning defensemen with 20 assists...Ranked 3rd on team defense in points...1 of 3 Lightning players to appear in all 82 games (Stankos/Clark)...2nd time in his career skating in all 82 regular season games (St. Louis - 2006-07)...Led the Lightning with 23:16 time on ice and hits with 197...Ranked 2nd on the team with 176 blocked shots...Played in his 100th game with the Bolts on 3/31 vs. WPG...Appeared in his 800th career NHL game on 1/12 vs. CAR...**2010-11:** Appeared in 76 games, splitting time between the Blues and the Lightning...Began the season with STL, recording 8 goals and 14 points in 54 games...Set an individual single-game career-high with 17 penalty minutes on 10/11 vs. ANA...Scored his 1st goal and point of the season on 11/19 and went on to record a 2-game goal streak with his 2nd tally of the season the very next night on 11/20 vs. NJD...His 85 hits ranked 4th on the Blues...Traded to the Lightning on 2/18...At the time of his trade, he led all Blues defensemen with 8 goals...Played his 1st game as a member of the Lightning on 2/19 vs. FLA...Finished 22 games for the Bolts, recording a goal and an assist...Scored his 1st goal as a member of the Lightning on 3/3 at BOS against Tim Thomas...Led the Lightning in average ice time per game with 21:34...Finished the season with 9 goals, which marked a NHL career-best...Finished the season ranked 2nd on the Bolts with a plus-5 rating...Recorded a plus-6 rating overall in 2010-11, which was the 2nd-highest mark of his career...Appeared in his 1st postseason since the 2003 Stanley Cup playoffs with EDM...Recorded NHL playoff career-highs with 6 assists and 7 points...Tied a NHL postseason career-high for goals with 1...Also appeared in a NHL career-high 18 playoff games...Scored the 1st Lightning playoff goal of the 2011 postseason and the 1st since 2007 with a tally in Game 2 of the ECF at PIT...Had 1g-4a-5p in the ECF, including setting a single-game career-high in the postseason with 3 points in Game 2...Led team defensemen with 7 points and tied for the team lead among defensemen with 6 assists...Ranked 1st on the Lightning in average ice time per game with 25:36...Ranked 3rd among all postseason skaters with 51 blocked shots and was 15th among all playoff skaters with 43 hits...**2009-10:** Tied a career high and ranked 2nd among Blues defensemen with 8 goals as well and finished 2nd in shots with 84...Tied for 2nd on the team with 21:26 of ice time per game and 29.1 shifts per game...Blocked 3 or more shots in a game 16 times and blocked at least 1 in 42 of his 59 games played...Logged over 22 minutes of ice time in 20 of 59 games...Launched 3 or more shots on goal in 10 games and at least 1 in 46 of 59 overall...**2008-09:** Led the Blues with an average ice time of 25:07...Posted at least 1 blocked shot in 25 of 28 games...Skated in his 600th career NHL game on 10/18 vs. CHI...Scored his 1st goal of the season on 10/16 vs. DAL...Missed the majority of the season due to an upper body injury...**2007-08:** Was named the 19th captain in Blues history on 2/8...Ranked 1st on the team averaging 24:37 of ice-time per game...Was tied for 4th on the team with 31 penalty minutes...Posted a career-high 4 points (0g-4a-4p) on 2/17 vs. CBJ...**2006-07:** Tied a career-high with 29 points (6g-23a-29p) while setting a career-high with 23 assists...Was 1 of 4 Blues to play in 82 games...Ranked 1st on the team, averaging 24:31 minutes per game...Ranked 1st on the team with 166 blocked shots...Set a career-high with



BE THE THUNDER™



69 penalty minutes...Tallied his 100th career NHL assist, while skating in his 500th career NHL game on 3/1 at NYI...Posted a career high 3-point game (1g-2a-3p) on 1/16 at ANA...**2005-06:** Made his Blues debut on 10/5 at DET, notching his 1st goal as a Blue...Appeared in 32 games, collecting 3 points (6g-3a-9p) along with 45 penalty minutes...Underwent season-ending shoulder surgery on 1/26...Collected his 300th career NHL penalty minute on 12/28 at CHI...Tied a career-high with 15 penalty minutes on 11/9 at CBJ...Missed 50 games due to injury...**2004-05:** Did not play...**2003-04:** Tallied 25 points (7g-18a-25p) along with 67 penalty minutes in 77 games with the Oilers...Ranked 14th in the NHL and led Edmonton with an average of 24.39 minutes of ice time...Was tied for 4th on Edmonton with 10 power-play points (3g-7a-10p)...Registered 6 multiple-point games, all 2-point games...Posted a 3-game scoring streak from 3/12 to 3/16, notching 4 assists...Scored the overtime game-winner on 2/21 vs. VAN...Recorded his 100th career NHL point on 1/29 vs. CHI...Registered his 200th career NHL penalty minute on 10/16 vs. BUF...Played in his 400th career NHL game on 3/26 vs. LAK...**2002-03:** Ranked 1st among Oilers defensemen and was 10th on the team with 29 points (9-21-29)...Posted career-highs in all offensive categories...Appeared in his 1st career NHL All-Star Game for the Western Conference on 2/2 at FLA...**2001-02:** Notched 25 points (7-18-25) in 81 games for the Oilers...Ranked 2nd on EDM, averaging 23:55 minutes of ice time...Ranked 2nd on the team in hits, finished 3rd on the team in blocked shots and was 5th on the team in shots on goal...**2000-01:** Tallied 21 points (7-14-21) along with 53 penalty minutes in 77 games played...Was tied for 1st on the Oilers, posting a plus-15 rating...Ranked 2nd on the team with 162 hits and was 5th with 91 blocked shots...**1999-2000:** Split the season with NYI and the Lowell Lock Monsters of the AHL...Registered a pair of assists in 26 games with the Islanders...Notched 4 points (2-2-4) in 25 matches with Lowell...**1998-99:** Made his NHL debut with NYI on 10/10 vs. PIT...Tallied 11 points (5-6-11) along with 32 penalty minutes, skating in 63 games...Averaged 15:30 minutes of ice time per game.

TRANSACTIONS

Signed by Tampa Bay to a four-year contract on June 24, 2011...Acquired by Tampa Bay from St. Louis in exchange for Brock Beukeboom and a third-round selection at the 2011 NHL Entry Draft on February 18, 2011...Acquired by St. Louis with Jeff Woywitka and Doug Lynch from Edmonton in exchange for Chris Pronger on August 3, 2005...Acquired by Edmonton with Josh Green and a second-round selection at the 2000 NHL Entry Draft from the NY Islanders in exchange for Roman Hamrlik on June 24, 2000...Originally selected by the NY Islanders in the first round, fifth overall, at the 1997 NHL Entry Draft.

NHL AND LIGHTNING FIRSTS

GAME:	GOAL:	ASSIST:
NHL 10/10/98 vs. PIT	NHL 11/5/98 vs. CAR (Kidd)	NHL 11/21/98 at NSH
Lightning 2/19/11 vs. FLA	Lightning 3/3/11 at BOS (Thomas)	Lightning 4/2/11 at MIN

CAREER HIGHLIGHTS

GOALS:

Game:	2 (2x, last - 1/29/13 vs. WSH)
Season:	9 (2010-11)
Multi-Goal Games:	2
In 2012-13:	1
Hat Tricks:	None
Streak:	2 (5x, last - 1/22-1/24/11; 2g)
In 2012-13:	None

ASSISTS:

Game:	4 (2/17/08 vs. CBJ)
Season:	23 (2006-07)
Streak:	3 (5x, last - 3/6-3/10/07; 3a)
In 2012-13:	2 (3/23-3/24/13; 2a)

POINTS:

Game:	4 (2/17/08 vs. CBJ)
Season:	29 (2x, last - 2006-07)
Multi-Point Games:	24
In 2012-13:	2 (last - 2/1/13 vs. WPG)
Streak:	3 (10x, last - 12/15-12/17/11; 1g-2a)
In 2012-13:	2 (3/23-3/24; 2a)

SHOOTOUT STATISTICS:

Career:	0-0 (00.0%)
In 2012-13:	0-0 (00.0%)

MOST PIM IN A GAME:


17 (10/11/10 vs. ANA)

MOST SHOTS IN A GAME:

8 (2/20/07 vs. CBJ)

BREWER VS. THE NHL

	GP	G	A	P	PIM
ANA	38	6	6	12	75
BOS	23	1	2	3	25
BUF	20	2	5	7	4
CGY	36	3	10	13	38
CAR	26	2	3	5	17
CHI	49	6	4	10	39
COL	37	3	12	15	18
CBJ	44	5	12	17	43
DAL	36	4	7	11	22
DET	45	3	6	9	28
EDM	16	3	3	6	10
FLA	29	1	6	7	14
LAK	34	5	5	10	23
MIN	38	1	10	11	26
MTL	25	1	5	6	16
NSH	51	2	9	11	27
NJD	20	1	6	7	16
NYI	17	1	1	2	14
NYR	23	1	4	5	14
OTT	26	2	4	6	18
PHI	23	1	3	4	19
PHX	36	3	7	10	28
PIT	18	1	1	2	16
SJS	36	1	8	9	28
STL	21	1	3	4	18
TBL	10	1	4	5	6
TOR	28	2	4	6	11
VAN	38	3	13	16	36
WSH	23	3	2	5	21
WPG	22	1	8	9	27



MATT CARLE

POSITION Defense

ACQUIRED Signed as a free agent on July 4, 2012

HEIGHT 6-0

BORN September 25, 1984 (Anchorage, Alaska)

WEIGHT 199

SEASON NHL - 10th, Lightning - 3rd

SHOOTS Left

CAREER STATISTICS

SEASON	TEAM	LEAGUE	REGULAR SEASON										PLAYOFFS				
			GP	G	A	P	+/-	PIM	PPG	SHG	GWG	S	GP	G	A	P	PIM
2002-03	RIVER CITY	USHL	59	12	30	42	-	98	-	-	-	-	11	2	2	4	20
2003-04	U. OF DENVER	NCAA	30	5	21	26	-	33	-	-	-	-	-	-	-	-	-
2004-05	U. OF DENVER	NCAA	43	13	31	44	-	68	-	-	-	-	-	-	-	-	-
2005-06	U. OF DENVER	NCAA	39	11	42	53	-	58	-	-	-	-	-	-	-	-	-
	SAN JOSE	NHL	12	3	3	6	-2	14	2	0	1	11	11	0	3	3	4
2006-07	SAN JOSE	NHL	77	11	31	42	9	30	8	0	1	111	11	2	3	5	0
	WORCESTER	AHL	3	0	2	2	-	0	-	-	-	-	-	-	-	-	-
2007-08	SAN JOSE	NHL	62	2	13	15	-8	26	2	0	1	63	11	0	1	1	4
2008-09	TAMPA BAY	NHL	12	1	1	2	1	6	0	0	0	13	-	-	-	-	-
	PHILADELPHIA	NHL	64	4	20	24	2	16	0	0	2	72	6	0	3	3	4
2009-10	PHILADELPHIA	NHL	80	6	29	35	19	16	2	0	1	137	23	1	12	13	6
2010-11	PHILADELPHIA	NHL	82	1	39	40	30	23	0	0	0	117	11	0	4	4	2
2011-12	PHILADELPHIA	NHL	82	4	34	38	4	36	3	0	0	132	11	2	4	6	6
2012-13	TAMPA BAY	NHL	48	5	17	22	1	4	2	0	0	66	-	-	-	-	-
	UNITED STATES	WC	10	0	2	2	-	2	-	-	-	-	-	-	-	-	-
TAMPA BAY TOTALS			60	6	18	24	2	10	2	0	0	79	-	-	-	-	-
NHL TOTALS			519	37	187	224	56	171	19	0	6	722	84	5	30	35	28

2012-2013 SEASON

Played in all 48 games with the Lightning, collecting 5 goals and 22 points to go along with 4 penalty minutes...1 of 5 Lightning players to skate in all 48 games during the season...Ranked 1st among Lightning blueliners for goals, assists (17) and points...Led the Lightning in average time on ice (23:44)...Ranked 2nd on the club for blocked shots with 87...Posted a point in 9 of the final 15 games of the season, registering 2 goals and 9 assists during that stretch...Recorded a career-high 5-game point streak from 3/29 through 4/7 (1 goal, 6 assists)...Skated in a Lightning season-high 30:06 TOI on 3/18 vs. PHI...Represented the USA in the 2013 IIHF World Championships and helped them win the Bronze Medal.

CAREER

2011-12 SEASON: Played in all 82 games for the second consecutive season with the Philadelphia Flyers, posting 4 goals and 38 points to go along with a career-high 36 penalty minutes...Led the Flyers with 23:01 time on ice per game...1 of 3 Flyers to skate in all 82 games...Recorded his 100th assist as a Flyer on 1/22 vs. BOS...Recorded 3 assists and a +2 rating on 12/15 at MTL...Notched a season-high 4-game point streak (12/8-12/15, 1 goal, 6 assists)...Recorded 1st point (assist) of the season on 10/8 at NJO. **2012 PLAYOFFS:** Skated in 11 postseason games, tallying 2 goals and 6 points...Ranked 1st on the Flyers defense in playoff goals, assists (4) and points...**2010-11:** Played in all 82 games for the 1st time in his career with the Flyers, tallying a goal and career-high 39 assists for 40 points...Recorded a career-high and ranked 1st (tie) on Philadelphia with a +30 rating...Led all Flyer defensemen and ranked 3rd on the team in assists...Ranked 3rd on the Flyers in average TOI (21:59)...Ranked tied for 5th in the NHL in plus/minus...Led all NHL defensemen with 37 even strength assists...Played in his 200th game as a Flyer on 2/15 at TBL...Scored lone goal of the season on 12/5 at NYL...Recorded 100th career NHL assist on 10/21 at ANA. **2011 PLAYOFFS:** Appeared in 11 games with the Flyers, collecting 4 assists and 2 penalty minutes. **2009-10:** Played in 80 games with the Flyers, recording 6 goals and 35 points with 16 penalty minutes...Recipient of the Pelle Lindbergh Memorial Trophy as the Flyer who has most improved from the previous season, as voted by his teammates...Ranked 2nd on the Flyers with a +19 rating and average ice time (23:23)...Scored the game-tying goal on 4/11 vs. WVR to force overtime and an eventual shootout in final regular season game, which the Flyers won to clinch a playoff berth...Missed 2 games with a bruised foot...Played in his 300th career NHL game on 3/23 at OTT...Registered 4 assists in the 2nd period on 10/6 vs. WSH to set a Flyers record for most assists in a period by a defenseman, tying the NHL mark (last time occurred - Rob Blake, 2nd period, LAK vs. CBJ on 1/29/98)...Played in his 100th game as a Flyer on 12/23 at TBL...Set a career-high in time on ice (32:03) on 10/10 vs. ANA...Recorded a 4-game point streak (10/3-10/10, 1 goal, 7 assists)...His goal on 10/31 vs. CAR was his 100th NHL point...2010 Playoffs: Appeared in 23 playoff games, tallying a goal and 13 points...1st Flyer to have 4 assists in a playoff game since 2000 (Rechichi)...1st Flyer defenseman and 2nd Flyer player to ever record a +5 rating in a playoff game. **2008-09:** Split the season between the Flyers and Lightning...Began the season with Tampa Bay, recording a goal and 2 points before being traded to Philadelphia on 11/7...Skated in 64 games with the Flyers, notching 4 goals and 24 points with 16 penalty minutes...Established a career-high with 2 game-winning goals...Ranked 2nd on Philadelphia in blocked shots with 142 and 2nd on team defense with 5 goals...Missed 5 games (12/2-12/11) with a lower body injury...Recorded the game-winning goal, his 1st goal as a Flyer, on 11/26 at CAR...2009 Playoffs: Played in 6 playoff games with Philadelphia, registering 3 assists and 4 penalty minutes...Ranked tied for 2nd on the Flyers with 3 assists. **2007-08:** Played in 62 games with the San Jose Sharks, tallying 2 goals and 15 points with 26 penalty minutes...Signed a 4-year contract extension with the Sharks on 11/21...2008 Playoffs: Played in 11 postseason games with San Jose, recording 1 assist and 4 penalty minutes. **2006-07:** Played in 77 games in his 1st full NHL season, registering career-highs in goals (11), points (42) and power play goals (8)...Led all Shark defensemen in goals, assists, points and power play goals...Named to the NHL All-Rookie Team...Notched a season-high 5-game point streak (2/24-3/4, 2 goals, 4 assists)...1st among rookie defensemen and tied for 6th among all NHL rookies in points...Ranked 4th in power play points (26), power play goals (8) and power play assists (16) among all NHL rookies...Set Sharks record for a single season in goals by a rookie defenseman (11) and power play goals by a defenseman...Selected to the Western Conference Team for the YoungStars Game...His 12 points in October were the 3rd most in NHL history by a rookie defenseman (Rob Blake in 1990 with 14 points & Brian Leetch in 1988 with 13 points). **2007 PLAYOFFS:** Made his NHL playoff debut, posting 3 assists in 11 games with the Sharks. **2005-06:** Played in 12 games with San Jose following his collegiate career, collecting 3 goals and 6 points with 14 penalty minutes...Scored a goal in his NHL debut on 3/25 at MIN...Signed NHL contract on 3/19. **COLLEGE CAREER:** Played 3 seasons for the University of Denver Pioneers of the WCHA (2003-06), recording 29 goals and 122 points with 159 penalty minutes in 112 games...Is Denver's 4th-leading scorer among defensemen, tied for 2nd among defensemen in assists and 8th among defensemen in goals...Won the Hobey Baker Award in 2006 (1st Denver player to win award)...Named to the WCHA First All-Star Team, to the NCAA West First All-Star Team and WCHA Player of the Year in 2006. **2005-06:** Played in 39 games with the Pioneers, collecting 11 goals and 53 points with 58 penalty minutes...Ranked tied for 1st on Denver in points and 1st in assists (42)...Led all NCAA players in assists and tied for 5th in points...Led all NCAA



BE THE THUNDER™



defenseman in goals. **2004-05:** Played in 43 games with Denver, collecting a college-high 13 goals and 44 points...Led all Pioneer defensemen in goals, assists and points...Ranked tied for 2nd on Denver in assists...Helped Denver win their 2nd consecutive NCAA Championship and was named to the NCAA All-Tournament team...Led WCHA defensemen in scoring and finished 2nd in the nation in points per game by a defenseman...Named to the WCHA First All-Star Team and NCAA West First All-Star Team. **2003-04:** Played 1st college season for Denver, posting 5 goals and 26 points in 30 games...Ranked 2nd on the Pioneers defense in assists with 21...Ranked tied for 6th among WCHA defensemen in scoring and was tied for 5th among all WCHA freshmen scorers. **INTERNATIONAL:** Skated in 10 games with Team USA at the 2013 IIHF World Championships, recording 2 assists...Won a bronze medal with Team USA...Played in 6 games for Team USA at the IIHF World Championships in 2004 in the Czech Republic, recording a goal and 4 penalty minutes...Won the Bronze Medal with Team USA with a 1-0 shootout win over Slovakia...Became 1st American-born player to capture World Junior and NCAA Championships in the same season...Captured the Gold Medal with Team USA at the World Under 18 Championships in 2002.

TRANSACTIONS

Signed by Tampa Bay as a free agent on July 4, 2012...Acquired by Philadelphia, along with a 2009 third round pick, from Tampa Bay in exchange for Steve Eminger, Steve Downie and a 2009 fourth round pick on November 7, 2008...Acquired by Tampa Bay, along with Ty Wishart, a 2009 first round selection and 2010 fourth round pick from San Jose in exchange for Dan Boyle and Brad Lukowich on July 4, 2008...Signed by San Jose as a free agent on March 19, 2006...Selected by San Jose in the second round, 47th overall, in the 2003 NHL Entry Draft.

NHL AND LIGHTNING FIRSTS

GAME:

NHL 3/25/06 at MIN
Lightning 10/4/08 vs. NYR

GOAL:

NHL 3/25/06 at MIN (Fernandez)
Lightning 11/1/08 vs. OTT (Auld)

ASSIST:

NHL 4/6/06 at LAK
Lightning 10/8/08 vs. CAR

CAREER HIGHLIGHTS

GOALS:

Game: 1 (37x, last - 4/27/13 vs. FLA)
Season: 11 (2006-07)
Multi-Goal Games: None
In 2012-13: None
Hat Tricks: None
Streak: 2 (2x, last - 2/14-2/15/09; 2g)
In 2012-13: None

POINTS:

Game: 4 (10/6/09 vs. WSH)
Season: 42 (2006-07)
Multi-Point Games: 30
In 2012-13: 2
Streak: 5 (3/29-4/7/13; 1g, 6a)
In 2012-13: 5 (3/29-4/7/13; 1g, 6a)

SHOOTOUT STATISTICS:

Career: 0-0 (00.0%)
In 2012-13: 0-0 (00.0%)

MOST PIM IN A GAME:

6 (10/8/09 vs. PIT)

MOST SHOTS IN A GAME:

6 (2x, last - 10/15/11 vs. LAK)

CARLE VS. THE NHL

	GP	G	A	P	PIM
ANA	18	0	7	7	14
BOS	20	0	4	4	2
BUF	21	0	5	5	6
CGY	12	1	5	6	0
CAR	21	2	10	12	8
CHI	11	0	5	5	4
COL	13	0	3	3	2
CBJ	10	1	3	4	2
DAL	20	1	8	9	4
DET	12	0	5	5	2
EDM	9	1	1	2	2
FLA	22	1	7	8	6
LAK	22	1	8	9	10
MIN	12	1	3	4	8
MTL	18	1	9	10	10
NSH	12	2	4	6	2
NJD	27	3	11	14	6
NYI	28	4	7	11	8
NYR	31	2	9	11	13
OTT	19	3	4	7	4
PHI	5	0	0	0	2
PHX	21	4	3	7	12
PIT	27	2	16	18	16
SJS	5	0	3	3	0
STL	11	3	3	6	2
TBL	16	1	5	6	8
TOR	21	1	10	11	4
VAN	13	1	4	5	8
WSH	21	1	14	15	2
WPG	21	0	11	11	4



B.J. CROMBEEN

POSITION Right Wing

HEIGHT 6-2

WEIGHT 211

SHOOTS Right

ACQUIRED In a trade from St. Louis, along with a 2014 fifth-round pick for Tampa Bay's 2013 and 2014 fourth-round picks on July 10, 2012

BORN July 10, 1985 (Denver, Colorado)

SEASON NHL - 7th, Lightning - 2nd

CAREER STATISTICS

			REGULAR SEASON											PLAYOFFS					
SEASON	TEAM	LEAGUE	GP	G	A	P	+/-	PIM	PPG	SHG	GWG	S		GP	G	A	P	PIM	
2001-02	BARRIE	OHL	60	12	13	25	-	118	-	-	-	-		20	1	1	2	31	
2002-03	BARRIE	OHL	63	22	24	46	-	133	-	-	-	-		6	1	0	1	8	
	CANADA	WJC-18	7	1	4	5	-	4	-	-	-	-		-	-	-	-	-	
2003-04	BARRIE	OHL	62	21	29	50	-	154	-	-	-	-		12	5	7	12	35	
2004-05	BARRIE	OHL	63	31	18	49	-	111	-	-	-	-		6	2	4	6	35	
2005-06	IOWA	AHL	52	5	7	12	-	97	-	-	-	-		5	1	0	1	9	
	IDAHO	ECHL	8	5	3	8	-	5	-	-	-	-		-	-	-	-	-	
2006-07	ASSAT	SM-LIIGA	55	13	9	22	-	152	-	-	-	-		-	-	-	-	-	
	IDAHO	ECHL	13	7	4	11	-	43	-	-	-	-		22	5	5	10	45	
2007-08	IOWA	AHL	65	14	14	28	-	158	-	-	-	-		-	-	-	-	-	
	DALLAS	NHL	8	0	2	2	1	39	0	0	0	9		5	0	0	0	0	
2008-09	DALLAS	NHL	15	1	4	5	-1	26	0	0	0	12		-	-	-	-	-	
	ST. LOUIS	NHL	66	11	6	17	-8	122	0	1	3	112		4	0	0	0	12	
2009-10	ST. LOUIS	NHL	79	7	8	15	-5	168	0	1	1	120		-	-	-	-	-	
2010-11	ST. LOUIS	NHL	80	7	7	14	-18	154	0	1	0	113		-	-	-	-	-	
2011-12	ST. LOUIS	NHL	40	1	2	3	-2	71	0	0	0	50		7	1	0	1	31	
2012-13	TAMPA BAY	NHL	44	1	7	8	4	112	0	0	0	50		-	-	-	-	-	
	ORLANDO	ECHL	2	0	0	0	-	2	-	-	-	-		-	-	-	-	-	
TAMPA BAY TOTALS			44	1	7	8	4	112	0	0	0	50		-	-	-	-	-	
NHL TOTALS			332	28	36	64	-29	692	0	3	4	466		16	1	0	1	43	

2012-2013 SEASON

Played in 44 games in his 1st season with the Lightning, recording a goal and 8 points to go along with a +4 rating and 112 penalty minutes...Led the NHL with 14 major penalties and ranked 6th for penalty minutes...Signed a 2-year contract extension with the Lightning on 4/1...Recorded a career-high and Lightning season-high 22 penalty minutes on 3/23 at OTT...Scored his 1st goal as a member of the Lightning on 3/5 at NJD...Recorded his 1st Bolt point (assist) on 1/21 at NYI. Made Lightning debut on 1/19 vs. WSH...

CAREER

2011-12 SEASON: Played in 40 games with the St. Louis Blues, posting a goal and 3 points to go along with 71 penalty minutes...Missed the season's first 35 games due to injury...Scored 1st goal of the season on 1/21 vs. BUF...**2012 Playoffs:** Skated in career-high, 7 postseason games, registering a goal and 31 penalty minutes...Scored 1st career playoff goal on 4/19 at SJS...Recorded a career-playoff best 15 penalty minutes on 4/30 vs. LAK...**2010-11:** Played in a career-high 80 games with the Blues, collecting 7 goals and 14 points to go along with 154 penalty minutes...Ranked 1st on the Blues and 14th in the NHL in penalty minutes...Ranked tied for 8th in the NHL with 17 fighting majors...Served his 500th career penalty minute on 4/5 vs. COL...Played in his 200th game on 12/20 vs. VAN...Tallied a career-high 6 shots on goal on 3/16 at ANA...Recorded a career-high 2 assists on 12/16 vs. LAK...**2009-10:** Skated in 79 games with St. Louis, recording 7 goals and 15 points to go along with 168 penalty minutes...Ranked 2nd on the Blues and 8th in the NHL in penalty minutes...Ranked 2nd on the team and 12th in the league with 18 fighting majors...Tied a career-high with 19 penalty minutes on 10/24 vs. DAL...Appeared in his 100th career NHL game on 10/29 vs. PHX...Tallied goals in back-to-back games on 1/9 and 1/12...**2008-09:** Skated in 81 games with the Dallas Stars and Blues, collecting a career-high 12 goals and 22 points to go along with 148 penalty minutes...Ranked 2nd on the Blues and 2nd among NHL rookies with 148 penalty minutes...Posted a career-high 19 penalty minutes on 1/13 at COL...Recorded a career-high 3-game point streak (12/6-12/10, 5 goals, 1 assist)...Netted his 1st career hat trick on 12/8 vs. NSH becoming the 1st Blues rookie to record a hat trick since Vitali Prokhorov completed the task on 10/31/92 vs. PHI...Registered a career-high 4-point game (3 goals, 1 assist) on 12/8 vs. NSH...Made his Blues debut on 11/21 vs. ANA...Acquired by St. Louis off waivers from Dallas on 11/18...Played in 15 games with the Stars, tallying a goal and 5 points with 26 penalty minutes...Scored his 1st career NHL goal on 10/25 vs. WSH...**2009 PLAYOFFS:** Appeared in 4 playoff games, recording 12 penalty minutes...**2007-08:** Spent most of the season playing for the Iowa Stars (AHL), playing in 65 games and collecting 14 goals and 28 points with 158 penalty minutes...Was named Iowa's "Most Improved Player"...Ranked 1st on Iowa in penalty minutes...Skated in 8 games with the Dallas Stars, recording 2 assists and 39 penalty minutes...Made his NHL debut on 1/19 vs. CBJ...Posted his 1st career NHL point (assist) on 3/29 at LAK...**2008 PLAYOFFS:** Skated in 5 playoff games with Dallas, making his NHL postseason debut on 4/10 at ANA...**2006-07:** Split the season between Assat Pori of the Finnish Elite League and Idaho of the ECHL...Ranked 2nd on Assat Pori in penalty minutes (152) and 3rd in goals (13)...Returned to North America in the Spring to join the Idaho Steelheads...Played in 13 games with the Steelheads, collecting 7 goals and 11 points with 43 penalty minutes...Was a member of the 2007 Kelly Cup Champion Steelheads, posting 5 goals and 10 points in 22 playoff games...**2005-06:** Split time between the Iowa (AHL) and Idaho (ECHL)...Skated in 52 games with the Stars, posting 5 goals and 12 points to go along with 97 penalty minutes...Ranked 4th on Iowa in penalty minutes...Played in 8 games with Idaho, recording



BE THE THUNDER™



5 goals and 8 points with 5 penalty minutes...**JUNIOR CAREER:** Skated in 248 career Ontario Hockey League games with the Barrie Colts, amassing 86 goals and 170 points to go along with 516 penalty minutes...**2004-05:** Skated in 63 games with the Colts, collecting a career-high 31 goals and 49 points with 111 penalty minutes...Ranked 2nd on Barrie in goals and penalty minutes...Named captain at the beginning of the season...Skated in 6 postseason games, registering 2 goals and 6 points with 35 penalty minutes...Named to the OHL All-Star Team that played against the Russian Selects...**2003-04:** Played in 62 games with Barrie, collecting 21 goals and a career-high 50 points to go along with 154 penalty minutes...Led the Colts in penalty minutes and ranked 3rd in goals...Played in 12 playoff games, registering 5 goals and 12 points with 35 penalty minutes...Named to the OHL All-Star Team that played against the Russian Selects...Played for the Eastern Conference in the 2003-04 OHL All-Star Game...**2002-03:** Appeared in 63 games with Barrie, notching 22 goals and 46 points to go with 133 penalty minutes...Skated in 6 playoff games, recording a goal and 8 penalty minutes...**2001-02:** Played in 60 games with the Colts, collecting 12 goals and 25 points with 118 penalty minutes...Skated in 20 games, recording a goal and 2 points and 31 penalty minutes...**INTERNATIONAL CAREER:** Played in 7 games for Team Canada at the IIHF World Junior Championships Under-18 tournament, posting a goal and 5 points...Won a Gold Medal with Team Canada.

TRANSACTIONS

Signed a two-year contract extension with the Lightning on April 1, 2013...Acquired from the St. Louis Blues along with a 2014 fifth-round draft pick in exchange for Tampa Bay's 2013 and 2014 fourth-round selections on July 10, 2012...Claimed off waivers by St. Louis on November 18, 2008...Drafted by the Dallas Stars in the 2nd round, 54th overall, in the 2003 NHL Entry Draft.

NHL AND LIGHTNING FIRSTS

GAME:

NHL 1/19/08 vs. CBJ
Lightning 1/19/13 vs. WSH

GOAL:

NHL 10/25/08 vs. WSH (Theodore)
Lightning 3/5/13 at NJD (Empty Net)

ASSIST:

NHL 3/29/08 at LAK
Lightning 1/21/13 at NYI

CAREER HIGHLIGHTS

GOALS:

Game: 3 (12/8/08 vs. NSH)
Season: 12 (2008-09)
Multi-Goal Games: 2
In 2012-13: None
Hat Tricks: None
Streak: 3 (12/6-12/10/08; 5g)
In 2012-13: None

POINTS:

Game: 4 (12/8/08 vs. NSH; 3g-1a-0p)
Season: 22 (2008-09)
Multi-Point Games: 6
In 2012-13: None
Streak: (12/6-12/10/08; 5g-1a-6p)
In 2012-13: None

SHOOTOUT STATISTICS:

Career: 0-0 (00.0%)
In 2012-13: 0-0 (00.0%)

MOST PIM IN A GAME:

22 (3/23/13 at OTT)

MOST SHOTS IN A GAME:

6 (2x, last - 4/18/13 at MTL)

CROMBEEN VS. THE NHL

	GP	G	A	P	PIM
ANA	16	3	0	3	40
BOS	9	0	1	1	26
BUF	5	1	0	1	9
CGY	0	0	1	1	38
CAR	9	0	2	2	12
CHI	18	0	1	1	61
COL	15	0	1	1	59
CBJ	22	4	3	7	64
DAL	13	1	0	1	37
DET	20	2	3	5	7
EDM	15	0	3	3	30
FLA	8	0	0	0	12
LAK	13	3	5	8	17
MIN	15	0	1	1	12
MTL	6	0	1	1	18
NSH	22	3	3	6	14
NJD	6	1	0	1	5
NYI	8	0	2	2	10
NYR	9	1	1	2	16
OTT	7	0	1	1	36
PHI	6	0	0	0	15
PHX	14	3	1	4	22
PIT	6	0	0	0	12
SJS	15	2	0	2	48
STL	0	0	0	0	0
TBL	4	0	0	0	2
TOR	5	1	2	3	10
VAN	14	1	0	1	34
WSH	9	2	2	4	12
WPG	9	0	1	2	14



VALTTERI FILPPULA

POSITION	Center	ACQUIRED	Signed as a free agent on July 5, 2013
HEIGHT	6-1	BORN	March 20, 1984 (Vantaa, Finland)
WEIGHT	193	SEASON	NHL - 9th, Lightning - 1st
SHOOTS	Left		

CAREER STATISTICS

SEASON	TEAM	LEAGUE	REGULAR SEASON											PLAYOFFS					
			GP	G	A	P	+/-	PIM	PPG	SHG	GWG	S		GP	G	A	P	PIM	
2003-04	JOKERIT	FINLAND	49	5	13	18	-	6	-	-	-	-		-	-	-	-	-	
	FINLAND	WJC	7	4	5	9	-	2	-	-	-	-		-	-	-	-	-	
2004-05	JOKERIT	FINLAND	55	10	20	30	-	20	-	-	-	-		12	5	6	11	2	
2005-06	GRAND RAPIDS	AHL	74	20	50	70	-	30	-	-	-	-		16	7	9	16	4	
	DETROIT	NHL	4	0	1	1	1	2	0	0	0	1		-	-	-	-	-	
2006-07	DETROIT	NHL	73	10	7	17	8	20	0	0	1	76		18	3	2	5	2	
	GRAND RAPIDS	AHL	3	2	2	4	-	2	-	-	-	-		-	-	-	-	-	
2007-08	DETROIT	NHL	78	19	17	36	16	28	3	0	3	122		22	5	6	11	2	
2008-09	DETROIT	NHL	80	12	28	40	9	42	1	0	1	129		23	3	13	16	8	
2009-10	DETROIT	NHL	55	11	24	35	-4	24	1	1	1	114		12	4	5	9	6	
	FINLAND	OLYMP	6	3	0	3	-	0	-	-	-	-		-	-	-	-	-	
2010-11	DETROIT	NHL	71	16	23	39	-1	22	4	0	5	115		11	2	6	8	6	
2011-12	DETROIT	NHL	81	23	43	66	18	14	3	1	1	144		5	0	2	2	2	
	FINLAND	WC	10	4	6	10	-	6	-	-	-	-		-	-	-	-	-	
2012-13	JOKERIT	FINLAND	16	6	9	15	-	6	-	-	-	-		-	-	-	-	-	
	DETROIT	NHL	41	9	8	17	-4	6	3	0	0	78		14	2	4	6	4	
NHL TOTALS			483	100	151	251	43	158	15	2	12	779		105	19	38	57	30	

2012-2013 SEASON

Skated in 41 games with Detroit, collecting 9 goals and 17 points to go along with 6 penalty minutes...3 of his 9 goals on the season were scored while on the power play...Registered 2 goals over the final 4 games of the regular season...Recorded his 100th career NHL goal on 4/25 vs. NSH...Notched his 250th career NHL point on 4/22 vs. PHX...Recorded a season-high 4-game point streak from 2/24 - 3/16 (2 goals, 2 assists)...Tied a career high with 2 goals on 1/29 vs. DAL...Tied his career high with 3 assists on 1/25 vs. MIN...Appeared in 16 games with Jokerit during the NHL lockout, posting 6 goals and 15 points to go along with 6 penalty minutes...**2013 PLAYOFFS:** Skated in 14 playoff games with the Red Wings, registering 2 goals and 6 points...Netted the game-winning goal in Game 7 on 5/12 vs. ANA.

CAREER

2011-12 SEASON: Skated in a career-high 81 games for Detroit...Set new career-highs in goals (23), assists (43) and points (66)...His 66 points ranked 3rd on the team...Finished with a career-best +18 rating...Skated in his 400th career NHL game on 1/7 at TOR...Collected his 200th career NHL point (assist) on 1/3 at DAL...Registered a career-high 4 points (1 goal, 3 assists) on 1/21 vs. CBJ...Fired a career-high 144 shots on goal during the season...Averaged 18.15 TOI in the regular season...Won 51.7% of his face-offs taken...Scored 1 of Detroit's 2 shorthanded goals during the season...**2012 PLAYOFFS:** Appeared in all 5 of the Red Wings' postseason games...Finished with 2 points (2 assists) in the playoffs...Averaged 19:20 TOI during the postseason...**2010-11:** Appeared in 71 games for Detroit...Missed 2 games on 1/7 and 1/8 with a groin injury and 8 games from 2/9 through 2/24 with a lower body injury...Registered 39 points with 22 penalty minutes...Notched career-highs with 4 power play goals and 5 game-winning goals...Played in his 300th career game on 11/3 at CGY...Collected his 100th career assist on 4/10 at CHI...Averaged 16:43 of TOI in the regular season...Won 51.5% of his 928 face-offs taken...**2011 PLAYOFFS:** Appeared in all 11 postseason games for Detroit...Tied for 2nd on the team in postseason scoring with 8 points (2 goals, 6 assists)...Registered 6 penalty minutes and a +5 rating...Scored 2 postseason game-winning goals...Averaged 17:47 of TOI...**2009-10:** Finished the season with 11 goals and 35 points in 55 games with the Red Wings...Missed 26 games from 10/31-12/23 due to a broken wrist...Averaged 18:14 TOI during the regular season...Won 51.7% of his face-offs taken...Notched his 100th career NHL point when he assisted on Darren Helm's goal on 10/29 vs. EDM...Tied a career high when he recorded 3 points on 3/24 vs. STL...Fired a career-high 7 shots on goal on 2/3 at ANA...**2010 PLAYOFFS:** Skated in all 12 Red Wing postseason games, notching 4 goals and 9 points...Averaged 18:34 TOI and recorded 2 playoff power-play goals...**2008-09:** Appeared in 80 games with Detroit, recording 12 goals and 40 points...Played in his 200th NHL game on 1/17 at SJS...Averaged 16:06 TOI...Recorded 6 multi-point games...**2009 PLAYOFFS:** Appeared in all 23 postseason contests, recording 3 goals and 16 points...Tied for 3rd on the Red Wings in playoff scoring for points...**2007-08:** Skated in 78 games for Detroit, registering 19 goals and 36 points...Became the 1st Red Wing to attempt, and score on, 2 penalty shots in the same season since Steve Yzerman in 1992...**2008 PLAYOFFS:** Skated in 22 playoff games with the Red Wings, notching 5 goals and 11 points...Won his 1st Stanley Cup...**2006-07:** Appeared in 73 games with Detroit, tallying 10 goals and 17 points...Led all Detroit rookies in TOI per game, averaging 11:15 TOI...Scored his 1st NHL goal on 10/28 at STL...Tallied his 1st goal at Joe Louis Arena on 12/31 vs. LAK...**2007 PLAYOFFS:** Skated in all 18 Red Wing playoff games, recording 3 goals and 5 points...His 3 goals and 2 assists led all Red Wing rookies...**2005-06:** Played in 4 games with Detroit, registering 1 assist...Made his NHL debut on 12/15 at FLA...Recorded 1st NHL point (assist) on 12/15 at FLA...Skated in 74 games with Grand Rapids (AHL), recording 20 goals and 71 points...Ranked 5th in scoring on the Griffins for points...Led the Griffins with 7 goals in 16 playoff games...Represented Grand Rapids at the AHL All-Star Classic...**INTERNATIONAL CAREER:** Skated in 10 games for Finland at the 2012 IIHF World Championships, posting 4 goals and



BE THE THUNDER™



10 points...Was named a Top 3 player on Team Finland...Represented Finland at the 2010 Winter Olympics in Vancouver, skating in 6 games and recording 3 goals...Won the Bronze Medal...Skated in 7 games for Finland at the 2004 World Junior Championships, recording 4 goals and 9 points...Captured the Bronze Medal and was named to the World Junior Championship All-Star Team...Skated for Finland at the 2003 World Junior Championships, notching an assist...Won the Bronze Medal with Team Finland at the tournament...Played for Team Finland at the 2002 World Junior Under-18 Championships, registering 4 goals and 10 points...Was the captain of Team Finland at the tournament.

TRANSACTIONS

Signed as a free agent by the Lightning on July 5, 2013...Signed a five-year contract extension with the Red Wings on July 30, 2008...Drafted by Detroit in the third round, 95th overall, at the 2002 NHL Entry Draft.

NHL AND LIGHTNING FIRSTS

GAME:

NHL 12/15/05 at FLA

GOAL:

NHL 10/28/06 at STL (Legace)

ASSIST:

NHL 12/15/05 at FLA

CAREER HIGHLIGHTS

GOALS:

Game: 2 (8 times; last - 1/29/13 at DAL)
 Season: 23 (2011-12)
 Multi-Goal Games: 8
 In 2012-13: 1
 Hat Tricks: None
 Streak: 3 (3 times; last - 2/25-3/2/12; 4g)
 In 2012-13: 2 (3/13-3/15/13, 2g)

ASSISTS:

Game: 3 (3 times; last - 1/25/13 vs. MIN)
 Season: 43 (2011-12)
 Streak: 3 (4 times; last - 2/25-3/2/12; 3a)
 In 2012-13: None

POINTS:

Game: 4 (1/21/11 vs. CLB; 1g-3a-4p)
 Season: 66 (2011-12)
 Multi-Point Games: 48
 In 2012-13: 2
 Streak: 6 (12/26-10-1/4/11; 2g-5a-7p)
 In 2012-13: 4 (2/24-3/16/13, 2g, 2a)

SHOOTOUT STATISTICS:

Career: 2-10 (20.0%)
 In 2012-13: 0-1 (00.0%)

MOST PIM IN A GAME:

4 (7x, last - 11/28/10 at DET)

MOST SHOTS IN A GAME:

7 (2/3/10 at ANA)

FILPPULA VS. THE NHL

	GP	G	A	P	PIM
ANA	24	3	5	8	10
BOS	4	1	0	1	0
BUF	8	3	2	5	8
CGY	23	5	4	9	6
CAR	5	1	5	6	4
CHI	39	8	8	16	10
COL	26	8	8	16	12
CBJ	40	7	12	19	22
DAL	24	4	13	17	6
DET	0	0	0	0	0
EDM	25	9	9	18	10
FLA	4	1	2	3	6
LAK	25	6	8	14	8
MIN	26	3	12	15	8
MTL	5	0	0	0	0
NSH	40	7	13	20	10
NJD	5	1	1	2	2
NYI	5	1	0	1	2
NYR	4	0	3	3	0
OTT	5	1	1	2	0
PHI	5	1	2	3	0
PHX	25	6	6	12	6
PIT	7	2	3	5	4
SJS	23	4	8	12	12
STL	41	12	9	21	6
TBL	4	0	1	1	0
TOR	5	0	0	0	0
VAN	24	4	10	14	6
WSH	7	1	5	6	0
WPG	5	1	1	2	0



VICTOR HEDMAN

POSITION Defense

HEIGHT 6-6

WEIGHT 232

SHOOTS Left

ACQUIRED Selected by the Lightning in the first round, second overall, at the 2009 NHL Entry Draft

BORN December 18, 1990 (Örnskoldsvik, Sweden)

SEASON NHL - 5th, Lightning - 5th

CAREER STATISTICS

			REGULAR SEASON										PLAYOFFS				
SEASON	TEAM	LEAGUE	GP	G	A	P	+/-	PIM	PPG	SHG	GWG	S	GP	G	A	P	PIM
2005-06	MODO	SWEDEN JR.	10	0	1	1	-	8	-	-	-	-	-	-	-	-	-
2006-07	MODO	SWEDEN JR.	34	13	12	25	-	30	-	-	-	-	5	1	1	2	44
2007-08	SWEDEN	WJC U-18	6	1	2	3	-	10	-	-	-	-	-	-	-	-	-
	MODO	SWEDEN	39	2	2	4	-	44	-	-	-	-	5	1	0	1	4
	MODO	SWEDEN JR.	6	2	1	3	-	26	-	-	-	-	3	2	0	2	4
2008-09	SWEDEN	WJC-A	6	0	1	1	-	4	-	-	-	-	-	-	-	-	-
	MODO	SWEDEN	43	7	14	21	-	52	-	-	-	-	-	-	-	-	-
	MODO	SWEDEN JR.	2	0	2	2	-	10	-	-	-	-	-	-	-	-	-
2009-10	SWEDEN	WJC-A	6	0	2	2	-	6	-	-	-	-	-	-	-	-	-
	TAMPA BAY	NHL	74	4	16	20	-3	79	0	0	0	90	-	-	-	-	-
2010-11	SWEDEN	WC-A	9	1	1	2	-	6	-	-	-	-	-	-	-	-	-
	TAMPA BAY	NHL	79	3	23	26	3	70	0	0	0	101	18	0	6	6	8
2011-12	TAMPA BAY	NHL	61	5	18	23	-9	65	0	0	0	82	-	-	-	-	-
2012-13	SWEDEN	WC	8	0	1	1	-	14	-	-	-	-	-	-	-	-	-
	TAMPA BAY	NHL	44	4	16	20	1	31	0	0	0	76	-	-	-	-	-
NHL TOTALS			258	16	73	89	-8	245	0	0	0	349	18	0	6	6	8

2012-2013 SEASON

Played in 44 games with the Lightning last season, collecting 4 goals and 20 points to go along with 31 penalty minutes...Ranked 2nd on the Lightning defense for assists and points and tied for second for goals...Ranked 2nd on the club for average time on ice (22:39)...All 4 goals during the season were scored at home...Missed 4 games with a lower body injury from 4/6-4/11...Scored a career-high 2 goals on 2/12 vs. MTL...Registered a season-high 4 game point streak from 1/25 - 2/1, notching 2 goals and 3 assists during that stretch.

CAREER

2011-12 SEASON: Played in 61 games with the Lightning, collecting 5 goals and 23 assists to go along with 65 penalty minutes...Set a career high for goals and average time on ice (23:05)...Ranked 1st on the Lightning blue-line in penalty minutes and 2nd in goals and points...Finished 2nd on the Bolts in TOI and 3rd in blocked shots with 127...Recorded a career-high 5-game point streak from 3/27 - 4/4, tallying a goal and 5 assists during that span...Played in his 200th career NHL game on 3/8 at WSH...Tied his career-high with 3 assists on 2/16 vs. SJS...Named to 2012 Sweden Men's National Team for the World Championships held in Finland and Sweden...**2010-11:** Led all Bolts defensemen with 23 assists and was 2nd among team defensemen with 26 points...Was 4th on the team with a plus-3 rating...Ranked 4th on the team with 70 penalty minutes...Was 2nd on the team in ice time with 21:00 and 6th on the team with 85 blocked shots...Ranked 2nd on the team with 48 takeaways...Scored the game-winning goal in the shootout with his 1st career shootout goal on 12/15 vs. ATL...Had 2 career-high 4-game assist streaks from 10/18 - 10/24 and again from 1/12 - 1/18...Also recorded 2 career-high 4-game point streaks on the year...**2011 PLAYOFFS:** Appeared in his 1st NHL postseason...Had 0g-1a-1p in the ECQF, including his 1st career NHL postseason point in Game 2...Ranked 2nd on the team in the playoffs for average ice time with 22:16...Ranked 4th among all postseason skaters with 48 blocked shots...Tied for the team lead among defensemen with 6 assists and was 2nd in points among team defensemen with 6...**2009-10:** Appeared in 74 games his 1st NHL season after being selected with the 2nd overall pick in the 2009 NHL Entry Draft...Ranked 4th among all NHL rookies and 4th on the Lightning in ice time with 20:50...Finished the season in 2nd place among the league's 1st-year players with 97 blocked shots...Was 3rd among NHL rookies with 79 penalty minutes...Finished 2nd among Tampa Bay defensemen with 20 points and 16 assists...Tallied 3 assists in his 1st 3 NHL career games...Set a career-high with 3 points in a game (0g-3a-3p) on 2/11 at BOS...Scored his 1st career NHL goal on 12/5 vs. NYI...Held his only point streak of the season at 2 games, a career-high, from 11/27 - 11/28, tallying 2 assists...Recorded his 1st NHL point in his 1st NHL game on 10/3 at ATL...Registered a career-best 5 shots in a game on 4 separate occasions...Signed his 1st NHL contract on 7/9/09...Rated as the top European player and 1 of the top 3 players overall available in the 2009 NHL Entry Draft...**2008-09:** Played in 43 games with Modo of the Swedish Elite League, recording 7 goals and 21 points with 52 PIM...Named Rookie of the Year in the SEL at the age of 18...Led the team in plus/minus with a plus-21 and ranked 2nd among Modo defensemen in goals, assists and points...Also played in 2 games with Modo's U-20 team, recording 2 assists...Played 5 playoff games with Modo Jr., recording 1 assist...**2007-08:** Played in 39 games with Modo, recording 2 goals and 4 points in his professional debut...Played in 5 playoff



BE THE THUNDER™



games, recording a goal...Played in 6 games with Modo U-20, recording 2 goals and 3 points, also played in 3 postseason games...**2006-07:** Played the majority of the season with Modo U-20, recording 13 goals and 25 points in 34 games...Also played in 8 games with Modo's U-18 team, recording 5 goals and 9 points...**2005-06:** Split the season between Modo's U-20 and U-18 teams...**INTERNATIONAL CAREER:** Skated in 8 games for Sweden at the 2012 IIHF World Championships, collecting an assist and 14 penalty minutes...Suited up for Team Sweden at the IIHF 2010 World Championships, appearing in 9 games while recording a goal and an assist...Ranked 4th on the team with a plus-5 rating...Was 3rd on the team in average ice time per game with 18:44...Represented Sweden at the 2009 World Juniors, recording 2 assists in 6 games...Helped his team to the Gold Medal Game, but fell to Team Canada...At the 2008 World Juniors he was named to the tournament All-Star Team after recording an assist and a +5 rating in 6 games as Sweden won the Silver Medal...Appeared in 4 games at the World Junior U-18 Championships, recording a goal and 4 points in 4 games...Participated in the 2007 World U-18 Championships, recording a goal and 3 points in 6 games.

TRANSACTIONS

Selected by Tampa Bay in the first round, second overall, at the 2009 NHL Entry Draft.

NHL AND LIGHTNING FIRSTS

GAME:

10/3/09 at ATL

GOAL:

12/5/09 vs. NYI (Roloson)

ASSIST:

10/3/09 at ATL

CAREER HIGHLIGHTS

GOALS:

Game: 2 (2/12/13 vs. MTL)
Season: 5 (2011-12)
Multi-Goal Games: 1 (2/12/13 vs. MTL)
In 2012-13: 1 (2/12/13 vs. MTL)
Hat Tricks: 0
Streak: 2 (1/25-1/27/13; 2g)
In 2012-13: 2 (1/25-1/27/13; 2g)

ASSISTS:

Game: 3 (2x, last - 2/16/12 vs. SJS)
Season: 23 (2010-11)
Streak: 4 (2x, last - 1/12-1/16/11; 4a)
In 2012-13: 2 (2x, last - 3/16-3/18/13; 2a)

POINTS:

Game: 3 (2x, last - 2/16/12 vs. SJS; 0g-3a-3p)
Season: 26 (2010-11)
Multi-Point Games: 11
In 2012-13: 2
Streak: 5 (3/29-4/7/13; 1g, 6a)
In 2012-13: 2 (2x, last - 3/16-3/18/13; 2a)

SHOOTOUT STATISTICS:

Career: 3-10 (30%)
In 2012-13: 1-3 (33.3%)

MOST PIM IN A GAME:


15 (3/31/12 vs. WPG)

MOST SHOTS IN A GAME:

5 (8x, last - 4/27/13 vs. FLA)

HEDMAN VS. THE NHL

	GP	G	A	P	PIM
ANA	4	0	1	1	2
BOS	14	2	6	8	12
BUF	15	2	2	4	14
CGY	3	0	3	3	2
CAR	18	0	4	4	16
CHI	4	0	1	1	4
COL	4	0	1	1	2
CBJ	3	0	1	1	2
DAL	2	0	3	3	0
DET	2	1	0	1	0
EDM	3	1	1	2	2
FLA	19	1	5	6	12
LAK	2	0	0	0	0
MIN	4	0	0	0	2
MTL	11	2	6	8	22
NSH	3	0	1	1	4
NJD	14	0	6	6	10
NYI	14	1	2	3	18
NYR	13	1	3	4	6
OTT	13	1	2	3	13
PHI	13	2	4	6	12
PHX	4	0	0	0	0
PIT	12	0	5	5	18
SJS	4	0	3	3	6
STL	3	0	1	1	2
TBL	0	0	0	0	0
TOR	13	0	2	2	19
VAN	2	0	0	0	4
WSH	20	1	4	5	10
WPG	22	1	6	7	31



ALEX KILLORN

POSITION Center

HEIGHT 6-1

WEIGHT 200

SHOOTS Left

ACQUIRED Selected by the Lightning in the third round, 77th overall, at the 2007 NHL Entry Draft

BORN September 14, 1989 (Halifax, Nova Scotia)

SEASON NHL - 2nd, Lightning - 2nd

CAREER STATISTICS

SEASON	TEAM	LEAGUE	REGULAR SEASON											PLAYOFFS					
			GP	G	A	P	+/-	PIM	PPG	SHG	GWG	S		GP	G	A	P	PIM	
2006-07	DEERFIELD	USHS	26	18	14	32	-	-	-	-	-	-		-	-	-	-	-	
2007-08	DEERFIELD	USHS	24	28	27	55	-	-	-	-	-	-		-	-	-	-	-	
2008-09	HARVARD	ECAC	30	6	8	14	-	46	-	-	-	-		-	-	-	-	-	
2009-10	HARVARD	ECAC	32	9	11	20	-	26	-	-	-	-		-	-	-	-	-	
2010-11	HARVARD	ECAC	34	15	14	29	-	36	-	-	-	-		-	-	-	-	-	
2011-12	HARVARD	ECAC	34	23	23	46	-	47	-	-	-	-		-	-	-	-	-	
	NORFOLK	AHL	10	2	4	6	-	2	-	-	-	-		17	3	9	12	8	
2012-13	SYRACUSE	AHL	44	16	22	38	-	32	-	-	-	-		-	-	-	-	-	
	TAMPA BAY	NHL	38	7	12	19	-6	14	1	0	2	82		-	-	-	-	-	
NHL & LIGHTNING TOTALS			38	7	12	19	-6	14	1	0	2	82		-	-	-	-	-	

2012-2013 SEASON

Played in 38 games with the Lightning, posting 7 goals and 19 points with 14 penalty minutes...Ranked tied for 9th in the NHL for points among rookies and was tied for 11th in rookie goals...Ranked tied for 5th in NHL rookie game-winning goals with 2...Scored his 1st career NHL goal on 2/16 at FLA (Theodore)...Earned his 1st career NHL point (assist) in his NHL debut on 2/10 at NYR...Skated in 44 games with the Syracuse Crunch of the American Hockey League, collecting 16 goals and 38 points to go along with a plus-6 rating and 32 penalty minutes...Ranked 4th on the Crunch for goals and tied for 6th for points...7 of his 16 goals with Syracuse came on the man-advantage, ranking tied for 3rd on the club in that category.

CAREER

2011-12 SEASON: Played in 10 games with the Norfolk Admirals of the AHL, recording 2 goals and 6 points to go along with a plus-6 rating...Made his AHL/professional debut on 3/23 vs. Albany...Recorded his 1st AHL point/goal on 3/24 vs. Albany...Notched his 1st multi-point game (2 assists) on 4/7 vs. Binghamton...Appeared in 17 Calder Cup playoff games with the Admirals, collecting 3 goals and 12 points...Ranked tied for 3rd on the club for playoff scoring...Won the Calder Cup with Norfolk...**COLLEGE CAREER:** Appeared in 130 career games at Harvard, registering 53 goals and 109 points...**2011-12:** Played in 34 games with Harvard, recording a career-high 23 goals and 46 points to go along with 47 penalty minutes...Ranked 1st on Harvard for goals and points, and was 2nd in assists with 23...Ranked 3rd in the Eastern College Athletic Conference for goals and 4th for points...Named to the 2012 ECAC First Team All-League and was a nominee for the Hobey Baker Award...**2010-11:** Played in 34 games with Harvard, collected 15 goals and 29 points to go along with 36 penalty minutes...Ranked 1st on the team for goals, 2nd for points and 3rd (tie) for assists with 14...**2009-10:** Appeared in 32 contests with the Crimson, tallying 9 goals and 20 points...Ranked 2nd on the team for goals and 3rd for points...**2008-09:** Skated in 30 games as a freshman at Harvard, recording 6 goals and 14 points to go along with 46 penalty minutes...Led all freshman skaters for goals and points.



BE THE THUNDER™



TRANSACTIONS

Signed first professional contract with Tampa Bay on 3/19/12...Selected by Tampa Bay in the third round, 77th overall, at the 2007 NHL Entry Draft

NHL AND LIGHTNING FIRSTS

GAME:

2/10/13 at NYR

GOAL:

2/16/13 at FLA (Theodore)

ASSIST:

2/10/13 at NYR

CAREER HIGHLIGHTS

GOALS:

Game: 1 (7x, last - 4/7/13 at WSH)
 Season: 7 (2012-13)
 Multi-Goal Games: 0
 In 2012-13: None
 Hat Tricks: None
 Streak: 2 (2x, last - 3/29-4/2/13; 2g)
 In 2012-13: 2 (2x, last - 3/29-4/2/13; 2g)

ASSISTS:

Game: 2 (3/12/13 at FLA)
 Season: 12 (2012-13)
 Streak: 2 (2x, last - 3/16-3/18/13, 2a)
 In 2012-13: 2 (2x, last - 3/16-3/18/13, 2a)

POINTS:

Game: 2 (2x, last - 3/29/13 vs. NJD)
 Season: 19 (2012-13)
 Multi-Point Games: 3
 In 2012-13: 3 (last - 3/29/13 vs. NJD)
 Streak: 3 (3/29-4/4/13; 2g-2a)
 In 2012-13: 3 (3/29-4/4/13; 2g-2a)

SHOOTOUT STATISTICS:

Career: 0-0 (00.0%)
 In 2012-13: 0-0 (00.0%)

MOST PIM IN A GAME:

2 (7x, last - 3/23/13 at OTT)

MOST SHOTS IN A GAME:

5 (3/23/13 at OTT)

KILLORN VS. THE NHL

	GP	G	A	P	PIM
ANA	0	0	0	0	0
BOS	1	0	0	0	0
BUF	2	0	0	0	0
CGY	0	0	0	0	0
CAR	3	0	0	0	6
CHI	0	0	0	0	0
COL	0	0	0	0	0
CBJ	0	0	0	0	0
DAL	0	0	0	0	0
DET	0	0	0	0	0
EDM	0	0	0	0	0
FLA	2	0	0	0	5
LAK	0	0	0	0	0
MIN	0	0	0	0	0
MTL	1	0	0	0	0
NSH	0	0	0	0	0
NJD	1	0	1	1	7
NYI	2	0	0	0	2
NYR	0	0	0	0	0
OTT	2	0	0	0	0
PHI	1	0	0	0	2
PHX	0	0	0	0	0
PIT	1	0	0	0	16
SJS	0	0	0	0	0
STL	0	0	0	0	0
TBL	0	0	0	0	0
TOR	2	2	0	2	0
VAN	0	0	0	0	0
WSH	2	0	1	1	0
WPG	2	0	1	1	0



ANDERS LINDBACK

POSITION Goaltender

ACQUIRED In a trade from Nashville on June 15, 2012

HEIGHT 6-6

BORN May 3, 1988 (Gavle, Sweden)

WEIGHT 206

SEASON NHL - 4th, Lightning - 2nd

CATCHES Left

CAREER STATISTICS

			REGULAR SEASON									PLAYOFFS								
SEASON	TEAM	LEAGUE	GP	W	L	OT	MIN	GA	SO	AVG	SV%	GP	W	L	MIN	GA	SO	AVG	SV%	
2008-09	BRYNAS	SWEDEN	24	-	-	-	1332	57	1	2.57	.916	3	-	-	-	-	-	2.37	0.916	
2009-10	TIMRA	SWEDEN	42	-	-	-	2537	104	3	2.46	.913	5	-	-	-	-	-	2.94	0.910	
2010-11	NASHVILLE	NHL	22	11	5	2	1131	49	2	2.60	.915	1	0	0	13	0	0	0.00	1.000	
	MILWAUKEE	AHL	4	2	2	0	241	11	0	2.73	.915	-	-	-	-	-	-	-	-	
2011-12	NASHVILLE	NHL	16	5	8	0	793	32	0	2.42	.912	-	-	-	-	-	-	-	-	
	MILWAUKEE	AHL	2	1	1	0	119	7	0	3.53	.879	-	-	-	-	-	-	-	-	
2012-13	TAMPA BAY	NHL	24	10	10	1	1304	63	0	2.90	.902	-	-	-	-	-	-	-	-	
TAMPA BAY TOTALS			24	10	10	1	1304	63	0	2.90	.902	-	-	-	-	-	-	-	-	
NHL TOTALS			62	26	23	3	3228	144	2	2.68	.909	1	0	0	13	0	0	0.00	1.000	

2012-2013 SEASON

Played in 24 games in his 1st season with the Lightning, compiling a record of 10-10-1 with a 2.90 goals-against average and .902 save percentage...Notched a record of 7-5-1 on home ice to go along with a 2.62 goals-against average and .910 save percentage...Started 7 games during the month of March, posting a 2.03 goals-against average and a .933 save percentage...Missed 14 games with an ankle injury from 3/23 - 4/21...Recorded a 4-game winning streak from 1/25 - 2/1...Won his Lightning debut on 1/19 vs. WSH, recording 27 saves.

CAREER

2011-12: Played in 16 games with the Nashville Predators, compiling a record of 5-8-0 to go along with a 2.42 goals against average and a .912 save percentage...Won 3 of his final 4 appearances to close out the regular season...Won his 1st career shootout on 4/3 vs. MIN, stopping 25-of-26 shots in a 2-1 win...Won back-to-back games on 2 occasions during the season...Made 1st appearance of the season in a relief effort, making 23 saves on 24 shots on 10/20 at VAN...**2010-11:** Appeared in 22 games with the Predators, posting an 11-5-2 record with a 2.60 goals-against average and .915 save percentage with 2 shutouts...Ranked tied for 7th among rookie goaltenders in wins...Tied for 11th among all netminders in even-strength save percentage (.930)...Made 7 consecutive starts from 12/4-12/17, posting a 6-0-1 record, a 1.43 goals against average, .949 save percentage and a pair of shutouts...Recorded the 3rd-longest home shutout streak in Nashville history (157-42) from 12/4-12/15 which included his 1st 2 career shutouts in back-to-back games on 12/11 vs. FLA and 12/13 vs. NYI...Made his NHL debut in the 3rd period of the Predators home opener on 10/9 vs. ANA...Picked up back-to-back wins in his 1st 2 career starts (10/13 at CHI & 10/14 vs. STL)...Faced a career-high 45 shots on 10/24 at TBL...Spent 1 week with the Milwaukee Admirals (AHL) from 2/22-2/27, starting 4 games...Made his NHL playoff debut in Game Four of the Western Conference Quarter-Finals vs. ANA, stopping all 9 shots he faced in 13:14 of playing time...**2009-10:** Played in 42 games with Timra, posting a 2.46 goals against average and .913 save percentage...Ranked 5th in the Swedish Elite League (Elitserien) in save percentage and 6th in goals against average...Tied for 4th in the Elitserien in shutouts (4)...Ranked 5th in the playoffs in save percentage (.910) and 6th in postseason goals-against average (2.94)...Earned the Bronze Medal with Sweden at the 2010 IIHF World Championships, his 1st time representing his nation...**2008-09:** Spent his 1st full season in the Swedish Elite League with Brynas, splitting goaltending duties with Florida prospect Jacob Markstrom...Ranked 7th in the Elitserien in save percentage (.916)...Started 3 of Brynas' postseason games, ranking 5th in the league in playoff save percentage (.916) and 6th in goals against average (2.37).



BE THE THUNDER™



39

 **BE THE THUNDER**

TRANSACTIONS

Signed by Tampa Bay on July 6, 2012... Acquired by Tampa Bay in a trade from Nashville, along with forward Kyle Wilson and the Predators' 7th-round selection in the 2012 NHL Draft for Sebastien Caron, Minnesota's 2nd-round selection (previously acquired) in the 2012 Draft, Philadelphia's 2nd-round selection (previously acquired) in the 2012 Draft and Tampa Bay's 3rd round selection in the 2013 NHL Draft on June 15, 2012... Signed by Nashville on May 26, 2010... Selected by Nashville in the seventh round, 207th overall, at the 2008 NHL Entry Draft.

NHL AND LIGHTNING FIRSTS

GAME:

NHL 10/9/10 vs. ANA
Lightning 1/19/13 vs. WSH

WIN:

NHL 10/13/10 at CHI
Lightning 1/19/13 vs. WSH

SHUTOUT:

NHL 12/11/10 vs. FLA
Lightning None

CAREER HIGHLIGHTS

LONGEST WINNING STREAK:

5 (12/8-12/17/10)
In 2012-13: 4 (1/25-2/1/13)

LONGEST SHUTOUT STREAK:

128:58 (12/8-12/15/10)
In 2012-13: 59:58 (3/12-3/14/13)

MOST SHOTS FACED IN A GAME:

45 (10/24/10 at TBL)

MOST SAVES IN A GAME:

42 (10/24/10 at TBL)

SHUTOUTS:

2 (last - 12/13/10 vs. NYI)
In 2012-13: None

SHOOTOUTS:

4/5 (0.800 SV%, 4 saves on 5 attempts)

PENALTY SHOTS:

None
In 2012-13: None

LINDBACK VS. THE NHL

	GP	W-L-T-OT	SO	GA	GAA	Sv%
ANA	3	1-1-0-0	0	6	2.63	.920
BOS	2	0-2-0-0	0	6	3.05	.880
BUF	2	1-1-0-0	0	6	3.05	.885
CGY	0	0-0-0-0	0	0	0.00	.000
CAR	3	1-2-0-0	0	9	3.02	.901
CHI	3	1-2-0-0	0	12	4.00	.872
COL	1	1-0-0-0	0	1	1.43	.971
CBJ	0	0-0-0-0	0	0	0.00	.000
DAL	1	0-1-0-0	0	2	2.55	.905
DET	1	1-0-0-0	0	2	2.00	.946
EDM	4	1-1-0-0	0	6	2.37	.882
FLA	5	4-1-0-0	1	13	2.60	.913
LAK	5	1-2-0-0	0	9	3.10	.885
MIN	2	1-0-0-0	0	3	1.71	.925
MTL	1	0-0-0-1	0	3	2.77	.912
NSH	0	0-0-0-0	0	0	0.00	.000
NJD	3	2-1-0-0	0	7	2.35	.900
NYI	3	1-2-0-0	1	5	1.68	.950
NVR	2	0-1-0-0	0	4	2.70	.902
OTT	1	1-0-0-0	0	4	4.00	.889
PHI	5	2-3-0-0	0	11	2.22	.919
PHX	0	0-0-0-0	0	0	0.00	.000
PIT	2	0-1-0-0	0	5	5.26	.821
SJS	1	1-0-0-0	0	2	2.00	.926
STL	1	1-0-0-0	0	3	3.00	.914
TBL	1	1-0-0-0	0	3	3.00	.933
TOR	2	1-0-0-0	0	3	2.22	.909
VAN	2	0-0-0-0	0	1	0.86	.977
WSH	3	1-1-0-1	0	10	3.31	.885
WPG	3	1-1-0-1	0	8	2.68	.915



RYAN MALONE

POSITION Left Wing

HEIGHT 6-4

WEIGHT 220

SHOOTS Left

ACQUIRED From Pittsburgh with Gary Roberts in exchange for a third-round pick in the 2009 NHL Entry Draft on June 28, 2008.

BORN December 1, 1979 (Pittsburgh, Pennsylvania)

SEASON NHL - 10th, Lightning - 6th

CAREER STATISTICS

CAREER STATISTICS			REGULAR SEASON										PLAYOFFS					
SEASON	TEAM	LEAGUE	GP	G	A	P	+/-	PIM	PPG	SHG	GWG	S	GP	G	A	P	PIM	
1997-98	SHAT-ST. MARY'S	USHS	50	41	44	85	-	69	-	-	-	-	-	-	-	-	-	
1998-99	OMAHA	USHL	51	14	22	36	-	81	-	-	-	-	12	2	4	6	23	
1999-00	ST. CLOUD ST.	NCAA	38	9	21	30	-	68	-	-	-	-	-	-	-	-	-	
2000-01	ST. CLOUD ST.	NCAA	36	7	18	25	-	52	-	-	-	-	-	-	-	-	-	
2001-02	ST. CLOUD ST.	NCAA	41	24	25	49	-	76	-	-	-	-	-	-	-	-	-	
2002-03	ST. CLOUD ST.	NCAA	27	16	20	36	-	85	-	-	-	-	-	-	-	-	-	
	W-B/SCRANTON	AHL	3	0	1	1	-	2	-	-	-	-	-	-	-	-	-	
2003-04	PITTSBURGH	NHL	81	22	21	43	-23	64	5	3	4	139	-	-	-	-	-	
	USA	WC-A	9	3	0	3	-	2	-	-	-	-	-	-	-	-	-	
2004-05	ESPOO	FINLAND	9	2	1	3	-	36	-	-	-	-	-	-	-	-	-	
	RENON	ITALY	10	6	2	8	-	20	-	-	-	-	6	4	4	8	36	
	AMBRI-PIOTTA	SWISS	-	-	-	-	-	-	-	-	-	-	1	0	0	0	2	
2005-06	PITTSBURGH	NHL	77	22	22	44	-22	63	10	5	1	153	-	-	-	-	-	
	USA	WC-A	7	2	2	4	-	12	-	-	-	-	-	-	-	-	-	
2006-07	PITTSBURGH	NHL	64	16	15	31	4	71	1	1	0	125	5	0	0	0	0	
2007-08	PITTSBURGH	NHL	77	27	24	51	14	103	11	2	6	159	20	6	10	16	25	
2008-09	TAMPA BAY	NHL	70	26	19	45	4	98	7	0	3	124	-	-	-	-	-	
2009-10	TAMPA BAY	NHL	69	21	26	47	-8	68	7	0	7	172	-	-	-	-	-	
	USA	OLYM.	6	3	2	5	-	6	-	-	-	-	-	-	-	-	-	
2010-11	TAMPA BAY	NHL	54	14	24	38	-3	51	9	0	1	149	18	3	3	6	24	
2011-12	TAMPA BAY	NHL	68	20	28	48	-11	82	5	1	2	144	-	-	-	-	-	
2012-13	TAMPA BAY	NHL	24	6	2	8	-3	22	2	0	1	37	-	-	-	-	-	
TAMPA BAY TOTALS			285	87	99	186	-21	321	30	1	14	626	18	3	3	6	24	
NHL TOTALS			584	174	181	355	-48	622	57	12	25	1202	43	9	13	22	49	

2012-2013 SEASON

Played in 24 games with the Lightning, collecting 6 goals and 8 points to go along with 22 penalty minutes...Of his 6 goals on the season, 2 were scored on the power play...Missed a total of 24 games due to injury during the season (13 games from 2/10 - 3/5 with a lower body injury & 9 games from 3/20 - 4/9 with a shoulder injury)...Recorded his lone multi-goal game of the season on 1/25 vs. OTT (2 goals).

CAREER

2011-12 SEASON: Played in 68 games with the Lightning, recording 20 goals and 48 points to go along with 82 penalty minutes...Ranked 1st on the club in penalty minutes, and 5th in goals and points...Ranked 1st amongst Lightning forwards in hits (142) and 3rd on the team in takeaways (37)...Reached the 20-goal plateau for the 6th time in his career...Set a career high with 28 assists...Recorded 600th career penalty minute on 4/7 at WPG...Registered his 4th career hat trick on 3/29 at NJD...Recorded a career-high (tie) 7-game point streak (3g, 4a) from 2/28 - 3/13...Tied his career high for assists in a game with 3 on 12/31 vs. CAR...Skated in his 500th career NHL game on 10/22 vs. BUF...**2010-11:** Started the season with 4 points in the team's 1st 2 games...Finished the year ranked 7th on the club with 14 goals, 5th with 24 assists and 6th with 38 points...Was 3rd on the team with 125 hits...Finished 3rd on the Bolts with 9 power-play goals, which came 1 off tying a career-high...Tied a career-high 7-game point streak with 4g-6a-10p from 11/27 - 12/11...Set a single-game career-high with 9 shots on goal on 1/24 vs. COL...Finished the season with a goal in each of his final 3 regular season games played and with points in 4 of his team's final 5 games to conclude the regular season...Also earned a plus-5 rating in his final 5 regular season games...**2011 PLAYOFFS:** Appeared in his 1st postseason since the 2008 Stanley Cup Playoffs with PIT...Had 1g-1a-2p in the ECF...Registered 2g-1a-3p in the ECF...Registered 0g-1a-1p in the ECF...Tied for the team lead with 43 hits...**2009-10:** Registered a career-high assist total with 26 and ranked 4th on the team with 47 points, the 2nd-best mark of his career...Finished 5th on the team with 21 goals...Was tied for 3rd in the NHL with 7 game-winning goals...Ranked 4th on the team with 172 shots and led the team in hits with 178...Ended the season in 3rd place on the team with 35 takeaways...Tallied his 250th career point on 1/6 at BUF...Turned in a 4-point game on 12/21 at NYI (2-2-4)...Appeared in his 400th career game on 12/11 at COL...Notched a season-high 5-game point streak (4-5-9) from 11/7 - 11/19...Registered 2 3-point games including a hat trick on 10/10 vs. CAR (3-0-3) and another on 10/29 vs. OTT (1-2-3)...Was the only Lightning player to record a hat trick during the season...Recorded 4 game-winning goals throughout the 1st month of the season, making him just the 8th player in NHL history to score the game-winning goal in 4 of a team's 1st 5 wins in a single season and the 1st player to accomplish the feat since the 1982-83 season...Helped Team USA earn a silver medal at the 2010 Vancouver Olympics after finishing the tournament with 3 goals and 5 points...**2008-09:** Played in 70 games with the Lightning in his 1st season with the team, recording 26 goals and 45 points...Suffered a broken hand 4/7 vs. PIT and missed the final 2 games of the season...Led the NHL in shooting percentage with 26 goals on 124 shots for a 21.0 percentage...Ranked 3rd on the team in goals, was tied for 3rd in points and 2nd in hits with 173...Ranked 3rd on the team among forwards with 174.5 in average ice time...Netted 26 goals or more for the 2nd consecutive season...Registered his 200th career point with a goal on 2/14 vs. WSH...Netted his 100th career goal on 1/17 vs. FLA...Skated in his 300th career game on 10/4 vs. NYR...**2007-08:** Recorded career highs in goals with 27, assists with 24, points with 51 and power-play goals with 11...Led the Penguins with 6 game-winning goals...Finished with a plus-14 rating, a career high...Had a career-high 103 penalty minutes...Played in 20 or more minutes in 27 of his final 34 games after playing more than 20 minutes twice in his 1st 41 games of the season...Had a 5-game point streak (4-3-7) from 2/2 - 2/10 and a 4-game point streak (3-4-7) from 2/17 - 2/23...Established a career high with a goal in 4 consecutive games from 2/2 to 2/9...Tied his career high with 7 shots on goal on 11/24 vs. ATL...**2008 PLAYOFFS:** Made his Stanley Cup Final debut...Played in 20 games with PIT, recording 6 goals and 16 points...Ranked 4th on the team in points, tied for 3rd in goals and was 5th in assists...Was tied for 8th in the NHL in points, tied for 10th in goals and tied for 9th in power-play goals...Ranked 3rd on the team in power-play goals with 3 and was tied for 2nd on the team in game-winning goals with 2...Ranked 4th on the team among forwards in average ice time with 18:42...Recorded a point in each game of the ECF but 1, recording 3 goals and 6 points in 5 games...Scored 2 goals and added an assist in Game 2 of the ECF vs. OTT...**2006-07:** Completed his 3rd season with PIT, recording 16 goals and 31 points in 64 games played...Recorded a hat trick on 2/15 vs. NYI and became the 1st NHL player to score each of the 3 goals in the 1st minute of each period...Scored his 1st career hat trick 12/15 vs. NYI, becoming the 2nd father/son combination to record a hat trick for the same franchise in NHL history



BE THE THUNDER™



(Greg Malone, 1978-79)...Recorded a career-best 4-point game with 1 goal and 3 assists, also setting a career high for assists in a game, 12/13/06 vs. PHI. **2007 PLAYOFFS:** Played in 5 games with PIT during the playoffs, his Stanley Cup Playoffs debut. **2005-06:** Finished the season with 22 goals and 44 points in 77 games with PIT...Netted 5 shorthanded goals in the team's final 33 games and finished tied for 3rd in the NHL with 22 shorthanded goals and tied for 3rd with 7 shorthanded points (5-2-7). **2004-05:** Played in 9 games for Blues Espoo (Finland), recording 2 goals and 3 points with 36 penalty minutes...Appeared in 10 games for SV Renon (Italy), recording 6 goals and 8 points with 20 penalty minutes...Recorded 4 goals and 8 points in 6 playoff games...Played in 1 playoff game for Ambri-Piotta (Switzerland). **2003-04:** Appeared in 81 games with the Penguins during his rookie season...Led the team with 22 goals, ranked 3rd in scoring with 43 points and tied for 3rd with 21 assists...Finished 4th overall among NHL rookies in scoring, ranked 4th in goals, tied for 5th in assists and tied for 6th with 5 power-play goals...Was named to the 2004 NHL All-Rookie Team...Became the 1st NHL rookie to score 3 overtime goals in 1 season...Was the 1st PIT rookie to score 20 goals or more since Shawn McEachern in 1992-93 (28)...Named to the Eastern Conference's YoungStars Game roster during All-Star Weekend...Scored his 1st NHL goal 10/29 vs. NYI (Snow)...Recorded his 1st NHL assist 10/11 at PHI...Played in his 1st NHL game 10/10 vs. LAK. **2002-03:** Appeared in 3 games with Wilkes-Barre Scranton (AHL), recording 1 assist after completing his college career at St. Cloud State...**COLLEGE CAREER:** During his senior season, tied for 25th in the WCHA in scoring, appearing in 27 games with St. Cloud State...Recorded 36 points (16-20-36) and 85 penalty minutes, despite missing 11 games...Finished his collegiate career ranked in the top 5 among St. Cloud State's all-time leading scorers...Played in 142 games from 1999-03, recording 56 goals and 140 points with 281 penalty minutes...**INTERNATIONAL CAREER:** Represented the United States at the 2010 Winter Olympics in Vancouver, recording 3 goals and 5 points in 6 games en route to earning a silver medal...Played in 7 games for Team USA at the 2006 World Championships, recording 2 goals and 4 points...Ranked 2nd on the team in goals and tied for 2nd in assists...Recorded 3 goals in 9 games with Team USA as they captured the bronze medal at the 2004 World Championships...Was tied for 2nd on the team in goals and tied for the team lead in power-play goals with 2...Also recorded 1 game-winning goal.

MALONE VS. THE NHL

	GP	G	A	P	PIM
ANA	7	4	3	7	8
BOS	26	7	10	17	25
BUF	27	6	9	15	33
CGY	7	4	0	4	7
CAR	36	14	11	25	38
CHI	7	0	2	2	2
COL	9	2	3	5	6
CBJ	6	2	3	5	24
DAL	7	0	2	2	8
DET	5	0	3	3	4
EDM	7	3	2	5	4
FLA	37	13	13	26	18
LAK	5	2	1	3	4
MIN	10	5	3	8	4
MTL	28	6	13	19	48
NSH	8	1	7	8	11
NJD	42	16	6	22	40
NYI	42	19	9	28	53
NYR	40	7	7	14	52
OTT	28	13	12	25	20
PHI	43	7	17	24	70
PHX	7	2	5	7	6
PIT	13	2	2	4	16
SJS	8	1	1	2	16
STL	5	1	2	3	6
TBL	15	4	2	6	17
TOR	29	13	6	19	9
VAN	7	1	4	5	11
WSH	35	7	12	19	30
WPG	38	12	11	23	32

TRANSACTIONS

Acquired by Tampa Bay along with Gary Roberts from Pittsburgh in exchange for a third-round pick in the 2009 NHL Entry Draft on June 28, 2008... Selected by Pittsburgh in the fourth round, 115th overall, of the 1999 NHL Entry Draft.

NHL AND LIGHTNING FIRSTS

GAME:

NHL 10/10/03 vs. LAK
Lightning 10/4/08 vs. NYR

GOAL:

NHL 10/29/03 vs. NYI (Snow)
Lightning 10/16/08 vs. NYI (MacDonald)

ASSIST:

NHL 10/11/03 at PHI
Lightning 11/21/08 vs. NSH

CAREER HIGHLIGHTS

GOALS:

Game: 3 (4x, last - 3/29/12 vs. NJD)
Season: 27 (2007-08)
Multi-Goal Games: 18
In 2012-13: 1 (1/25/13 vs. OTT)
Hat Tricks: None
Streak: 2 (2x, last - 1/22-1/25/13; 3g)
In 2012-13: 1 (1/22-1/25/13; 3g)

ASSISTS:

Game: 3 (4x, last - 12/31/11 vs. CAR)
Season: 28 (2011-12)
Streak: 3 (4x, last - 2/21-2/25/12; 3a)
In 2012-13: None

POINTS:

Game: 4 (3x, last - 12/21/09; 2g-2a-4p)
Season: 51 (2007-08)
Multi-Point Games: 65
In 2012-13: 1
Streak: 7 (3x, last - 2/28-3/13/12; 3g-4a-7p)
In 2012-13: 3 (1/22-1/25; 3g)

SHOOTOUT STATISTICS:

Career: 3-12 (25%)
In 2012-13: 0-0 (00.0%)

MOST PIM IN A GAME:

19 (2x, last - 1/16/07 vs. NYI)

MOST SHOTS IN A GAME:

9 (12/4/10 vs. COL)



MATTIAS OHLUND

POSITION	Defense	ACQUIRED	Signed as a free agent on July 1, 2009
HEIGHT	6-4	BORN	September 9, 1976 (Pitea, Sweden)
WEIGHT	230	SEASON	NHL - 15th, Lightning - 4th
SHOOTS	Left		

CAREER STATISTICS

SEASON	TEAM	LEAGUE	REGULAR SEASON											PLAYOFFS					
			GP	G	A	P	+/-	PIM	PPG	SHG	GWG	S		GP	G	A	P	PIM	
1993-94	PITEA	SWE-2	28	7	10	17	-	62	-	-	-	-	-	-	-	-	-	-	-
1994-95	SWEDEN	WJC-A	7	0	2	2	-	2	-	-	-	-	-	-	-	-	-	-	-
	LULEA	SWEDEN	34	6	10	16	-	34	-	-	-	-	-	9	4	0	4	16	-
1995-96	SWEDEN	WJC-A	7	1	0	1	-	4	-	-	-	-	-	-	-	-	-	-	-
	LULEA	SWEDEN	38	4	10	14	-	26	-	-	-	-	-	13	1	0	1	47	-
1996-97	SWEDEN	WJC-A	7	0	5	5	-	32	-	-	-	-	-	-	-	-	-	-	-
	LULEA	SWEDEN	47	7	9	16	-	38	-	-	-	-	-	10	1	2	3	8	-
1997-98	LULEA	EUROHL	6	0	3	3	-	0	-	-	-	-	-	-	-	-	-	-	-
	SWEDEN	WC-A	11	2	1	3	-	12	-	-	-	-	-	-	-	-	-	-	-
1997-98	VANCOUVER	NHL	77	7	23	30	3	76	1	0	0	172	-	-	-	-	-	-	-
	SWEDEN	OLYMPICS	4	0	1	1	-	4	-	-	-	-	-	-	-	-	-	-	-
1998-99	VANCOUVER	NHL	74	9	26	35	-19	83	2	1	1	129	-	-	-	-	-	-	-
1999-00	VANCOUVER	NHL	42	4	16	20	6	24	2	1	1	63	-	-	-	-	-	-	-
2000-01	VANCOUVER	NHL	65	8	20	28	-16	46	1	1	4	136	4	1	3	4	6	-	-
	SWEDEN	WC-A	9	2	3	5	-	12	-	-	-	-	-	-	-	-	-	-	-
2001-02	VANCOUVER	NHL	81	10	26	36	16	56	4	1	3	193	6	1	1	2	6	-	-
	SWEDEN	OLYMPICS	4	0	2	2	-	2	-	-	-	-	-	-	-	-	-	-	-
2002-03	VANCOUVER	NHL	59	2	27	29	1	42	0	0	0	100	13	3	4	7	12	-	-
2003-04	VANCOUVER	NHL	82	14	20	34	14	73	5	0	3	129	7	1	4	5	13	-	-
	SWEDEN	WC-CUP	4	1	0	1	-	0	-	-	-	-	-	-	-	-	-	-	-
2004-05	LULEA	SWEDEN	4	0	2	2	-	2	-	-	-	-	-	-	-	-	-	-	-
2005-06	VANCOUVER	NHL	78	13	20	33	-6	92	8	1	2	183	-	-	-	-	-	-	-
	SWEDEN	OLYMPICS	6	0	2	2	-	2	-	-	-	-	-	-	-	-	-	-	-
2006-07	VANCOUVER	NHL	77	11	20	31	-3	80	6	0	2	170	12	2	5	7	12	-	-
2007-08	VANCOUVER	NHL	53	9	15	24	-1	79	4	0	2	128	-	-	-	-	-	-	-
2008-09	VANCOUVER	NHL	82	6	19	25	14	105	3	0	1	131	10	1	2	3	6	-	-
2009-10	VANCOUVER	NHL	67	0	13	13	-8	59	0	0	0	71	-	-	-	-	-	-	-
	SWEDEN	OLYMPICS	4	1	0	1	-	2	-	-	-	-	-	-	-	-	-	-	-
2010-11	TAMPA BAY	NHL	72	0	5	5	-7	70	0	0	0	39	18	1	2	3	8	-	-
2011-12	TAMPA BAY	NHL	-	-	-	-	-	-	-	-	-	-	-	-	-	-	-	-	-
2012-13	TAMPA BAY	NHL	-	-	-	-	-	-	-	-	-	-	-	-	-	-	-	-	-
TAMPA BAY TOTALS			139	0	18	18	-15	129	0	0	0	110	18	1	2	3	8	-	-
NHL TOTALS			909	93	250	343	-6	885	36	5	19	1644	70	10	21	31	63	-	-

2012-2013 SEASON

Did not play due to knee surgery.

CAREER

2011-12 SEASON: Did not play due to knee surgery...**2010-11:** Was 2nd on the team with 135 hits and 136 blocked shots...Finished 3rd on the team with 70 penalty minutes...Recorded his 250th career assist on 1/9 at NYL...Played in his 900th career game 3/22 vs. NYL...Of his 5 assists on the season, 3 of them came during a 6-game span from 12/4 to 12/18...Recorded a season-high plus-3 rating on 2 occasions...**2011 PLAYOFFS:** Appeared in his 1st postseason since the 2009 Stanley Cup Playoffs with VAN...Had 1g-1a-2p in the ECQF...Had 0g-1a-0p in the ECSE...Registered 0g-1a-1p in the ECF...Was 3rd among all playoff skaters with 49 blocked shots and finished 3rd on the team with 39 hits...Concluded the playoffs 4th on the Lightning with a plus-5 rating...**2009-10:** Served as alternate captain...Ranked 9th on the team in assists and was tied for 10th in points with 13...Led the team in ice time with 22:49 and ranked 1st on the Bolts with 29.6 shifts per game...Tied for 1st on the team with 116 blocked shots and was tied for 3rd on Tampa Bay with 112 hits...Recorded 2 season-high 2-game point streaks from 10/8 to 10/10 (0-3-3) and from 3/2 to 3/4 (0-2-2)...Registered 2 multi-point games on 10/10 (0-2-2) and on 1/2 (0-2-2)...Missed 15 games due to injury...**2008-09:** Played in 82 games for Vancouver, recording 6 goals and 25 points with a plus-14 rating...Marked the 2nd time in his career he played in all 82 games...Was 2nd among VAN defensemen in plus-minus rating, tied for 3rd in points with 25 and was 3rd in goals and average time on ice with 21:34...Led VAN in shifts per game with 27.2 and blocked shots with 152, while ranking 4th in hits with 109...Tied his career high with 2 goals and also had a plus-1 rating on 4/7 vs. CGY...Registered a season high 3-game point streak from 2/7 to 2/12/09, recording a goal and 3 points...Logged a season high 27:27 in ice time with a plus-1 rating on 1/4 vs. DAL...Tied his career highs for assists and points in a game with 3, including a season high plus-4 rating on 11/19 at NYR...**2009 PLAYOFFS:** Played in 10 playoff games with the Canucks, recording a goal and 3 points with a plus-5 rating...Led the team in plus/minus and ranked 3rd in average ice time with 23:53...**2007-08:** Logged the Canucks highest time on ice per game with an average of 23:46...Underwent season-ending knee surgery on 3/13...Scored his 94th career goal to become the Canucks all-time goals leader among defensemen on 12/15 at EDM...**2006-07:** Led all Canucks skaters in average time on ice per game (24:47)...Finished the season with 6 career overtime goals, placing him in a 2-way tie for 4th place with the most overtime goals scored by a Canuck defenseman all-time...**2007 PLAYOFFS:** Made 12 playoff appearances, recording 7 points (2-5-7) and 12 penalty minutes...Became the 3rd-highest scoring defenseman in franchise playoff history earning his 19th and 20th career playoff points on 4/11 vs. DAL...**2005-06:** Led all Canucks defensemen in goals scored with 13 and recorded a total of 33 points (13-20-33), and 92 penalty minutes...Led the team in blocked shots with 170 and ice-time per game with an average of 25:40...**2003-04:** Played an entire 82-game season for the 1st time in his NHL career, finishing with 34 points including a career high 14



BE THE THUNDER™



goals...Led all Canucks skaters with an average of 25:47 of ice-time per game...Scored his 4th goal in 5 games, and logged over 25 minutes of ice time on 3/6 at CBJ...Tied for a club record with Geoff Courtnall, scoring his 5th career overtime goal on 11/18 vs. MTL...**2002-03:** Set a new career high with 27 assists in only 59 games played...Finished the season with 29 points and a team-leading 25:23 in average ice time per game...**2001-02:** Finished the season with a career-high 36 points at the time...Notched 3 assists, a new single-game career high on 10/11 at DAL...**2000-01:** Led all Canucks with an average ice time of 25 minutes...Returned to the line-up after missing 17 games following eye surgery and was named 1st star, scoring the game-winner on 11/28 vs. ANA...**1999-00:** Led the Canucks in ice time with an average of 27:41 per game, that average also ranked 5th in the NHL...Led the NHL with an average of 33.2 shifts per game...Missed the 1st 38 games with an eye injury suffered in the preseason on 9/21 at OTT...**1998-99:** Recorded his 1st career 3-point game 3/27 vs. MTL...Finished 7th in the NHL with an average ice time of 26:07 per game...1st on the team with 154 blocked shots...Picked up 14 points in his 1st 14 games (4-10-14)...**1997-98:** Finished 2nd in Calder trophy voting to Sergei Samsonov...Finished 1st in NHL rookie scoring among defensemen (30 points)...Finished 1st in the League in rookie assists among defensemen (23)...Finished 5th overall in rookie scoring...Finished 1st among rookies in shots (172)...Recorded 1st goal and 1st assist on 10/9 vs. TOR...Played 1st NHL game 10/3 against ANA in Japan...Tied Lumme for 1st among Canuck defensemen in scoring...**INTERNATIONAL CAREER:** Represented Sweden at the 2010 Winter Olympics, registering a goal and 2 penalty minutes in 4 games...Won the Gold Medal at the 2006 Winter Olympics, recording 2 points in 6 games...Represented Sweden at the 2004 World Cup, recording a goal in 4 games played...Registered 2 points in 4 games for Sweden at the 2002 Winter Olympics...Won the Bronze Medal with Sweden at the 2001 World Championships, recording 2 goals and 5 points in 9 games...Played in 4 games during the 1998 Winter Olympics, notching 1 assist...Won the Gold Medal at the 1998 World Championships...Won the Silver Medal with Sweden at the 1997 World Championships, recording 2 goals and 3 points in 11 games...Participated in the 1996 (silver), 1995 (bronze) and 1994 (silver) World Junior Championships.

TRANSACTIONS

Signed by Tampa Bay as a free agent on July 1, 2009...Selected by Vancouver in the first round, 13th overall, of the 1994 NHL Entry Draft.

NHL AND LIGHTNING FIRSTS

GAME:

NHL 10/3/97 vs. ANA

Lightning 10/3/09 at ATL

GOAL:

NHL 10/9/97 vs. TOR (Potvin)

Lightning None

ASSIST:

NHL 10/9/97 vs. TOR

Lightning 10/3/09 at ATL

CAREER HIGHLIGHTS

GOALS:

Game: 2 (7 times, last - 4/7/09 vs. CGY)

Season: 14 (2003-04)

Multi-Goal Games: 7

In 2012-13: 0

Hat Tricks: None

Streak: 3 (4 times, last - 12/12-12/16/06, 3g)

In 2012-13: None

ASSISTS:

Game: 3 (5 times, last - 11/19/08 vs. NYR)

Season: 27 (2002-03)

Streak: 4 (2 times, last - 1/19-1/27/04, 4a)

In 2012-13: None

POINTS:

Game: 3 (7 times, last - 11/19/08 at NYR, 0g-3a-3p)

Season: 36 (2001-02)

Multi-Point Games: 56

In 2012-13: None

Streak: 6 (1/12-1/23/02, 5g-4a-9p)

In 2012-13: None

SHOOTOUT STATISTICS:

Career: 1-2 (.500)

In 2012-13: 0-0 (.000)

MOST PIM IN A GAME:

(11/27/98 at DET)

MOST SHOTS IN A GAME:

7 (6 times, last - 03/19/07 at EDM)

OHLUND VS. THE NHL

	GP	G	A	P	PIM
ANA	43	4	13	17	34
BOS	20	0	3	3	10
BUF	20	2	5	7	30
CGY	55	9	18	27	55
CAR	20	2	7	9	12
CHI	42	5	14	19	40
COL	61	5	14	19	76
CBJ	31	7	12	19	31
DAL	36	1	16	17	16
DET	40	1	12	13	59
EDM	60	7	16	23	86
FLA	22	1	5	6	12
LAK	43	2	15	17	43
MIN	50	5	10	15	63
MTL	24	5	9	14	14
NSH	35	4	10	14	36
NJD	20	2	4	6	14
NYI	17	0	2	2	4
NYR	14	0	6	6	9
OTT	24	0	4	4	30
PHI	18	2	3	5	22
PHX	38	4	6	10	47
PIT	19	1	6	7	4
SJS	44	6	7	13	38
STL	37	9	8	17	20
TBL	10	3	3	6	7
TOR	29	5	12	17	35
VAN	2	0	0	0	2
WSH	19	0	4	4	20
WPG	16	1	6	7	16



TEDDY PURCELL

POSITION	Right Wing	ACQUIRED	From Los Angeles with a third-round pick in the 2010 NHL Entry Draft in exchange for Jeff Halpern on March 3, 2010.
HEIGHT	6-3	BORN	September 8, 1985 (St. John's, Newfoundland)
WEIGHT	206	SEASON	NHL - 7th, Lightning - 5th
SHOOTS	Right		

CAREER STATISTICS

SEASON	TEAM	LEAGUE	REGULAR SEASON											PLAYOFFS					
			GP	G	A	P	+/-	PIM	PPG	SHG	GWG	S		GP	G	A	P	PIM	
2003-04	NOTRE DAME	SJHL	51	21	25	46	-	8	-	-	-	-		-	-	-	-	-	-
2004-05	CEDAR RAPIDS	USHL	58	20	47	67	-	22	-	-	-	-		11	5	9	14	4	
2005-06	CEDAR RAPIDS	USHL	55	19	52	71	-	14	-	-	-	-		8	3	8	11	4	
2006-07	U. OF MAINE	H-EAST	40	16	27	43	-	34	-	-	-	-		-	-	-	-	-	
2007-08	MANCHESTER	AHL	67	25	58	83	-	34	-	-	-	-		4	0	3	3	0	
	LOS ANGELES	NHL	10	1	2	3	2	0	0	0	0	10		-	-	-	-	-	
2008-09	MANCHESTER	AHL	38	16	22	38	-	12	-	-	-	-		-	-	-	-	-	
	LOS ANGELES	NHL	40	4	12	16	-4	4	2	0	1	68		-	-	-	-	-	
2009-10	LOS ANGELES	NHL	41	3	3	6	-1	4	1	0	1	55		-	-	-	-	-	
	TAMPA BAY	NHL	19	3	6	9	-8	6	1	0	0	46		-	-	-	-	-	
2010-11	TAMPA BAY	NHL	81	17	34	51	5	10	3	0	1	196		18	6	11	17	2	
2011-12	TAMPA BAY	NHL	81	24	41	65	9	16	8	0	3	152		-	-	-	-	-	
	CANADA	WC	8	1	1	2	-	0	-	-	-	-		-	-	-	-	-	
2012-13	TAMPA BAY	NHL	48	11	25	36	-1	12	3	0	2	94		-	-	-	-	-	
TAMPA BAY TOTALS			229	55	106	161	5	44	15	0	6	488		18	6	11	17	2	
NHL TOTALS			320	63	123	186	2	52	18	0	8	621		18	6	11	17	2	

2012-2013 SEASON

Played in all 48 games with the Lightning, posting 11 goals and 36 points to go along with 12 penalty minutes...1 of 5 Lightning players to skate in all 48 games in 2012-13...Ranked 3rd on the team for goals, assists, points and shots on goal (94)...Tallied a season-high 2 goals on 4/11 vs. PIT...Skated in his 300th career NHL game on 3/16 vs. CAR...Recorded his 100th career NHL assist on 1/19 vs. WSH...Notched a career-high tying 3 assists in the Bolts season opener on 1/19 vs. WSH.

CAREER

2011-12 SEASON: Played in 81 games with the Lightning, collecting 24 goals and 65 points to go along with 16 penalty minutes...Set career highs in goals (24), assists (41), points (65), power-play goals (8), game-winning goals (3) and plus/minus (+9)...Ranked 1st on the Lightning in plus/minus, 2nd in assists, 3rd in goals and points...4th Lightning player to record 60 points in a season after not going drafted into the NHL (St. Louis/Boyle/Ciccarelli)...Recorded his 2nd career hat trick and a +4 rating on 4/7 at WPG...Registered a Lightning season-high and a career-high, 11-game point streak from 2/21 through 3/8...Named the NHL's Second Star of the Week for period ending 2/26, notching 3 goals and 7 assists in 4 games...**2010-11:** Posted 2nd-highest total for goals (17), assists (24) and points (51) in his career...Finished the season ranked tied for 2nd among all Lightning skaters with +5 rating...Also recorded a career-high 196 shots on goal, good for 4th on the club...Set a career-high (tie) 3-game goal scoring streak from 1/25 to 2/4 with a total of 4 goals in that span...Recorded his 1st NHL career multi-goal game on 2/1 vs. PHL...Notched his 1st career NHL hat trick on 2/23 against PHX...Had a season-high assist streak at 2 games on 5 separate occasions...Recorded 14 multi-point games after just recording 4 the previous season in 2009-10...Set new individual career-high record for most shots in a single game with 8 on 10/13 at MTL...Earned a season-high plus-3 rating twice during the season, on 3/14 at TOR and on 4/9 at CAR...**2011 PLAYOFFS:** Made his Stanley Cup Playoffs debut in Game 1 of the Eastern Conference Quarterfinal versus PIT...Registered 6 goals, 11 assists and 17 points, while appearing in all 18 Lightning playoff games...His point total ranked 3rd on the team...Had 1g-4a-5p in the ECFQ...Had 0g-6a-6p in the Eastern Conference Semifinal, with his 6 assists tying the franchise playoff record for most in a single postseason series...Recorded his 1st career postseason multi-goal game in Game 4 of the Eastern Conference Finals...Finished the ECF with 6g-1a-7p...Ranked 10th among all postseason skaters with 11 assists and 12th with 17 points...Recorded a multi-goal game in 2 of his team's final 4 playoff games...**2009-10:** Recorded 9 points, the 2nd-highest total of his career, in 19 games played after being acquired by the Lightning from Los Angeles on 3/3...Logged 16:05 in average ice time, good for 5th among Lightning forwards...Recorded the game-deciding goal in a 4-3 shootout win over OTT on 4/8...Played in his 100th career NHL game on 3/20 vs. WSH...Held 4 2-game point streaks...Scored his 1st Lightning goal on 3/6 vs. ATL on a penalty shot...Recorded his only multi-point game of the season (1g-1a-2p) on 3/6 vs. ATL...**2008-09:** Had 16 points (4g-12a-16p) and 4 penalty minutes in 40 games with the Kings and 38 points (16g-22a-38p) and 12 penalty minutes in 38 games with Manchester (AHL)...Had an NHL career-high 5-game point streak (2g-4a-6p) from 3/1 to 3/9...Recorded 2 assists on 3/9 vs. VAN...Recorded the game-winning goal on 3/7 vs. MIN...Recalled from Manchester on 2/23 (2nd call-up of the season)...Led Manchester with 16 goals and was 2nd with 38 points (16g-22a-38p) in 38 games at the time of his call-up...Assigned to Manchester on 1/18...Named to the 2009 Canadian AHL All-Star Team on 1/16 (2nd consecutive selection) and recorded 5 assists in the game(1/26 at Worcester)...In 2 all-star appearances with Manchester he had 8 points (3g-5a-8p), which tied an AHL record...Recorded 1st career multi-assist game 12/27 at PHX...Recorded 1st career multi-point game (1g-1a-2p) and was a plus-2 on 12/15 vs. SJS...Recorded an assist in his Kings season debut on 12/11 vs. STL...Recalled from Manchester on 12/10...**2007-08:** Had 3 points (1g-2a-3p) in 10 games with the Kings...Scored 1st career NHL goal on 2/15/08 vs. CGY...Notched 1st career NHL point with an assist 1/24/08 vs. ANA...Made NHL debut on 1/15 at EDM...Appeared in 67 regular season games with Manchester, recording 83 points (25g-58a-83p) and 34 penalty minutes...His 83 points and 58 assists led all AHL rookies (3rd and 4th overall respectively)...His 25 goals were tied for 2nd among AHL rookies...His 49 power-play goals and 36 power-play assists led all AHL rookies (both 2nd overall)...His 13 power-play goals was 2nd among AHL rookies...Named AHL Rookie of the Month for November 2007 after recording 17 points (5g-12a-17p) in 12 games...Named a starter for the Canadian AHL All-Star Team...Named MVP of the AHL's All-Star Classic after collecting a hat trick during regulation play and then scoring the decisive goal in a shootout as the Canadian AHL All-Stars edged the PlanetUSA AHL All-Stars, 9-8, on 1/28...Also appeared in 4 playoff games with Manchester, recording 3 points (0g-3a-3p)...**COLLEGE CAREER:** In 2006-07, he helped the University of Maine advance to the 2007 Frozen Four by recording 43 points (16g-27a-43p) in 40 games...He finished 3rd on the Black Bears in points and goals and his 27 assists led the team...Tied for 4th in the nation among rookies in points and was 5th in the nation among freshmen with an average of 1.07 points-per-game...Led the Black Bears and tied for 8th in the nation with 5 game-winning goals...Was named Hockey East Rookie of the Month 3 times (October, December and January), Hockey East Rookie of the Week twice and Hockey East Player of the Week once...His 43 points as a freshman ranked 10th all-time at the university and they were the most points scored by a freshman since the 1992-93 season...The 7th Black Bear to ever be named the Hockey East Rookie of the Year...Also named the Inside College Hockey Rookie of the Year...**JUNIOR CAREER:** In 2005-06, he recorded 71 points (19g-52a-71p) and 14 penalty minutes in 55 regular season games for Cedar Rapids (USHL)...His 71 points was tied for the team lead and tied for 3rd in the USHL...His 52 assists and 31 power-play assists led the USHL...



BE THE THUNDER™

16

BE THE THUNDER



His 19 goals tied for 3rd on Cedar Rapids...Had 11 points (3g-8a-11p) and 4 penalty minutes in 8 postseason games with Cedar Rapids...His 11 playoff points and 8 assists led the club...In 2004-05, he recorded 67 points (20g-47a-67p) and 22 penalty minutes in 58 regular season games with Cedar Rapids...His 67 points led the team and was 4th in the USHL...His 47 assists also led the club and was 2nd in the league...Had 14 points (5g-9a-14p) and 4 penalty minutes in 11 postseason games, leading Cedar Rapids to the Clark Cup Championship...His 14 playoff points were 1st on the team and 3rd in the USHL...His 9 playoff assists also led the club and was 2nd in the league...In 2003-04, he registered 46 points (21g-25a-46p) and 8 penalty minutes for Notre Dame (SIHL)...**INTERNATIONAL CAREER:** Represented Team Canada at the 2012 IIHF World Championships, collecting 1 goal and 2 points in 8 games during the tournament.*

TRANSACTIONS

Acquired by Tampa Bay with a third-round pick in the 2010 NHL Entry Draft from Los Angeles in exchange for Jeff Halpern on March 3, 2010...Signed by Los Angeles as a free agent on April 27, 2007.

NHL AND LIGHTNING FIRSTS

GAME:

NHL 1/15/08 at EDM

Lightning 3/4/10 at WSH

GOAL:

NHL 2/15/08 vs. CGY (Kiprusoff)

Lightning 3/6/10 vs. ATL (Hedberg)

ASSIST:

NHL 1/24/08 vs. ANA

Lightning 3/4/10 at WSH

CAREER HIGHLIGHTS

GOALS:

Game: 3 (2x, last - 4/7/12 vs. WPG)

Season: 24 (2011-12)

Multi-Goal Games: 5

In 2012-13: 1 (4/11/13 vs. PIT)

Hat Tricks: None

Streak: 3 (2x, last - 2/21-2/25/12; 3g)

In 2012-13: 2 (2x, last - 4/11-4/13/13; 3g)

ASSISTS:

Game: 3 (3x, last - 1/19/13 vs. WSH)

Season: 41 (2011-12)

Streak: 2 (2/26-3/8/12; 9a)

In 2012-13: 2 (2x, last - 3/24-3/26/13; 2a)

POINTS:

Game: 3 (10x, last - 2/16/13 at FLA)

1g-2a-3p

Season: 65 (2011-12)

Multi-Point Games: 42

In 2012-13: 9

Streak: 11 (2/16-3/8/12; 6g, 15a-21p)

In 2012-13: 1-3 (33.3%)

SHOOTOUT STATISTICS:

Career: 3-12 (25%)

In 2012-13: 0-0 (.000)

MOST PIM IN A GAME:

4 (10/22/10 vs. ATL)

MOST SHOTS IN A GAME:

8 (10/13/10 at MTL)

PURCELL VS. THE NHL

	GP	G	A	P	PIM
ANA	6	1	5	6	2
BOS	13	1	6	7	2
BUF	15	1	7	8	0
CGY	9	2	0	2	4
CAR	19	7	9	16	2
CHI	7	1	2	3	0
COL	2	0	1	1	0
CBJ	9	1	2	3	2
DAL	9	2	3	5	2
DET	9	0	1	1	0
EDM	6	0	1	1	0
FLA	19	4	8	12	2
LAK	2	0	1	1	0
MIN	8	2	0	2	0
MTL	12	1	6	7	2
NSH	5	2	1	3	0
NJD	13	1	3	4	2
NYI	12	0	8	8	0
NYR	14	1	7	8	0
OTT	13	2	3	5	2
PHI	14	5	8	13	2
PHX	14	4	3	7	0
PIT	14	5	5	10	6
SJS	9	4	4	8	2
STL	8	0	1	1	0
TBL	2	0	0	0	0
TOR	12	1	4	5	10
VAN	9	1	4	5	0
WSH	19	8	11	19	4
WPG	17	6	9	15	8



TOM PYATT

POSITION	Center	ACQUIRED	Signed as a free agent on July 6, 2011
HEIGHT	5-11	BORN	February 14, 1987 (Thunder Bay, Ontario)
WEIGHT	190	SEASON	NHL - 5th, Lightning - 3rd
SHOOTS	Left		

CAREER STATISTICS

CAREER STATISTICS

SEASON	TEAM	LEAGUE	REGULAR SEASON											PLAYOFFS					
			GP	G	A	P	+/-	PIM	PPG	SHG	GWG	S	GP	G	A	P	PIM		
2003-04	SAGINAW	OHL	67	9	9	18	-	21	-	-	-	-	-	-	-	-	-		
2004-05	SAGINAW	OHL	57	18	30	48	-	14	-	-	-	-	-	-	-	-	-		
	CANADA	WJ18-A	6	2	3	5	-	2	-	-	-	-	-	-	-	-	-		
2005-06	SAGINAW	OHL	58	24	29	53	-	29	-	-	-	-	-	4	1	2	3		
	CANADA	WJC-A	6	1	0	1	-	16	-	-	-	-	-	-	-	-	-		
2006-07	SAGINAW	OHL	58	43	38	81	-	18	-	-	-	-	-	6	3	5	8		
	HARTFORD	AHL	1	0	0	0	-	0	-	-	-	-	-	-	-	-	-		
	CANADA	WJC-A	6	1	3	4	-	2	-	-	-	-	-	-	-	-	-		
2007-08	HARTFORD	AHL	41	4	7	11	-	6	-	-	-	-	-	3	0	0	0		
	CHARLOTTE	ECHL	16	6	9	15	-	8	-	-	-	-	-	3	0	0	0		
2008-09	HARTFORD	AHL	73	15	22	37	-	22	-	-	-	-	-	4	0	0	0		
2009-10	MONTREAL	NHL	40	2	3	5	-5	10	0	0	0	48		18	2	2	4		
	HAMILTON	AHL	41	13	22	35	-	8	-	-	-	-	-	-	-	-	-		
2010-11	MONTREAL	NHL	61	2	5	7	-1	9	0	0	0	65		7	0	0	0		
2011-12	TAMPA BAY	NHL	74	12	7	19	-19	8	1	0	1	95		-	-	-	-		
2012-13	TAMPA BAY	NHL	43	8	8	16	5	12	0	0	1	60		-	-	-	-		
TAMPA BAY TOTALS			117	20	15	35	-14	20	1	0	2	155		-	-	-	-		
NHL TOTALS			218	24	23	47	-20	39	1	0	2	268		25	2	2	4		

2012-2013 SEASON

Played in 43 games with the Lightning, collecting 8 goals and 16 points to go along with a plus-5 rating and 12 penalty minutes...Set a new career-high in assists with 8 and plus/minus (plus-5)...Ranked 1st among Lightning forwards for blocked shots with 36...Recorded a career-high 3 assists and a plus-3 rating on 4/13 at WSH...Skated in his 200th career NHL game on 3/7 vs. WPG.

CAREER

2011-12 SEASON: Played in 74 games with the Lightning, recording 12 goals and 19 points to go along with eight penalty minutes...Ranked 6th on the Bolts in goals...Set career highs in games played, goals, assists (7), points, power play goals (1) and game-winning goals (1)...Recorded a NHL career-high 95 shots on goal...Ranked 2nd amongst team forwards with 52 blocked shots...Skated in a career-high 23:05 on 3/26 at PHI...Recorded his first career multi-goal game (2g) on 3/22 vs. EDM...Scored his 1st career game-winning goal and his 1st goal as a member of the Lightning on 11/26 vs. FLA...Earned his 1st point (assist) with Tampa Bay on 10/25 at BUF...Made his Bolts debut on 10/8 at BOS...**2010-11:** Played in his 1st full NHL season, appearing in 61 games with MTL...Tied a single-game career-high with 2 assists on 4/9 at TOR, which also matched a single-game career-best point total...**2011 PLAYOFFS:** Appeared in all 7 games with the Canadiens in the Eastern Conference Quarterfinal vs. BOS...Averaged 9:54 in ice time per game in the postseason...Also registered 7 shots on goal...**2009-10:** Played his 1st NHL game on 11/5 at BOS...Scored his 1st goal and registered his 1st 2-point game in the NHL on 2/10 vs. WSH...Set a personal-best with 2 assists on 3/2 at BOS...**2010 Playoffs:** Played his 1st NHL playoff game on 4/15 at WSH...Scored his 1st goal and registered his 1st assist on 5/6 vs. PIT...**2008-09:** Set AHL career-highs for games played (73), goals (15), assists (22), points (37) and penalty minutes (37) with the Hartford Wolf Pack...Tied for 6th on Hartford in goals and power play goals (4)...Played in his 100th career AHL game on 2/27 vs. Manchester...**2007-08:** Registered his 1st point as a professional on 10/6 vs. Bridgeport...Scored his 1st goal as a professional on 11/2 vs. Worcester...**2006-07:** Was awarded the William Hanley Trophy as the OHL's Most Sportsmanlike Player after accumulating just 18 penalty minutes...Played his 1st professional game with Hartford of the AHL on 4/6 at Worcester...**JUNIOR CAREER:** Led Saginaw (OHL) in points with 81 (43g-38a-81p) during the 2007-08 season...Represented the Western Conference in the 2007 OHL All-Star Classic...**2005-06:** Ranked 3rd on Saginaw in goals (24) and 4th in assists (29) and points (53)...Named the best defensive forward in the 2005-2006 OHL Western Conference Poll...Named Western Conference MVP at the 2006 OHL All-Star Classic...**2004-05:** Appeared in 57 games with Saginaw, collecting 18 goals and 30 assists...Ranked 3rd on the team in goals, assists and points (48)...Tallied 6 power-play goals, tied for 2nd on the team...**2003-04:** Appeared in 67 games with Saginaw (OHL), collecting 9 goals and 9 assists for 18 points, along with 21 penalty minutes...Nominated for the William Hanley Trophy as the Most Sportsmanlike Player in the OHL...**INTERNATIONAL CAREER:** Represented Canada at the World Jr. Championships in back-to-back years (2006, 2007)...Was named an assistant captain on the 2007 Canadian World Junior team that captured the gold medal...Captured the gold medal at the World Junior Championships with Team Canada, tallying 1 goal and 16 penalty minutes in 6 games.



TRANSACTIONS

Signed by Tampa Bay as a free agent on July 6, 2011...Acquired by Montreal with Scott Gomez and Mike Busto from NY Rangers in exchange for Christopher Higgins, Ryan McDonagh, Doug Janik and Pavel Valenchenko on June 30, 2009...Selected by NY Rangers in the fourth round, 107th overall, at the 2005 NHL Entry Draft.

NHL AND LIGHTNING FIRSTS

GAME:

NHL 11/5/09 at BOS
Lightning 10/8/11 at BOS

GOAL:

NHL 2/10/10 vs. WSH (Neuvirth)
Lightning 11/26/11 vs. FLA (Markstrom)

ASSIST:

NHL 2/10/10 vs. WSH
Lightning 10/25/11 at BUF

CAREER HIGHLIGHTS

GOALS:

Game: 2 (3/22/12 vs. EDM)
Season: 12 (2011-12)
Multi-Goal Games: 1
In 2012-13: None
Hat Tricks: None
Streak: 3 (3/22-3/26/12)
In 2012-13: 2 (2 times; last - 4/2-4/4/13, 2g)

ASSISTS:

Game: 3 (4/13/13 at WSH)
Season: 8 (2012-13)
Streak: 2 (1/29-2/1/13, 2a)
In 2012-13: 2 (1/29-2/1/13, 2a)

POINTS:

Game: 3 (4/13/13 at WSH, 0g-3a-3p)
Season: 19 (2012-13)
Multi-Point Games: 7
In 2012-13: 2
Streak: 2 (2 times; last - 4/2-4/4/13, 2g)
In 2012-13: 2 (2 times; last - 4/2-4/4/13, 2g)

SHOOTOUT STATISTICS:

Career: 0-2 (0.0%)
In 2012-13: 0-0 (.000)

MOST PIM IN A GAME:


5 (4/9/11 vs. BUF)

MOST SHOTS IN A GAME:

7 (2/10/10 vs. WSH)

PYATT VS. THE NHL

	GP	G	A	P	PIM
ANA	2	0	0	0	2
BOS	13	2	2	4	5
BUF	17	1	1	2	2
CGY	3	1	0	1	0
CAR	14	3	2	5	0
CHI	2	0	0	0	0
COL	1	0	0	0	0
CBJ	2	0	0	0	0
DAL	1	0	1	1	0
DET	3	0	0	0	0
EDM	3	2	0	2	0
FLA	15	3	2	5	8
LAK	3	0	0	0	2
MIN	3	1	0	1	2
MTL	6	0	1	1	0
NSH	3	0	0	0	2
NJD	13	1	0	1	0
NYI	10	1	0	1	0
NYR	11	2	0	2	2
OTT	12	1	2	3	0
PHI	12	1	1	3	0
PHX	2	0	0	0	0
PIT	12	1	1	2	2
SJS	4	0	0	0	2
STL	3	0	0	0	0
TBL	0	0	0	0	0
TOR	15	0	3	3	6
VAN	2	0	0	0	0
WSH	14	3	6	9	2
WPG	12	0	1	1	2



SAMI SALO

POSITION	Defense	ACQUIRED	Signed as a free agent on July 1, 2012
HEIGHT	6-3	BORN	September 2, 1974 (Turku, Finland)
WEIGHT	202	SEASON	NHL - 15th, Lightning - 2nd
SHOOTS	Right		

CAREER STATISTICS

CAREER STATISTICS			REGULAR SEASON											PLAYOFFS				
SEASON	TEAM	LEAGUE	GP	G	A	P	+/-	PIM	PPG	SHG	GWG	S	GP	G	A	P	PIM	
1995-96	TPS TURKU	SM-LIIGA	47	7	14	21	-	32	-	-	-	-	11	1	3	4	8	
1996-97	TPS TURKU	SM-LIIGA	48	9	6	15	-	10	-	-	-	-	10	2	3	5	4	
1997-98	JOKERIT	SM-LIIGA	35	3	5	8	-	10	-	-	-	-	8	0	1	1	2	
1998-99	OTTAWA	NHL	61	7	12	19	20	24	2	0	1	106	4	0	0	0	0	
	DETROIT	IHL	5	0	2	2	-	0	-	-	-	-	-	-	-	-	-	
1999-00	OTTAWA	NHL	37	6	8	14	6	2	3	0	1	85	6	1	1	2	0	
2000-01	OTTAWA	NHL	31	2	16	18	9	10	1	0	0	61	4	0	0	0	0	
2001-02	OTTAWA	NHL	66	4	14	18	1	14	1	1	2	122	12	2	1	3	4	
2002-03	VANCOUVER	NHL	79	9	21	30	9	10	4	0	1	126	12	1	3	4	0	
2003-04	VANCOUVER	NHL	74	7	19	26	8	22	5	0	2	143	7	1	2	3	2	
2004-05	FROLUNDA	ELITSERIEN	41	6	8	14	-	18	-	-	-	-	14	1	6	7	2	
2005-06	VANCOUVER	NHL	59	10	23	33	9	38	9	0	2	140	-	-	-	-	-	
2006-07	VANCOUVER	NHL	67	14	23	37	21	26	5	0	6	143	10	0	1	1	4	
2007-08	VANCOUVER	NHL	63	8	17	25	8	38	6	0	1	122	-	-	-	-	-	
2008-09	VANCOUVER	NHL	60	5	20	25	5	26	5	0	2	110	7	3	4	7	2	
2009-10	VANCOUVER	NHL	68	9	19	28	14	18	6	0	3	119	12	1	5	6	2	
2010-11	MANITOBA	AHL	3	2	0	2	-	2	-	-	-	-	-	-	-	-	-	
	VANCOUVER	NHL	27	3	4	7	-3	14	1	0	0	39	21	3	2	5	2	
2011-12	VANCOUVER	NHL	69	9	16	25	7	10	7	0	3	136	5	0	0	0	2	
2012-13	TAMPA BAY	NHL	46	2	15	17	5	16	1	0	0	48	-	-	-	-	-	
TAMPA BAY TOTALS			46	2	15	17	5	16	1	0	0	48	-	-	-	-	-	
NHL TOTALS			807	95	227	322	119	268	56	1	24	1500	100	12	19	31	18	

2012-2013 SEASON

Played in 46 games in his 1st season with the Lightning, recording 2 goals and 17 points to go along with 16 penalty minutes...Both of his goals came against the Montreal Canadiens (2/12 & 3/9)... Ranked tied for 2nd on the team with a +5 rating...Ranked 3rd on the Lightning defense for points, assists (15) and average time on ice (20:53)...Ranked 1st among Tampa Bay defensemen with 6 power play assists...Registered a 3-game point streak from 1/22-1/27, notching 5 assists during that stretch...Skated in his 800th career NHL game on 4/13 at WSH...Tied the Lightning single game record with a +5 rating on 1/25 vs. OTT.

CAREER

2011-12 SEASON: Played in 69 games with the Vancouver Canucks, collecting 9 goals and 25 points to go with 10 penalty minutes...Ranked 1st on the Canucks defense in power play goals (7) and game-winning goals (3)...Notched a season-best 24:54 TOI on 2/28 vs. PHX...Registered his 300th career NHL point on 2/20 at EDM...Recorded goals in back-to-back games (2/18 & 2/19)... Set the Canucks defenseman franchise record for most game-winning goals (20) on 1/25 at PHX, surpassing Mattias Ohlund...Notched a season-high 3-game point streak (10/20-10/25, 1 goal, 2 assists)...Recorded a season-high 2 goals on 10/15 at EDM and also chipped in with an assist for a season-high 3-point night. **2012 Playoffs:** Skated in 5 postseason games, recording 2 penalty minutes...**2010-11:** Played in a 27 games with the Canucks, registering 3 goals and 7 points to go along with 14 penalty minutes...Missed 52 games due to injury...Played in 3 games with the Manitoba Moose (AHL), collecting 2 goals and 2 penalty minutes during a conditioning stint...**2011 Playoffs:** Appeared in 21 playoff games with the Canucks, recording 3 goals and 5 points with 2 penalty minutes...Set a franchise record for the fastest 2 goals scored by a single player in the postseason (16 seconds apart) on 5/22 at SJS...Registered an average of 19:13 in TOI per game during his 10th playoffs...Tied his career-high with 3 playoff goals...Helped guide the Canucks to the Stanley Cup finals, losing in Game 7 against the Bruins. **2009-10:** Played in 68 games with the Canucks, posting 9 goals and 28 points to go along with 18 penalty minutes and a +14 rating...Averaged 20:40 TOI per game...Notched his 8th career OT-winning goal on 4/4 vs. MIN...Missed 4 games due to a groin injury 1/23-1/30...Established a 3-game scoring streak (1/13-1/20, 1 goal, 3 assists)...Appeared in his 600th career game on 10/5 vs. CBJ. **2010 Playoffs:** Appeared in 12 playoff games, recording 1 goal and 6 points and 2 penalty minutes...**2008-09:** Appeared in 60 games with Vancouver, recording 5 goals and 25 points with 26 penalty minutes...**2009 Playoffs:** Skated in 7 playoff games, notching a career-best 7 points, including tying his career-high with 3 playoff goals...Recorded 2 game-winning tallies during the postseason...**2007-08:** Played in 63 games with the Canucks, collecting 8 goals and 25 points with a career-high 38 penalty minutes...Recorded 6 power play goals...Tallied a career-high tying 3 assists on 3/6 vs. NSH. **2006-07:** Played in 67 games with Vancouver, establishing career-highs in goals (14), points (37) and game-winning goals (6)...Tied his career-highs in shots with 143 and assists with 23...Scored the game-winning OT goal and added an assist on 10/20 at STL...**2007 Playoffs:** Appeared in 10 playoff games, recording 1 assist and 4 penalty minutes...**2005-06:** Played in 59 games with the Canucks, tying his career-high in assists (23) and penalty minutes (38)...Established a career-high with 9 power play goals...Recorded a 3-point game, including the game-tying goal at 19:30 of the 3rd period on 1/7 vs. CGY...Scored 2 goals, including the game-winner on 11/20 at ANA...**2004-05:** Played in 41 games for Frolunda of Elitserien during the NHL lockout, posting 6 goals and 14 points...Skated in 14 playoff games, registering a goal and 7 points with 2 penalty minutes...**2003-04:** Skated in 74 games with the Canucks, tallying 7 goals and 26 points to go with 22 penalty minutes...Tied his career-best with 143 shots on goal...Recorded a 4-game assist streak from 1/19-1/27...Scored the game-winning goal in overtime on 11/20 vs. CHI. **2004 Playoffs:** Appeared in 11 playoff games, recording 1 goal and 3 points with 4 penalty minutes...**2002-03:** Played in his 1st season with the Canucks, appearing in a career-high 79 games and posting 9 goals and 30 points with 10 penalty minutes...Registered a 4-game point streak (1/14-1/19, 2 goals, 2 assists)...Made his Vancouver debut on 10/10 at CGY. **2003 Playoffs:** Appeared in 12 playoff games, recording 2 goals and 3 points with 4 penalty minutes...**2001-02:** Played in 66 games with the Ottawa Senators, posting 4 goals and 18 points with 14 penalty minutes...Scored his 1st career shorthanded goal on 12/18 at CAR. **2002**



BE THE THUNDER™



Playoffs: Appeared in 12 postseason games, recording 2 goals and 3 points. **2000-01:** Played in 31 games with Ottawa, registering 2 goals and 18 points to go along with 10 penalty minutes. **2001 Playoffs:** Skated in 4 playoff games but was held scoreless. **1999-00:** Played in 37 games with the Senators, recording 6 goals and 14 points with 2 penalty minutes. 3 of his 6 goals were scored on the power play. **2000 Playoffs:** Appeared in 6 playoff games, notching a goal and 2 points. Scored Ottawa's 1st goal of series against TOR on 4/15 and notched 1st playoff assist on 4/24. Appeared in 6 playoff games, notching a goal and 2 points. **1998-99:** Played his 1st season in the NHL, skating in 61 games with Ottawa, tallying 7 goals and 19 points with a +20 rating. Recorded 1st career hat trick on 3/30 vs. PIT. **International:** Played in 6 games for Finland at the 2010 Winter Olympics in Vancouver, posting a goal and 2 points and won the Bronze Medal. **2006:** Appeared in 6 games for Finland at the 2006 Winter Olympics in Italy, recording a goal and 4 points and the Silver Medal. Played in 6 games for Finland at the World Cup, notching 1 assist and won a Silver Medal in the championship game held in Toronto. Played in 7 games with Finland at the World Championships held in the Czech Republic, recording 3 assists. **2002:** Skated in 4 games with Finland and was held scoreless at the Winter Olympics held in Salt Lake City. **2001:** Played in 9 games with Finland at the World Championships, notching 3 goals and 9 points and won a Silver Medal.

TRANSACTIONS

Signed as a free agent by Tampa Bay on July 1, 2012. Traded to Vancouver from Ottawa on September 21, 2002. Signed as a free agent by Ottawa on July 18, 1998.

NHL AND LIGHTNING FIRSTS

GAME:	GOAL:	ASSIST:
NHL 10/10/98 at COL	NHL 1/21/99 at BOS (Dafoe)	NHL 11/23/98 vs. VAN
Lightning 1/19/13 vs. WSH	Lightning 2/12/13 vs. MTL (Price)	Lightning 1/22/13 at CAR

CAREER HIGHLIGHTS

GOALS:

Game:	3 (3/30/99 at PIT)
Season:	14 (2006-07)
Multi-Goal Games:	4 (last; 10/15/12 at EDM)
In 2012-13:	0
Hat Tricks:	3/30/99 at PIT
Streak:	3 (3/6-3/11/00, 3g)
In 2012-13:	None

ASSISTS:

Game:	3 (3 times; last - 3/6/08 vs. NSH)
Season:	23 (2005-06 and 2006-07)
Streak:	4 (4 times; last - 2/5-2/10/08, 4a)
In 2012-13:	3 (1/22-1/27/13, 5a)

POINTS:

Game:	3 (7 times; last - 10/15/11 vs. EDM, 2g-1a-3p)
Season:	37 (2006-07)
Multi-Point Games:	47
In 2012-13:	3
Streak:	5 (3/2-3/10/99, 1g-4a-5p)
In 2012-13:	3 (1/22-1/27/13, 0g-5a-5p)

SHOOTOUT STATISTICS:

Career:	0-1 (0.0%)
In 2012-13:	0-0 (.000)

MOST PIM IN A GAME:

15 (10/13/08 vs. BUF)

MOST SHOTS IN A GAME:

5 (2 times; last - 3/7/11 vs. WSH)

SALO VS. THE NHL

	GP	G	A	P	PIM
ANA	30	3	6	9	14
BOS	26	2	3	5	8
BUF	18	1	5	6	2
CGY	49	9	11	20	16
CAR	21	2	9	11	2
CHI	27	2	9	11	4
COL	52	4	14	18	22
CBJ	32	8	14	22	10
DAL	32	2	6	8	18
DET	34	5	8	13	10
EDM	42	8	11	19	22
FLA	20	1	4	5	2
LAK	31	3	9	12	4
MIN	47	7	11	18	16
MTL	28	4	6	10	4
NSH	32	5	9	14	6
NJD	17	1	2	3	8
NYI	19	2	3	5	8
NYR	18	0	7	7	4
OTT	13	1	11	12	2
PHI	20	1	7	8	8
PHX	37	5	13	18	14
PIT	19	4	7	11	6
SJS	26	1	5	6	4
STL	32	2	7	9	14
TBL	16	4	4	8	6
TOR	25	6	5	11	12
VAN	5	1	2	3	0
WSH	20	1	8	9	12
WPG	19	0	11	11	10



MARTIN ST. LOUIS

POSITION Right Wing

ACQUIRED Signed as a free agent on July 31, 2000.

HEIGHT 5-8

BORN June 18, 1975 (Laval, Quebec)

WEIGHT 183

SEASON NHL - 15th, Lightning - 13th

SHOOTS Left

CAREER STATISTICS

SEASON	TEAM	LEAGUE	REGULAR SEASON											PLAYOFFS					
			GP	G	A	P	+/-	PIM	PPG	SHG	GWG	S		GP	G	A	P	PIM	
1993-94	VERMONT	ECAC	33	15	36	51	-	24	-	-	-	-		-	-	-	-	-	
1994-95	VERMONT	ECAC	35	23	48	71	-	36	-	-	-	-		-	-	-	-	-	
1995-96	VERMONT	ECAC	35	29	56	85	-	38	-	-	-	-		-	-	-	-	-	
1996-97	VERMONT	ECAC	36	24	36	60	-	65	-	-	-	-		-	-	-	-	-	
1997-98	CLEVELAND	IHL	56	16	34	50	-	24	-	-	-	-		-	-	-	-	-	
	SAINT JOHN	AHL	25	15	11	26	-	20	-	-	-	-		20	5	15	20	16	
1998-99	CALGARY	NHL	13	1	1	2	-2	10	0	0	0	14		-	-	-	-	-	
	SAINT JOHN	AHL	53	28	34	62	-	30	-	-	-	-		7	4	4	8	2	
1999-00	CALGARY	NHL	56	3	15	18	-5	22	0	0	1	73		-	-	-	-	-	
	SAINT JOHN	AHL	17	15	11	26	-	14	-	-	-	-		-	-	-	-	-	
2000-01	TAMPA BAY	NHL	78	18	22	40	-4	12	3	3	4	141		-	-	-	-	-	
2001-02	TAMPA BAY	NHL	53	16	19	35	4	20	6	1	2	105		-	-	-	-	-	
2002-03	TAMPA BAY	NHL	82	33	37	70	10	32	12	3	5	201		11	7	5	12	0	
2003-04	TAMPA BAY	NHL	82	38	56	94	35	24	8	8	7	212		23	9	15	24	14	
	CANADA	W-CUP	6	2	2	4	-	0	-	-	-	-		-	-	-	-	-	
2004-05	LAUSANNE	SWISS	23	9	16	25	-	16	-	-	-	-		-	-	-	-	-	
2005-06	TAMPA BAY	NHL	80	31	30	61	-3	38	9	3	7	221		5	4	0	4	2	
	CANADA	OLYMPICS	6	2	1	3	-	0	-	-	-	-		-	-	-	-	-	
2006-07	TAMPA BAY	NHL	82	43	59	102	7	28	14	5	7	273		6	3	5	8	8	
2007-08	TAMPA BAY	NHL	82	25	58	83	-23	26	10	2	5	241		-	-	-	-	-	
	CANADA	W-C-A	9	2	8	10	-	0	-	-	-	-		-	-	-	-	-	
2008-09	TAMPA BAY	NHL	82	30	50	80	4	14	2	3	7	262		-	-	-	-	-	
	CANADA	W-C-A	9	4	11	15	-	2	-	-	-	-		-	-	-	-	-	
2009-10	TAMPA BAY	NHL	82	29	65	94	-8	12	7	1	7	242		-	-	-	-	-	
2010-11	TAMPA BAY	NHL	82	31	68	99	0	12	4	0	7	254		18	10	10	20	4	
2011-12	TAMPA BAY	NHL	77	25	49	74	-3	16	4	0	3	185		-	-	-	-	-	
2012-13	TAMPA BAY	NHL	48	17	43	60	0	14	3	0	2	112		-	-	-	-	-	
TAMPA BAY TOTALS			910	336	556	892	19	248	82	29	63	2449		63	33	35	68	28	
NHL TOTALS			979	340	572	912	12	280	87	28	60	2536		63	33	35	68	28	

2012-2013 SEASON

Played in all 48 games with the Lightning, collecting 17 goals and 60 points to go along with 14 penalty minutes...Led the NHL for scoring with 60 points, winning his 2nd career Art Ross Trophy...Finalist for the Lady Byng Trophy and Ted Lindsay Award...Became the oldest player in NHL history at 37 years old to win the Art Ross Trophy...Ranked 1st in the NHL with 43 assists...Became only 1 of 3 players in NHL history to average 1.25 or more points in a season in the NHL at 37 or older (Mario Lemieux & Gordie Howe)...Ranked 5th in the NHL in power play assists with 17...Recorded his 7th career hat trick on 4/24 vs. TOR...Tallied his 900th career NHL point on 4/9 vs. OTT...1 of only 2 players during the season to not have consecutive point-less games (Chris Kunitz)...Recorded a 6-game assist streak, the 4th longest in the NHL during the season, from 3/2-3/12 (2 goals, 9 assists).

CAREER

2011-12 SEASON: Played in 77 games with the Lightning, recording 25 goals and 74 points to go along with 16 penalty minutes...Ranked 1st on the club in assists (49), 2nd in goals and points...Led all Lightning skaters in takeaways with 66...Extended his franchise record for most consecutive seasons with at least 70 points (8 straight seasons)...Ranked 2nd in the NHL for average time on ice amongst forwards (22:37)...Recorded 2 hat tricks: 2/4 vs. FLA and 2/26 at NJ...Registered his 500th assist with the Lightning on 2/26 at NJ...Played in his 900th career NHL game on 2/4 vs. FLA...Collected his 800th career NHL point on 12/6 at NYL...Tallied his 300th goal as a Bolt on 11/26 vs. FLA...Recorded a season-high, 9-game point streak from 1/13 through 2/4 (6g, 10a)...**2010-11:** Ranked 2nd in the NHL with 68 assists and 99 points...His 99 points were the second-highest total of his career, while his assist total marked a career-high and tied the single-season franchise record previously held solely by Brad Richards...Led the NHL with 37 power-play assists and was 2nd with 41 power-play points...Recorded his 8th straight 25-goal season...Shared the NHL lead with 52 points recorded at home...Registered his 750th career point on 2/23 vs. PHX...Had 2 9-game point streaks, including 1 to finish the regular season...Paired with teammate Steven Stamkos to record a combined 190 points, which was the 2nd-highest total among league teammate pairs...Extended the NHL's 4th-longest active consecutive games played streak to 472 games, as he appeared in all 82 games for the 5th straight season...Recorded 29 multi-point games throughout the season, which were 3rd-most among all NHL skaters behind Corey Perry (30) and Daniel Sedin (32)...Made his 6th consecutive appearance in the NHL All-Star Game, which accounts for the 2nd-most appearances among active players behind only Niklas Lidstrom...Was 1 of 13 players on the season to record a league-best 5-point game...Took home the Lady Byng Trophy for the 2nd consecutive year at the 2011 NHL Awards Show in Las Vegas...Was also nominated as a finalist for the Hart Memorial Trophy...**2011 PLAYOFFS:** Made his 1st playoff appearance since 2006-07...Had 4g-4a-8p in the ECF...Ranked 3rd among all playoff skaters with 10 goals...Ranked 4th on the team with 10 assists and was 3rd among all postseason skaters with 20 points...Finished 2nd among all playoff skaters with 4 power-play goals...Tied for 1st among all playoff skaters with 11 power-play points...Was 3rd on the team with 11 takeaways...Had 2g-3a-5p in the ECF...Recorded 4g-3a-7p in the ECF...**2009-10:** Served as alternate captain...Was awarded the Lady Byng Trophy...



BE THE THUNDER™



Was 1 of 3 Lightning players to appear in all 82 games...Ranked 2nd on the team and 5th in the NHL with 94 points, matching the 2nd-highest total of his career...Led the team and finished 5th in the league with a career-high 65 assists...Was tied for 3rd in the NHL with 7 game-winning goals, tying a career-high...Ranked 1st in the league in power-play assists with 30...Recorded his 7th consecutive season with at least 25 goals...Was 1st on the team with 62 takeaways...Finished 3rd among all NHL forwards in average ice time with 21:48...Recorded at least 50 assists for the 4th consecutive season, also marking the 5th time in the last 6 seasons...Had 4 multi-goal games, each with 2 tallies apiece...Recorded 3 assists in 1 game on 3 separate occasions...Notched 26 multi-point games, including 8 contests with 3 points and 18 contests with 2 points...Combined with Steven Stamkos to score 80 goals, which ranked 3rd in the NHL among teammate goal-scoring tandems...Appeared in his 750th career game on 2/13 at NYI and registered his 650th career point on 2/9 against VAN...His 2nd 11-game point streak of the season spanned from 12/18 to 1/12 (6-11-17)...Tied a franchise record with a 10-game assist streak from 10/6 to 10/31 (12a)...Held 2 11-game point streaks including 1 to open the season from 10/3 to 10/31 (3-12-15) which set a franchise record at the time...Was the only NHL player to have scored at least 1 point through the 1st 11 games of the regular season...**2008-09:** Recorded 30 goals and 80 points in 82 games with Tampa Bay...Was 1 of 2 Lightning players to appear in all 82 games, the 3rd consecutive season without missing a game...Led TBL in goals with 30 and now has 30 goals or more in 5 of the previous 6 seasons...Also led the team in assists with 50 and points...Was tied for 2nd on the club in plus/minus with a plus-4 rating...Ranked 3rd on the team, 1st among forwards, in average ice time with 21:17 (t-11th in the NHL among forwards)...Led the team in takeaways with 74...Made his 5th career NHL All-Star Game appearance...Had a season best 9-game point streak from 3/6 to 3/24 with 6 goals and 6 assists...**2007-08:** Was the only Lightning player to appear in all 82 games, setting a career-high in consecutive games played with 227 (11/17/05-4/5/08)...Averaged a career-best 24.17 in ice time per game, leading all NHL forwards...Recorded 25 goals and 83 points with the Lightning...Led the Lightning in assists, shorthanded goals (2), was tied for the lead in power-play goals (10) and was 2nd in goals and points...Led the Lightning in takeaways with 65...Was tied for 7th in the NHL in assists...Went to the NHL All-Star Game for the 4th time...Recorded his 500th career point with a power-play goal and added an assist 3/19 at BUF...Recorded 2 assists in 13:46 of ice time in the All-Star Game...Recorded 5 assists in the 1st 2 games of the season...**2006-07:** Was named to the NHL's postseason Second All-Star Team...Set career highs with 43 goals, 59 assists and 102 points...Tied the franchise record with 7 game-winning goals during the year...His 59 assists were the most in franchise history by a right wing...Established a career-high 14 power-play goals...He reached the 40-goal plateau for the 1st time in his career 3/22 vs. NJD...Tied the franchise record for road points in a season with his 47th on 2/22 at ATL...Played in his 500th career game 2/9 at NYR...Scored the 1st goal in franchise history during the All-Star Game...Was selected to represent the Eastern Conference for a franchise record 3rd time...Had his career-high 10-game assist streak snapped on 1/18 at NJD...Scored his 1st career shootout goal, the game-winner, on 1/7 at PIT...Had his career-best tying 5-game goal streak snapped on 12/23 vs. NYR...Played in his 400th game with the Lightning on 11/28 vs. WSH, the 9th player to reach the milestone with the Lightning...Was named NHL's 1st Star of the Week of the period ending 11/26/06 after leading all NHL scorers for the week (4-5-9)...Broke his own franchise record for fastest 3 goals as he scored a hat trick in 6:17 during the 2nd period 10/26 vs. CAR, the 2nd time in franchise history a player scored 3 goals in a period...**2007 PLAYOFFS:** Tied the franchise record for highest plus/minus rating in a series with a plus-6...Had a multi-point game in 3 of the 6 games during the series...Had a goal and an assist and led the team with 32:36 of ice time in Game 4 vs. NJD...Tied the franchise record for points and assists in a game with 3 and was a plus-2 in Game 3 vs. NJD...Scored a power-play goal and added an assist with a plus-3 rating while logging 28:07 of ice time in Game 1...**2005-06:** Scored his 7th game winner of the season (OT) and recorded an assist as he recorded his 299th and 300th points with the Lightning on 4/15 vs. CAR...Netted his 20th goal of the season, his 3rd consecutive 20-goal season, on 3/13 at MTL...Had a 4-game goal streak from 11/30 to 12/10 and a 6-game point streak from 11/25 to 12/10 (5-4-9)...**2006 PLAYOFFS:** Scored a goal in Games 2, 3 and 4 (4-4-4), including scoring 2 goals in Game 2...Skated more than 20 minutes of ice time in all games during the series...Scored the Lightning's 1st goal of the game and had 4 shots on goal in Game 3...**2004-05:** Played in 23 games with Lausanne of the Swiss league and scored 9 goals while adding 16 assists and 16 penalty minutes...Ranked 5th on the team in points, 3rd in goals and 4th in assists...**2003-04:** Appeared in all 82 games with 38-56-94, a career best at the time...Was awarded the Hart Trophy, the Art Ross Trophy, Lester B. Pearson Award, and the Bud Light Plus/Minus Award...Led the Lightning in goals, assists, points, plus/minus, shorthanded goals, game-winning goals, and led all Lightning forwards in ice time...Finished 1st in the NHL in points, plus/minus, and shorthanded goals, tied for 1st in assists and 4th in goals...Scored his team record 8th SHG and team record 7th game-winning goal of the season 4/1 vs. FLA...Recorded 2 assists extending a point streak to 13 games and tying the franchise record for longest point streak (Brian Bradley, 1992-93)...Netted his 100th career goal, his 29th of the season on 2/17 vs. PHI...Scored the game-winner while short handed 2/14 vs. FLA, tying the record for most shorthanded goals in franchise history (14, Rob Zamuner) and for most game-winning goals in a season (6, Fedotenko - 2002-03 and Bradley - 1992-93)...Tied and surpassed Chris Gratton for 4th in all-time Lightning goals on 1/24 at CGY...Gratton had 88 and St. Louis scored his 87th, 88th, and 89th for his 3rd career hat trick, his 2nd of the season, while earning a 4-point game 1/24 at CGY...Scored his 1st hat trick of the season, the 2nd of his career on 1/15 vs. CAR...His 3 goals in 1 period tied Mikael Renberg (3/21/98 vs. FLA) for most goals in a period...His 3 goals came in 9:43, setting a new franchise record for fastest 3 goals, previously held by Renberg (14:50, 3/21/98 vs. FLA)...Had 3 short-handed points (2-1-3) on 12/27 vs. BOS to become the 1st Lightning player to record 3 in 1 game and to tie Rob Zamuner for most Lightning short-handed goals in a season (4)...Registered his 100th career assist 10/25 vs. MIN...**2004 PLAYOFFS:** Appeared in all 23 games recording 9 goals and 24 points with 3 power-play goals and 3 game-winning goals...Set career highs in games played, goals, assists, points, plus/minus, penalty minutes, power play goals, and time on ice...Set a new Lightning record for most overtime goals in a post-season game with 2, for most assists in a post-season with 15, and most points in a post-season with 24...Established a new franchise record for most assists in a series with 6 in the ECF vs. MTL and the ECF vs. PHI...Scored the game-winning goal in overtime to send the series to Game 7 and added an assist in Game 6 vs. CGY...Scored his 8th goal of the playoffs in Game 5 vs. ECF...Had a goal (7) and an assist (14) in Game 2 vs. CGY...Had 3 assists, tying the Lightning record for assists in a playoff game, in Game 1 vs. MTL...Scored the game-winning/series clinching goal in overtime in Game 5 on 4/16 vs. NYI...Tallied his 3rd goal of the playoffs, his 3rd career shorthanded playoff goal, 4/14 at NYI in Game 4...Scored 2 goals in Game 3 on 4/12 on Long Island tying his career best for goals in a game (4/16/03 at WSH) and tied the Lightning playoff record for goals in a game...**2002-03:** Was 1 of 3 Lightning players to appear in all 82 games...Named to the 2003 All-Star Game (1st All-Star appearance)...Won individual puck control competition and finished 2nd in fastest skater competition at SuperSkill Event during 2003 All-Star Weekend...Skated 16:07 of ice time with 4 shots on goal during All-Star Game...Led team in plus-minus...Tied for team lead in goals (33)...Ranked 2nd on team in power-play goals (12) and game-winning goals with 5...Was only the 3rd player in team history to register a plus-10 or-better plus/minus rating (Bill Houlder +16 in 1996-97; Rob Zamuner +11 in 1995-96)...Finished season tied for 1st in the NHL in game-tying goals (3), tied for 7th in shorthanded goals (3), tied for 18th in even strength assists (29), tied for 19th in even strength points (47), tied for 20th in goals, and tied for 20th in power-play goals...Recorded 100th career point 10/18 vs. ATL with an assist...Scored 20th goal of the season 1/2 at CGY (3rd fastest player in franchise history to reach 20-goal mark; Chris Kontos 27 games, Brian Bradley 30 games)...Netted 1st career hat trick vs. CAR on 1/30...**2003 PLAYOFFS:** Led the Lightning and finished tied for 17th in playoff scoring with 12 points in 11 games...Led the Lightning and tied for 4th in the NHL with 7 goals...Recorded 1st playoff point with assist on Lightning's 1st goal in Game 2 vs. WSH on 4/12...Scored 3rd consecutive game-winner at 4:03 of 3 OT in Game 6 at WSH on 4/20 to clinch the Lightning's first series victory...**2001-02:** Missed 26 games with a broken leg, 2 with a concussion and 1 with a bruised heel...Led team in plus-minus with a plus-4...Was 3rd on team with 6 power-play goals...Placed on Injured Reserve on 1/24 and activated off IR on 4/3...Assisted on game's 2nd goal 4/3 at WSH, 1st game back from a broken leg...**2000-01:** Appeared in 78

games, scoring 18 goals and 40 points...Tied for 10th in the NHL in shorthanded goals with 3...34-of-40 points came after start of December...Led team in shorthanded goals...Tied for team lead with 4 game-winning tallies...Made Lightning debut vs. NYI on opening night (10/6/00)...Registered 1st Lightning point with an assist vs. VAN on 10/8/00...Scored 1st goal of the season with a shorthanded goal on 11/22/00 vs. ATL (1st career shorthanded goal)...**1999-00:** Started the season with Saint John of the AHL, played his 1st game with CGY on 11/19/99 vs. DET...Recorded a goal and an assist, his (1st career multi-point game), on 12/4/99 at NJD...Recorded his 1st career 2-goal game on 3/1/00 vs. PIT...**1998-99:** Split the season between CGY and Saint John...Made his NHL debut, appearing in 13 games with CGY...Played his 1st NHL game on 10/9/98 vs. SJS...Scored his 1st NHL goal 10/20/98 at DAL...Recorded his 1st NHL assist 10/23/98 at NSH...Appeared in 53 games for Saint John, leading the team in goals (28) and points (62), and ranking 2nd in assists (34)...Played in 7 AHL Playoff games, recording 8 points...**1997-98:** Made his pro debut, splitting the season between Cleveland of the IHL and Saint John of the AHL...Finished tied for 4th in points (50) on Cleveland despite only playing in 56 games...Joined Saint John after signing with CGY on 2/19/98...Led Saint John in playoff assists (15) and tied for 1st in playoff points (20)...**COLLEGE CAREER:** Was elected to the University of Vermont Hall of Fame in 2007...Played 4 seasons in the ECAC with UVM...In 138 games with Vermont, collected 267 points (91 goals, 176 assists) and 161 penalty minutes...Led Vermont in scoring for 4 consecutive years...Is UVM all-time leader in assists and points and 3rd in goals...Was only 4 points shy of the ECAC record for most career points...Was a 3-year Hobey Baker Award finalist (1995, 1996 and 1997)...NCAA All-American East First Team in 1995, 1996 and 1997...1996 NCAA Championship All-Tournament Team...**INTERNATIONAL CAREER:** Skated in 9 games with Canada at the 2009 World Championships, recording 4 goals and 15 points with a plus-8 rating...Led the tournament in points, assists and was tied for 3rd in plus/minus while Canada won the Silver Medal...Played in 9 games for Team Canada at the 2008 World Championships, recording 2 goals and 10 points as the Canadians won the silver medal...Represented Canada at the 2006 Olympics, recording 2 goals and 3 points in 6 games played...Finished tied for the team lead in goals...Scored 1 goal with the man advantage...Scored 2 goals and 2 assists for 4 points in the 2004 World Cup of Hockey as Canada won the tournament...His 1 goal came on the power play as Canada won the tournament.

TRANSACTIONS

Signed by Tampa Bay as a free agent on July 31, 2000...Signed by Calgary as a free agent on February 19, 1998.

NHL AND LIGHTNING FIRSTS

GAME:	GOAL:	ASSIST:
NHL 10/9/98 vs. SJS	NHL 10/20/98 at DAL (Turek)	NHL 10/23/98 at NSH
Lightning 10/6/00 vs. NYI	Lightning 11/22/00 vs. ATL (Fankhouser)	Lightning 10/8/00 vs. VAN

CAREER HIGHLIGHTS

GOALS:	POINTS:
Game: 3 (6 times; last - 4/24/13 vs. TOR)	Game: 5 (2 times; last - 11/18/10 at PHI, 0g-5a-5p)
Season: 43 (2006-07)	Season: 102 (2006-07)
Multi-Goal Games: 44	Multi-Point Games: 245
In 2012-13: 3	In 2012-13: 18
Hat Tricks: 1	Streak: 13 (2/5-3/04, 8g-15a-23p)
Streak: 5 (3 times; last - 1/27-2/4/10, 10g)	In 2012-13: 7 (2/28-3/12/13, 3g-9a-12p)
In 2012-13: 2 (2 times; last 4/21-4/24/13, 4g)	

ASSISTS:
Game: 5 (11/18/10 at PHI)
Season: 5 (11/18/10 at PHI)
Streak: 10 (2 times; last - 10/6-10/31/09, 12a)
In 2012-13: 6 (3/2-3/12/13, 9a)

SHOOTOUT STATISTICS:
Career: 7-31 (22.3%)
In 2012-13: 0-0 (.000)

MOST PIM IN A GAME:
12 (4/5/00 at STL)

MOST SHOTS IN A GAME:
9 (6 times; last - 10/27/10 vs. PIT)

ST. LOUIS VS. THE NHL

	GP	G	A	P	PIM
ANA	15	2	7	9	4
BOS	47	15	18	34	8
BUF	46	14	25	39	18
CGY	9	8	5	13	2
CAR	73	37	46	83	24
CHI	18	6	10	16	6
COL	19	2	8	10	2
CBJ	12	7	6	13	0
DAL	16	3	10	13	6
DET	16	3	10	13	6
EDM	14	2	10	12	0
FLA	70	28	37	65	16
LAK	13	4	7	11	2
MIN	14	3	5	8	2
MTL	46	17	22	39	12
NSH	16	3	9	12	4
NJD	48	19	27	46	16
NYI	45	13	22	35	20
NVR	44	18	24	42	12
OTT	47	13	26	39	8
PHI	43	14	43	57	12
PHX	17	8	7	15	4
PIT	48	17	28	45	22
SJS	17	7	4	11	6
STL	17	4	13	17	20
TBL	0	0	0	0	0
TOR	49	18	32	50	12
VAN	14	4	15	19	4
WSH	72	28	48	76	18
WPG	32	25	54	79	18







STEVEN STAMKOS

POSITION	Center	ACQUIRED	Selected in the first round, first overall, at the 2008 NHL Entry Draft.
HEIGHT	6-1	BORN	February 7, 1990 (Markham, Ontario)
WEIGHT	194	SEASON	NHL - 6th, Lightning - 6th
SHOOTS	Right		

CAREER STATISTICS

			REGULAR SEASON											PLAYOFFS				
SEASON	TEAM	LEAGUE	GP	G	A	P	+/-	PIM	PPG	SHG	GWG	S	GP	G	A	P	PIM	
2005-06	MARKHAM	MIDGT.	67	105	92	197	-	87	-	-	-	-						
2006-07	SARNIA	OHL	63	42	50	92	-	56	-	-	-	-	4	3	3	6	0	
	CANADA	WU-18	6	2	8	10	-	8	-	-	-	-						
2007-08	SARNIA	OHL	61	58	47	105	-	88	-	-	-	-	9	11	0	11	20	
	CANADA	WJC-A	7	1	5	6	-	4	-	-	-	-	-	-	-	-	-	
2008-09	TAMPA BAY	NHL	79	23	23	46	-13	39	9	0	1	181	-	-	-	-	-	
	CANADA	WC-A	9	7	4	11	-	6	-	-	-	-	-	-	-	-	-	
2009-10	TAMPA BAY	NHL	82	51	44	95	-2	38	24	1	5	297	-	-	-	-	-	
	CANADA	WC-A	5	2	1	3	-	10	1	0	1	19	-	-	-	-	-	
2010-11	TAMPA BAY	NHL	82	45	46	91	3	74	17	0	8	272	18	6	7	13	6	
2011-12	TAMPA BAY	NHL	82	60	37	97	7	66	12	0	12	303	-	-	-	-	-	
2012-13	TAMPA BAY	NHL	48	29	28	57	-4	32	10	0	2	157	-	-	-	-	-	
	CANADA	WC	8	7	5	12	-	6	-	-	-	-	-	-	-	-	-	
NHL TOTALS			373	208	178	386	-9	249	72	1	28	1210	18	6	7	13	6	

2012-2013 SEASON

Played in all 48 games with the Lightning, recording 29 goals and 57 points to go along with 32 penalty minutes...Ranked 2nd in the NHL for goals and points...Recorded 10 power play goals, ranking 2nd in the NHL in that category...Tallied at least a point in 35 of the Lightning's 48 games during the season...Has skated in 326 consecutive games...Recorded the NHL's longest goal streak of the season at 6 games from 2/16 through 2/26...Tallied the 2nd longest (tie) point streak in the league at 10 games, notching 10 goals and 7 assists during that stretch...Set the longest goal streak against the Florida Panthers, surpassing Mario Lemieux, with goals in 8 straight games against that franchise...Registered a career-high plus-5 rating on 4/24 vs. TOR...Recorded his 200th career NHL goal on 3/18 vs. PHI, becoming the 4th youngest player in league history to reach that plateau...Represented Canada at the 2013 IIHF World Championships, skating in 8 games and recording a team-high 7 goals and 12 points.

CAREER

2011-12 SEASON: Played in all 82 games with the Lightning, registering 60 goals and 97 points to go along with 66 penalty minutes...Led the NHL in goals and 2nd in points...Set the NHL single-season record with 5 overtime goals...Won the Maurice "Rocket" Richard Trophy for his 2nd time as NHL's top goal scorer...Finished tied for 1st with 12 game-winning goals, setting a new Lightning record...Set a team record with 36 goals on home ice...Ranked 3rd amongst all NHL forwards with 22:01 average TOI...Reached 300 career points on 2/21 vs. ANA, surpassing Brian Bradley for 5th place on the Lightning's all-time scoring list...Tallied his 50th goal of the season on 3/13 vs. BOS, becoming the 7th player in NHL history to score 50 goals twice before his 23rd birthday...Finished the 2011 as the only NHL player to register at least 40 goals in each of the last 3 calendar years...Recorded 2 hat tricks this season (11/4 vs. CHI and 12/31 vs. CARL)...Notched a season-high 8-game point streak from 11/22 through 12/6, recording 5 goals and 6 assists during that span...Represented the Lightning at the 2012 NHL All-Star game in Ottawa...Named NHL Player of the Month 2nd star for December and 3rd star for February...Named NHL Player of the Week's 1st star for period ending January 2 and 2nd star for period ending April 9...**2010-11:** Was 2nd in the NHL with 45 goals and ranked 5th with 91 points, which were both the 2nd-highest totals of his NHL career...Set an NHL career-high 46 assists...Finished 2nd in the NHL with 17 power-play goals and was 4th among all skaters with 36 power-play points...Set a single-season franchise record with 8 game-winning goals, which also marked a career-high...Led Tampa Bay with 272 shots on goal...Ranked 3rd on the club with 431 faceoffs won...Placed 5th on the team in average ice time with 20:11...Recorded 2 hat tricks...Scored 100th career goal on 12/20, becoming just the 6th player in NHL history to notch 100 goals before age 21...Was the 1st player in team history to record a goal in each of his club's 1st 3 games to open a season...Named NHL's 2nd Star of the Week on 1/24...Became the fastest player in club history to score 40 goals in a season, doing so in only 54 games...Was also the 1st NHL player in 2010-11 to reach the 40-goal plateau...Registered a 4-point game on 4 separate occasions, the 1st of which was a single-game career-high...Registered 26 multi-point games during the regular season, which were the 4th-most among all skaters behind Martin St. Louis (29), Corey Perry (30) and Daniel Sedin (32)...Set a NHL single-season career-high with 74 penalty minutes...Teamed up with Martin St. Louis to record a combined 190 points, which ranked 2nd-most among all NHL teammate pairs behind Henrik and Daniel Sedin...His 45 goals increased his total over the past 2 seasons to 96, which is the most among all NHL skaters in that span...Tied teammate Martin St. Louis for the league lead with 52 points recorded on the road...Notched 24 goals on the road, which tied Daniel Sedin for 2nd-most among all NHL players behind only Corey Perry (28)...Made his 1st career NHL All-Star game appearance...**2011 PLAYOFFS:** Appeared in the postseason for the 1st time in his career...Registered 2g-2a-4p in the ECF...Scored his 1st pair of career postseason goals in Game 5 of the ECF...Placed 5th on the team with 6 goals and was 3rd on the team with 3 power-play goals...Had 2g-0a-2p in the ECF...Ranked 2nd on the team in faceoff percentage with 50.8 among Bolts with at least 150 draws taken...Recorded 2g-5a-7p in the ECF...**2009-10:** Served as alternate captain for 8 games from 3/12 to 3/25...Appeared in all 82 games for the Lightning for the 1st time in his career...Claimed a share of the Rocket Richard Trophy (Sidney Crosby) with his league-leading 51 goals, making the Lightning the only NHL team in history with 2 different Rocket Richard Trophy winners (Vincent Lecavalier)...Ranked 1st in the NHL with 24 power play goals, also a franchise single-season record...Led the league with 41 power play points...Became the 1st teenager in Lightning history to score 30 or more goals in a single season...Finished 4th among NHL points leaders with 95...Became the 3rd-youngest player in NHL history to score at least 50 goals in a single season...Was the youngest player in NHL history to hold a point streak of 18 games (17-16-33), which was the league's 2nd-longest of the season...Finished the season with at least a goal in 4 consecutive games from 4/6 to 4/11 (5g)...Passed Mario Lemieux's record for most goals in a single season by a former 1st overall draft pick in their sophomore NHL season...Was named the NHL's 1st Star of the Week for the period ending on 2/15...Notched a career-high 7-game goal streak from 2/13 to 3/11 (9g), making him just the 2nd NHL player in the last 4 years to score at least a goal in 7 consecutive contests (Mike Green)...Leads all NHL players with the most goals since 2/17/09 with 67...Moved into 2nd on the franchise all-time list for most goals in a single season with 51...Became the franchise record holder for most points registered at home in a single season with 54...Combined with Martin St. Louis to score 80 goals, which ranked 3rd in the NHL among teammate goal-scoring tandems...**2008-09:** Played in 79 games in his rookie season, recording 23 goals and 46 points...Set a franchise record for goals in a season by a rookie, surpassing Brad Richards who had 21 in 2000-01...Ranked 3rd in the NHL among rookies in goals, 5th in points and tied for 8th in power-play goals with 9...Was 4th on the team in goals, 3rd in points and 2nd in power-play goals...Ranked 8th on the team in hits with 75...Became the 2nd-youngest player in NHL history to score a natural hat trick 2/17 vs. CHI...Was the only Lightning player to record a hat trick in 2008-09...Signed by the Lightning 7/23/08...Was the 3rd player in franchise history to be drafted 1st overall (Vincent Lecavalier, 1998; Roman Hamrlik, 1992)...**JUNIOR CAREER:** Played in 124 career OHL games with Sarnia, recording 100 goals and 197 points during 2 seasons...Also registered 14 goals and 17 points in 13 career playoff games...In 2007-08 was rated



BE THE THUNDER™

91

BE THE THUNDER



as the consensus top overall pick in the 2008 draft...Played in 61 games with Sarnia, recording 58 goals and 105 points...Ranked 2nd in the OHL in goals and game-winning goals (9), 3rd in power-play goals (23), and was 5th in points and shorthanded goals (5)...He scored 11 goals, including 4 in a single game, in 9 games during the 2008 playoffs...Was named the OHL's Player of the Month for February after recording 13 goals and 22 points in 13 games...Recognized as the best stick-handler and as having the best shot in the OHL coaches' poll...In 2006-07, played in 63 games with Sarnia, recording 42 goals and 92 points...Was runner-up for the OHL's Rookie of the Year award behind Patrick Kane and was awarded the Bobby Smith Trophy as the league's scholastic player of the year...Ranked 3rd in the league in rookie scoring, was tied for 6th overall in power-play goals (22) and tied for 13th in goals...Led Sarnia in goals, points and power-play goals...Before joining Sarnia he recorded 105 goals and 197 points in 67 games with the Markham Waxers AAA midget team in 2005...Was drafted 1st overall in the 2006 OHL Priority Draft...**INTERNATIONAL CAREER:** Represented Canada at the 2013 IIHF World Championships, posting 7 goals and 12 points in 8 games...Led Team Canada in goals and points during the tournament...Represented Team Canada at the 2010 IIHF World Championships, recording 2 goals and 3 points in 5 games...Tied for the team lead with 1 game-winning goal...Was tied for 3rd on the club with 19 shots on goal...Skated in 9 games with Canada at the World Championships, recording 7 goals and 11 points...Was tied for the tournament lead in goals, 2nd in plus/minus with a plus-9 rating and tied for 5th in points...Played in 7 games with Team Canada during the 2008 World Junior Championships, recording a goal and 6 points as Canada won the gold medal...Skated in 6 games during the World U-18 Championships, registering 2 goals and 10 points as Canada finished 4th.

STAMKOS VS. THE NHL

	GP	G	A	P	PIM
ANA	4	4	2	6	2
BOS	19	12	6	18	10
BUF	19	8	10	18	18
CGY	4	3	2	5	0
CAR	28	11	12	23	34
CHI	5	7	1	8	2
COL	6	1	1	2	6
CBJ	5	3	3	6	2
DAL	4	3	2	5	4
DET	4	1	1	2	2
EDM	4	2	0	2	0
FLA	28	17	13	30	18
LAK	4	1	2	3	2
MIN	6	2	3	5	2
MTL	19	8	6	14	4
NSH	4	3	3	6	6
NJD	19	11	10	21	12
NYI	19	10	10	20	6
NYR	19	8	9	17	17
OTT	19	9	10	19	8
PHI	19	13	7	20	16
PHX	6	3	2	5	4
PIT	19	6	13	19	22
SJS	6	6	3	9	2
STL	5	4	4	8	4
TBL	0	0	0	0	0
TOR	19	10	12	22	20
VAN	4	5	3	8	0
WSH	28	13	11	24	12
WPG	28	24	17	41	14

TRANSACTIONS

Selected by Tampa Bay in the first round, first overall, at the 2008 NHL Entry Draft.

NHL AND LIGHTNING FIRSTS

GAME:

10/4/08 vs. NYR

GOAL:

10/30/08 at BUF (Miller)

ASSIST:

10/28/08 at TOR

CAREER HIGHLIGHTS

GOALS:

Game: 3 (5 times; last - 12/31/11 vs. CAR)
 Season: 60 (2011-12)
 Multi-Goal Games: 36
 In 2012-13: 4
 Hat Tricks: 5
 Streak: 7 (2/13-3/11/10, 9g)
 In 2012-13: 6 (2/16-2/28/13, 7g)

POINTS:

Game: 4 (5 times; last 2/16/12 vs. SJS,
 2g-2a-4p)
 Season: 97 (2011-12)
 Multi-Point Games: 117
 In 2012-13: 18
 Streak: 17 (1/19-3/11/10, 17g-16a-33p)
 In 2012-13: 10 (2/14-3/4/13, 10g, 7a, 17p)

ASSISTS:

Game: 3 (3 times; last 2/6/11 vs. STL)
 Season: 46 (2010-11)
 Streak: 5 (3 times; last - 1/19-1/27/13, 7a)
 In 2012-13: 5 (1/19-1/27/13, 7a)

SHOOTOUT STATISTICS:

Career: 5-27 (18.5%)
 In 2012-13: 0-0 (.000)

MOST PIM IN A GAME:

16 (1/15/11 at CAR)

MOST SHOTS IN A GAME:

10 (4/10/10 vs. FLA)



NATE THOMPSON

POSITION	Center	ACQUIRED	Claimed off waivers from the New York Islanders on January 21, 2010
HEIGHT	6-0	BORN	October 5, 1984 (Anchorage, Alaska)
WEIGHT	210	SEASON	NHL - 7th, Lightning - 5th
SHOOTS	Left		

CAREER STATISTICS

SEASON	TEAM	LEAGUE	REGULAR SEASON											PLAYOFFS					
			GP	G	A	P	+/-	PIM	PPG	SHG	GWG	S		GP	G	A	P	PIM	
2001-02	SEATTLE	WHL	69	13	26	39	-	42	-	-	-	-		11	1	3	4	13	
2002-03	SEATTLE	WHL	61	10	24	36	-	48	-	-	-	-		-	-	-	-	-	
2003-04	SEATTLE	WHL	65	13	23	36	-	24	-	-	-	-		-	-	-	-	-	
2004-05	SEATTLE	WHL	58	19	15	34	-	39	-	-	-	-		12	1	2	3	2	
	PROVIDENCE	AHL	-	-	-	-	-	-	-	-	-	-		11	0	1	1	6	
2005-06	PROVIDENCE	AHL	74	8	10	18	-	58	-	-	-	-		3	0	0	0	10	
2006-07	BOSTON	NHL	4	0	0	0	0	0	0	0	0	5		-	-	-	-	-	
	PROVIDENCE	AHL	67	8	15	23	-	74	-	-	-	-		13	0	2	2	9	
2007-08	PROVIDENCE	AHL	75	19	20	39	-	83	-	-	-	-		-	-	-	-	-	
2008-09	NY ISLANDERS	NHL	43	2	2	4	-11	49	0	1	0	56		-	-	-	-	-	
2009-10	NY ISLANDERS	NHL	39	1	5	6	-14	39	0	0	0	48		-	-	-	-	-	
	TAMPA BAY	NHL	32	1	3	4	-3	17	0	0	0	44		-	-	-	-	-	
2010-11	TAMPA BAY	NHL	79	10	15	25	-6	29	0	1	2	123		18	1	3	4	4	
2011-12	TAMPA BAY	NHL	68	9	6	15	-23	21	0	0	1	85		-	-	-	-	-	
2012-13	TAMPA BAY	NHL	45	7	8	15	-2	17	0	0	0	58		-	-	-	-	-	
	ALASKA	ECHL	24	7	14	21	-	23	-	-	-	-		-	-	-	-	-	
	UNITED STATES	WC	10	1	2	3	-	8	-	-	-	-		-	-	-	-	-	
TAMPA BAY TOTALS			224	27	32	59	-34	84	0	1	3	310		18	1	3	4	4	
NHL TOTALS			310	30	39	69	-59	172	0	2	3	419		18	1	3	4	4	

2012-2013 SEASON

Played in 45 games with the Lightning, recording 7 goals and 15 points to go along with 21 penalty minutes...Ranked 4th on the team with 85 hits...Ranked 2nd on the club in faceoff percentage (51.2%)...Tied his career-best with 2 assists on 4/24 vs. TOR...Played in his 300th career NHL game on 4/6 at NYI...Served a 2-game suspension from 4/2 through 4/4...Registered a career-high 22:26 TOI on 3/29 vs. NJD...Recorded his 1st career multi-goal game with 2 goals and his 1st career 3-point game on 3/5 at NJD.

CAREER

2011-12 SEASON: Played in 68 games with the Lightning, recording nine goals and 15 points to go along with 21 penalty minutes...Led all Lightning forwards with 56 blocked shots and 3rd in hits with 107...Played a career-high 22:22 time on ice on 2/26 at NJ...Appeared in his 200th career game on 10/10 at WSH...**2010-11:** Set career-highs with 10 goals, 15 assists and 25 points...Also appeared in a career-high 79 games played...Was 2nd on the team in faceoff percentage with 54.2...Ranked 5th on the club with 360 faceoffs won...Was 1st among Bolts forwards and 3rd among NHL forwards with 81 blocked shots...Placed 7th on the Lightning with 35 takeaways...Recorded a career-high +3 rating on 3/14 at TOR...Logged a career-high 20:36 TOI 3/19 at OTT...Held a career-high 3-game point streak from 10/24 to 10/30, amassing three assists in that span...**2011 PLAYOFFS:** Appeared in his 1st career NHL postseason...Had 1g-1a-2p in the ECQF, which included his 1st NHL career playoff goal...Finished 6th on the team with 31 hits...Ranked 5th in faceoff percentage with 46.0 among Bolts with at least 150 draws taken...Registered 0g-1a-1p in the ECSF...Recorded 0g-1a-1p in the ECF...**2009-10:** Played in 32 games with the Lightning after being claimed off waivers from the New York Islanders on 1/21...Ranked 3rd on the Lightning in faceoff percentage, winning 219 of 385 draws (56.9%)...Recorded his 1st Lightning goal on 2/13 at NYI...Had a 2-game point streak (1-1-2) from 12/21 to 12/23, his longest of the season...Recorded his only multi-point game (0-2-2) of the season while with the Islanders on 11/7 vs. ATL...**2008-09:** Appeared in a career-high 43 games with NYI...Scored 1st NHL goal and point (Lundqvist) with a shorthanded tally on 11/4 at NYR...Recorded 1st NHL assist on 3/25 vs. MIN...Tied for 3rd on the team in shorthanded goals with 1...Was 6th on the team in faceoff percentage with 50.4...Missed a total of 39 games due to injury/illness...**2007-08:** Spent the entire season with the Providence Bruins (AHL)...Recorded AHL career highs in goals (19), assists (20) and points (39)...His goal total ranked 5th on the team...Ranked 7th on the team in points...Tied for 3rd on the team with 2 shorthanded goals...Served as an alternate captain. **2006-07:** Made NHL debut on 10/21 vs. BUF...Went scoreless in 4 NHL games...Earned 23 points (8-15-23) in 67 games with Providence (AHL)...Ranked 6th on the team with 141 shots on goal. **2005-06:** Played 1st full pro season with Providence (AHL)...Had 8 goals and 10 assists for 18 points in 58 games. **2004-05:** Made his professional debut with Providence in the 1st game of the Atlantic Division Finals on the road against the Lowell Lock Monsters on 5/6...Scored his 1st professional point 5 nights later with the game-winning assist...Tied for 3rd on the team in goals and ranked 6th on the club in points...Tied for 3rd on the team in power-play goals with 3 and tied for 2nd on the team in shorthanded goals with 2...



BE THE THUNDER™



INTERNATIONAL: Skated for the USA at the 2013 IIHF World Championships, notching a goal and 3 points in 10 games and won a bronze medal...Represented the USA at the 2012 IIHF World Championships, recording 2 goals in 8 games...**JUNIOR CAREER:** In 2004-05, helped lead the Seattle Thunderbirds to a first-place finish in the United States Division with a record of 43-24-2-3, scoring a junior personal single-season high 19 goals along the way...In 2003-04, he scored 13 goals, 23 assists and 36 points with the Thunderbirds...Ranked 6th on the team in goals and was 4th in assists and points...Tied for 3rd on the club with 5 power-play goals and was 2nd on the club with 1 shorthanded goal...In 2002-03, he helped the Thunderbirds win the U.S. Division regular season title...Had career highs in points (39) and assists (26) as a rookie in 2001-02...Was named the Thunderbirds Rookie of the Year.

TRANSACTIONS

Signed a four-year contract extension with the Lightning on March 23, 2013...Claimed off waivers by Tampa Bay from the New York Islanders on January 21, 2010...Signed by the New York Islanders to a one-year contract on July 26, 2009...Claimed off waivers by the New York Islanders from Boston on October 8, 2008...Selected by Boston in the sixth round, 183rd overall, of the 2003 NHL Entry Draft.

NHL AND LIGHTNING FIRSTS

GAME:

NHL 10/21/06 vs. BUF
Lightning 1/23/10 vs. ATL

GOAL:

NHL 11/4/08 vs. NYR (Lundqvist)
Lightning 2/13/10 at NYI (Biron)

ASSIST:

NHL 3/25/09 vs. MIN
Lightning 3/12/10 at WSH

CAREER HIGHLIGHTS

GOALS:

Game: 2 (3/5/13 at NJD)
Season: 10 (2010-11)
Multi-Goal Games: 1
In 2012-13: 1
Hat Tricks: 0
Streak: 2 (4 times; last 3/4-3/5/13, 2g)
In 2012-13: 2 (2 times; last 3/4-3/5/13, 2g)

ASSISTS:

Game: 2 (3 times; last 4/24/13 vs. TOR)
Season: 15 (2010-11)
Streak: 3 (10/24-10/30/10, 3a)
In 2012-13: 2 (3/4-3/5/13, 2a)

POINTS:

Game: 2 (3 times; last 1/29/13 vs. FLA, 1g-1a-2p)
Season: 25 (2010-11)
Multi-Point Games: 8
In 2012-13: 2
Streak: 3 (10/24-10/30/10, 0g-3a-3p)
In 2012-13: 2 (2 times; last 3/4-3/5/13, 2g, 2a, 4p)

SHOOTOUT STATISTICS:

Career: 0-1 (00.0%)
In 2012-13: 0-0 (000)

MOST PIM IN A GAME:


15 (10/13/08 vs. BUF)

MOST SHOTS IN A GAME:

5 (4 times, last - 12/12/11 vs. NJD)

THOMPSON VS. THE NHL

	GP	G	A	P	PIM
ANA	4	0	0	0	0
BOS	19	2	2	4	0
BUF	14	1	0	1	19
CGY	3	1	1	2	2
CAR	21	3	4	7	7
CHI	4	1	0	1	0
COL	2	1	0	1	0
CBJ	6	1	1	2	6
DAL	4	0	0	0	0
DET	3	0	0	0	2
EDM	2	0	0	0	0
FLA	24	1	3	4	4
LAK	2	0	0	0	0
MIN	5	0	1	1	5
MTL	18	0	1	1	11
NSH	2	0	1	1	0
NJD	14	4	1	5	9
NYI	12	3	1	4	15
NYR	19	2	2	4	9
OTT	15	0	2	2	8
PHI	15	1	2	3	16
PHX	5	0	2	2	4
PIT	17	0	3	3	17
SJS	2	0	0	0	0
STL	5	1	0	1	0
TBL	0	0	0	0	0
TOR	17	2	4	6	19
VAN	3	1	0	1	0
WSH	25	3	7	10	8
WPG	24	2	3	5	11



DANA TYRELL

POSITION	Center	ACQUIRED	Selected in the second round, 47th overall, at the 2007 NHL Entry Draft.
HEIGHT	5-11	BORN	April 23, 1989 (Airdrie, Alberta)
WEIGHT	192	SEASON	NHL - 4th, Lightning - 4th
SHOOTS	Left		

CAREER STATISTICS

CAREER STATISTICS			REGULAR SEASON											PLAYOFFS				
SEASON	TEAM	LEAGUE	GP	G	A	P	+/-	PIM	PPG	SHG	GWG	S	GP	G	A	P	PIM	
2004-05	PRINCE GEORGE	WHL	1	0	0	0	-	2	-	-	-	-	-	-	-	-	-	
2005-06	PRINCE GEORGE	WHL	69	7	11	18	-	44	-	-	-	-	5	0	0	0	2	
2006-07	PRINCE GEORGE	WHL	72	30	26	56	-	51	-	-	-	-	15	1	6	7	4	
2007-08	PRINCE GEORGE	WHL	68	25	40	65	-	47	-	-	-	-	-	-	-	-	-	
	NORFOLK	AHL	11	1	5	6	-	6	-	-	-	-	-	-	-	-	-	
2008-09	PRINCE GEORGE	WHL	30	19	21	40	-	27	-	-	-	-	-	-	-	-	-	
2009-10	NORFOLK	AHL	74	9	27	36	-	22	-	-	-	-	-	-	-	-	-	
2010-11	TAMPA BAY	NHL	78	6	9	15	-5	12	0	0	1	73	7	0	0	0	2	
2011-12	TAMPA BAY	NHL	28	0	5	5	-5	6	0	0	0	23	-	-	-	-	-	
2012-13	TAMPA BAY	NHL	21	1	3	4	-4	4	0	0	0	19	-	-	-	-	-	
	SYRACUSE	AHL	15	5	3	8	-	11	-	-	-	-	-	-	-	-	-	
NHL TOTALS			125	7	17	24	-14	22	0	0	1	115	7	0	0	0	2	

2012-2013 SEASON

Played in 21 games with the Lightning, posting a goal and 4 points to go along with 4 penalty minutes...Tied his career high with 2 points (1 goal, 1 assist) on 1/29 vs. FLA...Recalled from the Crunch on 4/13...Skated in 15 games with Syracuse, tallying 5 goals and 8 points to go along with 11 penalty minutes...Recorded 4 goals over a 5-game span from 2/13 through 2/20 while with the Crunch.

CAREER

2011-12 SEASON: Played in 26 games with the Lightning, notching 5 assists and 6 penalty minutes...Missed the final 35 games of the season with a torn ACL...Recorded a career-high three-game point streak (3a) from 12/12 through 12-17...Registered his 1st point (assist) of the season on 11/26 vs. FLA...Recalled from the Norfolk Admirals (AHL) on 11/23...Played in 18 games with the Admirals, recording 4 goals and 9 points to go along with 8 penalty minutes...Two of his four goals with Norfolk were game-winners...**2010-11:** Played in his 1st full NHL season, recording 6 goals, 9 assists and 15 points in 78 games...Made his NHL debut on 10/9 vs. ATL...Notched his 1st career NHL goal on 10/27 vs. PIT (Fleury)...Led Lightning rookies with 6g-9a-15p and 47 hits, 33 blocked shots and 21 takeaways...Ranked 5th among NHL rookie forwards in blocked shots with 33...**2011 PLAYOFFS:** Appeared in his 1st career NHL postseason...Had Og-Da-Op in 4 games played in the ECQF prior to sustaining a lower body injury...Missed 10 games due to injury, causing him to miss the ECSF vs. WSH...Returned for 3 games of the ECF, in which he recorded Og-Da-Op...**2009-10:** Appeared in a career-high 74 games with Norfolk, recording AHL career-highs in goals with 9, assists with 27 and points with 36...Ranked 1st on the Admirals in assists and was tied for 5th on the team in points...Ranked 4th on Norfolk in games played and recorded a team-best plus-9 rating...Was 5th on the team in shots on goal with 142...Signed by Tampa Bay on 12/11/08...**JUNIOR CAREER:** Played in 240 career WHL games, all with Prince George...Amassed 81 goals and 179 points during his WHL career...Had his 2008-09 season cut short to due an injury suffered during an exhibition game in preparation for the 2009 World Junior Championships...Played in 30 games, recording 19 goals and 40 points...Was still 2nd in goal and tied for 3rd in points on the team...In 2007-08, played in 68 games, recording 25 goals and 65 points...Led the Cougars in goals, assists, points and power play goals (13)...Made his professional debut following the WHL season, playing in 11 games with Norfolk (AHL)...Amassed a goal and 6 points with the Admirals to finish the season...In 2006-07, played in 72 games with Prince George, recording 30 goals and 56 points...Was 2nd on the Cougars in goals and points, ranking 2nd in power-play goals with 16...During the 2005-06 season, played in 69 games, recording 7 goals and 18 points...**INTERNATIONAL CAREER:** Earned a roster spot on Team Canada for the 2009 World Junior Championships but was injured during an exhibition game versus Sweden.



TRANSACTIONS

Selected by Tampa Bay in the second round, 47th overall, of the 2007 NHL Entry Draft.

NHL AND LIGHTNING FIRSTS

GAME:

10/9/10 vs. ATL

GOAL:

10/27/10 vs. PIT (Fleury)

ASSIST:

11/9/10 vs. TOR

CAREER HIGHLIGHTS

GOALS:

Game: 1 (7 times; last - 1/29/13 vs. FLA)

Season: 6 (2010-11)

Multi-Goal Games: None

In 2012-13: None

Hat Tricks: None

Streak: None

In 2012-13: None

ASSISTS:

Game: 2 (3/29/11 vs. OTT)

Season: 9 (2010-11)

Streak: 3 (12/12-12/17/11, 3a)

In 2012-13: None

POINTS:

Game: 2 (3 times; last - 1/29/13 vs. FLA,

1g-1a-2p)

Season: 15 (2010-11)

Multi-Point Games: 3

In 2012-13: 1

Streak: 3 (12/12-12/17/11, 3a)

In 2012-13: None

SHOOTOUT STATISTICS:

Career: 0-0 (00.0%)

In 2012-13: 0-0 (.000)

MOST PIM IN A GAME:


4 (4/9/11 at CAR)

MOST SHOTS IN A GAME:

3 (5 times, last - 4/18/13 at MTL)

TYRELL VS. THE NHL

	GP	G	A	P	PIM
ANA	0	0	0	0	0
BOS	5	1	0	1	0
BUF	6	0	0	0	2
CGY	2	0	1	1	0
CAR	12	0	2	2	6
CHI	2	0	0	0	0
COL	2	0	1	1	0
CBJ	2	0	1	1	0
DAL	2	0	0	0	0
DET	2	0	0	0	0
EDM	1	0	0	0	0
FLA	9	2	2	4	2
LAK	1	0	0	0	0
MIN	3	0	0	0	0
MTL	7	0	0	0	4
NSH	1	0	0	0	0
NJD	6	0	1	1	0
NYI	5	0	0	0	0
NYR	7	1	2	3	2
OTT	7	1	2	3	0
PHI	7	0	1	1	4
PHX	5	0	0	0	0
PIT	4	1	1	2	0
SJS	2	0	0	0	0
STL	1	0	0	0	0
TBL	0	0	0	0	0
TOR	7	0	2	2	0
VAN	2	0	0	0	0
WSH	8	0	0	0	0
WPG	6	1	0	1	2



MIKE ANGELIDIS

POSITION Center

SHOOTS Left

HEIGHT 6-1

ACQUIRED Signed as a free agent on August 3, 2010

WEIGHT 209

BORN June 27, 1985 (Woodbridge, Ontario)

CAREER STATISTICS

SEASON	TEAM	LEAGUE	REGULAR SEASON							PLAYOFFS				
			GP	G	A	TP	+/-	PIM		GP	G	A	TP	PIM
2001-02	THORNHILL	OPJHL	44	18	11	29	-	101		-	-	-	-	-
2002-03	OWEN SOUND	OHL	65	7	10	17	-	81		4	1	1	2	0
2003-04	OWEN SOUND	OHL	66	9	9	18	-	118		7	4	1	5	4
2004-05	OWEN SOUND	OHL	41	9	10	19	-	126		8	3	2	5	10
2005-06	OWEN SOUND	OHL	68	53	25	78	-	167		11	5	9	14	38
2006-07	ALBANY	AHL	27	4	5	9	-	44		4	0	0	0	10
	FLORIDA	ECHL	24	10	8	18	-	54		-	-	-	-	-
2007-08	ALBANY	AHL	74	11	16	27	-	151		7	0	2	2	6
2008-09	ALBANY	AHL	67	15	10	25	-	142		-	-	-	-	-
2009-10	ALBANY	AHL	67	12	12	24	-	119		8	2	4	6	12
2010-11	NORFOLK	AHL	80	20	18	38	-	169		3	0	0	0	2
2011-12	TAMPA BAY	NHL	6	1	0	1	-1	5		-	-	-	-	-
	NORFOLK	AHL	54	14	13	27	-	135		18	1	5	6	35
2012-13	TAMPA BAY	NHL	1	0	0	0	0	0		-	-	-	-	-
	SYRACUSE	AHL	71	11	13	24	-	158		18	2	4	6	49
NHL TOTALS			7	1	0	1	-1	5		-	-	-	-	-

CAREER

Signed by Tampa Bay as a free agent on 8/3/10...**2012-13:** Skated in 1 game with the Lightning, recording 7:22 of time on ice...Played in 71 games with Syracuse scoring 11 goals and totaling 24 points...Ranked 2nd on the team in penalty minutes with 158...Tied for 8th on the team in goals with 11...Skated in 18 Calder Cup playoff games with the Crunch, tallying 2 goals and 6 points to go along with 49 penalty minutes...Ranked 2nd on the team in playoff penalty minutes. **2011-12:** Played in 6 games with the Lightning, collecting 1 goal and 5 penalty minutes...Scored 1st career NHL goal in his NHL debut on 1/24 vs. CBJ...Skated in 54 games with Norfolk, posting 14 goals and 27 points to go along with 135 penalty minutes...Ranked 2nd on the Admirals in penalty minutes and 8th (tie) in goals...Registered a goal and 6 points during the Calder Cup playoffs...Won the Calder Cup as a member of the Admirals...**2010-11:** Appeared in an AHL career-high 80 games in his first season with Norfolk...Registered AHL career-highs for goals (20), assists (18) and points (38)...His point total ranked 7th among all Admirals skaters...Led Norfolk with a team-best plus-18 rating...Was also 1st on the team with 169 penalty minutes...Placed 7th among all AHL skaters with 5 insurance goals...Also skated in 3 Calder Cup Playoff games with the Admirals, recording 2 penalty minutes...Recalled by the Lightning on 4/29 during the parent club's run in the 2011 Stanley Cup Playoffs, but did not see action...**2009-10:** Played 67 games in his 4th professional season with Albany of the AHL, matching the 2nd-highest total of his pro career...Registered the 2nd-best totals of his AHL career in goals and assists with 12 each...Was 4th on the team with 119 penalty minutes...Tied for 2nd on the team in playoff scoring with 6 points in 8 games...Also ranked tied for 2nd on the team in playoff assists with 4...**2008-09:** Recorded an AHL career-high 15 goals in 67 games with Albany...Amassed 25 points, good for the 2nd-highest total of his AHL career...Tied for 5th on the team in goals...Was 1st on the team with 142 penalty minutes. **2007-08:** Registered AHL career highs in games played (74), assists (16) and points (27)...Ranked tied for 6th on the team in goals and points and was 2nd on Albany with 151 penalty minutes...Also recorded a pair of assists in 7 playoff games. **2006-07:** Made his professional debut, splitting time between Albany of the AHL and Florida of the ECHL...Recorded a combined 14 goals and 27 points in 51 games in his 1st professional season...Appeared in 4 games in his 1st professional playoff debut with Albany. **Junior Career:** Amassed 78 goals and 132 points in 240 contests all with the Owen Sound Attack of the OHL...In 2005-06 appeared in a junior career-high 68 games and ranked 3rd overall among all OHL skaters in goals with 53...Was named to the league's First All-Star Team...Also was awarded the Dan Snyder Memorial Trophy for Humanitarian of the Year...Voted as the league's Most Improved Player in the Western Conference Coaches Poll...Finished 2nd in voting for Most Underrated Player and Most Dangerous in the Goal Area...Increased his point totals each year from 2002-03 until 2004-05, registering 17, 18 and 19 points respectively during that span.

TRANSACTIONS

Signed by Tampa Bay as a free agent on August 3, 2010...Signed as a free agent by Carolina on July 27, 2006.



BE THE THUNDER™



MARK BARBERIO

POSITION Defense

SHOOTS Left

HEIGHT 6-1

ACQUIRED Selected in the sixth round, 152nd overall, in the 2008 NHL Entry Draft

WEIGHT 201

BORN March 23, 1990 (Montreal, Quebec)


CAREER STATISTICS

SEASON	TEAM	LEAGUE	REGULAR SEASON							PLAYOFFS				
			GP	G	A	TP	+/-	PIM		GP	G	A	TP	PIM
2006-07	CAPE BRETON	QMJHL	41	2	8	10	-	42		-	-	-	-	-
	MONCTON	QMJHL	19	1	6	7	-	21		7	0	2	2	8
2007-08	MONCTON	QMJHL	70	11	35	46	-	75		-	-	-	-	-
2008-09	MONCTON	QMJHL	66	15	30	45	-	42		-	-	-	-	-
2009-10	MONCTON	QMJHL	65	17	43	60	-	72		21	5	17	22	12
2010-11	NORFOLK	AHL	68	9	22	31	-	28		6	1	0	1	4
2011-12	NORFOLK	AHL	74	13	48	61	-	39		18	2	7	9	12
2012-13	SYRACUSE	AHL	73	8	34	42	-	-		-	-	-	-	-
	TAMPA BAY	NHL	2	0	0	0	-2	44		18	3	12	15	18
NHL TOTALS			2	0	0	0	-2	0		0	0	0	0	0

CAREER

Signed his 1st professional contract with Tampa Bay on 5/28/10...**2012-13:** Made his Lightning debut on 4/9 vs. OTT...Played 2 games for the Lightning skating in a career high 16:47 on 4/11 vs. PIT...Played in 73 games for Syracuse scoring 8 goals while collecting 34 assists...His 42 points ranked 4th on the team in scoring...Led defensemen in scoring on Syracuse...Ranked 6th overall among defensemen in the AHL in points...Tied for 3rd in the AHL among defensemen in assists with 34...Skated in 18 Calder Cup playoff games with Syracuse, recording 3 goals and 15 points to go along with 18 penalty minutes...Led all Crunch defensemen in playoff scoring.

2011-12: Played in 74 games with Norfolk, recording 13 goals and 61 points to go along with 39 penalty minutes...Led the AHL amongst all defensemen in assists (48) and points...Won the Eddie Shore Award as the league's top defenseman...Ranked 3rd in the AHL with a plus-28 rating...Named to the 2011-12 AHL First-All-Star Team...Won the Calder Cup, recording two goals and 9 points in 18 games during the playoffs...**2010-11:** Played in his 1st professional season with Norfolk of the AHL after spending the previous 4 seasons in the QMJHL...Skated in 68 games with the Admirals, recording 9 goals, 22 assists and 31 points...Ranked 2nd among all Norfolk defensemen in goals and points...Led all Admirals blue-liners in assists...**Junior Career:** Appeared in 261 career games with Cape Breton and Moncton of the Quebec Major Junior Hockey League, amassing 46 goals, 168 points and plus-53 rating...Recorded career highs with a team-leading 17 goals among Wildcat defensemen, 43 assists and 60 points in 2009-10...His 60 point total that season ranked 4th on the team and 2nd among Moncton defensemen...Also in 2009-10, led Moncton in plus-minus rating with a plus-39 and was tied for the team lead in game-winning goals...Ranked 2nd in the QMJHL among defensemen in game-winning goals, while finishing 5th in points and assists and 6th for goals...Registered 5 goals and 22 points in 21 contests during the 2009-10 QMJHL playoffs, leading all league defensemen in playoff points, assists and was 2nd in playoff goals...Finished 2nd overall in the 2009-10 playoffs in assists and was 7th in points among all skaters as he helped Moncton to the QMJHL Championship, while also appearing in 3 games during the Memorial Cup...Participated in the 2010 QMJHL All-Star Game and also was selected to represent the QMJHL at the 2009 Canada-Russia Super Series...In 2008-09, recorded the 2nd-highest totals of his career for games played with 66 and goals with 15...His 45 points was the 6th-highest total on the team and ranked 1st among team defensemen, while also ranking 7th among all league defensemen...Selected to participate in the 2007 Canada-Russia Challenge...Also set a career high in games played with 70 and penalty minutes with 75 in 2007-08...Made his junior debut in 2006-07...Was traded from Cape Breton to Moncton on 1/8/07...Named to the 2006-07 QMJHL All-Rookie team.



J.T. BROWN

POSITION Right Wing

SHOOTS Right

HEIGHT 5-10

ACQUIRED Signed as a free agent on March 28, 2012

WEIGHT 172

BORN July 2, 1990 (Rosemount, Minnesota)

CAREER STATISTICS

			REGULAR SEASON						PLAYOFFS				
SEASON	TEAM	LEAGUE	GP	G	A	TP	+/-	PIM	GP	G	A	TP	PIM
2008-09	WATERLOO	USHL	36	14	22	36	-	28	3	1	0	1	4
2009-10	WATERLOO	USHL	60	34	43	77	-	64	3	1	0	1	4
2010-11	UM-DULUTH	WCHA	42	16	21	37	-	50	-	-	-	-	-
2011-12	UM-DULUTH	WCHA	39	24	23	47	-	59	-	-	-	-	-
	TAMPA BAY	NHL	5	0	1	1	2	0	-	-	-	-	-
2012-13	SYRACUSE	AHL	51	10	18	28	-	27	18	4	5	9	18
NHL TOTALS			5	0	1	1	2	0	-	-	-	-	-

CAREER

Signed as a free agent with Tampa Bay on 3/28/12...**2012-13:** Skated in 51 games for Syracuse totaling 10 goals and 18 assists...Was 1 of 10 players to record double-digit goals with 10...Ranked 2nd on the Crunch for rookie scoring...Scored his 1st AHL/pro goal on 10/19 at Albany...Appeared in 18 postseason games with the Crunch, nothing 4 goals and 9 points to go along with 18 penalty minutes...Ranked 6th on Syracuse with 4 playoff goals...**2011-12:** Played in 5 games with the Lightning, posting an assist and a plus-2 rating...Recorded his 1st career NHL point (assist) on 4/7 at WPG...Made his NHL debut 3/31 vs. WPG...Skated in 39 games with the University of Minnesota-Duluth, registering 24 goals and 47 points to go along with 59 penalty minutes...Ranked 1st on UM-Duluth in goals and 3rd in points...Ranked 6th (tie) in the Western Collegiate Hockey Association in points...Named to the AII-WCHA First Team...**2010-11:** Played in 42 games with UM-Duluth, collecting 16 goals and 37 points to go along with 50 penalty minutes...Ranked 4th on the club in points and goals...Won the 2011 Frozen Four Championship as a member of the Bulldogs and was named the tournament's Most Outstanding Player...Named to the 2010-11 WCHA All-Rookie Team...**College Career:** Appeared in 81 career games at UM-Duluth, recording 40 goals and 84 points...**International Career:** Participated in the 2012 World Championships in Finland/Sweden as a member of Team USA, tallying a goal and 2 points in 6 games...Scored his lone goal of the tournament against Kazakhstan on 5/11.



BE THE THUNDER™



BRETT CONNOLLY

POSITION Right Wing

SHOOTS Right

HEIGHT 6-2

ACQUIRED Selected in the first round, sixth overall, at the 2010 NHL Entry Draft.

WEIGHT 193

BORN May 2, 1992 (Campbell River, British Columbia)

CAREER STATISTICS

SEASON	TEAM	LEAGUE	REGULAR SEASON						PLAYOFFS				
			GP	G	A	TP	+/-	PIM	GP	G	A	TP	PIM
2007-08	PRINCE GEORGE	WHL	4	0	0	0	-	0	-	-	-	-	-
2008-09	PRINCE GEORGE	WHL	65	30	30	60	-	38	4	0	2	2	6
2009-10	PRINCE GEORGE	WHL	16	10	9	19	-	8	-	-	-	-	-
2010-11	PRINCE GEORGE	WHL	59	46	27	73	-	26	1	0	0	0	0
2011-12	TAMPA BAY	NHL	68	4	11	15	-9	30	-	-	-	-	-
2012-13	TAMPA BAY	NHL	5	1	0	1	-3	0	-	-	-	-	-
	SYRACUSE	AHL	71	31	32	63	-	53	18	6	5	11	12
NHL TOTALS			73	5	11	16	-12	30	-	-	-	-	-

CAREER

Signed by Tampa Bay on July 1, 2011...**2012-13:** Skated in 5 games with the Lightning, collecting 1 goal...Scored a power play goal against the Pittsburgh Penguins on 4/11...Played in 71 games with Syracuse, scoring 31 goals and totaling 63 points...Ranked 2nd on the team for goals, points and power play goals with 9...Was named February's AHL player of the month, recording 7 goals and 8 assists in 13 games...Named to the AHL Second All-Star Team... Played in 18 Calder Cup playoff games with the Crunch, recording 6 goals and 11 points to go along with 12 penalty minutes...Ranked tied for 4th on Syracuse in playoff goals...**2011-12:** Played in 68 games with the Lightning, collecting 4 goals and 15 points to go along with 30 penalty minutes...2 of his 4 goals on the season were game-winners...Appeared in 6 games for Team Canada at the World Junior Championships, notching 5 goals and was selected as one of Canada's top three players in a post-tournament coaches' poll...Won the Bronze Medal with Team Canada...Scored his 1st career NHL goal on 11/1 at CAR...Recorded his 1st career NHL point (assist) on 10/10 at WSH...Made his NHL debut on 10/7 at CAR...**Junior Career:** Has appeared in 144 career WHL games, all with Prince George, amassing 86 goals, 66 assists and 152 points...In 2010-11, appeared in 59 games, scoring 46 goals and finishing the season with 73 points...His goal total ranked 3rd among all WHL skaters, while his point total was a team-best...Was 12th among all WHL skaters with 15 power-play goals...Became the 6th Prince George player in team history to record 40 or more goals in a single season...Tied for the Prince George team lead with 2 shorthanded goals...Averaged 1.24 points per game, which led the team...Also appeared in 1 playoff game with the Cougars...In 2009-10, had his season cut short due to injury, but still appeared in 16 games, recording 10 goals and 19 points...In 2008-09, led the Cougars with 30 goals, 30 assists and 60 points in 65 games...His point total placed him 3rd among all WHL rookies...Tied for the team lead in playoff points that season, recording 2 assists...Became the 1st 16-year-old WHL rookie to score 30 or more goals in a season since Patrick Marleau in 1995-96...Finished with a team-high 60 points and beat out Evgeny Grachev and Dmitry Kulikov to be named the Canadian Hockey League and WHL Rookie of the Year...In 2007-08, played his 1st major junior league season, skating in 4 games.



CEDRICK DESJARDINS

POSITION Goaltender

CATCHES Right

HEIGHT 6-0

ACQUIRED In a trade from Montreal on February 14, 2013.

WEIGHT 203


BORN September 30, 1985 (Edmundston, New Brunswick)

CAREER STATISTICS

REGULAR SEASON												PLAYOFFS						
SEASON	TEAM	LEAGUE	GP	W	L	OT	MIN	GA	SO	GAA	PCT	GP	W	L	MIN	SO	AVG	
2002-03	RIMOUSKI	QMJHL	23	1	19	0	1239	109	0	5.28	0.87	-	-	-	-	-	-	
2003-04	RIMOUSKI	QMJHL	20	8	11	0	1119	72	0	3.86	0.901	1	0	0	14	0	0.00	
2004-05	RIMOUSKI	QMJHL	44	30	7	4	2439	120	2	2.95	0.909	13	12	1	767	1	2.66	
2005-06	QUEBEC	QMJHL	41	28	10	0	2254	111	5	2.95	0.906	23	14	9	1423	1	2.55	
2006-07	CINCINNATI	ECHL	44	24	19	1	2648	112	4	2.54	0.917	-	-	-	-	-	-	
	HAMILTON	AHL	3	0	2	0	142	7	0	2.96	0.879	-	-	-	-	-	-	
2007-08	CINCINNATI	ECHL	22	16	4	2	1285	41	5	1.92	0.934	16	11	4	947	1	1.83	
	HAMILTON	AHL	12	4	3	2	572	29	0	3.04	0.909	-	-	-	-	-	-	
2008-09	HAMILTON	AHL	30	16	12	0	1718	73	4	2.55	0.919	-	-	-	-	-	-	
2009-10	HAMILTON	AHL	45	29	9	4	2576	86	6	2.00	0.919	10	6	4	596	1	2.62	
2010-11	NORFOLK	AHL	24	15	6	1	1391	60	1	2.59	0.905	-	-	-	-	-	-	
	TAMPA BAY	NHL	2	2	0	0	120	2	0	1.00	0.968	-	-	-	-	-	-	
2011-12	LAKE ERIE	AHL	32	16	11	5	1936	68	3	2.11	0.932	-	-	-	-	-	-	
2012-13	HAMILTON	AHL	22	7	13	2	1285	63	2	2.94	0.905	-	-	-	-	-	-	
	SYRACUSE	AHL	14	8	5	1	851	30	3	2.12	0.918	18	13	5	1098	3	2.30	
	TAMPA BAY	NHL	3	0	3	0	160	8	0	3.00	0.890	-	-	-	-	-	-	
	NHL TOTALS		5	2	3	0	280	10	0	2.14	0.926	-	-	-	-	-	-	

CAREER

Signed by Tampa Bay on July 3, 2013. **2012-13:** Appeared in 3 games with the Lightning, compiling a record of 0-3-0 to go along with a 3.00 goals-against average and .890 save percentage...Played in 36 AHL games, splitting the season between the Hamilton Bulldogs and Syracuse Crunch, registering a record of 15-18-3 to go with a 2.61 goals-against average and .910 save percentage...Posted 5 shutouts during the season, including 3 in only 14 games with Syracuse...Appeared in 18 Calder Cup playoff games with the Crunch, notching a record of 13-5-0 to go along with a 2.30 goals-against average and .908 save percentage... **2011-12:** Appeared in 32 games with the Lake Erie Monsters of the AHL, posting a record of 16-11-5...Led the AHL in save percentage (.932) and ranked 3rd in goals against average (2.11)... **2010-11:** Appeared in 2 NHL games with the Lightning, posting 2 wins and a 1.00 goals-against average and .968 save percentage...Earned his 1st career NHL win in his debut on 12/30 vs. MTL...Played in 24 games with the Norfolk Admirals of the AHL, notching a record of 15-6-1 to go along with a 2.59 goals-against average and .905 save percentage... **2009-10:** Appeared in 45 games with the Bulldogs, posting a record of 29-9-4...Led the AHL for goals-against average (2.00), 2nd for shutouts (6), 4th for wins and 6th for save percentage...Represented Hamilton at the 2010 AHL All-Star Classic... **2008-09:** Posted a 16-12-0 record in 30 games with the Bulldogs...Ranked 11th overall among league goaltenders with a .919 save percentage...Tied for 4th in the league in shutouts... **2007-08:** Played 22 games with Cincinnati of the ECHL...Posted a league-best 1.92 goals-against average and .934 save percentage...Ranked 1st among ECHL goaltenders in shutouts with 5...Named the Finals MVP of the 2007 ECHL playoffs on his way to winning the Kelly Cup...Appeared in 12 games with Hamilton, posting a 4-3-2 record with a .909 save percentage... **2006-07:** Began the season in the ECHL, playing a league career-high 44 games...Posted an ECHL career-best 24 wins...Tied for 5th in the league with a 2.54 goals-against average...Named to the ECHL all-rookie team...Also made his professional debut with Hamilton, playing in 3 games... **Junior Career:** Played in 128 QMJHL games with the Rimouski Oceanic and Quebec Remparts, posting a 67-47-4 record... **2005-06:** Ranked 10th in the league in goals-against average with a mark of 2.95...Was 5th in the league with 28 wins...Also tied for 6th in the league with a .906 save percentage...Helped backstop Quebec to the 2006 CHL Memorial Cup by posting a 3-1 record with a .926 save percentage en route to being named top goaltender and to the Memorial Cup All-Star Team... **2004-05:** Led the league with 30 wins...Ranked in the top 10 in the league with a goals-against average of 2.95...Tied for 6th in the QMJHL with a .909 save percentage...Aided the Oceanic to the 2005 Memorial Cup where they lost to the London Knights.



JONATHAN DROUIN

POSITION Left Wing

SHOOTS Left

HEIGHT 5-11

ACQUIRED Selected in the first round, third overall, at the 2013 NHL Entry Draft.

WEIGHT 194


BORN March 27, 1995 (Ste-Agathe, Quebec)

CAREER STATISTICS

SEASON	TEAM	LEAGUE	GP	REGULAR SEASON						PLAYOFFS				
				G	A	TP	+/-	PIM		GP	G	A	TP	PIM
2011-12	HALIFAX	QMJHL	33	7	22	29	-	12		17	9	17	26	4
2012-13	HALIFAX	QMJHL	49	41	64	105	-	32		17	12	23	35	14
	CANADA	WJC	6	2	2	4	-	0		-	-	-	-	-

CAREER

Signed by Tampa Bay on July 5, 2013...**Junior Career:** Skated in 82 career games for the Halifax Mooseheads (QMJHL), posting 48 goals and 134 points to go along with 44 penalty minutes...2012-13: Led the Halifax Mooseheads in goals (41), assists (64), short-handed goals (4), and points (105) during the 2012-13 season...His 105 points ranked 2nd in the QMJHL...Ranked 2nd on the team in plus-minus rating with a+48...Helped Halifax win the QMJHL Championship and the Memorial Cup after leading the Mooseheads in assists (23) and points (35) during the playoffs...Ranked 1st in short-handed goals in the playoffs with 2...Awarded the Most Valuable Player for both the regular season and the playoffs...Named the QMJHL Best Professional Prospect and given the Mike Bossy Trophy...Named to the QMJHL First All-Star Team...Represented Team Canada at the 2013 World Junior Championships scoring 2 goals and totaling 4 points in 6 games...2011-12: Played in 33 games for Halifax accumulating 7 goals and 22 assists during the 2011-12 season...Ranked 3rd on the Mooseheads in goals (9), 1st in assists (17), and 2nd in points (26) during the QMJHL playoffs.



DANICK GAUTHIER

POSITION Center

SHOOTS Left

HEIGHT 6-2

ACQUIRED Signed as a free agent on March 2, 2012

WEIGHT 201

BORN October 24, 1991 (Waterloo, Quebec)

CAREER STATISTICS

SEASON	TEAM	LEAGUE	REGULAR SEASON							PLAYOFFS				
			GP	G	A	TP	+/-	PIM		GP	G	A	TP	PIM
2007-08	MAGOG	QMAAA	45	16	32	48	-	34		8	1	5	6	6
2008-09	CANADIENS	QMAAA	21	10	22	32	-	34		-	-	-	-	-
	SHAWINIGAN	QMJHL	1	0	1	1	-	0		-	-	-	-	-
	SAINT JOHN	QMJHL	21	5	2	7	-	12		4	1	1	2	0
2009-10	SAINT JOHN	QMJHL	66	13	9	22	-	68		21	6	4	10	8
2010-11	SAINT JOHN	QMJHL	65	11	19	30	-	78		18	3	1	4	21
2011-12	SAINT JOHN	QMJHL	66	47	39	86	-	67		17	13	8	21	28
	FLORIDA	ECHL	5	3	3	6	1	0		-	-	-	-	-
2012-13	SYRACUSE	AHL	38	5	5	10	-2	32		-	-	-	-	-

CAREER

Signed as a free agent on 3/2/12...**2012-13:** Played in 38 games for Syracuse, scoring 5 goals and totaling 10 points...Skated in 5 games with the Florida Everblades (ECHL), scoring 3 goals while adding 3 assists...**JUNIOR CAREER:** Appeared in 219 career QMJHL games with Saint John and Shawinigan, amassing 76 goals and 146 points...**2011-12:** Played in 66 games with Saint John (QMJHL), recording 47 goals and 86 points to go along with 67 penalty minutes...Ranked 1st on the Sea Dogs and 8th (tie) in the QMJHL for points and 2nd in the league for goals...Ranked 4th (tie) in the league in plus/minus with a plus-46 rating...Recorded 4 hat-tricks and led the team with 13 power-play goals...Skated in 17 playoff games with Saint John, notching 13 goals and 21 points...Ranked 3rd (tie) for playoff scoring in goals...Played in 4 Memorial Cup games, tallying a goal and 2 points...**2010-11:** Played in 65 games with the Sea Dogs, posting 11 goals and 30 points to go along with 78 penalty minutes...Appeared in 18 playoff games, registering 3 goals and 21 penalty minutes...Member of the Sea Dogs team that won the Memorial Cup...Skated in 3 Memorial Cup games...**2009-10:** Played in 66 games with Saint John, collecting 13 goals and 22 points...Appeared in 21 postseason games, recording 6 goals and 10 points...**2008-09:** Played in 21 games with Saint John, potting 5 goals and 7 points...Skated in 1 game with Shawinigan, notching an assist...Appeared in 4 playoff games with the Sea Dogs, posting a goal and 2 points.



BE THE THUNDER™



RADKO GUDAS

POSITION Defense

SHOOTS Right

HEIGHT 6-0

ACQUIRED Selected in the third round, 66th overall, at the 2010 NHL Entry Draft.

WEIGHT 206


BORN June 5, 1990 (Kladno, Czech Republic)

CAREER STATISTICS

SEASON	TEAM	LEAGUE	REGULAR SEASON							PLAYOFFS				
			GP	G	A	TP	+/-	PIM		GP	G	A	TP	PIM
2007-08	BEROUN	CZECH-2	35	0	4	4	-	61		-	-	-	-	-
	KLADNO	CZECH	-	-	-	-	-	-		1	0	0	0	0
	CZECH	WJC-U18	5	1	1	2	-	12		-	-	-	-	-
2008-09	BEROUN	CZECH-2	21	0	3	3	-	74		-	-	-	-	-
	KLADNO	CZECH	7	0	1	1	-	8		-	-	-	-	-
	CZECH	WJC-A	6	2	1	3	-	8		-	-	-	-	-
2009-10	EVERETT	WHL	65	7	30	37	-	151		3	0	2	2	4
2010-11	NORFOLK	AHL	76	4	13	17	-	165		6	0	0	0	7
2011-12	NORFOLK	AHL	73	7	13	20	-	195		16	0	3	3	14
2012-13	SYRACUSE	AHL	57	4	16	20	-	207		12	2	1	3	34
	TAMPA BAY	NHL	22	2	3	5	3	38		-	-	-	-	-
NHL TOTALS			22	2	3	5	3	38		-	-	-	-	-

CAREER

Signed by Tampa Bay on August 9, 2010... **2012-13:** Played in 22 games with the Lightning in his 1st NHL season, collecting 2 goals and 5 points to go along with 38 penalty minutes...Ranked 7th in the NHL among rookies for hits with 87 despite only appearing in 22 games...Both goals during the season came against the Maple Leafs... Scored his 1st career NHL goal on 3/20 at TOR...Made his NHL debut on 3/12 at FLA...Skated in 57 games with the Crunch, collecting 4 goals and 20 points to go along with 207 penalty minutes...Ranked 1st in the AHL with a plus-32 rating and was 6th in the league for penalty minutes...Appeared in 12 playoff games with the Crunch, tallying 2 goals and 3 points to go along with 34 penalty minutes... **2011-12:** Skated in 73 games with Norfolk, collecting 7 goals and 20 points to go along with 195 penalty minutes and a plus-19 rating...Ranked 1st on the Admirals and 7th in the AHL in penalty minutes...Appeared in 16 Calder Cup playoff games, recording 3 assists and 14 penalty minutes...Won the Calder Cup as a member of Norfolk... **2010-11:** Skated in 76 games with Norfolk of the AHL in his 1st professional season...Recorded 4 goals, 13 assists and 17 points...His goal total tied for 4th among all Admirals defensemen...Ranked 2nd on Norfolk with 165 penalty minutes...Tied for 3rd on the team and led all Admirals defensemen with a plus-15 rating... **2009-10:** Made his North American junior debut, appearing in 65 games with Everett of the WHL...Recorded 7 goals and 37 points, which ranked 1st among all team defensemen...His 30 assists ranked 5th on the team and 1st among all Everett defensemen...Led the club in plus/minus with a plus-45 rating and 151 penalty minutes...Skated in 3 playoff games with the Silvertips, tying all Everett defensemen for 2nd place with 2 assists...Also registered an even rating and 4 penalty minutes. **2008-09:** Played in his 2nd season with Beroun of the Czech 2nd tier league, appearing in 21 games...Recorded 3 points, all assists, while also recording 74 penalty minutes...Made his Czech Elite League regular season debut, playing in 7 games and notching 1 assist... **2007-08:** Played 35 games with Beroun, totaling 4 assists and 61 penalty minutes...Made his Czech Elite League debut in the postseason, skating in 1 game with Kladno... **INTERNATIONAL CAREER:** Skated in 6 games at the 2009 World Junior Championships...Registered 2 goals, an assist and 3 points, while totaling 8 penalty minutes...Played for the Czech Republic in Division I, Group A of the 2008 U-18 World Junior Championships, notching a goal, an assist and 12 penalty minutes in 5 games...Helped the Czechs win the group and earn a promotion to the top division in 2009.



RIKU HELENIUS

POSITION Goaltender

CATCHES Left

HEIGHT 6-3

ACQUIRED Selected in the first round, 15th overall,
at the 2006 NHL Entry Draft.

WEIGHT 208

BORN March 1, 1988 (Palkane, Finland)

CAREER STATISTICS

REGULAR SEASON

PLAYOFFS


SEASON	TEAM	LEAGUE	GP	W	L	OT	MIN	GA	SO	GAA	GP	W	L	MIN	SO	AVG
2002-03	ILVES JR.	FINLAND JR.	1	-	-	-	-	3	0	3.00	-	-	-	-	-	-
2003-04	ILVES JR.	FINLAND JR.	-	-	-	-	-	-	-	-	-	-	-	-	-	-
2004-05	ILVES JR.	FINLAND JR.	2	-	-	-	-	-	-	2.77	-	-	-	-	-	-
2005-06	ILVES	FINLAND	5	-	-	-	-	-	-	-	-	-	-	-	-	-
	ILVES JR.	FINLAND JR.	26	-	-	-	-	-	-	2.68	-	-	-	-	-	-
2006-07	FINLAND	WJC U-18	6	4	1	1	360	11	1	1.83	-	-	-	-	-	-
	ILVES	FINLAND	-	-	-	-	-	-	-	-	-	-	-	-	-	-
2007-08	SEATTLE	WHL	41	22	12	6	2358	95	3	2.42	9	4	5	534	0	2.70
2008-09	AUGUSTA	ECHL	8	3	4	1	463	34	0	4.41	-	-	-	-	-	-
	MISSISSIPPI	ECHL	3	1	1	1	184	7	0	2.28	-	-	-	-	-	-
	NORFOLK	AHL	25	9	15	0	1388	63	1	2.72	-	-	-	-	-	-
	TAMPA BAY	NHL	1	0	0	0	7	0	0	0	-	-	-	-	-	-
2009-10	ELMIRA	(ECHL)	-	-	-	-	-	-	-	-	2	0	1	87	0	6.90
	NORFOLK	AHL	12	5	7	0	719	33	0	2.75	-	-	-	-	-	-
	SODERTALJE	SEL	9	-	-	-	545	22	0	2.42	-	-	-	-	-	-
2010-11	SODERTALJE	SEL	18	-	-	-	911	46	0	3.03	-	-	-	-	-	-
2011-12	JYP	SM-LIIGA	33	-	-	-	-	-	-	1.64	13	-	-	-	-	1.73
2012-13	SYRACUSE	AHL	32	17	14	0	1772	76	4	2.57	-	-	-	-	-	-
NHL TOTALS			1	0	0	0	7	0	0	0	-	-	-	-	-	-

CAREER

Re-signed by Tampa Bay on 6/14/12...**2012-13:** Played in 32 games for Syracuse, compiling a 17-14-3 record with 4 shutouts...Registered a 2.57 goals against average and a .900 save percentage...Named AHL player of the week on 2/18 after posting allowing 1 goal through 3 games for a 3-0-0 record and 2 shutouts...**2011-12:** Played in 33 games for JYP of Finland's SM-liiga, compiling a 1.64 goals against average and .936 save percentage...Appeared in 13 playoff games, posting a 1.73 goals against average and .947 save percentage...Helped lead JYP to the league championship...Given the Urpo Ylonen Award as the top goaltender during the regular season...**2010-11:** Played in 18 games with Sodertalje of the Swedish Elite League, posting a 3.03 goals against average and a .884 save percentage...**2009-10:** Played in 12 games with Norfolk, posting a 5-7-0 record with a 2.75 goals against average and a .896 save percentage...Appeared in 9 games with Sodertalje (SEL), registering a 2.42 goals against average and a .939 save percentage...**2008-09:** Played in 1 game with the Lightning...Made his NHL debut with the Lightning in a relief effort on 1/30 vs. PHI...Played in 25 games with Norfolk, posting a 9-15-0 record with a 2.72 goals against average and a .918 save percentage...Appeared in 8 games with Augusta (ECHL), compiling a record of 3-4-1 with a 4.41 goals against average and a .874 save percentage...**2007-08:** Played in 41 games with Seattle (WHL), registering a 22-12-6 record with a 2.42 goals against average, a .915 save percentage and 3 shutouts...Ranked 9th in the WHL in goals against average and 7th in save percentage...**2006-07:** Played for Ilves in Finland...**INTERNATIONAL CAREER:** Represented Finland at the World Junior Championship Under-18 in 2006.



BE THE THUNDER™



JAROSLAV JANUS

POSITION Goaltender

CATCHES Right

HEIGHT 6-0

ACQUIRED Selected in the sixth round, 162nd overall, in the 2009 NHL Entry Draft

WEIGHT 191

BORN September 21, 1989 (Presov, Slovakia)

CAREER STATISTICS

REGULAR SEASON											PLAYOFFS					
SEASON	TEAM	LEAGUE	GP	W	L	OT	MIN	GA	SO	GAA	GP	W	L	MIN	SO	AVG
2007-08	ERIE	OHL	48	13	29	2	2740	201	0	4.40	-	-	-	-	-	-
2008-09	ERIE	OHL	49	25	20	3	2818	152	3	3.24	5	1	4	285	1	4.21
	SLOVAKIA	WJC-A	7	3	4	0	394	21	0	3.20	-	-	-	-	-	-
2009-10	NORFOLK	AHL	13	7	6	0	783	27	1	2.07	-	-	-	-	-	-
	ERIE	OHL	13	7	4	2	770	36	0	2.81	-	-	-	-	-	-
2010-11	FLORIDA	ECHL	27	12	13	0	1491	76	0	3.06	-	-	-	-	-	-
	NORFOLK	AHL	9	2	5	1	478	29	0	3.64	-	-	-	-	-	-
2011-12	NORFOLK	AHL	34	23	8	2	1986	78	1	2.36	4	3	1	248	1	1.69
2012-13	BRATISLAVA	KHL	47	18	16	13	2879	104	5	2.17	2	0	2	119	0	4.03

CAREER

Signed by Tampa Bay on 1/1/10...**2012-13:** Played in 47 games for Bratislava Slovan of the KHL...Posted an 18-16-13 record leading his team to the playoffs...Tied for 9th with a 0.928 save percentage and tied for 3rd in shutouts with 5...Started 2 playoff games...**2011-12:** Played in 34 games with the Admirals, compiling a record of 23-8-2 with a 2.36 goals against average and a .914 save percentage...Won 15 straight games to close out the season...Appeared in 4 Calder Cup playoff games, registering a 3-1 record with a 1.69 goals against average and a .937 save percentage, including 1 shutout...Won the Calder Cup with the Admirals...**2010-11:** Appeared in a total of 36 games, splitting time between Florida of the ECHL and Norfolk of the AHL...Played his 1st season in the ECHL, recording 12 wins and 13 losses in 27 games...Ranked 11th among all ECHL goaltenders in save percentage with a mark of .912...Recalled by Norfolk on 12/26 and again on 1/17...Recorded 2 wins in 9 games during his stint with the Admirals...**2009-10:** Split time between Norfolk of the American Hockey League and Erie of the OHL, playing in a total of 26 games...Made his professional debut with Norfolk of the AHL, appearing in 13 games, while posting 7 wins...Made his 1st professional start on 10/14 at Albany...Earned his 1st win as a professional on 1/22 at Springfield...Recalled from Norfolk on 2/24...At the time of his recall, he was on a 4-game winning-streak and had won 6 of his last 7 games, posting a 6-1-0 record with a 1.98 GAA and .922 save percentage...**JUNIOR CAREER:** Appeared in 110 games with Erie of the OHL, logging 6,328 minutes and posting a 45-53-7 record with a 3.69 GAA and a .902 save percentage...Joined Erie after being released from his professional tryout contract on 11/4/09...Played in 13 games with the Otters in 2009-10, posting 7 wins, a 2.81 GAA and a .918 save percentage...In 2008-09, Janus posted a 25-20-3 record with a 3.24 goals-against average in 49 games with Erie...He led the Otters in games played, wins, shutouts with 3, and save percentage with .908...His 1,500 saves were good for 8th overall among all OHL goaltenders and his 2,818 minutes played and 3.24 GAA ranked 11th...Janus' 25 wins and .908 save percentage also ranked 8th in the league...Posted the OHL's 3rd-best record in shutouts at 4-1...Also played in 5 playoff games with Erie, posting 1 shutout and a 1-4-0 record...Played in 48 games in his 1st junior season with Erie in 2007-08, recording 13 wins...His 2,740 minutes played ranked 10th among all OHL goaltenders...Ranked 4th among all OHL goaltenders in saves with 1,666...**INTERNATIONAL CAREER:** Represented Team Slovakia at the 2009 World Junior Championships in Ottawa...Posted a 3-4-0 record with a 3.20 GAA and a .932 save percentage in 7 games...Named the tournament's top goaltender by attending media.



TYLER JOHNSON

POSITION	Center	SHOOTS	Right
HEIGHT	5-9	ACQUIRED	Signed as a free agent on March 7, 2011
WEIGHT	181	BORN	July 29, 1990 (Spokane, WA)

CAREER STATISTICS

			REGULAR SEASON						PLAYOFFS				
SEASON	TEAM	LEAGUE	GP	G	A	TP	+/-	PIM	GP	G	A	TP	PIM
2007-08	SPOKANE	WHL	69	13	22	35	-	34	21	5	3	8	24
2008-09	SPOKANE	WHL	62	26	35	61	-	52	12	5	3	8	8
2009-10	SPOKANE	WHL	64	36	35	71	-	32	7	3	5	8	0
2010-11	SPOKANE	WHL	71	53	62	115	-	48	14	7	7	14	9
2011-12	NORFOLK	AHL	75	31	37	68	-	28	14	6	8	14	6
2012-13	SYRACUSE	AHL	62	37	28	65	-	34	18	10	11	21	18
	TAMPA BAY	NHL	14	3	3	6	3	4	-	-	-	-	-
NHL TOTALS			14	3	3	6	3	4	-	-	-	-	-


CAREER

Signed by Tampa Bay as a free agent on 3/7/11...**2012-13:** Skated in 14 games for the Lightning, registering 3 goals and 6 points...Played in his 1st NHL game on 3/14 vs. NYL...Recorded 2 multi-point games with his 1st coming on 3/16 vs. CAR...Scored his 1st career NHL goal on 3/16 vs. CAR...Skated in a career-high 16:53 TOI vs. FLA on 4/2...Skated in 62 games with Syracuse, scoring a league-leading 37 goals and totaling 65 points...Ranked 1st on Syracuse in power play goals with 12...Awarded the Les Cunningham Award as the AHL's Most Valuable Player...Named to the AHL's First All-Star Team...Named to the 2013 Dunkin' Donuts AHL All-Star Classic...**2011-12:** Played 1st professional season with the Admirals, skating in 75 games and recording 31 goals and 68 points...Ranked 2nd on the Admirals in goals and 3rd in points...Ranked 2nd in the AHL in rookie scoring in points and 3rd in goals...Named AHL Player of the Month in March after recording 11 goals, 11 points and a plus-13 rating...Held a nine-game goal scoring streak from 3/3 through 3/24...Skated in 14 Calder Cup playoff games, registering 6 goals and 14 points...Won the Calder Cup with Norfolk...

JUNIOR CAREER: Has skated in a total of 266 WHL games, all with the Spokane Chiefs, registering 128 goals, 154 assists and 282 points...Had his best season in 2010-11, scoring a league-leading 53 goals in a WHL career-high 71 games...Also recorded 62 assists which ranked 5th among all WHL skaters and 115 points which were 2nd among all WHL players...Ranked 7th in the WHL with 17 power-play goals...Was 2nd among all WHL skaters with 38 power-play assists...Was tied for 2nd in the league with 6 shorthanded goals and was 14th with 7 game-winning tallies...Appeared in 14 postseason games, recording 7 goals and 14 points...His goal and point totals ranked 2nd on the club in the playoffs...Led the team with 1 shorthanded tally in the postseason...In 2009-10, amassed 36 goals and 71 points in 64 games...Ranked 2nd on the team in goals and was 3rd in points...Also ranked 3rd on the team with 35 assists and was 2nd on the club with 11 power-play goals...Was 1 of 3 Chiefs players to average over a point per game that season...Also appeared in 7 postseason games with Spokane, registering 8 points which ranked 3rd on the team...Tied for the team lead with 5 assists in the playoffs and tied for 2nd on the club with 1 power-play goal...In 2008-09, recorded 26 goals, 35 assists and 61 points in 62 games...Ranked 3rd on the team in goals and in points...Finished 6th on the club with a plus-26 rating...Tied for 2nd on the team with 8 power-play goals...Also had 8 points in 12 postseason games, good for 4th on the team...Tied for the team lead with 2 power-play goals...In 2007-08, made his major junior debut, appearing in 69 games with the Chiefs...Had 13 goals and 25 points...Was 9th on Spokane in points.



BE THE THUNDER™



DMITRY KOROBOV

POSITION Defense

SHOOTS Left

HEIGHT 6-3

ACQUIRED Signed as a free agent on August 2, 2012

WEIGHT 235


BORN March 12, 1989 (Novopolotsk, Belarus)

CAREER STATISTICS

			REGULAR SEASON						PLAYOFFS				
SEASON	TEAM	LEAGUE	GP	G	A	TP	+/-	PIM	GP	G	A	TP	PIM
2008-09	MINSK	KHL	12	0	2	2	-	6	-	-	-	-	-
	BOBRUYSK	BELARUS	24	1	10	11	-	32	-	-	-	-	-
	MINSK	BELARUS	1	0	1	1	-	0	-	-	-	-	-
	BELARUS	WC-A	3	0	0	0	-	0	-	-	-	-	-
2009-10	SOLIGORSK	BELARUS	4	0	0	0	-	4	-	-	-	-	-
2010-11	MINSK	KHL	31	1	6	7	-	24	6	1	2	3	10
	BELARUS	WC-A	6	2	3	5	-	0	-	-	-	-	-
2011-12	MINSK	KHL	39	1	10	11	-	16	3	0	0	0	2
	BELARUS	WC-A	7	0	3	3	-	4	-	-	-	-	-
2012-13	SYRACUSE	AHL	65	3	19	22	-	34	17	1	1	2	9

CAREER

Signed his 1st professional contract with Tampa Bay on 8/2/12...**2012-13:** Skated in 65 games with the Syracuse Crunch (AHL), recording 3 goals and 22 points to go along with 34 penalty minutes and a plus-20 rating...Ranked 3rd on the Crunch defense for points and assists (19)...Ranked tied for 2nd in the AHL among rookies for plus/minus...2 of his 3 goals during the regular season were scored while on the man-advantage...Made his AHL/pro debut on 10/12 at Rochester...Recorded his 1st AHL/pro point (assist) on 10/20 at Binghamton...Scored his first pro/AHL goal 11/7 at Hamilton...Skated in 17 Calder Cup playoff games, posting 1 goal and 2 points to go with 9 penalty minutes...**2011-12:** Played in 39 games with Dynamo Minsk in the KHL, recording a goal and 11 points to go along with 16 penalty minutes...Played in a career-high 39 games and set career highs in assists (10) and points...Ranked 4th on Minsk in assists among defensemen...Finished the season with a +12 rating, ranking 4th on the club...Ranked 5th among Minsk defensemen in average ice time with 18:52 per game...Skated in 3 playoff games and 2 penalty minutes...Appeared in 7 games with Belarus at the IIHF World Championships held in Finland and Sweden, posting 3 assists and 4 penalty minutes...Led Belarus in average ice time during the tournament with 23:21 per game and led all defensemen with 13 shots on goal...**2010-11:** Played in 31 games with Dynamo Minsk (KHL), posting a goal and 7 points to go with 24 penalty minutes...Skated in 6 postseason games, recording a goal and 3 points with 10 penalty minutes...Ranked 4th on the club in penalty minutes during the playoffs...Appeared in 6 games with Belarus at the IIHF World Championships held in Slovakia, notching 2 goals and 5 points...Ranked tied for 3rd on Belarus in points and led all defensemen in goals...**2009-10:** Played in 4 games with Soligorsk of the Belarus League, recording 4 penalty minutes...**2008-09:** Skated in 12 games with Minsk (KHL), registering 2 assists and 6 penalty minutes...Played in 24 games with Bobruysk (Belarus), recording 1 goal and 11 points with 32 penalty minutes...Skated in 1 game with Minsk of the Belarus League, earning an assist...Appeared in 3 games for Belarus at the IIHF World Championships held in Switzerland.



NIKITA KUCHEROV

POSITION Right Wing

SHOOTS Right

HEIGHT 5-11

ACQUIRED Selected in the second round, 58th overall,
at the 2011 NHL Entry Draft

WEIGHT 178

BORN June 17, 1993 (Moscow, Russia)

CAREER STATISTICS

SEASON	TEAM	LEAGUE	REGULAR SEASON						PLAYOFFS				
			GP	G	A	TP	+/-	PIM	GP	G	A	TP	PIM
2010-11	CSKA-2	MHL	41	27	31	58	-	81	-	-	-	-	-
	CSKA	KHL	8	0	2	2	-	0	-	-	-	-	-
	RUSSIA	U18	7	11	10	21	-	6	-	-	-	-	-
2011-12	CSKA	KHL	18	1	4	5	-	4	-	-	-	-	-
	CSKA-2	MHL	23	24	19	43	-	40	7	3	1	4	0
	RUSSIA	WJC	7	2	5	7	-	2	-	-	-	-	-
2012-13	QUEBEC	QMJHL	6	3	7	10	-	2	-	-	-	-	-
	ROUYN-NORANDA	QMJHL	27	26	27	53	-	18	14	9	15	24	10
	RUSSIA	WJC	7	5	3	8	-	2	-	-	-	-	-

CAREER

Signed his 1st professional contract with Tampa Bay on 9/10/12...**2012-13:** Skated in 33 QMJHL games with the Quebec Remparts and Rouyn-Noranda Huskies, posting 29 goals and 63 points to go along with a +17 rating and 14 penalty minutes...Skated in 6 games with Quebec, posting 3 goals and 10 points before being traded to Rouyn-Noranda on 11/21...Appeared in 27 games with the Huskies, registering 26 goals and 53 points to go along with a +18 rating and 12 penalty minutes...Ranked 5th on the Huskies for goals and 7th for points...Skated in 14 playoff games with Rouyn-Noranda, recording 9 goals and 24 points to go along with 10 penalty minutes and a +8 rating...Ranked 2nd on the Huskies for playoff points and assists (15) and was tied for 2nd for goals...Ranked tied for 1st on the Huskies in playoff plus/minus...Missed the beginning of the season due to off-season shoulder surgery...**2011-12:** Played in 18 games with CSKA Moscow of the KHL, recording 1 goal and 5 points...Appeared in 23 games with CSKA's junior team (MHL), registering 24 goals and 43 points...Played in 7 postseason games with CSKA-2, recording 3 goals and 4 points...**2010-11:** Played in 41 games with CSKA-2, recording 27 goals and 58 points to go along with 81 penalty minutes...Played in 8 games with CSKA (KHL), notching 2 assists...**INTERNATIONAL CAREER:** Has represented Russia on 3 occasions in international play and has won medals each time...2013: Skated for Russia at the World Junior championships, helping them win the Bronze Medal...Appeared in 7 games, recording 5 goals and 8 points to go along with 2 penalty minutes...2012: Appeared in 7 games for Russia at the World Junior Championships, registering 2 goals and 7 points, helping them capture the Silver Medal...2011: Represented Russia at the U-18 World Championships, skating in 7 games as his native country captured the Bronze Medal...Skated in 7 games, recording 11 goals and 21 points to go along with 6 penalty minutes.



BE THE THUNDER™



PIERRE-CEDRIC LABRIE

POSITION Left Wing

SHOOTS Left

HEIGHT 6-3

ACQUIRED Signed as a free agent December 30, 2011

WEIGHT 236


BORN December 6, 1986 (Baie-Comeau, Quebec)

CAREER STATISTICS

			REGULAR SEASON						PLAYOFFS					
SEASON	TEAM	LEAGUE	GP	G	A	TP	+/-	PIM	GP	G	A	TP	PIM	
2003-04	COATICOOK	QJHL	46	13	12	25	-	96	-	-	-	-	-	
	QUEBEC	QMJHL	1	0	0	0	-	0	-	-	-	-	-	
2004-05	COATICOOK	QJHL	15	3	4	7	-	59	-	-	-	-	-	
2005-06	RESTIGOUCHE	MJRHL	54	43	43	86	-	153	-	-	-	-	-	
	BAIE-COMEAU	QMJHL	-	-	-	-	-	-	4	2	2	4	6	
2006-07	BAIE-COMEAU	QMJHL	68	35	28	63	-	113	11	8	6	14	35	
2007-08	MANITOBA	AHL	67	7	11	18	-	108	3	0	0	0	2	
2008-09	MANITOBA	AHL	63	6	9	15	-	79	14	0	1	1	37	
2009-10	MANITOBA	AHL	45	5	1	6	-	69	-	-	-	-	-	
	PEORIA	AHL	16	0	1	1	-	16	-	-	-	-	-	
2010-11	NORFOLK	AHL	64	7	19	26	-	148	6	0	1	1	4	
2011-12	NORFOLK	AHL	56	14	21	35	-	107	18	5	4	9	34	
	TAMPA BAY	NHL	14	0	2	2	-2	15	-	-	-	-	-	
2012-13	SYRACUSE	AHL	39	11	7	18	-	83	-	-	-	-	-	
	TAMPA BAY	NHL	19	2	1	3	2	30	-	-	-	-	-	
NHL TOTALS			33	2	3	5	0	45	-	-	-	-	-	

CAREER

Signed by Tampa Bay as a free agent on 12/29/11. **2012-13:** Played in 19 games with the Lightning, recording 2 goals and 3 points to go along with 30 penalty minutes... Ranked tied for 5th among NHL rookies with 4 major penalties... Scored his 1st career NHL goal on 4/9 vs. OTT... Made his season debut with the Bolts on 1/21 at NYI... Skated in 39 games with the Crunch, notching 11 goals and 18 points to go along with 83 penalty minutes... Ranked 7th on Syracuse in penalty minutes... Registered a 3-game goal scoring streak from 12/7-12/12, recording 3 goals during that stretch... **2011-12:** Appeared in 14 games with the Lightning, collecting 2 assists and 15 penalty minutes... Recorded 1st career point (assist) on 1/21 at PHX... Made NHL debut on 1/7 at MTL... Played in 56 games with the Admirals, posting career-highs in goals (14), assists (21) and points (35)... Ranked 2nd on the team and AHL for plus/minus with a plus-33 rating... Skated in 18 Calder Cup playoff games, registering 5 goals and 9 points to go along with 34 penalty minutes... Won the Calder Cup... **2010-11:** Played in 1st season with the Admirals, skating in 64 games and collecting 7 goals and 26 points to go along with a career-high 148 penalty minutes... Appeared in 6 playoff games with Norfolk, posting an assist and 4 penalty minutes... **2009-10:** Played in 45 games with the Manitoba Moose (AHL), registering 5 goals and 6 points to go along with 69 penalty minutes... Traded from Vancouver to St. Louis in exchange for Yan Stastny on 3/3... Appeared in 16 games with the Peoria Rivermen (AHL), recording an assist and 16 penalty minutes... **2008-09:** Played in 63 games with Manitoba, tallying 6 goals and 15 points to go along with 79 penalty minutes... Ranked 4th on Moose for penalty minutes... Skated in 14 playoff games, collecting an assist and 37 penalty minutes... **2007-08:** Played in 1st professional season with the Moose, recording 7 goals and 18 points with 108 penalty minutes... Ranked 3rd (tie) on the team for penalty minutes... Registered 1st professional goal and assist on 10/20 at the Toronto Marlies... Made pro/AHL debut on 10/11 vs. Grand Rapids... **JUNIOR CAREER:** **2006-07:** Played in 68 games with Baie-Comeau (QMJHL), tallying 35 goals and 63 points in his final season in junior... Ranked 3rd (tie) on the team for penalty minutes with 113 and 5th in points... Played in 11 playoff games, collecting 8 goals and 14 points with 35 penalty minutes... Led the club in both goals and penalty minutes during the playoffs... **2005-06:** Played in 4 postseason games with Baie-Comeau, posting 2 goals and 4 points.



CHARLES LANDRY

POSITION Defense

SHOOTS Right

HEIGHT 6-0

ACQUIRED Signed as a free agent on September 15, 2010

WEIGHT 200

BORN June 3, 1991 (Napierville, Quebec)

CAREER STATISTICS

			REGULAR SEASON						PLAYOFFS				
SEASON	TEAM	LEAGUE	GP	G	A	TP	+/-	PIM	GP	G	A	TP	PIM
2007-08	DRUMMONDVILLE	QMJHL	61	5	8	13	-	47	-	-	-	-	-
2008-09	DRUMMONDVILLE	QMJHL	48	0	13	13	-	41	19	2	2	4	8
2009-10	DRUMMONDVILLE	QMJHL	68	6	24	30	-	41	14	3	2	5	10
2010-11	MONTREAL	QMJHL	57	11	29	40	-	30	10	1	3	4	12
	NORFOLK	AHL	-	-	-	-	-	-	1	0	0	0	0
2011-12	NORFOLK	AHL	23	0	6	6	-	19	0	0	0	0	0
	FLORIDA	ECHL	36	2	7	9	-	12	11	1	2	3	5
2012-13	FLORIDA	ECHL	51	4	12	16	-	33	13	0	1	1	11
	SYRACUSE	AHL	9	0	0	0	-	4	-	-	-	-	-

CAREER

Signed by Tampa Bay on 9/15/10...**2012-13:** Played in 51 games with the Florida Everblades (ECHL), scoring 4 goals and 12 assists for 16 points...Recorded career-highs for goals (4), assists (12), points (16) and penalty minutes (33)...Skated in 13 playoff games, picking up 1 assist and 11 penalty minutes...Played in 9 games with the Syracuse Crunch (AHL), notching 4 penalty minutes...**2011-12:** Skated in 23 games with Norfolk, collecting 6 assists and 19 penalty minutes...Recorded 1st career AHL/pro point (assist) on 10/29 at Syracuse...Played in 36 games with the Florida Everblades, notching 2 goals and 9 points...Appeared in 11 games with the Everblades during the playoffs, registering 1 goal and 3 points...Won the 2012 Kelly Cup with Florida...**2010-11:** Appeared in 1 AHL Calder Cup Playoff game with Norfolk following his recall on 4/22...**JUNIOR CAREER:** Recorded a total of 22 goals, 74 assists and 96 points in 234 career QMJHL games...Spent all of the 2010-11 regular season with the Montreal Juniors of the QMJHL, skating in 57 games in his 1st season with the club...Recorded QMJHL career-highs for goals (11), assists (29) and points (40)...Ranked 3rd among all team defensemen in points...Led all Montreal defensemen in goals and ranked 3rd among team blue-liners in assists...Was 3rd on the team with a plus-26 rating...Had the most power-play goals among club defensemen with 5...Also appeared in 10 QMJHL postseason games, recording a goal and 4 points...In 2009-10 had 6 goals and 30 points in 68 games...Appeared in 14 postseason games with Drummondville, recording 3 goals and 5 points...In 2008-09, matched his 13-point point total from the previous year...Had 13 points in 48 games, all assists...Made his QMJHL playoff debut, registering a pair of goals and 4 total points in 19 games...Made his major junior debut in 2007-08, skating in 61 games with Drummondville...Recorded 5 goals and 13 points.



BE THE **THUNDER**™



BRIAN LEE

POSITION Defense

SHOOTS Right

HEIGHT 6-3

ACQUIRED From Ottawa in exchange for D Matt Gilroy on February 26, 2012

WEIGHT 205


BORN March 26, 1987 (Moorhead, Minnesota)

CAREER STATISTICS

SEASON	TEAM	LEAGUE	REGULAR SEASON											PLAYOFFS				
			GP	G	A	P	+	-	PIM	PPG	SHG	GWG	S	GP	G	A	P	PIM
2004-05	LINCOLN	USHL	12	0	3	3	-	4	-	-	-	-	-	4	2	3	5	2
	USA	WJC	7	0	0	0	-	2	-	-	-	-	-	-	-	-	-	-
2005-06	NORTH DAKOTA	WCHA	44	4	23	27	-	44	-	-	-	-	-	-	-	-	-	-
	USA	WJC	7	1	0	1	-	8	-	-	-	-	-	-	-	-	-	-
2006-07	NORTH DAKOTA	WCHA	38	2	24	26	-	69	-	-	-	-	-	-	-	-	-	-
	USA	WJC	7	0	0	0	-	14	-	-	-	-	-	-	-	-	-	-
2007-08	OTTAWA	NHL	6	0	1	1	1	4	0	0	0	0	6	4	0	0	0	2
	BINGHAMTON	AHL	55	3	22	25	-	51	-	-	-	-	-	-	-	-	-	-
2008-09	OTTAWA	NHL	53	2	11	13	-2	33	1	0	1	51	-	-	-	-	-	-
	BINGHAMTON	AHL	27	2	10	12	-	41	-	-	-	-	-	-	-	-	-	-
2009-10	OTTAWA	NHL	23	2	1	3	-5	12	0	0	0	22	-	-	-	-	-	-
	BINGHAMTON	AHL	41	3	12	15	-	52	-	-	-	-	-	-	-	-	-	-
2010-11	OTTAWA	NHL	50	0	3	3	-10	24	0	0	0	35	-	-	-	-	-	-
2011-12	OTTAWA	NHL	35	1	7	8	-2	27	0	0	0	15	-	-	-	-	-	-
	TAMPA BAY	NHL	20	0	8	8	-6	8	0	0	0	17	-	-	-	-	-	-
2012-13	TAMPA BAY	NHL	15	0	0	0	-13	16	0	0	0	13	-	-	-	-	-	-
	SYRACUSE	AHL	11	0	1	1	-	25	-	-	-	-	7	0	0	0	0	0
TAMPA BAY TOTALS			35	0	8	8	-19	24	0	0	0	30	-	-	-	-	-	-
NHL TOTALS			209	5	31	36	-37	124	1	0	1	159	4	0	0	0	0	2

CAREER

Signed by Tampa Bay on 9/15/10...**2012-13:** Skated in 15 games with the Lightning, recording 16 penalty minutes...Reassigned by the Lightning to Syracuse (AHL) on 3/26...Skated in 11 games with the Crunch, registering an assist and 25 penalty minutes...Made his Crunch debut on 3/27 at Rochester...Tallied his first Crunch point (assist) on 4/13 vs. Rochester...Appeared in 7 Calder Cup playoff games with the Crunch...**2011-12:** Played in 20 games with the Lightning, collecting 8 assists and 8 penalty minutes...Set career highs in assists (15) and penalty minutes (35)...Registered his 1st points as a Bolt (2a) on 3/2 vs. NYR...Made his Lightning debut on 2/28 vs. MTL...Acquired from the Ottawa Senators on 2/26 in exchange for defenseman Matt Gilroy...Played in 35 games with the Senators, tallying a goal and 8 points...Scored his 1st goal of the season on 2/20 at NYI...**2010-11:** Skated in 50 games with the Senators, notching 3 assists and 24 penalty minutes...Played his 100th career NHL game vs. MTL on 1/21...Registered 6 blocked shots on 2 occasions...Credited with a game-high 5 hits at NYI on 1/13...**2009-10:** Appeared in 23 games with Ottawa, tallying 2 goals and 3 points to go along with 12 penalty minutes...Skated in 41 games with Binghamton, recording 3 goals and 15 points...Tied a career-high with 3 goals...Recalled to Ottawa from Binghamton (AHL) 5 times...**2008-09:** Played in 53 games with Ottawa, registering 2 goals and 13 points...Set a career-high with 51 shots...Ranked 6th among all rookie NHL defensemen in points (13) and shots (51)...Finished 9th among NHL rookie defensemen in average time on ice (18:53)...Recorded 1st NHL goal, the game-winner, at EDM 12/30...Had a 4-game point streak from 2/12 - 2/17...Tallied 12 points and 41 penalty minutes in 27 games with Binghamton...**2007-08:** Recorded an AHL career-high in assists (22) and points (25) with Binghamton...Made professional debut with Binghamton on 10/6 vs. Albany...Recorded 1st point (assist) with a power-play helper in 1st AHL game...Tallied 1st multi-point game with 2 assists against Hershey on 10/13...Notched 1st professional goal on 10/28 at Rochester...Recalled by Ottawa for the 1st time and made Senators/NHL debut on 3/25...Tallied 1st career NHL point (assist) on 4/3 at TOR...Appeared in each of Ottawa's 4 postseason games against Pittsburgh and was held scoreless...**2006-07:** Ranked 3rd among University of North Dakota defensemen with 26 points...Played in 3rd straight world junior championship, recording 14 penalty minutes in 7 games...**2005-06:** Named to WCHA Rookie Team...Led team defensemen with 23 assists and 27 points...**INTERNATIONAL CAREER:** Played 3 consecutive years for Team USA at the World Junior Championships from 2005-07...**2006-07:** Skated in 7 games for Team USA at the WJC in Sweden, recording 14 penalty minutes and won a Bronze Medal...**2005-06:** Played in 7 games for Team USA at the WJC in Canada, notching a goal and 8 penalty minutes...Finished 4th place with Team USA...**2004-05:** Appeared in 7 games for Team USA at the WJC held in the USA, registering 2 penalty minutes...Finished 4th place with Team USA.



DAN MILAN

POSITION

Defense

SHOOTS

Left

HEIGHT

6-3

ACQUIRED

Signed as a free agent on September 23, 2011

WEIGHT

204

BORN

April 14, 1992 (Detroit, Michigan)

CAREER STATISTICS

SEASON	TEAM	LEAGUE	REGULAR SEASON							PLAYOFFS				
			GP	G	A	TP	+/-	PIM		GP	G	A	TP	PIM
2009-10	ORCHARD LAKE	USHS	31	5	13	18	-	-		-	-	-	-	-
2010-11	MONCTON	QMJHL	68	14	24	38	-	76		5	1	1	2	5
2011-12	MONCTON	QMJHL	33	0	5	5	-	31		-	-	-	-	-
	VICTORIAVILLE	QMJHL	29	2	4	6	-	42		3	0	0	0	2
2012-13	FLORIDA	ECHL	43	2	7	9	-	56		-	-	-	-	-

CAREER

Signed by Tampa Bay as a free agent on 9/23/11...**2012-13:** Played in 43 games with the Florida Everblades (ECHL), scoring 2 goals and adding 7 assists for 9 points... Scored his 1st ECHL goal on 11/21 against the Colorado Eagles...Totaled 9 points and 56 penalty minutes as a rookie...**JUNIOR CAREER:** Appeared in 130 career QMJHL games with the Moncton Wildcats and Victoriaville Tigres, amassing 16 goals and 49 points...**2011-12:** Played in 33 games with Moncton, recording 5 assists and 31 penalty minutes...Traded from Moncton to Victoriaville on 1/2...Appeared in 29 games with Victoriaville, notching 2 goals and 6 points to go along with 42 penalty minutes...Skated in 3 playoff games with the Tigres, recording 2 penalty minutes...**2010-11:** Played in 68 games with the Wildcats, tallying 14 goals and 38 points...Led all Moncton defensemen for goals and ranked 1st among all QMJHL rookie defensemen in points...Recorded 8 power-play goals, ranking 5th among all Wildcat skaters... Named Moncton's Rookie of the Year after breaking the club's scoring record for a first-year defenseman...**2009-10:** Played in 31 games with Orchard Lake, posting 5 goals and 18 points...Served as team captain, received High School All-Star honor and Catholic League All-Conference honors.





VLADISLAV NAMESTNIKOV

POSITION Center

SHOOTS Left

HEIGHT 6-0

ACQUIRED Selected in the first round, 27th overall,
at the 2011 NHL Entry Draft

WEIGHT 183

BORN November 22, 1992 (Zhukovskiy, Russia)

CAREER STATISTICS

SEASON	TEAM	LEAGUE	GP	REGULAR SEASON						PLAYOFFS				
				G	A	TP	+/-	PIM		GP	G	A	TP	PIM
2010-11	LONDON	OHL	68	30	38	68	-	49		6	1	4	5	6
2011-12	LONDON	OHL	63	22	49	71	-	50		19	4	14	18	18
2012-13	SYRACUSE	AHL	44	7	14	21	-	32		18	2	5	7	10

CAREER

Signed by Tampa Bay to an entry level contract on 3/13/12...**2012-13:** Skated in 44 games with Syracuse, posting 7 goals and 21 points during his rookie season in the AHL...Ranked 4th among Crunch rookies for points...Scored his 1st professional/AHL goal on 12/29 vs. the St. John's IceCaps...Registered 5 points over the last 6 games of the regular season...Played in 18 postseason games with Syracuse, notching 2 goals and 7 points to go along with 10 penalty minutes...**JUNIOR CAREER:** Appeared in 131 career OHL games with the London Knights, amassing 52 goals and 139 points...2011-12: Played in 63 games with the Knights, collecting 22 goals and 71 points to go along with a plus-15 rating...Ranked 1st on London and 8th (tie) in the OHL in assists (49)...Appeared in 19 playoff games, collecting 4 goals and 18 points...Member of the Knights winning OHL Championship...Skated in 2 Memorial Cup games and notched 2 goals and 4 penalty minutes...2010-11: Played in 1st season in the OHL with London, collecting 30 goals and 69 points in 68 games...Ranked 1st on the Knights for goals and plus/minus (+12) and 2nd in points...Netted 1st career OHL goal on 10/1 vs. Owen Sound...Played in CHL top prospects game.



DREW OLSON

POSITION

Forward

SHOOTS

Left

HEIGHT

6-0

ACQUIRED

From Columbus in exchange for future considerations on 7/2/13

WEIGHT

202

BORN

April 4, 1990 (Brainerd, MN)

CAREER STATISTICS

SEASON	TEAM	LEAGUE	REGULAR SEASON							PLAYOFFS				
			GP	G	A	TP	+/-	PIM		GP	G	A	TP	PIM
2008-09	OMAHA	USHL	39	2	6	3	43	-		-	-	-	-	-
2009-10	U.OF MINN	WCHA	34	0	2	-	12	-		-	-	-	-	-
2010-11	U.OF MINN	WCHA	34	1	3	-	18	-		-	-	-	-	-
2011-12	U.OF MINN	WCHA	41	1	7	-	51	-		-	-	-	-	-
2012-13	U.OF MINN	WCHA	38	1	6	-	28	-		-	-	-	-	-
	PEORIA	AHL	5	0	1	-	2	-		-	-	-	-	-


CAREER

Traded from the Columbus Blue Jackets to Tampa Bay 7/2/13 in exchange for future considerations...**2012-13:** Skated in 5 games with the Peoria Rivermen of the American Hockey League last season, collecting 1 assist and 2 penalty minutes...Made his AHL debut with the Rivermen on 4/13 against the Grand Rapids Griffins and recorded his 1st AHL point (assist) on 4/16 versus the Charlotte Checkers...Olson also skated in 38 games with the University of Minnesota-Duluth, collecting a goal and 7 points to go along with 28 penalty minutes...**COLLEGIATE CAREER:** Skated in 4 seasons at the University of Minnesota-Duluth, recording 3 goals and 21 points in total of 147 games...**2011-12:** Set collegiate highs for games played (41), assists (7), points (8) and penalty minutes (51)...Member of the University of Minnesota-Duluth team that won the Frozen Four in 2011...**2010-11:** Skated in 34 games for University of Minnesota-Duluth team recording 1 goal, 3 assists, and 18 penalty minutes...**2009-10:** In his freshman season with University of Minnesota-Duluth, skated in 34 games, recording 2 assists and 12 penalty minutes...**2008-09:** Skated in 39 games for the Omaha Lancers collecting 2 goals, 6 assists, and 43 penalty minutes...Drafted by the Columbus Blue Jackets 118th overall in the 4th round in the 2008 NHL Entry Draft.

TRANSACTIONS

Traded by Columbus to Tampa Bay 7/2/13 for future considerations...Drafted by the Columbus Blue Jackets 118th overall in the 4th round in the 2008 NHL Entry Draft.





ONDREJ PALAT

POSITION Left Wing

SHOOTS Left

HEIGHT 6-0

ACQUIRED Selected in the seventh round, 208th overall, at the 2011 NHL Entry Draft

WEIGHT 190


BORN March 28, 1991 (Frydek-Mistek, Czech Republic)

CAREER STATISTICS

SEASON	TEAM	LEAGUE	REGULAR SEASON							PLAYOFFS				
			GP	G	A	TP	+/-	PIM		GP	G	A	TP	PIM
2009-10	DRUMMONDVILLE	QMJHL	59	17	23	40	-	24		7	1	1	2	0
2010-11	DRUMMONDVILLE	QMJHL	61	39	57	96	-	24		10	4	7	11	6
2011-12	NORFOLK	AHL	61	9	21	30	-	10		18	4	5	9	6
2012-13	SYRACUSE	AHL	56	13	39	52	-	35		18	7	19	26	12
	TAMPA BAY	NHL	14	2	2	4	5	0		-	-	-	-	-
NHL TOTALS			14	2	2	4	5	0						

CAREER

Signed by Tampa Bay to an entry level contract on 10/10/11...**2012-13:** Played in 14 games with the Lightning in his 1st NHL season, collecting 2 goals and 4 points with a +5 rating...Made his NHL debut on 3/4 vs. PIT...Scored his 1st NHL goal on 3/16 vs. CAR...Played in a career-high 15:19 TOI on 3/26 vs. BUF...Netted the game-winner on 3/16 vs. CAR...Skated in 56 games with the Syracuse Crunch (AHL), tallying 13 goals and 39 assists for a career-high 52 points...Ranked 1st on the Crunch with 39 assists...Tied for 2nd on the team for shorthanded goals with 1...Skated in 18 games with the Crunch during the Calder Cup playoffs, notching a team-best 26 points (7 goals, 19 assists)...Recorded points in each of the 1st 6 playoff games, recording 15 points (4 goals, 11 assists) during that stretch...Tallied 8 multi-point games during the postseason...**2011-12:** Played 1st AHL season with Norfolk, tallying 9 goals and 30 points to go along with 10 penalty minutes in 61 games...Ranked 4th on Admirals in rookie scoring...Registered a 7-game point streak from 3/14 through 3/30...Netted 1st pro/AHL goal on 11/25 vs. Providence...Notched 1st pro/AHL point (assist) on 10/29 at Syracuse...Made his pro/AHL debut on 10/22 vs. Binghamton...Skated in 18 Calder Cup playoff games, tallying 4 goals and 9 points...Ranked 8th (tie) on the Admirals in playoff scoring with 9 points...Won Calder Cup with Norfolk...**JUNIOR CAREER:** Appeared in 120 career QMJHL games with the Drummondville Voltigeurs, amassing 56 goals and 136 points...2010-11: Played in 61 games with Drummondville, notching 39 goals and 96 points...Finished 4th in points, 6th in goals and 7th in assists (57) in the QMJHL...Ranked 5th in the league for power-play goals (15) and 6th in game-winning goals (7)...Skated in 10 playoff games, tallying a team-best (tie) 11 points...2009-10: Played 1st season in the QMJHL with Drummondville, recording 17 goals and 40 points in 59 games...Ranked 8th on the team in points and 7th in plus/minus (+33)...Appeared in 7 playoff games with the Voltigeurs, registering a goal and 2 points.



RICHARD PANIK

POSITION Right Wing

SHOOTS Left

HEIGHT 6-1

ACQUIRED Selected by Tampa Bay in the second round,
52nd overall, at the 2009 NHL Entry Draft

WEIGHT 203

BORN February 7, 1991 (Martin, Slovakia)

CAREER STATISTICS

SEASON	TEAM	LEAGUE	REGULAR SEASON							PLAYOFFS				
			GP	G	A	TP	+/-	PIM		GP	G	A	TP	PIM
2007-08	TRINEC	CZECH	6	0	0	0	-	0		-	-	-	-	-
	TRINEC JR.	CZECH-JR.	39	35	27	62	-	70		-	-	-	-	-
	SLOVAKIA	WJC-U-18	6	4	6	10	-	0		-	-	-	-	-
2008-09	TRINEC	CZECH	15	1	1	2	-	4		4	0	0	0	0
	HAVIROV	CZECH-2	3	2	1	3	-	0		-	-	-	-	-
	TRINEC JR.	CZECH-JR.	16	10	9	19	-	36		-	-	-	-	-
	SLOVAKIA	WJC-A	7	2	3	5	-	4		-	-	-	-	-
2009-10	WINDSOR	OHL	33	9	9	18	-	19		-	-	-	-	-
	BELLEVILLE	OHL	27	12	11	23	-	36		-	-	-	-	-
	SLOVAKIA	WC-A	6	0	2	2	-	6		-	-	-	-	-
2010-11	BELLEVILLE	OHL	27	14	17	31	-	33		-	-	-	-	-
	GUELPH	OHL	24	13	12	25	-	42		6	1	2	3	10
2011-12	NORFOLK	AHL	64	19	22	41	-	62		18	5	1	6	23
2012-13	SYRACUSE	AHL	51	22	19	41	-	81		16	9	5	14	59
	TAMPA BAY	NHL	25	5	4	9	-2	4		-	-	-	-	-
NHL TOTALS			25	5	4	9	-2	4		-	-	-	-	-

CAREER

Signed by Tampa Bay to an entry level contract on 5/12/11...**2012-13:** Played in 25 games with the Lightning in his 1st career NHL season, recording 5 goals and 9 points to go along with 4 penalty minutes...Skated in a season-high 15:56 TOI on 4/16 at WPG...Recorded his 1st career 2-goal game and also added an assist and a +4 rating on 4/13 at WSH...Scored his 1st career NHL goal (game-winner) on 2/23 at CAR...Made his NHL debut 2/12 vs. MTL...Skated in 51 games with Syracuse, registering 22 goals and 41 points to go along with 81 penalty minutes...Ranked 3rd on the Crunch in goals and 5th in points...Ranked 7th on Syracuse with a plus-17 rating...Ranked tied for 3rd on the Crunch with 7 power play goals...Skated in 16 postseason games with the Crunch, tallying 9 goals and 14 points...Ranked 2nd on the team for goals during the Calder Cup playoffs and was 1st with 59 penalty minutes...Finished the playoffs on a 5-game goal scoring streak (5 goals, 1 assist)...**2011-12:** Played 1st career AHL season with the Admirals, recording 19 goals and 41 points in 64 games...Ranked 3rd in rookie scoring on Norfolk in points...Finished 4th on team with 7 power-play tallies...Scored 1st career AHL/pro goal on 10/14 vs. Hershey...Skated in 18 Calder Cup playoff games, registering 5 goals and 6 points...Ranked 4th (tie) on Admirals in goals...Won Calder Cup with Norfolk...**JUNIOR CAREER:** Has amassed 48 goals and 97 points in 111 career OHL games...In 2010-11, played his 2nd consecutive year in the OHL, splitting time between Belleville and Guelph...Skated in 27 games with Belleville to start the season, scoring 14 goals and recording 31 points...His point total was 6th among all Bulls skaters...Ranked 4th on the team with 5 power-play goals...Was the only Belleville player to record over a point per game...Traded to Guelph on 12/2...Played in 24 games with the Storm, notching 13 goals and 25 points...Was 1 of 5 Guelph players to average over a point per game...Helped lead the Storm to the postseason, where he scored a goal and 3 points in 6 games...In 2009-10, made his North American debut, splitting time between Windsor and Belleville of the OHL...Played a total of 60 games in the OHL, including 33 with Windsor to start the season...Had 9 goals and 18 points with the Spitfires...Traded to Belleville on 1/5...Skated in 27 games with the Bulls, registering 12 goals and 23 points...Ranked 4th on Belleville with 5 power-play goals...Played 2 seasons with Trinec Jr. in the Czech Jr. League from 2007 to 2009, appearing in 55 games and recording 45 goals along with 81 points...Was twice promoted to the Trinec parent club, where he played 21 games and recorded a goal and 2 points...International Career: Participated in the 2010 World Championships in Germany and recorded 2 assists in 6 games...Also skated in the 2009 World Junior Championships in Ottawa, recording 2 goals and 5 points in 7 games, placing him 3rd on the team for points and tied for 3rd in goals.



BE THE THUNDER™



PHILIPPE PARADIS

POSITION Right Wing

SHOOTS Left

HEIGHT 6-2

ACQUIRED In a trade from Chicago on April 2, 2013.

WEIGHT 212


BORN January 2, 1991 (Dolbeau, Quebec)

CAREER STATISTICS

			REGULAR SEASON						PLAYOFFS				
SEASON	TEAM	LEAGUE	GP	G	A	TP	+/-	PIM	GP	G	A	TP	PIM
2007-08	SHAWINIGAN	QMJHL	45	11	12	23	-	44	3	0	0	0	0
2008-09	SHAWINIGAN	QMJHL	66	19	31	50	-	74	21	6	6	12	20
2009-10	SHAWINIGAN	QMJHL	63	24	20	44	-	104	6	2	1	3	4
2010-11	TORONTO	AHL	4	0	2	2	-	0	-	-	-	-	-
	P.E.I.	QMJHL	59	23	30	53	-	85	5	1	1	2	8
	ROCKFORD	AHL	4	1	0	1	-	2	-	-	-	-	-
2011-12	ROCKFORD	AHL	58	5	11	16	-	39	-	-	-	-	-
2012-13	ROCKFORD	AHL	36	1	7	8	-	100	-	-	-	-	-
	TOLEDO	ECHL	5	0	0	0	-	9	-	-	-	-	-
	SYRACUSE	AHL	8	0	1	1	-	11	18	3	1	4	23

CAREER

Acquired by the Lightning on April 2, 2013 from Chicago in exchange for defenseman Kirill Gotovets...**2012-13:** Skated in 44 AHL games with the Rockford IceHogs and Syracuse Crunch, registering 1 goal and 9 points to go along with 111 penalty minutes...Skated in 36 games with Rockford, posting 1 goal and 8 points before being traded to Tampa Bay on 4/2...Played in 5 games with Toledo of the ECHL, collecting 9 penalty minutes...Appeared in 8 games with the Crunch, recording an assist and 11 penalty minutes...Made his AHL postseason debut with the Crunch, skating in 18 games and recording 3 goals and 4 points...**2011-12:** Played in 58 games with the IceHogs, posting 5 goals and 16 points to go along with 39 penalty minutes...Set AHL career highs for goals, assists (11) and points...**2010-11:** Played in 4 games with Rockford at the conclusion of his season with P.E.I., posting a goal and 2 penalty minutes...Scored his 1st professional/AHL goal, the game-winner, in the IceHogs 4-3 win against Grand Rapids on 4/9...**2009-10:** Skated in 4 games with the Toronto Marlies (AHL), recording 2 assists...Made his AHL/pro debut on 4/2 with the Marlies...Recorded 1st pro/AHL point (assist) on 4/10 vs. Hamilton...**JUNIOR CAREER:** Skated in 233 career QMJHL games with Shawinigan and P.E.I., amassing 77 goals and 170 points to go along with 307 penalty minutes...**2010-11:** Skated in 59 games in his 1st season with P.E.I., collecting 23 goals and 53 points to go along with 85 penalty minutes...Ranked 3rd on the club with 53 points...Led the team with a plus-19 rating...Tallied goals in 4 straight games from 12/4 through 12/12...Tallied back-to-back 3 point nights on 10/9 and 10/16...Played in 5 playoff games, notching 1 goal and 2 points...**2009-10:** Skated in 63 games with Shawinigan, collecting 24 goals and 44 points to go along with 104 penalty minutes...Led the club for penalty minutes and ranked tied for 2nd for goals and was 5th for points...Skated in 6 postseason games, posting 2 goals and 3 points...**2008-09:** Played in a career-high 66 games with Shawinigan, recording 19 goals and 50 points to go along with 74 penalty minutes and a plus-20 rating...Played in 21 postseason games, registering 6 goals and 12 points...Helped the Cataractes reach Game 7 of the President's Cup before falling to the Drummondville...**2007-08:** Played in 45 games in his rookie season with Shawinigan, posting 11 goals and 23 points to go along with 44 penalty minutes...Skated in 3 postseason games...Was selected by Shawinigan in the 2nd round, 34th overall, in the 2007 QMJHL Draft...Originally selected by the Carolina Hurricanes in the 1st round, 27th overall, at the 2009 NHL Entry Draft...



ARTEM SERGEEV

POSITION

Defense

HEIGHT

6-2

WEIGHT

215

SHOOTS

Right

ACQUIRED

Signed as a free agent on July 1, 2012

BORN

April 20, 1993 (Moscow, Russia)

CAREER STATISTICS

SEASON	TEAM	LEAGUE	REGULAR SEASON							PLAYOFFS				
			GP	G	A	TP	+/-	PIM		GP	G	A	TP	PIM
2010-11	VAL-D'ORS	QMJHL	64	5	22	27	-	40		4	0	1	1	0
2011-12	VAL-D'ORS	QMJHL	46	7	13	20	-	46		3	0	0	0	9
2012-13	VAL-D'ORS	QMJHL	55	6	33	39	-	65		10	3	3	6	12
	SYRACUSE	AHL	1	0	0	0	-	0		-	-	-	-	-

CAREER

Signed by Tampa Bay to an entry level contract on 7/1/12...**2012-13:** Played in his 1st professional game with Syracuse on 4/21 vs. Binghamton...**JUNIOR CAREER:** Skated in 165 career games in the QMJHL for the Val-d'Ors Foreurs, collecting 18 goals and 86 points to go along with 151 penalty minutes...**2012-13:** Played in 55 games with Val-d'Ors, posting 6 goals and 33 assists...Had a career high in assists (33), points (39), and penalty minutes (65)...Skated in 10 playoff games recording 3 goals and 6 points...**2011-12:** Played in 46 games with Val-d'Ors, collecting 7 goals and 20 points with 46 penalty minutes...Ranked 1st on Foreurs defense for power play goals with 4 and was 2nd in goals...Appeared in 3 QMJHL playoff games, posting 9 penalty minutes...**2010-11:** Skated in 64 games with Val-d'Ors, recording 5 goals and 27 points with 40 penalty minutes...Ranked 1st on the Foreurs in assists and points...**INTERNATIONAL CAREER:** Represented Russia at the IIHF World Junior Championships in Calgary in 2011-12, registering a goal and 2 points with 12 penalty minutes...Captured a Silver Medal for Russia, losing to Sweden in overtime in the Gold Medal game.





ANDREJ SUSTAR

POSITION Defense

SHOOTS Right

HEIGHT 6-8

ACQUIRED Signed as a free agent on March 21, 2013

WEIGHT 216


BORN November 29, 1990 (Pízen, Czech Republic)

CAREER STATISTICS

			REGULAR SEASON						PLAYOFFS				
SEASON	TEAM	LEAGUE	GP	G	A	TP	+/-	PIM	GP	G	A	TP	PIM
2010-11	NEBRASKA-OMAHA	WCHA	39	2	7	9	-	38	-	-	-	-	-
2011-12	NEBRASKA-OMAHA	WCHA	33	4	13	17	-	26	-	-	-	-	-
2012-13	NEBRASKA-OMAHA	WCHA	39	9	16	25	-	53	-	-	-	-	-
	TAMPA BAY	NHL	2	0	0	0	1	0	-	-	-	-	-
	SYRACUSE	AHL	8	2	1	3	-	8	18	2	5	7	25
NHL TOTALS			2	0	0	0	1	0	-	-	-	-	-

CAREER

Signed by Tampa Bay on 3/21/2013...**2012-13:** Skated in 2 games with the Lightning, recording a +1 rating...Made his NHL debut on 3/29 vs. NJD...Reassigned to Syracuse (AHL) on 4/3...Played in 8 games with the Crunch, recording 2 goals and 3 points to go along with 8 penalty minutes...Scored his 1st pro/AHL goal on 4/9 at Lake Erie...Appeared in 18 Calder Cup playoff games with the Crunch, notching 2 goals and 7 points with 25 penalty minutes...**COLLEGE CAREER:** Skated in 111 career NCAA games with the University of Nebraska-Omaha, posting 15 goals and 51 points to go along with a plus-24 rating...2012-13: Skated in 39 games with the Mavericks, posting 9 goals and 25 points to go along with 53 penalty minutes...Set collegiate highs for goals, assists (16), points, plus/minus (+24) and power play goals (4)...Ranked 1st among Nebraska-Omaha defensemen for goals and points...Ranked tied for 2nd on the team with 10 power play assists...2011-12: Played in 33 games, registering 4 goals and 17 points to go along with 26 penalty minutes...Ranked 2nd on the Mavericks defense in assists (13) and points...2010-11: Played in 39 games as a freshman at Nebraska-Omaha, recording 2 goals and 9 points with 38 penalty minutes.



MATTHEW TAORMINA

POSITION Defense

SHOOTS Left

HEIGHT 5-10

ACQUIRED Signed as a free agent on July 6, 2012

WEIGHT 185

BORN October 20, 1986 (Washington Township, Michigan)

CAREER STATISTICS


SEASON	TEAM	LEAGUE	REGULAR SEASON						PLAYOFFS				
			GP	G	A	TP	+/	PIM	GP	G	A	TP	PIM
2004-05	TEXARKANA	NAHL	52	14	30	44	-	44	9	3	3	6	6
2005-06	PROVIDENCE	NCAA	36	1	10	11	-	16	-	-	-	-	-
2006-07	PROVIDENCE	NCAA	35	5	2	7	-	6	-	-	-	-	-
2007-08	PROVIDENCE	NCAA	36	9	18	27	-	12	-	-	-	-	-
2008-09	PROVIDENCE	NCAA	34	5	15	20	-	16	-	-	-	-	-
	BINGHAMTON	AHL	11	2	3	5	-	4	-	-	-	-	-
2009-10	LOWELL	AHL	75	10	40	50	-	45	5	1	3	4	4
2010-11	NEW JERSEY	NHL	17	3	2	5	-2	2	-	-	-	-	-
2011-12	ALBANY	AHL	33	6	10	16	-	12	-	-	-	-	-
	NEW JERSEY	NHL	30	1	6	7	6	4	-	-	-	-	-
2012-13	SYRACUSE	AHL	55	4	20	24	-	21	18	2	10	12	4
	TAMPA BAY	NHL	2	0	0	0	-1	0	-	-	-	-	-
NHL TOTALS			49	4	8	12	3	6	-	-	-	-	-

CAREER

Signed by Tampa Bay as a free agent on 7/6/12...**2012-13:** Skated in 2 games with the Lightning...Made his Bolts debut on 4/6 at NYI...Played in 55 games in his 1st season with Syracuse, notching 4 goals and 24 points to go along with 21 penalty minutes...Ranked 2nd among Crunch defensemen in points...2 of his 4 goals came while on the man-advantage...Was the only Syracuse defenseman to notch a shorthanded tally...Skated in 18 Calder Cup playoff games with the Crunch, recording 2 goals and 12 points with 4 penalty minutes...Ranked 2nd among Syracuse defensemen in assist with 10...Led the AHL with a plus-19 rating during the postseason...Tallied 3 assists on 5/2 at Portland...**2011-12:** Played in 30 games with the New Jersey Devils, recording a goal and 7 points with 4 penalty minutes...Scored 1st goal of the season on 2/19 at MTL...Played in 33 games with Albany (AHL), registering 6 goals and 16 points with 12 penalty minutes...Selected to participate in the 2012 AHL All-Star Classic, but did not attend...**2010-11:** Played in 17 games with New Jersey, posting 3 goals and 5 points with 2 penalty minutes...Missed 65 games with 2 non-displaced fractures in his ankle...Recorded his 1st career NHL point (assist) on 10/13 at BUF...Scored his 1st career NHL goal on 10/15 vs. COL...**2009-10:** Played in his 1st full professional season with Lowell (AHL), collecting 10 goals and 50 points with 45 penalty minutes in 75 games...Finished 1st on Lowell defense and 3rd on team in points...Set an Albany all-time record with 32 power-play points in a season...**2008-09:** Appeared in 11 games with Binghamton, posting 2 goals and 5 points with 4 penalty minutes...Made his AHL/professional debut on 3/10 at Portland...**COLLEGE CAREER:** Appeared in 141 career games at Providence College, compiling 20 goals and 65 points...**2008-09:** Played in 34 games during his Senior year with Providence College, collecting 5 goals and 20 points with 16 penalty minutes...Recipient of Ron Wilson Award as the school's top defenseman...Winner of school's Lou Lamoriello Trophy as team's most valuable player...**2007-08:** Skated in 36 games with Providence College, posting career-highs for goals (9), assists (18), points (27) and plus/minus (+9)...Named to the Hockey East Second All-Star Team...Winner of school's Lou Lamoriello Trophy as team's most valuable player...**2006-07:** Played in 35 games with Providence College, registering 5 goals and 7 points with 6 penalty minutes...**2005-06:** Skated in 36 games with Providence College as a Freshman, recording a goal and 11 points with 16 penalty minutes.



BE THE THUNDER™



GEOFF WALKER

POSITION Right Wing

SHOOTS Right

HEIGHT 6-3

ACQUIRED Signed as a free agent on July 5, 2013

WEIGHT 222

BORN December 9, 1987 (Charlottetown, Prince Edward Island)

CAREER STATISTICS

			REGULAR SEASON						PLAYOFFS					
SEASON	TEAM	LEAGUE	GP	G	A	TP	+/-	PIM	GP	G	A	TP	PIM	
2004-05	GATINEAU	QMJHL	45	11	6	17	-	27	-	-	-	-	-	
2005-06	GATINEAU	QMJHL	15	0	2	2	-	18	-	-	-	-	-	
	P.E.I.	QMJHL	34	15	11	26	-	49	6	2	1	3	6	
2006-07	P.E.I.	QMJHL	65	30	50	80	-	105	7	4	5	9	6	
2007-08	P.E.I.	QMJHL	69	38	52	90	-	59	4	4	3	7	4	
	TEXAS	CHL	-	-	-	-	-	-	5	0	0	0	9	
2008-09	ONTARIO	ECHL	68	21	27	48	-	39	7	3	5	8	0	
2009-10	MANCHESTER	AHL	37	5	9	14	-	55	-	-	-	-	-	
	ONTARIO	ECHL	26	7	16	23	-	20	-	-	-	-	-	
2010-11	WILKES-BARRE	AHL	70	11	19	30	-	102	12	1	3	4	8	
2011-12	WILKES-BARRE	AHL	68	18	26	44	-	114	12	1	4	5	4	
2012-13	LAKE ERIE	AHL	51	5	15	20	-	55	-	-	-	-	-	

CAREER

Signed as a free agent by the Lightning on 7/5/13...**2012-13:** Played in 51 games with the Lake Erie Monsters (AHL), recording 5 goals and 20 points to go along with 55 penalty minutes...Ranked 11th on the Monsters for assists with 15...**2011-12:** Skated in 68 games with Wilkes-Barre (AHL), notching 18 goals and 44 points to go along with 144 penalty minutes...Set AHL highs for goals, assists (26), points and penalty minutes...Ranked 4th on the Penguins in points...Led the club with 12 power play tallies...Appeared in 12 postseason games, collecting 1 goal and 5 points...**2010-11:** Played in 70 games in his 1st season with the Penguins, tallying 11 goals and 30 points to go along with 102 penalty minutes...Skated in a career high 70 AHL contests...Ranked 4th on the club in penalty minutes...Recorded 1 goal and 4 points in 12 Calder Cup playoff games...**2009-10:** Played in 37 games with Manchester in his 1st season in the AHL, posting 5 goals and 14 points...Appeared in 26 ECHL games with Ontario, recording 7 goals and 23 points...**2008-09:** Skated in his 1st season in the ECHL with the Ontario Reign, collecting 21 goals and 48 points in 68 games...Co-led the team for points...Appeared in 7 playoff games with the Reign and ranked 2nd on the team with 8 points...**JUNIOR CAREER:** Skated in 228 career QMJHL games, posting 94 goals and 215 points to go along with 258 penalty minutes...**2007-08:** Played in 69 games with P.E.I., collecting 38 goals and 90 points...Led P.E.I. for goals, assists (52) and points...Skated in 4 postseason contests, notching 4 goals and 7 points...**2006-07:** Skated in 65 games with P.E.I., collecting 30 goals and 80 points to go along with 105 penalty minutes...Led the club for penalty minutes and assists (50) and was 2nd for points and goals...Skated in 7 postseason games, tallying 4 goals and 9 points...**2005-06:** Skated in 34 games with P.E.I., notching 15 goals and 26 points...Appeared in 15 games with Gatineau, posting 2 assists and 18 penalty minutes...**2004-05:** Skated in 45 games with Gatineau during his rookie season, recording 11 goals and 17 points to go along with 27 penalty minutes.



DYLAN BLUJUS

POSITION Defense

SHOOTS Right

HEIGHT 6-3

ACQUIRED Selected in the second round, 40th overall,
at the 2012 NHL Entry Draft

WEIGHT 195

BORN January 22, 1994 (Buffalo, New York)

CAREER STATISTICS

SEASON	TEAM	LEAGUE	REGULAR SEASON							PLAYOFFS				
			GP	G	A	TP	+/-	PIM		GP	G	A	TP	PIM
2010-11	BRAMPTON	OHL	67	4	22	26	-	26		4	0	0	0	0
2011-12	BRAMPTON	OHL	66	7	27	34	-	38		8	1	4	5	4
2012-13	BRAMPTON	OHL	68	2	27	29	-	57		5	2	2	4	2



ANTON BUT

POSITION Left Wing

SHOOTS Left

HEIGHT 6-1

ACQUIRED From New Jersey with Josef Boumedienne and
Sascha Goc in exchange for Andrei Zyuzin on
November 9, 2001.


WEIGHT 190

BORN July 3, 1980 (Kharkov, USSR)

CAREER STATISTICS

REGULAR SEASON									PLAYOFFS				
SEASON	TEAM	LEAGUE	GP	G	A	TP	+/-	PIM	GP	G	A	TP	PIM
1995-96	Yaroslavl 2	CIS-2	60	30	12	42	-	10	-	-	-	-	-
1996-97	Yaroslavl 2	Russia-3	70	30	20	50	-	20	-	-	-	-	-
1997-98	Yaroslavl 2	Russia-2	48	12	5	17	-	28	-	-	-	-	-
1998-99	Yaroslavl	Russia	5	0	0	0	-	0	-	-	-	-	-
	Yaroslavl 2	Russia-3	22	12	8	20	-	59	-	-	-	-	-
1999-00	Yaroslavl	Russia	26	2	5	7	-	16	8	2	1	3	0
	Yaroslavl 2	Russia-3	1	0	0	0	-	2	-	-	-	-	-
	Russia	WJC-A	7	2	3	5	-	2	-	-	-	-	-
2000-01	Yaroslavl	Russia	42	14	6	20	-	14	11	1	3	4	8
	Russia	WC	7	3	0	3	-	2	-	-	-	-	-
2001-02	Yaroslavl	Russia	48	14	11	25	-	14	6	0	1	1	2
2002-03	Yaroslavl	Russia	44	16	13	29	-	16	8	2	1	3	0
2003-04	Yaroslavl	Russia	51	11	10	21	-	24	3	0	0	0	0
2004-05	Yaroslavl	Russia	60	12	22	34	-	58	8	3	3	6	0
2005-06	Yaroslavl	Russia	49	16	21	37	-	26	11	2	1	3	2
2006-07	St.Petersburg	Russia	52	13	13	26	-	61	2	0	1	1	2
2007-08	St.Petersburg	Russia	57	15	13	28	-	40	9	4	1	5	6
2008-09	CSKA Moskva KHL	55	12	21	33	-	-	8	2	1	3	2	-
2009-10	St.Petersburg	KHL	56	19	9	26	-	30	-	-	-	-	-
2010-11	St.Petersburg	KHL	53	12	24	36	-	28	11	3	2	5	2
2011-12	Magnitogorsk	KHL	46	10	10	20	-	32	12	2	0	2	4
2012-13	Yugra	KHL	39	13	18	31	-	4	1	1	2	0	-





JAKE DOTCHIN

POSITION Defense

SHOOTS Right

HEIGHT 6-3


ACQUIRED Selected in the sixth round, 161st overall, in the 2012 NHL Entry Draft

WEIGHT 209

BORN March 24, 1994 (Cambridge, Ontario)

CAREER STATISTICS

SEASON	TEAM	LEAGUE	GP	REGULAR SEASON						PLAYOFFS				
				G	A	TP	+/-	PIM		GP	G	A	TP	PIM
2010-11	CAMBRIDGE	GOJHL	41	5	10	15	-	88		5	1	3	4	8
2011-12	OWEN SOUND	OHL	64	3	16	19	-	77		5	0	3	3	8
2012-13	OWEN SOUND	OHL	38	2	12	14	-	39		0	0	0	0	0
	BARRIE COLTS	OHL	28	2	6	8	-	42		22	1	7	8	25



ADAM ERNE

POSITION Left Wing

SHOOTS Left

HEIGHT 6-1

ACQUIRED Selected in the second round, 33rd overall, at the 2013 NHL Entry Draft.

WEIGHT 206

BORN April 20, 1995 (New Haven, Connecticut)

CAREER STATISTICS

SEASON	TEAM	LEAGUE	GP	REGULAR SEASON						PLAYOFFS				
				G	A	TP	+/-	PIM		GP	G	A	TP	PIM
2010-11	INDIANA	USHL	45	10	8	18	-	49		3	0	1	1	0
2011-12	QUEBEC	QMJHL	64	28	27	55	-	32		11	2	4	6	10
2012-13	QUEBEC	QMJHL	68	28	44	72	-	67		11	5	5	10	19



ALEXEI GLUKHOV

POSITION Forward

SHOOTS Left

HEIGHT 6-3

ACQUIRED Selected in the ninth round, 266th overall,
at the 2002 NHL Entry Draft.

WEIGHT 175

BORN April 5, 1984 (Voskresensk, USSR)

CAREER STATISTICS

SEASON	TEAM	LEAGUE	REGULAR SEASON							PLAYOFFS					
			GP	G	A	TP	+/-	PIM		GP	G	A	TP	PIM	
2001-02	VOSKRESENSK	RUSSIA-1	3	0	0	0	-	0		1	0	0	0	0	
	VOSKRESENSK-2	RUSSIA-3	35	9	23	32	-	-		-	-	-	-	-	
	VOSKRESENSK JR.	RUSSIA JR.	29	24	20	44	-	-		-	-	-	-	-	
2002-03	VOSKRESENSK	RUSSIA-1	38	4	4	8	-	30		-	-	-	-	-	
2003-04	VOSKRESENSK	RUSSIA	29	0	0	0	-	12		-	-	-	-	-	
2004-05	SPRINGFIELD	AHL	3	0	1	1	-	6		-	-	-	-	-	
	VICTORIA	ECHL	32	5	12	17	-	12		-	-	-	-	-	
2005-06	KHIMIK	RUSSIA	45	2	14	16	-	70		9	2	1	3	10	
2006-07	CHEREPOVETS	RUSSIA	52	2	14	16	-	97		5	0	0	0	4	
2007-08	CHEREPOVETS	RUSSIA	57	7	13	20	-	86		8	2	0	2	12	
2008-09	MYTISHCHI	KHL	43	10	10	20	-	28		7	1	1	2	4	
2009-10	ATLANT	KHL	51	5	12	17	-	34		4	0	0	0	0	
2010-11	ATLANT	KHL	51	5	12	17	-	34		24	2	5	7	12	
2011-12	ATLANT	KHL	50	6	14	20	-	24		10	0	0	0	6	
2012-13	SALAVAT YULAEV	KHL	48	5	6	11	-	22		14	0	3	3	12	



KRISTERS GUDLEVSKIS

POSITION Goaltender

CATCHES Left

HEIGHT 6-3

ACQUIRED Selected in the fifth round, 124th overall,
at the 2013 NHL Entry Draft

WEIGHT 205

BORN July 31, 1992 (Aizkraukle, Latvia)

CAREER STATISTICS

SEASON	TEAM	LEAGUE	REGULAR SEASON								PLAYOFFS					
			GP	W	L	OT	MIN	GA	SO	GAA	GP	W	L	MIN	SO	AVG
2011-12	HK RIGA	MHL	40	-	-	-	-	-	-	2.39	-	-	-	-	-	-
2012-13	DINAMO RIGA	KHL	2	1	1	0	82	3	0	2.18	-	-	-	-	-	-
	HK RIGA	MHL	56	-	-	-	-	-	-	2.09	-	-	-	-	-	-





NIKITA GUSEV

POSITION Left Wing

SHOOTS Right

HEIGHT 5-9

ACQUIRED Selected in the seventh round, 202nd overall, at the 2012 NHL Entry Draft

WEIGHT 163

BORN July 8, 1992 (Moscow, Russia)

CAREER STATISTICS

SEASON	TEAM	LEAGUE	REGULAR SEASON							PLAYOFFS				
			GP	G	A	TP	+/-	PIM		GP	G	A	TP	PIM
2009-10	CSKA 2	MHL	48	17	40	57	-	14		5	1	2	3	0
2010-11	CSKA	KHL	18	1	0	1	-	2		-	-	-	-	-
	CSKA 2	MHL	38	22	37	59	-	14		16	17	10	27	6
2011-12	CSKA	KHL	15	2	1	3	-	0		1	0	0	0	0
	CSKA 2	MHL	34	30	46	76	-	26		19	16	17	33	0
2011-12	CSKA	KHL	6	0	1	1	-	0		-	-	-	-	-
	AMUR	KHL	24	4	8	12	-	6		12	1	4	5	6



BRIAN HART

POSITION Right Wing

SHOOTS Right

HEIGHT 6-2

ACQUIRED Selected in the second round, 53rd overall, at the 2012 NHL Entry Draft

WEIGHT 214

BORN November 25, 1993 (Cumberland, Maine)

CAREER STATISTICS

SEASON	TEAM	LEAGUE	REGULAR SEASON							PLAYOFFS				
			GP	G	A	TP	+/-	PIM		GP	G	A	TP	PIM
2010-11	PHILLIPS EXETER ACADEMY	USHS	27	29	32	61	-	12		-	-	-	-	-
2011-12	PHILLIPS EXETER ACADEMY	USHS	29	32	36	68	-	20		-	-	-	-	-
2012-13	HARVARD UNIVERSITY	ECAC	30	5	13	18	-	10		-	-	-	-	-



HENRI IKONEN

POSITION Left Wing

SHOOTS Left

HEIGHT 5-11

ACQUIRED Selected in the sixth round, 154th overall,
at the 2013 NHL Entry Draft.

WEIGHT 182

BORN April 17, 1994 (Savollinna, Finland)

CAREER STATISTICS

SEASON	TEAM	LEAGUE	REGULAR SEASON							PLAYOFFS				
			GP	G	A	TP	+/-	PIM		GP	G	A	TP	PIM
2011-12	KALPA	SM-LIIGA	8	0	1	1	-	4		-	-	-	-	-
2012-13	KINGSTON	OHL	61	22	29	51	-	30		4	1	0	1	4



DENIS KAZIONOV

POSITION Left Wing

SHOOTS Left

HEIGHT 6-0

ACQUIRED Selected in the seventh round, 198th overall,
at the 2006 NHL Entry Draft.

WEIGHT 187

BORN December 8, 1987 (Perm, USSR)

CAREER STATISTICS

SEASON	TEAM	LEAGUE	REGULAR SEASON							PLAYOFFS				
			GP	G	A	TP	+/-	PIM		GP	G	A	TP	PIM
2005-06	TVER	RUSSIA	26	0	1	1	-	12		-	-	-	-	-
2006-07	TVER	RUSSIA	24	2	1	3	-	8		2	0	0	0	2
2007-08	NOVOKUZNEZK	RUSSIA	8	0	0	0	-	8		-	-	-	-	-
	OMSK	RUSSIA	18	0	0	0	-	4		3	0	0	0	6
	OMSK-2	RUSSIA-3	13	10	6	16	-	16		-	-	-	-	-
2008-09	KHABAROVSK	KHL	6	0	0	0	-	6		-	-	-	-	-
	MLADA BOLES LAV	CZECH	24	3	4	7	-	95		-	-	-	-	-
2009-10	YEKATERINBURG	KHL	51	5	4	9	-	20		4	0	0	0	6
2010-11	NOVOKUZNETSK	KHL	4	0	1	1	-	29		-	-	-	-	-
	CHELYABINSK	KHL	3	0	0	0	-	0		-	-	-	-	-
2011-12	AVTOMOBILIST	KHL	47	3	6	9	-	81		-	-	-	-	-
2012-13	SEVERSTAL	KHL	45	14	8	22	-	30		9	2	1	3	56





DIMITRI KAZIONOV

POSITION Center

SHOOTS Left

HEIGHT 6-3

ACQUIRED Selected in the fourth round, 100th overall, at the 2002 NHL Entry Draft.

WEIGHT 185

BORN May 13, 1984 (Moscow, USSR)

CAREER STATISTICS

SEASON	TEAM	LEAGUE	GP	REGULAR SEASON						PLAYOFFS					
				G	A	TP	+/-	PIM		GP	G	A	TP	PIM	
1999-00	DYNAMO-2	RUSSIA-3	2	1	0	1	-	0		-	-	-	-	-	
2000-01	TVER	RUSSIA-2	33	1	1	2	-	6		-	-	-	-	-	
2001-02	CSKA	RUSSIA-2	2	0	1	1	-	0		-	-	-	-	-	
	CSKA-2	RUSSIA-3	10	1	0	1	-	4		-	-	-	-	-	
2002-03	TOGLIATTI	RUSSIA	3	0	0	0	-	0		-	-	-	-	-	
	TOGLIATTI	RUSSIA	5	0	1	1	-	4		-	-	-	-	-	
	TOGLIATTI	RUSSIA-2	34	14	13	27	-	26		-	-	-	-	-	
2003-04	TOGLIATTI 2	RUSSIA-3	5	3	2	5	-	0		4	0	0	0	0	
	TOGLIATTI	RUSSIA	47	5	5	10	-	34		5	0	0	0	4	
2004-05	RUSSIA	WJC-A	6	1	1	2	-	2		-	-	-	-	-	
	TOGLIATTI	RUSSIA	46	3	7	10	-	32		2	0	0	0	0	
2005-06	TOGLIATTI	RUSSIA	13	0	3	3	-	18		-	-	-	-	-	
	DYNAMO	RUSSIA	27	2	2	4	-	24		4	1	0	1	6	
2006-07	AK BARS 2	RUSSIA-3	-	-	-	-	-	-		-	-	-	-	-	
	AK BARS	RUSSIA	48	10	11	21	-	34		13	2	3	5	4	
	AK BARS	ECC	3	0	0	0	-	0		-	-	-	-	-	
2007-08	AK BARS	RUSSIA	56	7	13	20	-	46		10	0	3	3	16	
2008-09	AK BARS	KHL	55	9	11	30	-	30		21	2	6	8	12	
2009-10	AK BARS	KHL	52	18	9	27	-	18		22	3	5	8	12	
2010-11	AK BARS	KHL	44	2	4	6	-	32		5	0	0	0	4	
2011-12	AK BARS	KHL	13	1	2	3	-	10		-	-	-	-	-	
	MAGNITOGOR	KHL	30	4	3	7	-	16		10	0	0	0	8	
	MAGNITOGOR	KHL	52	16	8	24	-	36		7	1	0	1	2	



SLATER KOEKKOEK

POSITION Defense

SHOOTS Left

HEIGHT 6-2

ACQUIRED Selected In the 1st round, 10th overall, at the 2012 NHL Entry Draft

WEIGHT 185

BORN February 18, 1994 (Mountain, Ontario)

CAREER STATISTICS

SEASON	TEAM	LEAGUE	GP	REGULAR SEASON						PLAYOFFS					
				G	A	TP	+/-	PIM		GP	G	A	TP	PIM	
2010-11	PETERBOROUGH	OHL	65	7	16	23	-	67		-	-	-	-	-	
2011-12	PETERBOROUGH	OHL	26	5	13	18	-	17		-	-	-	-	-	
2012-13	PETERBOROUGH	OHL	40	6	22	28	-	28		-	-	-	-	-	
	WINDSOR	OHL	2	0	1	1	-	0		-	-	-	-	-	



VASILY KOSHECHKIN

POSITION Goaltender

CATCHES Left

HEIGHT 6-5

ACQUIRED Selected in the eighth round, 233rd overall,
at the 2002 NHL Entry Draft.

WEIGHT 225


BORN March 27, 1983 (Togliatti, USSR)

CAREER STATISTICS

REGULAR SEASON

PLAYOFFS

SEASON	TEAM	LEAGUE	GP	W	L	OT	MIN	GA	SO	GAA	GP	W	L	MIN	SO	AVG
2001-02	LADA TOGLIATTI	RUSSIA-2	----- STATISTICS UNAVAILABLE -----													
	LADA TOGLIATTI	RUSSIA	1	-	-	-	-	-	-	-	-	-	-	-	-	-
2002-03	OLYMPIA-KIROVO	RUSSIA-2	10	-	-	-	-	-	-	-	-	-	-	-	-	-
	NEFTYANIK-ALMET.	RUSSIA-2	9	-	-	-	-	-	-	-	-	-	-	-	-	-
2003-04	TOGLIATTI 2	RUSSIA-3	13	-	-	-	-	-	-	-	-	-	-	-	-	-
	TOGLIATTI	RUSSIA	8	-	-	-	247	10	0	2.47	1	-	-	40	-	1.33
2004-05	TOGLIATTI	RUSSIA	4	-	-	-	121	5	0	2.47	-	-	-	-	-	-
2005-06	TOGLIATTI	RUSSIA	41	-	-	-	2375	63	9	1.59	8	-	-	474	1	2.53
2006-07	TOGLIATTI	RUSSIA	42	-	-	-	-	-	-	2.02	3	-	-	-	-	4.25
	RUSSIA	WC	3	-	-	-	-	-	-	2.67	-	-	-	-	-	-
2007-08	KAZAN	RUSSIA	19	-	-	-	990	45	0	2.73	-	-	-	-	-	-
2008-09	TOGLIATTI	KHL	43	21	16	6	2404	66	8	1.65	5	-	-	-	-	1.93
2009-10	TOGLIATTI	KHL	23	8	9	6	1305	46	2	2.12	-	-	-	-	-	-
	METALLURG	KHL	26	17	7	2	1536	47	6	1.84	9	5	4	535	1	2.02
	RUSSIA	WC-A	3	30	0	0	180	3	0	1.00	-	-	-	-	-	-
2010-11	SEVERSTAL	KHL	32	15	14	3	1809	88	2	2.92	-	-	-	-	-	-
2011-12	SEVERSTAL	KHL	34	12	11	5	1795	71	6	2.37	6	2	4	364	1	1.32
2012-13	SEVERSTAL	KHL	51	22	20	9	3103	110	8	2.13	10	4	6	653	1	2.57



JAMES MULLIN

POSITION Center/Right Wing

SHOOTS Right

HEIGHT 5-11

ACQUIRED Selected in the fourth round, 118th overall,
at the 2010 NHL Entry Draft.

WEIGHT 157

BORN February 24, 1992 (Philadelphia, Pennsylvania)

CAREER STATISTICS

REGULAR SEASON

PLAYOFFS

SEASON	TEAM	LEAGUE	GP	G	A	TP	+/-	PIM	GP	G	A	TP	PIM
2009-10	SHATTUCK ST. MARY'S	USHS	55	32	40	72	-	26	-	-	-	-	-
2010-11	FARGO	USHL	52	23	27	60	-	26	5	0	0	0	0
2011-12	MIAMI (OHIO)	CCHA	37	11	15	26	-	97	-	-	-	-	-
2012-13	MIAMI (OHIO)	CCHA	38	6	8	14	-	14	-	-	-	-	-





NIKITA NESTEROV

POSITION Defense

SHOOTS Right

HEIGHT 6-0

ACQUIRED Selected in the fifth round, 158th overall, at the 2011 NHL Entry Draft

WEIGHT 195

BORN March 28, 1993 (Russia)

CAREER STATISTICS

SEASON	TEAM	LEAGUE	REGULAR SEASON						PLAYOFFS				
			GP	G	A	TP	+/-	PIM	GP	G	A	TP	PIM
2010-11	TRAKTOR 2	RUSSIA JR.	46	5	14	19	-	72	-	-	-	-	-
2011-12	TRAKTOR	KHL	10	0	1	1	-	4	3	0	0	0	0
2012-13	BELIE MEDVEDI	MHL	2	0	1	1	-	2	4	2	1	3	0
	TRAKTOR	KHL	35	0	0	0	-	14	19	0	4	4	6



BRENDAN O'DONNELL

POSITION Center

SHOOTS Left

HEIGHT 6-1

ACQUIRED in the sixth round, 156th overall, at the 2010 NHL Entry Draft

WEIGHT 200

BORN June 25, 1992 (Flin Flon, Manitoba)

CAREER STATISTICS

SEASON	TEAM	LEAGUE	REGULAR SEASON						PLAYOFFS				
			GP	G	A	TP	+/-	PIM	GP	G	A	TP	PIM
2009-10	WINNIPEG	MJHL	53	29	32	61	-	55	-	-	-	-	-
2010-11	PENTICTON	BCHL	58	29	43	72	-	28	6	1	5	6	9
2011-12	U. OF NORTH DAKOTA	WCHA	17	5	1	6	-	6	-	-	-	-	-
2012-13	U. OF NORTH DAKOTA	WCHA	29	2	8	10	-	20	-	-	-	-	-



CEDRIC PAQUETTE

POSITION Center

SHOOTS Left

HEIGHT 6-0


ACQUIRED Selected in the fourth round, 101st overall,
at the 2012 NHL Entry Draft

WEIGHT 203

BORN August 13, 1993 (Gaspé, Quebec)

CAREER STATISTICS

SEASON	TEAM	LEAGUE	GP	REGULAR SEASON					PIM	PLAYOFFS				
				G	A	TP	+/-	GP		G	A	TP	PIM	
2008-09	COLLEGE NOTRE-DAME	QMAAA	45	12	6	18	-	34		4	0	0	0	4
2009-10	COLLEGE NOTRE-DAME	QMAAA	32	10	18	28	-	83		8	5	2	7	24
2010-11	COLLEGE NOTRE-DAME	QMAAA	34	28	27	55	-	102		17	5	11	16	36
2011-12	BLAINVILLE-BOISBRIAND	QMJHL	63	31	17	48	-	88		11	7	10	17	22
2012-13	BLAINVILLE-BOISBRIAND	QMJHL	63	27	56	83	-	103		15	7	5	12	33
	SYRACUSE	AHL	-	-	-	-	-	-		1	0	0	0	0



MATTHEW PECCA

POSITION Center

SHOOTS Left

HEIGHT 5-8

ACQUIRED Selected in the seventh round, 201st overall,
at the 2011 NHL Entry Draft

WEIGHT 155

BORN April 27, 1993 (Petawawa, Ontario)

CAREER STATISTICS

SEASON	TEAM	LEAGUE	REGULAR SEASON							PLAYOFFS				
			GP	G	A	TP	+/-	PIM	GP	G	A	TP	PIM	
2010-11	PEMBROKE	CCHL	50	26	46	72	-	14	-	-	-	-	-	
2011-12	QUINNIPIAC	ECAC	39	8	31	39	-	12	-	-	-	-	-	
2012-13	QUINNIPIAC	ECAC	39	15	15	30	-	36	-	-	-	-	-	





ALEXANDER POLUSHIN

POSITION Center

SHOOTS Left

HEIGHT 6-3

ACQUIRED Selected in the second round, 47th overall, at the 2001 NHL Entry Draft.

WEIGHT 200

BORN May 8, 1983 (Kirovo-Chepetsk, USSR)

CAREER STATISTICS

SEASON	TEAM	LEAGUE	GP	REGULAR SEASON					PIM	PLAYOFFS				
				G	A	TP	+/-	GP		G	A	TP	PIM	
1999-00	DYNAMO 2	RUSSIA-3	18	4	3	7	-	14		-	-	-	-	-
	SPARTAK MOSCOW	RUSSIA-2	14	1	0	1	-	2		-	-	-	-	-
2000-01	TVER	RUSSIA-2	38	10	5	15	-	10		-	-	-	-	-
	RUSSIA	WJC-A	6	3	0	3	-	6		-	-	-	-	-
2001-02	CSKA MOSCOW	RUSSIA-2	45	19	17	36	-	14		10	9	4	13	4
2002-03	CSKA MOSCOW	RUSSIA	47	5	6	11	-	22		-	-	-	-	-
	RUSSIA	WJC-A	6	2	6	8	-	4		-	-	-	-	-
2003-04	CSKA MOSCOW	RUSSIA	13	5	2	7	-	4		-	-	-	-	-
2004-05	CSKA MOSCOW	RUSSIA	17	3	4	7	-	4		-	-	-	-	-
2005-06	CHEREPOVETS	RUSSIA	42	8	5	13	-	14		1	0	0	0	0
2006-07	CHEREPOVETS	RUSSIA	-	-	-	-	-	-		-	-	-	-	-
2007-08	N/A													
2008-09	KRYLIA SOVETOV	RUSSIA-2	64	22	21	43	-	73		-	-	-	-	-
2009-10	KRYLIA SOVETOV	RUSSIA-2	52	20	15	35	-	78		-	-	-	-	-
2010-11	N/A													
2011-12	NEMAN GRODNO	BELARUS	50	22	21	43	-	41		15	4	6	10	6
2012-13	NEMAN GRODNO	BELARUS	6	1	4	5	-	4		-	-	-	-	-
	KOMPANION KIEV	UKRAINE	2	0	2	2	-	0		-	-	-	-	-



TANNER RICHARD

POSITION Center

SHOOTS Left

HEIGHT 6-0

ACQUIRED Selected in the third round, 71st overall, in the 2012 NHL Entry Draft

WEIGHT 187

BORN April 6, 1993 (Jona, Switzerland)

CAREER STATISTICS

SEASON	TEAM	LEAGUE	GP	REGULAR SEASON					PIM	PLAYOFFS				
				G	A	TP	+/-	GP		G	A	TP	PIM	
2010-11	RAPPERSWIL U-20	ELITE JR. A	28	11	32	43	-	72		10	2	11	13	34
2011-12	GUELPH	OHL	43	13	35	48	-	46		6	1	4	5	6
2012-13	GUELPH	OHL	52	11	51	62	-	94		5	0	3	3	6
	SYRACUSE	AHL	7	0	3	3	-	8		-	-	-	-	-



SAKU SALMINEN

POSITION Center

SHOOTS Left

HEIGHT 6-3

ACQUIRED Selected in the seventh round, 184th overall,
at the 2013 NHL Entry Draft.

WEIGHT 187

BORN October 10, 1994 (Helsinki, Finland)

CAREER STATISTICS

SEASON	TEAM	LEAGUE	GP	REGULAR SEASON						PLAYOFFS					
				G	A	TP	+/-	PIM		GP	G	A	TP	PIM	
2012-13	JOKERIT	SM-LIIGA	12	1	1	2	-	12		-	-	-	-	-	
	JOKERIT U20	JR. A SM-LIIGA	13	1	2	3	-	2		-	-	-	-	-	



PAVEL SEDOV

POSITION Right Wing

SHOOTS Left

HEIGHT 6-3

ACQUIRED Selected in the fifth round, 161st overall,
at the 2000 NHL Entry Draft.

WEIGHT 200

BORN January 12, 1982 (Voskresensk, USSR)

CAREER STATISTICS

SEASON	TEAM	LEAGUE	GP	REGULAR SEASON						PLAYOFFS					
				G	A	TP	+/-	PIM		GP	G	A	TP	PIM	
1999-00	VOSKRESENSK	RUSSIA-2	10	0	0	0	-	2		-	-	-	-	-	
2000-01	VOSKRESENSK	RUSSIA-2	38	2	1	3	-	10		-	-	-	-	-	
2001-02	VOSKRESENSK-2	RUSSIA-3	12	4	1	5	-	0		-	-	-	-	-	
	VOSKRESENSK	RUSSIA-2	18	3	1	4	-	0		4	2	0	4	0	
2002-03	VOSKRESENSK	RUSSIA-2	25	1	5	6	-	6		-	-	-	-	-	
2003-04	THCTVER	RUSSIA-2	26	2	6	8	-	6		-	-	-	-	-	
	VOSKRESENSK	RUSSIA	10	1	0	1	-	2		-	-	-	-	-	
	VOSKRESENSK	RUSSIA-3	-	-	-	-	-	-		-	-	-	-	-	
	HK TVER	RUSSIA-3	-	-	-	-	-	-		-	-	-	-	-	
2004-05	HK TVER	RUSSIA-3	-	-	-	-	-	-		-	-	-	-	-	
2005-06	VOSKRESENSK	RUSSIA-3	-	-	-	-	-	-		-	-	-	-	-	
2006-07	RYAZAN	RUSSIA-3	-	-	-	-	-	-		-	-	-	-	-	
2007-08	RYAZAN	RUSSIA-2	50	6	10	16	-	14		-	-	-	-	-	
2008-09	RYAZAN	RUSSIA-2	63	13	13	26	-	18		-	-	-	-	-	
2009-10	RYAZAN	RUSSIA-2	49	14	8	22	-	18		-	-	-	-	-	
2010-11	RYAZAN	RUSSIA-2	52	11	7	18	-	14		3	0	0	0	0	
2011-12	RYAZAN	VHL	53	4	8	12	-	59		-	-	-	-	-	
2012-13	N/A														





VITALI SMOLYANINOV

POSITION Center

SHOOTS Left

HEIGHT 6-3

ACQUIRED Selected in the ninth round, 261st overall, at the 2001 NHL Entry Draft.

WEIGHT 235

BORN August 5, 1983 (Nizhnekamsk, USSR)

CAREER STATISTICS

CAREER STATISTICS

			REGULAR SEASON						PLAYOFFS					
SEASON	TEAM	LEAGUE	GP	G	A	TP	+/-	PIM		GP	G	A	TP	PIM
2000-01	NEFTEKHIMIK	RUSSIA-2	STATISTICS UNAVAILABLE											
2001-02	NIZHNEKAMSK	RUSSIA-3	STATISTICS UNAVAILABLE											
2002-03	VORONEZH	RUSSIA-2	14	1	1	2	-	12		-	-	-	-	-
	KAZAKHSTAN	WJC-B	5	1	2	3	-	4		-	-	-	-	-
2003-04	KAZAKHMIS	RUSSIA-2	19	0	1	1	-	32		-	-	-	-	-
	KAZAKHMIS-2	RUSSIA-3	STATISTICS UNAVAILABLE											
2004-05	KAZAKHMIS	RUSSIA-2	20	1	5	6	-	10		-	-	-	-	-
2005-06	IRTYSH	RUSSIA-2	14	8	6	14	-	14		-	-	-	-	-
	IRTYSH	RUSSIA-3	-	-	-	-	-	-		-	-	-	-	-
2006-07	BARYS	RUSSIA-2	-	-	-	-	-	-		-	-	-	-	-
2007-08	ASTANA	RUSSIA-2	51	18	21	39	-	54		7	1	1	2	20
2008-09	ASTANA	KHL	14	1	2	3	-	10		-	-	-	-	-
	YUGRA	RUSSIA-2	2	0	1	1	-	2		-	-	-	-	-
	GAZOVIK	RUSSIA-2	20	7	7	14	-	12		-	-	-	-	-
2009-10	TYUMEN	RUSSIA-2	36	5	18	23	-	24		7	3	1	4	20
2010-11	TYUMEN	RUSSIA-2	34	8	7	15	-	40		12	2	2	4	20
2011-12	KAZZINC	VHL	30	9	7	16	-	26		5	0	3	3	20
2011-12	KAZZINC 2	KAZAKHSTAN	1	0	1	1	-	0		-	-	-	-	-

RETIRED AFTER THE 2011-12 SEASON

RETIRED AFTER THE 2011-12 SEASON



BE THE **THUNDER**™



ILJA SOLAREV

POSITION Left Wing

SHOOTS Left

HEIGHT 6-3

ACQUIRED Selected in the ninth round, 281st overall, at the 2001 NHL Entry Draft.


WEIGHT 198

BORN August 2, 1982 (Russia)

CAREER STATISTICS

CAREER STATISTICS

		REGULAR SEASON								PLAYOFFS					
SEASON	TEAM	LEAGUE	GP	G	A	TP	+/-	PIM		GP	G	A	TP	PIM	
2000-01	MOLOT PERM	RUSSIA JR	STATISTICS UNAVAILABLE												
	MOLOT PERM	RUSSIA	5	0	0	0	-	0		-	-	-	-	-	
2001-02	LENINGORSK	RUSSIA-2	31	3	5	8	-	20		-	-	-	-	-	
	TAMBOV	RUSSIA-3	2	0	0	0	-	0		-	-	-	-	-	
2002-03	BREST	BELARUS	STATISTICS UNAVAILABLE												
2003-04	MOTOR BARNAUL	RUSSIA-2	34	6	6	12	-	20		-	-	-	-	-	
2004-05	ENERGIA	RUSSIA-2	36	3	2	5	-	28		3	0	0	0	0	
2005-06	LIPETSK	RUSSIA-2	49	4	6	10	-	30		3	0	0	0	0	
2006-07	SATPAEV	RUSSIA-2	41	16	14	30	-	22		-	-	-	-	-	
	SATPAEV	RUSSIA-2	21	7	2	9	-	12		-	-	-	-	-	
2007-08	SATPAEV	RUSSIA-2	29	10	10	20	-	24		-	-	-	-	-	
	ASTANA	RUSSIA-2	22	4	9	13	-	26		7	2	1	3	6	
2008-09	ASTANA	KHL	46	8	8	16	-	4		-	-	-	-	-	
2009-10	ASTANA	KHL	37	5	4	9	-	20		3	0	1	1	4	
	KAZAKHSTAN	WC-A	6	0	0	0	-	2		-	-	-	-	-	
2010-11	ASTANA	KHL	4	1	1	2	-	2		4	0	0	0	2	
2011-12	PAVLODAR	KAZAKHSTAN	49	20	22	42	-	24		10	2	5	7	8	



ANDREY VASILEVSKIY

POSITION Goaltender

CATCHES Left

HEIGHT 6-3

ACQUIRED Selected in the first round, 19th overall,
at the 2012 NHL Entry Draft

WEIGHT 203

BORN July 25, 1994 (Tyumen, Russia)

CAREER STATISTICS

SEASON	TEAM	LEAGUE	REGULAR SEASON						PLAYOFFS					
			GP	W	L	GAA	SV %		GP	W	L	GAA	SV %	
2010-11	TOLPAR UFA	MHL	14	-	-	1.81	.937		-	-	-	-	-	
2011-12	TOLPAR UFA	MHL	27	-	-	2.23	.931		2	-	-	2.23	.931	
2012-13	TOLPAR UFA	MHL	27	-	-	1.93	.930		3	-	-	2.85	.897	
	SALAVAT UFA	KHL	8	4	1	2.22	.924		-	-	-	-	-	



JOEL VERMIN

POSITION Right Wing

SHOOTS Left

HEIGHT 5-11

ACQUIRED Selected in the seventh round, 186th overall,
at the 2013 NHL Entry Draft.

WEIGHT 192

BORN February 5, 1992 (Frauenkappelen, SUI)

CAREER STATISTICS

SEASON	TEAM	LEAGUE	REGULAR SEASON							PLAYOFFS					
			GP	G	A	TP	+/-	PIM		GP	G	A	TP	PIM	
2011-12	BERN	NLA	33	11	9	20	-	0		17	2	3	5	2	
2012-13	BERN	NLA	47	13	22	35	-	14		19	3	6	9	8	





ALBERT VISHNYAKOV

POSITION Left Wing

SHOOTS Right

HEIGHT 6-0


ACQUIRED Selected in the ninth round, 273rd overall, at the 2003 NHL Entry Draft.

WEIGHT 185

BORN 30, 1983 (Almyetevsk, USSR)

CAREER STATISTICS

SEASON	TEAM	LEAGUE	REGULAR SEASON							PLAYOFFS				
			GP	G	A	TP	+/-	PIM		GP	G	A	TP	PIM
2000-01	NEFTYANIK	RUSSIA-2	24	0	0	0	-	2		-	-	-	-	-
2001-02	TORPEDO NIZHNY	RUSSIA	6	1	0	1	-	0		-	-	-	-	-
	KAZAN	RUSSIA	9	0	1	1	-	2		-	-	-	-	-
2002-03	KAZAN	RUSSIA	46	7	6	13	-	47		5	1	0	1	0
2003-04	NEFTEKHIMIK	RUSSIA	10	2	3	5	-	10		-	-	-	-	-
	KAZAN	RUSSIA	10	1	1	2	-	8		-	-	-	-	-
	KAZAN	RUSSIA-3	STATISTICS UNAVAILABLE											
2004-05	DYNAMO MOSCOW	RUSSIA	28	1	2	3	-	10		-	-	-	-	-
2005-06	DYNAMO MOSCOW	RUSSIA	48	9	3	12	-	78		3	0	0	0	0
2006-07	DYNAMO MOSCOW	RUSSIA	33	9	6	15	-	36		1	0	0	0	0
2007-08	SPARTAK MOSCOW	RUSSIA	8	2	0	2	-	14		-	-	-	-	-
	NOVOKUZEK	RUSSIA	19	1	7	8	-	12		-	-	-	-	-
2008-09	NOVOKUZEK	KHL	50	6	9	15	-	28		-	-	-	-	-
2009-10	NOVOKUZEK	KHL	52	11	9	20	-	42		-	-	-	-	-
2010-11	NIZHNEKAMSK	KHL	9	0	0	0	-	8		-	-	-	-	-
2011-12	ALMETIEVSK	VHL	28	4	9	13	-	57		-	-	-	-	-
	VOLZHSK	VHL	16	4	6	10	-	36		5	0	3	3	6
2012-13	VOLZHSK	VHL	26	2	11	13	-	24		-	-	-	-	-
	NEFTYANIK	VHL	2	0	0	0	-	0		-	-	-	-	-



ADAM WILCOX

POSITION Goaltender

CATCHES Left

HEIGHT 6-0

ACQUIRED Selected in the sixth round, 178th overall, at the 2011 NHL Entry Draft

WEIGHT 171

BORN November 26, 1992 (South St. Paul, Minnesota)

CAREER STATISTICS

SEASON	TEAM	LEAGUE	REGULAR SEASON									PLAYOFFS					
			GP	W	L	OT	MIN	GA	SO	GAA		GP	W	L	MIN	SO	AVG
2010-11	GREEN BAY	USHL	24	16	6	1	1419	52	1	2.20		2	1	0	88	0	0.69
2011-12	GREEN BAY	USHL	9	7	2	0	529	20	2	2.27		-	-	-	-	-	-
	TRI-CITY	USHL	34	16	17	1	1896	92	1	2.91		2	0	2	115	0	4.70
2012-13	U. OF MINN.	WCHA	39	25	8	5	2331	73	3	1.88		-	-	-	-	-	-



LUKE WITKOWSKI

POSITION

Defense

HEIGHT

6-2

WEIGHT

208

SHOOTS

Right

ACQUIRED

Selected in the sixth round, 160th overall,
at the 2008 NHL Entry Draft.

BORN


April 14, 1990 (Holland, Michigan)

CAREER STATISTICS

SEASON	TEAM	LEAGUE	GP	REGULAR SEASON						PLAYOFFS				
				G	A	TP	+/-	PIM		GP	G	A	TP	PIM
2007-08	OHIO	USHL	58	3	10	13	-	139		-	-	-	-	-
2008-09	FARGO	USHL	55	6	16	22	-	118		10	2	1	3	29
2009-10	W. MICHIGAN	CCHA	32	2	4	6	-	67		-	-	-	-	-
2010-11	W. MICHIGAN	CCHA	42	1	8	9	-	56		-	-	-	-	-
2011-12	W. MICHIGAN	CCHA	40	2	11	13	-	66		-	-	-	-	-
2012-13	W. MICHIGAN	CCHA	38	2	8	10	-	46		-	-	-	-	-
	SYRACUSE	AHL	3	0	0	0	-	4		-	-	-	-	-



MINOR LEAGUE AFFILIATES



SYRACUSE CRUNCH (AMERICAN HOCKEY LEAGUE)

800 South State Street
Syracuse, New York, 13202
Phone: 315.473.4444
Twitter: @SyracuseCrunch
Website: <http://www.syracusecrunch.com>

Home Arena:	Oncenter War Memorial Arena (6,159)
Owner:	Howard Dolgon
Vice President of Business Operations:	Vance Lederman
Chief Operating Officer:	Jim Sarosy
General Manager:	Julien BriseBois
Head Coach:	Rob Zettler
Assistant Coach:	Trent Cull
Goaltending Coach:	David Alexander
Athletic Trainer:	Brad Chavis
Equipment Manager:	J.W. Aiken
Director of Communications and Marketing:	Maggie Walters
Radio Broadcaster:	Dan D'Uva

2013 - 2014 SCHEDULE

OCTOBER	OPPONENT
10/5/2013	Binghamton Senators
10/12/2013	Rochester Americans
10/13/2013	Wilkes-Barre/ Scranton Penguins
10/18/2013	Binghamton Senators
10/19/2013	Binghamton Senators
10/25/2013	Utica Comets
10/26/2013	Bridgeport SoundTigers
10/30/2013	Albany Devils

NOVEMBER	OPPONENT
11/1/2013	Rochester Americans
11/2/2013	Binghamton Senators
11/6/2013	Wilkes-Barre/ Scranton Penguins
11/8/2013	Norfolk Admirals
11/9/2013	Norfolk Admirals
11/15/2013	Wilkes-Barre/ Scranton Penguins
11/16/2013	Albany Devils
11/22/2013	Hamilton Bulldogs
11/23/2013	Hamilton Bulldogs
11/27/2013	Binghamton Senators
11/29/2013	St. John's IceCaps
11/30/2013	Adirondack Phantoms

DECEMBER	OPPONENT
12/6/2013	Norfolk Admirals
12/7/2013	Norfolk Admirals
12/10/2013	St. John's IceCaps
12/11/2013	St. John's IceCaps
12/14/2013	Rochester Americans
12/18/2013	Hershey Bears
12/20/2013	Binghamton Senators
12/21/2013	Wilkes-Barre/ Scranton Penguins
12/27/2013	Hershey Bears
12/28/2013	Norfolk Admirals
12/31/2013	Wilkes-Barre/ Scranton Penguins

JANUARY	OPPONENT
1/3/2014	Toronto Marlies
1/4/2014	Binghamton Senators
1/8/2014	Wilkes-Barre/ Scranton Penguins
1/10/2014	Providence Bruins
1/11/2014	Providence Bruins
1/17/2014	Hershey Bears
1/18/2014	Binghamton Senators
1/24/2014	Hershey Bears
1/25/2014	Hershey Bears
1/26/2014	Bridgeport SoundTigers
1/29/2014	Wilkes-Barre/ Scranton Penguins
1/31/2014	Utica Comets

FEBRUARY	OPPONENT
2/1/2014	Norfolk Admirals
2/5/2014	Rochester Americans
2/7/2014	Springfield Falcons
2/8/2014	Springfield Falcons
2/14/2014	Norfolk Admirals
2/15/2014	Norfolk Admirals
2/21/2014	Utica Comets
2/22/2014	Hershey Bears
2/23/2014	Hershey Bear
2/28/2014	Wilkes-Barre/ Scranton Penguins

MARCH	OPPONENT
3/1/2014	Adirondack Phantoms
3/2/2014	Adirondack Phantoms
3/7/2014	Rochester Americans
3/8/2014	Rochester Americans
3/9/2014	Binghamton Senators
3/14/2014	Hershey Bears
3/15/2014	Hamilton Bulldogs
3/16/2014	Albany Devils
3/21/2014	Wilkes-Barre/ Scranton Penguins
3/22/2014	Albany Devils
3/23/2014	Adirondack Phantoms
3/26/2014	St. John's IceCaps
3/28/2014	Adirondack Phantoms
3/29/2014	Binghamton Senators

APRIL	OPPONENT
4/2/2014	Rochester Americans
4/4/2014	Albany Devils
4/5/2014	Utica Comets
4/11/2014	Wilkes-Barre/Scranton Penguins
4/12/2014	Toronto Marlies
4/13/2014	Albany Devils
4/16/2014	Adirondack Phantoms
4/18/2014	Rochester Americans
4/19/2014	Hamilton Bulldogs



FLORIDA EVERBLADES (ECHL)

11000 Everblades Parkway
 Estero, Florida 33928
 Phone: 239.948.7825
 Twitter: @FL_Everblades
 Website: <http://www.floridaeverblades.com/>

Home Arena:
 President/General Manager:
 Head Coach:
 Athletic Trainer:
 Equipment Manager:

Germain Arena (7,181)
 Craig Brush
 Greg Poss
 Steve Ruhmel
 John Sellers

2013 - 2014 SCHEDULE

OCTOBER	OPPONENT
Oct. 18	Orlando
Oct. 19	Orlando
Oct. 25	Ontario
Oct. 26	Bakersfield
Oct. 27	Ontario
Oct. 29	Las Vegas

NOVEMBER	OPPONENT
Nov. 1	Orlando
Nov. 2	Orlando
Nov. 6	Elmira
Nov. 8	Elmira
Nov. 9	Toledo
Nov. 14	Gwinnett
Nov. 15	Gwinnett
Nov. 16	South Carolina
Nov. 21	Orlando
Nov. 22	Orlando
Nov. 23	Orlando
Nov. 27	Kalamazoo
Nov. 28	Fort Wayne
Nov. 30	Fort Wayne

DECEMBER	OPPONENT
Dec. 6	Colorado
Dec. 7	Colorado
Dec. 11	Elmira
Dec. 13	Reading
Dec. 14	Wheeling
Dec. 15	Wheeling
Dec. 20	Greenville
Dec. 21	Greenville
Dec. 28	Orlando
Dec. 30	Orlando

JANUARY	OPPONENT
Jan. 3	Greenville
Jan. 4	Gwinnett
Jan. 10	South Carolina
Jan. 11	South Carolina
Jan. 17	Orlando
Jan. 18	Orlando
Jan. 24	South Carolina
Jan. 25	South Carolina
Jan. 26	Orlando
Jan. 29	Greenville
Jan. 31	Greenville

FEBRUARY	OPPONENT
Feb. 1	Greenville
Feb. 4	Orlando
Feb. 7	Gwinnett
Feb. 8	Gwinnett
Feb. 14	Greenville
Feb. 15	Greenville
Feb. 16	South Carolina
Feb. 19	Fort Wayne
Feb. 21	Fort Wayne
Feb. 22	Fort Wayne
Feb. 28	Gwinnett

MARCH	OPPONENT
Mar. 1	at Gwinnett
Mar. 2	at Gwinnett
Mar. 4	Orlando
Mar. 7	Gwinnett
Mar. 8	Gwinnett
Mar. 14	at Fort Wayne
Mar. 15	at Fort Wayne
Mar. 16	at Evansville
Mar. 18	at Evansville
Mar. 20	at Greenville
Mar. 22	at Greenville
Mar. 26	Evansville
Mar. 28	Cincinnati
Mar. 29	Cincinnati

APRIL	OPPONENT
Apr. 2	South Carolina
Apr. 5	South Carolina
Apr. 6	South Carolina
Apr. 9	Reading
Apr. 11	Reading
Apr. 12	Greenville



BE THE THUNDER™



BRAMPTON BEAST

(CHL)

7575 Kennedy Road South

Brampton, Ontario

L6W 4T2

Phone: 905.564.1684

Twitter: @BramptonBeast

Website: <http://www.bramptonbeast.com/>

Home Arena:

President/General Manager:

Head Coach:

Public Relations/Broadcaster:

Powerade Centre (4,800)

Cary Kaplan

Mark DeSantis

Evan Colborne

2013 - 2014 SCHEDULE

OCTOBER	OPPONENT
October 18	Arizona
October 20	Arizona
October 21	Arizona
October 25	at Rapid City
October 26	at Rapid City

NOVEMBER	OPPONENT
November 01	at Wichita
November 02	at Quad City
November 07	Allen
November 08	Allen
November 10	Allen
November 15	at Allen
November 17	at Tulsa
November 20	at St. Charles
November 22	at Denver
November 23	at Denver
November 27	at Wichita
November 29	at Wichita
November 30	at St. Charles

DECEMBER	OPPONENT
December 06	at Quad City
December 07	at Quad City
December 08	at Quad City
December 12	Tulsa
December 13	Tulsa
December 15	Tulsa
December 20	at Allen
December 21	at Allen
December 27	Quad City
December 28	Quad City
December 30	Quad City

JANUARY	OPPONENT
January 03	at Missouri
January 04	at Missouri
January 05	at St. Charles
January 08	at Quad City
January 10	at Tulsa
January 11	at Tulsa
January 17	St. Charles
January 18	St. Charles
January 20	St. Charles
January 23	Quad City
January 24	Quad City
January 26	Quad City
January 31	at St. Charles

FEBRUARY	OPPONENT
February 01	at St. Charles
February 05	at Arizona
February 07	at Arizona
February 08	at Arizona
February 14	Wichita
February 16	Wichita
February 17	Wichita
February 20	St. Charles
February 21	St. Charles
February 23	St. Charles
February 28	at Quad City

MARCH	OPPONENT
March 01	at Quad City
March 07	Denver
March 09	Denver
March 10	Denver
March 13	Missouri
March 14	Missouri
March 16	Missouri
March 21	at Rapid City
March 22	at Rapid City
March 27	Rapid City
March 28	Rapid City
March 30	Rapid City



2013-2014 MEDIA GUIDE

 BE THE THUNDER



**2012-2013 EASTERN CONFERENCE
OPPONENTS**

Reebok

BOSTON BRUINS

Inaugural Season
Arena
Stanley Cup Titles
Head Coach
Assistant Coaches
Media & Communications Managers
Owner and Governor
Principal and Alternate Governor
President

1924-25
TD Garden (17,565)
6 (1929, 1939, 1941, 1970, 1972, 2011)
Claude Julien
Doug Houda, Geoff Ward, Geoff Ward
Eric Tosi, Erika Wentzell
Jeremy M. Jacobs
Charlie Jacobs
Cam Neely

100 Legends Way
Boston, MA 02114
Phone: (617) 624-BEAR
Fax: (617) 623-7184
www.bostonbruins.com



Series Information

Last Lightning Win: Mar. 13, 2012 (Boston 1 @ Lightning 6)
Last Boston Win: Apr. 25, 2013 (Lightning 0 @ Boston 2)
Last Tie: Dec. 23, 2003 (Lightning 1 @ Boston 1)
Last Lightning Overtime Win: None
Last Boston Overtime Win: Nov. 4, 2006 (Lightning 5 @ Boston 6)
Last Lightning Shootout Win: None
Last Boston Shootout Win: Nov. 30, 2006 (Lightning 3 @ Boston 4)
Last Lightning Shutout: Apr. 8, 1999 (Boston 0 @ Lightning 3)
Last Boston Shutout: Apr. 25, 2013 (Lightning 0 @ Boston 2)
Last Lightning Win at Home: Mar. 13, 2012 (Boston 1 @ Lightning 6)
Last Boston Win at Home: Apr. 25, 2013 (Lightning 0 @ Boston 2)
Last Lightning Win at Boston: Mar. 25, 2010 (Lightning 5 @ Boston 3)
Last Boston Win at Tampa Bay: Feb. 21, 2013 (Boston 4 @ Lightning 2)
Most Goals by Lightning: 6, Twice, Mar. 13, 2012 (Boston 1 @ Lightning 6)
Most Goals by Boston: 8, Dec. 2, 2010 (Lightning 1 @ Boston 8)
Most Goals by Both Teams: 12, Dec. 23, 1995 (Lightning 5 @ Boston 7)
Last Lightning Hat Trick: None
Last Boston Hat Trick: Joe Thornton, Mar. 1, 2001 (Lightning 1 @ Boston 3)

2013 - 2014 Schedule

DATE	SITE	TIME
Thursday, October 3	Boston	7:00 PM
Saturday, October 19	Tampa Bay	7:00 PM
Monday, November 11	Boston	1:00 PM
Saturday, March 8	Tampa Bay	7:00 PM

All-Time Series

SEASON	OVERALL								HOME								ROAD							
	GP	W	L	T	OTL	PTS	GF	GA	GP	W	L	T	OTL	PTS	GF	GA	GP	W	L	T	OTL	PTS	GF	GA
2012-13	3	0	3	-	0	0	4	9	1	0	1	-	0	0	2	4	2	0	2	-	0	0	2	5
2011-12	4	2	2	-	0	4	14	13	2	2	0	-	0	4	11	4	2	0	2	-	0	0	3	9
2010-11	4	1	3	-	0	2	8	15	2	1	1	-	0	2	6	5	2	0	2	-	0	0	2	10
2009-10	4	2	2	-	0	4	12	13	2	1	1	-	0	2	6	6	2	1	1	-	0	2	6	7
2008-09	4	1	3	-	0	2	9	14	2	1	1	-	0	2	5	6	2	0	2	-	0	0	4	8
2007-08	4	2	2	-	0	4	11	11	2	1	1	-	0	2	7	6	2	1	1	-	0	2	4	5
2006-07	4	0	2	-	2	2	12	18	2	0	2	-	0	0	4	9	2	0	0	-	2	2	8	9
2005-06	4	1	3	-	0	2	12	17	2	0	2	-	0	0	3	6	2	1	1	-	0	2	9	11
2004-05	Did Not Play																							
2003-04	4	2	1	1	0	5	14	9	2	2	0	0	0	4	9	3	2	0	1	1	0	1	5	6
2002-03	4	2	0	1	1	6	14	9	2	2	0	0	0	4	10	4	2	0	0	1	1	2	4	5
2001-02	4	0	1	1	2	3	12	17	2	0	0	0	2	2	7	9	2	0	1	1	0	1	5	8
2000-01	4	0	3	1	0	1	7	16	2	0	1	1	0	1	4	7	2	0	2	0	0	0	3	9
1999-00	4	1	3	0	0	2	10	19	2	1	1	0	0	2	7	8	2	0	2	0	0	0	3	11
1998-99	5	1	3	1	-	3	10	12	2	1	1	0	-	2	4	4	3	0	2	1	-	1	6	8
1997-98	4	1	2	1	-	3	8	9	2	1	1	0	-	2	3	3	2	0	1	1	-	1	5	6
1996-97	4	0	4	0	-	0	6	18	2	0	2	0	-	0	4	9	2	0	2	0	-	0	2	9
1995-96	4	2	2	0	-	4	16	15	2	2	0	0	-	4	8	4	2	0	2	0	-	0	8	11
1994-95	3	1	2	0	-	2	7	10	2	1	1	0	-	2	6	5	1	0	1	0	-	0	1	5
1993-94	4	1	1	2	-	4	9	8	2	0	1	1	-	1	5	7	2	1	0	1	-	3	4	1
1992-93	2	0	1	1	-	1	6	8	1	0	0	1	-	1	3	3	1	0	1	0	-	0	3	5
TOTALS	77	20	43	9	5	54	201	260	38	16	17	3	2	37	114	112	39	4	26	6	3	17	87	148



BE THE THUNDER™

2012-13 Season Summary

WON: 0

LOST: 3

OT: 0

at Tampa Bay Lightning

DATE	TEAM	OPPONENT	ATTEND	GOALTENDERS	W GOAL
21 Feb '13	Lightning 2	Bruins 4	19,204	Lindback vs. Rask	Brad Marchand

at Boston Bruins

DATE	TEAM	OPPONENT	ATTEND	GOALTENDERS	W GOAL
25 Apr '13	Lightning 0	Bruins 2	17,565	Lindback vs. Rask	Dennis Seidenberg
02 Mar '13	Lightning 2	Bruins 3	17,565	Garon vs. Khudobin	Brad Marchand

Goals by Period

	1ST	2ND	3RD	OT	TOTAL
LIGHTNING	3	1	0	0	4
BRUINS	2	5	2	0	9

Shots by Period

	1ST	2ND	3RD	OT	TOTAL
LIGHTNING	19	29	30	0	78
BRUINS	19	29	29	0	77

Individual Scoring

TAMPA BAY LIGHTNING

Player	GP	G	A	P	+/-	PIM	PP	SH	GW	S	S%
Purcell	3	0	4	4	0	0	0	0	0	6	0
Stankos	3	2	1	3	-1	0	1	0	0	7	28.6
Bergeron	2	0	2	2	1	0	0	0	0	5	0
Conacher	2	1	0	1	0	0	0	0	0	4	25.0
Killorn	3	1	0	0	0	0	1	0	0	12	8.3
St. Louis	3	0	1	1	-4	0	0	0	0	10	0
Brewer	3	0	0	0	-4	2	0	0	0	2	0
Carle	3	0	0	0	-1	0	0	0	0	7	0
Crombeen	3	0	0	0	0	5	0	0	0	0	0
Hedman	3	0	0	0	-3	2	0	0	0	4	0
Lecavalier	3	0	0	0	-2	4	0	0	0	3	0
Lee	2	0	0	0	-1	0	0	0	0	0	0
Pouliot	3	0	0	0	-1	5	0	0	0	6	0
Pyatt	3	0	0	0	-2	0	0	0	0	2	0
Thompson	3	0	0	0	-1	0	0	0	0	0	0
Aulie	2	0	0	0	-1	9	0	0	0	1	0
Hall	1	0	0	0	0	2	0	0	0	2	0
Labrie	2	0	0	0	0	5	0	0	0	1	0
Mikkelsen	1	0	0	0	0	4	0	0	0	0	0
Panik	2	0	0	0	-3	0	0	0	0	2	0
Salo	2	0	0	0	-1	0	0	0	0	1	0
Gudas	1	0	0	0	0	0	0	0	0	2	0
Tyrell	1	0	0	0	-1	0	0	0	0	1	0

Power Play: 2-14 (14.3%)

Penalty Killing: 4-6 (66.7%)

BOSTON BRUINS

Player	GP	G	A	P	+/-	PIM	PP	SH	GW	S	S%
Marchand	3	2	1	3	2	0	1	0	2	6	33.3
Bergeron	3	1	2	3	2	2	0	0	0	8	12.5
Hamilton	2	0	3	3	1	4	0	0	0	3	0
Horton	2	2	0	2	1	0	0	0	0	7	28.6
Seguin	3	1	1	2	2	0	1	0	0	11	9.1
Peeverley	3	1	0	1	1	0	0	0	0	4	25.0
Chara	3	0	1	1	3	2	0	0	0	6	0
Krejci	3	0	1	1	1	0	0	0	0	4	0
Mcquaid	3	0	1	1	3	9	0	0	0	3	0
Paille	3	0	1	1	3	2	0	0	0	3	33.3
Bourque	2	0	0	0	0	0	0	0	0	2	0
Boychuk	3	0	0	0	0	0	0	0	0	4	0
Campbell	3	0	1	1	1	7	0	0	0	1	0
Ference	3	0	0	1	1	11	0	0	0	2	0
Kelly	3	0	0	0	1	2	0	0	0	2	0
Lucic	3	0	0	0	1	9	0	0	0	5	0
Seidenberg	3	1	0	1	1	2	0	0	1	5	20.0
Pandolfo	1	0	0	0	0	2	0	0	0	0	0
Thornton	2	0	1	1	1	0	0	0	0	2	0
Redden	1	0	0	0	1	0	0	0	0	1	0
Soderberg	1	0	0	0	0	0	0	0	0	1	0
Jagr	1	0	0	0	0	0	0	0	0	0	0

Power Play: 2-6 (33.3%)

Penalty Killing: 12-14 (85.7%)

Goaltending

TAMPA BAY LIGHTNING

GOALIE	GP	MIN	W-L-OT	SO	GA	SA	SV	GAA	SV%
Lindback	2	118	0-2-0	0	6	50	44	3.06	0.880
Garon	1	58	0-1-0	0	3	27	24	3.09	0.889

BOSTON BRUINS

GOALIE	GP	MIN	W-L-OT	SO	GA	SA	SV	GAA	SV%
Rask	2	120	2-0-0	1	2	56	54	1.00	0.964
Khudobin	1	60	1-0-0	0	2	22	20	2.00	0.909

BUFFALO SABRES

Inaugural Season
Arena:
Stanley Cup Titles
Owner
President & Alt. Governor
Senior Advisor & Alt. Governor
General Manager
Assistant General Manager
Head Coach
Assistant Coach
V.P. of Public Relations

1970-71
HSBC Arena (18,690)
None
Terrence M. Pegula
Theodore N. Black
Ken Sawyer
Darcy Regier
Kevin Devine
Ron Rocston
Teppo Numminen
Michael Gilbert

One Seymour H. Knox III Plaza
Buffalo, NY 14203
Phone: (716) 855-4100
Fax: (716) 855-4122
sabres.nhl.com



2013-2014 Schedule

DATE	SITE	TIME
Tuesday, October 8	Buffalo	7:30 PM
Saturday, October 26	Tampa Bay	7:00 PM
Thursday, March 6	Tampa Bay	7:30 PM
Saturday, March 29	Buffalo	7:00 PM

Series Information

Last Lightning Win: Mar. 26, 2013 (Buffalo 1 @ Lightning 2)

Last Buffalo Win: Apr. 14, 2013 (Lightning 1 @ Buffalo 3)

Last Tie: Mar. 9, 2003 (Buffalo 1 @ Lightning 1)

Last Lightning Overtime Win: None

Last Buffalo Overtime Win: Feb. 20, 2008 (Lightning 3 @ Buffalo 4)

Last Lightning Shootout Win: None

Last Buffalo Shootout Win: Oct. 24, 2009 (Buffalo 3 @ Lightning 2)

Last Lightning Shutout: Oct. 22, 2011 (Buffalo 0 @ Lightning 3)

Last Buffalo Shutout: Dec. 23, 1999 (Lightning 0 @ Buffalo 2)

Last Lightning Win at Home: Mar. 26, 2013 (Buffalo 1 @ Lightning 2)

Last Buffalo Win at Home: Apr. 14, 2013 (Lightning 1 @ Buffalo 3)

Last Lightning Win at Buffalo: Feb. 11, 2012 (Lightning 2 @ Buffalo 1)

Last Buffalo Win at Tampa Bay: Feb. 26, 2013 (Buffalo 2 @ Lightning 1)

Most Goals by Lightning: 6, twice, last: Dec. 11, 1995 (Lightning 6 @ Buffalo 1)

Most Goals by Buffalo: 8, Mar. 9, 2006 (Lightning 5 @ Buffalo 8)

Most Goals by Both Teams: 13, Mar. 9, 2006 (Lightning 5 @ Buffalo 8)

Last Lightning Hat Trick: None

Last Buffalo Hat Trick: Vanek, Apr. 5, 2011 (Lightning 2 @ Buffalo 4)

All-Time Series

SEASON	OVERALL								HOME								ROAD							
	GP	W	L	T	OTL	PTS	GF	GA	GP	W	L	T	OTL	PTS	GF	GA	GP	W	L	T	OTL	PTS	GF	GA
2012-13	3	1	2	-	0	2	4	6	2	1	1	-	0	2	3	3	1	0	1	-	0	0	1	3
2011-12	4	3	1	-	0	6	12	11	2	1	1	-	0	2	6	7	2	2	0	-	0	4	6	5
2010-11	4	2	2	-	0	4	11	13	2	1	1	-	0	2	7	8	2	1	1	-	0	2	4	5
2009-10	4	0	3	-	1	1	8	21	2	0	1	-	1	1	4	9	2	0	2	-	0	0	4	12
2008-09	4	2	2	-	0	4	15	13	2	1	1	-	0	2	8	7	2	1	1	-	0	2	7	6
2007-08	4	0	2	-	2	2	12	19	2	0	1	-	1	1	5	8	2	0	1	-	1	1	7	11
2006-07	4	1	3	-	0	2	8	16	2	0	2	-	0	0	3	7	2	1	1	-	0	2	5	9
2005-06	4	0	3	-	1	1	10	19	2	0	1	-	1	1	4	8	2	0	2	-	0	0	6	11
2004-05	Did Not Play																							
2003-04	4	3	0	0	1	7	11	7	2	2	0	0	0	4	5	2	2	1	0	0	1	3	6	5
2002-03	4	1	1	2	0	4	7	8	2	0	1	1	0	1	2	5	2	1	0	1	0	3	5	3
2001-02	4	0	3	1	0	1	7	15	2	0	1	1	0	1	5	7	2	0	2	0	0	0	2	8
2000-01	4	1	3	0	0	2	11	14	2	1	1	0	0	2	6	6	2	0	2	0	0	0	5	8
1999-00	4	1	2	0	1	3	10	11	2	1	0	0	1	3	6	5	2	0	2	0	0	0	4	6
1998-99	4	2	2	0	-	4	10	11	2	1	1	0	-	2	5	7	2	1	1	0	-	2	5	4
1997-98	4	0	3	1	-	1	5	16	2	0	1	1	-	1	4	8	2	0	2	0	-	0	1	8
1996-97	4	1	3	0	-	2	8	11	2	0	2	0	-	0	1	6	2	1	1	0	-	2	7	5
1995-96	4	2	2	0	-	4	18	13	2	0	2	0	-	0	7	10	2	2	0	0	-	4	11	3
1994-95	4	1	3	0	-	2	10	11	2	0	2	0	-	0	3	8	2	1	1	0	-	2	7	3
1993-94	4	2	1	1	-	5	10	8	2	1	1	0	-	2	4	3	2	1	0	1	-	3	6	5
1992-93	2	0	2	0	-	0	5	8	1	0	1	0	-	0	1	3	1	0	1	0	-	0	4	5
TOTALS	77	23	43	5	6	57	192	251	39	10	22	3	4	27	89	127	38	13	21	2	2	30	103	124



BE THE THUNDER™

2012-13 Season Summary

WON: 1

LOST: 2

OT: 0

at Tampa Bay Lightning

DATE	TEAM	OPPONENT	ATTEND	GOALTENDERS	W GOAL
26 Mar '13	Lightning 2	Sabres 1	19,204	Garon vs. Miller	Martin St. Louis
26 Feb '13	Lightning 1	Sabres 2	19,204	Garon vs. Miller	Tyler Myers

at Buffalo Sabres

DATE	TEAM	OPPONENT	ATTEND	GOALTENDERS	W GOAL
14 Apr '13	Lightning 1	Sabres 3	18,991	Garon vs. Enroth	Jochen Hecht

Goals by Period

	1ST	2ND	3RD	OT	TOTAL
LIGHTNING	2	2	0	0	4
SABRES	2	2	2	0	6

Shots by Period

	1ST	2ND	3RD	OT	TOTAL
LIGHTNING	16	45	28	0	89
SABRES	19	23	15	0	57

Individual Scoring

TAMPA BAY LIGHTNING

Player	GP	G	A	P	+/-	PIM	PP	SH	GW	S	S%
Stamkos	3	2	1	3	0	6	0	0	0	13	15.4
St. Louis	3	1	1	2	-1	0	1	0	1	10	10.0
Purcell	3	0	2	2	0	0	0	0	0	6	0
Conacher	3	0	2	2	2	2	0	0	0	1	0
Pouliot	3	1	0	1	0	0	0	0	0	4	25.0
Brewer	3	0	1	1	1	0	0	0	0	4	0
Lecavalier	3	0	1	1	1	0	0	0	0	5	0
Aulie	3	0	0	0	-1	5	0	0	0	2	0
Carle	3	0	0	0	2	0	0	0	0	6	0
Hedman	3	0	0	0	-2	2	0	0	0	4	0
Killorn	3	0	0	0	-2	0	0	0	0	10	0
Panik	3	0	0	0	-2	0	0	0	0	6	0
Pyatt	3	0	0	0	-1	0	0	0	0	3	0
Salo	3	0	0	0	-1	0	0	0	0	1	0
Crambeen	2	0	0	0	0	2	0	0	0	2	0
Gudas	2	0	0	0	-2	0	0	0	0	1	0
Thompson	2	0	0	0	-2	0	0	0	0	2	0
Tyrell	2	0	0	0	-1	0	0	0	0	1	0
Bergeron	1	0	0	0	0	0	0	0	0	4	0
Johnson	1	0	0	0	0	2	0	0	0	0	0
Lee	1	0	0	0	-1	2	0	0	0	0	0
Malone	1	0	0	0	1	2	0	0	0	4	0
Palet	1	0	0	0	0	0	0	0	0	0	0
Wyman	1	0	0	0	-1	0	0	0	0	0	0

Power Play: 1-12 (8.3%)

Penalty Killing: 7-8 (87.5%)

BUFFALO SABRES

Player	GP	G	A	P	+/-	PIM	PP	SH	GW	S	S%
Vanek	3	0	3	3	2	0	0	0	0	3	0
Hodgson	3	1	1	2	1	0	0	0	0	2	50.0
Flynn	2	0	2	2	2	0	0	0	0	4	0
Ennis	3	1	1	2	-1	0	1	0	0	5	20.0
Hecht	3	1	1	2	0	0	0	0	1	6	16.7
Porter	3	1	1	2	2	0	0	0	0	1	100.0
Myers	2	1	1	2	-1	4	0	0	1	1	100.0
Leopold	3	1	1	2	0	0	0	0	0	1	100.0
Ehrhoff	3	0	1	1	3	6	0	0	0	2	0
Foligno	3	0	1	1	1	5	0	0	0	1	0
Gerbe	3	0	1	1	-2	2	0	0	0	4	0
Ott	2	0	1	1	0	3	0	0	0	5	0
Sekera	3	0	1	1	3	0	0	0	0	0	0
Kaleta	3	0	1	1	-1	2	0	0	0	2	0
Weber	3	0	0	0	-1	4	0	0	0	0	0
Pardy	2	0	0	0	0	0	0	0	0	0	0
Pominville	2	0	0	0	2	0	0	0	0	3	0
Pysyk	2	0	0	0	0	0	0	0	0	2	0
Regehr	2	0	0	0	0	4	0	0	0	2	0
Stafford	2	0	0	0	0	2	0	0	0	4	0
Grigorenko	1	0	0	0	0	0	0	0	0	1	0
Leino	1	0	0	0	0	0	0	0	0	2	0
Ruhwedel	1	0	0	0	0	0	0	0	0	3	0
Scott	1	0	0	0	0	0	0	0	0	3	0

Power Play: 1-8 (12.5%)

Penalty Killing: 11-12 (91.7%)

Goaltending

TAMPA BAY LIGHTNING

GOALIE	GP	MIN	W-L-OT	SO	GA	SA	SV	GAA	SV%
Garon	3	177	1-2-0	0	6	57	51	2.04	0.895

BUFFALO SABRES

GOALIE	GP	MIN	W-L-OT	SO	GA	SA	SV	GAA	SV%
Miller	2	119	1-1-0	0	3	56	53	1.51	0.946
Enroth	1	60	1-0-0	0	1	33	32	1.00	0.970

CAROLINA HURRICANES

Inaugural Season
Arena
Stanley Cup Titles
Head Coach
Assistant Coaches
Media and Communications Managers
Chief Executive Officer, Owner, Governor
President, General Manager
Executive Vice President, Assistant General Manager

1979-80 (Moved from Hartford in 1997)
PNC Arena (18,680)
1 (2006)
Kirk Muller
Rod Brind'Amour, Dave Lewis, John MacLean
Mike Sundheim, Kyle Hanlin
Peter Karmanos Jr.
Jim Rutherford
Jason Karmanos

1400 Edwards Mill Road
Raleigh, NC 27607
Phone: (919) 467-7825
www.carolinahurricanes.com



Series Information

Last Lightning Win: Apr. 4, 2013 (Lightning 5 @ Carolina 0)
Last Carolina Win: Apr. 21, 2013 (Carolina 3 @ Lightning 2)
Last Tie: Nov. 23, 2003 (Lightning 0 @ Carolina 0)
Last Lightning Overtime Win: Mar. 3, 2012 (Lightning 4 @ Carolina 3, OT)
Last Carolina Overtime Win: Nov. 16, 2008 (Lightning 2 @ Carolina 3)
Last Lightning Shootout Win: Jan. 20, 2007 (Lightning 6 @ Carolina 5)
Last Carolina Shootout Win: Oct. 6, 2009 (Lightning 1 @ Carolina 2)
Last Lightning Shutout: Apr. 4, 2013 (Lightning 5 @ Carolina 0)
Last Carolina Shutout: Nov. 23, 2003 (Lightning 0 @ Carolina 0)
Last Lightning Win at Home: Mar. 16, 2013 (Carolina 1 @ Lightning 4)
Last Carolina Win at Home: Nov. 1, 2011 (Lightning 2 @ Carolina 4)
Last Lightning Win at Carolina: Apr. 4, 2013 (Lightning 5 @ Carolina 0)
Last Carolina Win at Tampa Bay: Apr. 21, 2013 (Carolina 3 @ Lightning 2)
Most Goals by Lightning: 6, twice, Last: Apr. 9, 2011 (Lightning 6 @ Carolina 2)
Most Goals by Carolina: 9, Mar. 7, 2009 (Carolina 9 @ Lightning 3)
Most Goals by Both Teams: 13, Apr. 6, 2010 (Carolina 8 @ Lightning 5)
Last Lightning Hat Trick: Steven Stamkos, Dec. 31, 2012 (Carolina 2 @ Lightning 5)
Last Carolina Hat Trick: Eric Staal, Mar. 7, 2009 (Carolina 9 @ Lightning 3)

2013 - 2014 Schedule

DATE	SITE	TIME
Friday, November 1	Carolina	7:00 PM
Saturday, December 21	Tampa Bay	7:00 PM
Sunday, January 19	Carolina	5:00 PM

All-Time Series

SEASON	OVERALL									HOME									ROAD											
	GP	W	L	T	OTL	PTS	GF	GA		GP	W	L	T	OTL	PTS	GF	GA		GP	W	L	T	OTL	PTS	GF	GA				
2012-13	5	4	1	-	0	8	20	7		2	1	1	-	0	2	6	4		3	3	0	-	0	6	14	3				
2011-12	6	3	3	-	0	6	20	19		3	1	2	-	0	2	9	11		3	2	1	-	0	4	11	8				
2010-11	6	4	2	-	0	8	26	18		3	2	1	-	0	4	12	8		3	2	1	-	0	4	14	10				
2009-10	6	3	2	-	1	7	18	19		3	2	1	-	0	4	13	12		3	1	1	-	1	3	5	7				
2008-09	6	0	4	-	2	2	13	26		3	0	2	-	1	1	8	16		3	0	2	-	1	1	5	10				
2007-08	8	4	4	-	0	8	22	23		4	3	1	-	0	6	11	7		4	1	3	-	0	2	11	16				
2006-07	8	5	3	-	0	10	29	24		4	2	2	-	0	4	11	11		4	3	1	-	0	6	18	13				
2005-06	8	5	2	-	1	11	32	26		4	4	0	-	0	8	18	11		4	1	2	-	1	3	14	15				
2004-05										Did Not Play																				
2003-04	6	3	1	2	0	8	15	15		3	2	1	0	0	4	10	12		3	1	0	2	0	4	5	3				
2002-03	5	3	0	2	0	8	13	6		2	2	0	0	0	4	8	2		3	1	0	2	0	4	5	4				
2001-02	5	2	3	0	0	4	11	10		3	1	2	0	0	2	5	6		2	1	1	0	0	2	6	4				
2000-01	5	2	2	0	1	5	13	16		2	2	0	0	0	4	4	2		3	0	2	0	1	1	9	14				
1999-00	5	1	3	1	0	3	12	18		3	1	1	1	0	3	8	10		2	0	2	0	0	0	4	8				
1998-99	5	0	2	3	-	3	14	16		2	0	1	1	-	1	4	5		3	0	1	2	-	2	10	11				
1997-98	4	1	2	1	-	3	9	10		2	1	1	0	-	2	6	5		2	0	1	1	-	1	3	5				
1996-97	4	0	4	0	-	0	11	19		2	0	2	0	-	0	5	11		2	0	2	0	-	0	6	8				
1995-96	4	2	1	1	-	5	12	12		2	1	0	1	-	3	6	4		2	1	1	0	-	2	6	8				
1994-95	4	3	1	0	-	6	11	6		2	2	0	0	-	4	6	3		2	1	1	0	-	2	5	3				
1993-94	4	2	2	0	-	4	13	13		2	2	0	0	-	4	8	3		2	0	2	0	-	0	5	10				
1992-93	2	0	2	0	-	0	4	7		1	0	1	0	-	0	3	4		1	0	1	0	-	0	1	3				
TOTALS	106	47	44	10	5	109	318	310		52	29	19	3	1	62	161	147		54	18	25	7	4	47	157	63				



BE THE THUNDER™

2012-13 Season Summary

WON: 4

LOST: 1

OT: 0

at Tampa Bay Lightning

DATE	TEAM	OPPONENT	ATTEND	GOALTENDERS	W GOAL
21 Apr '13	Lightning 2	Hurricanes 3	19,204	Lindback vs Ellis	Jiri Tlustý
16 Mar '13	Lightning 4	Hurricanes 1	19,204	Garon vs Peters	Ondrej Palat

at Carolina Hurricanes

DATE	TEAM	OPPONENT	ATTEND	GOALTENDERS	W GOAL
04 Apr '13	Lightning 5	Hurricanes 0	17,042	Bishop vs Ellis	Teddy Purcell
23 Feb '13	Lightning 5	Hurricanes 2	18,680	Garon vs Ellis	Richard Panik
22 Jan '13	Lightning 4	Hurricanes 1	18,680	Garon vs Ward	Cory Conacher

Goals by Period

	1ST	2ND	3RD	OT	TOTAL
LIGHTNING	4	6	10	0	20
HURRICANES	3	1	3	0	7

Shots by Period

	1ST	2ND	3RD	OT	TOTAL
LIGHTNING	50	53	55	0	158
HURRICANES	58	56	51	0	165

Individual Scoring

TAMPA BAY LIGHTNING

Player	GP	G	A	P	+/-	PIM	PP	SH	GW	S	S%
St. Louis	5	2	5	7	4	0	0	0	0	11	18.2
Stamkos	5	2	4	6	2	2	1	0	0	20	10.0
Carle	5	0	4	4	4	2	0	0	0	8	0
Salo	5	0	4	4	3	0	0	0	0	4	0
Lecavalier	4	0	4	4	3	2	0	0	0	8	0
Pyatt	5	3	0	3	4	0	0	0	0	15	20.0
Purcell	5	2	1	3	3	0	0	0	1	13	15.4
Pouliot	3	2	1	3	7	0	0	0	0	8	25.0
Conacher	3	1	2	3	2	4	0	0	1	3	33.3
Killorn	4	0	3	3	3	0	0	0	0	4	0
Aulie	4	2	0	2	4	2	0	0	0	6	33.3
Johnson	2	1	1	2	2	0	0	0	0	2	50.0
Brewer	5	0	2	2	5	4	0	0	0	10	0
Thompson	4	1	0	1	3	0	0	0	0	4	25.0
Malone	3	1	0	1	1	2	1	0	0	3	33.3
Panik	3	1	0	1	0	2	0	0	1	8	12.5
Bergeron	1	1	0	1	1	0	0	0	0	2	50.0
Palat	1	1	0	1	1	0	0	0	1	3	33.3
Crombeen	5	0	1	0	1	7	0	0	0	8	0
Hedman	5	0	1	0	3	2	0	0	0	7	0
Hall	2	0	0	0	1	2	0	0	0	3	0
Mikkelsen	1	0	0	0	1	0	0	0	0	0	0
Tyrell	4	0	0	0	0	2	0	0	0	1	0
Gudas	3	0	0	0	2	6	0	0	0	3	0
Connolly	1	0	0	0	0	0	0	0	0	3	0
Labrie	1	0	0	0	0	2	0	0	0	0	0
Lee	1	0	0	0	0	0	0	0	0	1	0

Power Play: 2-13 15.4%

Penalty Killing: 16-17 94.1%

CAROLINA HURRICANES

Player	GP	G	A	P	+/-	PIM	PP	SH	GW	S	S%
Semin	5	1	4	5	0	4	0	0	0	16	6.2
E. Staal	5	1	2	5	-1	4	0	0	0	17	5.9
Tlustý	5	2	0	5	-1	2	0	0	1	11	18.2
LaRose	4	1	1	5	-2	2	0	0	0	10	10.0
Bowman	4	1	0	4	-4	2	0	0	0	9	11.1
Skinner	4	1	0	4	-4	0	1	0	0	18	5.6
Carvo	5	0	1	3	-2	4	0	0	0	7	0
J. Staal	5	0	1	3	-4	2	0	0	0	18	0
Nash	4	0	1	2	-3	0	0	0	0	3	0
Sanguinetti	4	0	1	2	-1	0	0	0	0	5	0
Jokinen	3	0	1	1	-4	4	0	0	0	3	0
Dwyer	5	0	0	1	-8	2	0	0	0	9	0
Harrison	5	0	0	1	-6	2	0	0	0	5	0
Faulk	4	0	0	1	-2	0	0	0	0	8	0
Gleason	4	0	0	1	-4	0	0	0	0	5	0
Brent	3	0	0	1	-2	2	0	0	0	2	0
McBain	3	0	0	0	-3	0	0	0	0	1	0
Wallace	3	0	0	0	-1	0	0	0	0	2	0
Westgarth	2	0	0	0	0	0	0	0	0	2	0
Bergeron	2	0	0	0	0	0	0	0	0	0	0
Pitkanen	2	0	0	0	-3	0	0	0	0	3	0
Ruutu	2	0	0	0	-2	0	0	0	0	5	0
Welsh	2	0	0	0	0	0	0	0	0	4	0
Blanchard	1	0	0	0	0	5	0	0	0	0	0
Hall	1	0	0	0	-2	0	0	0	0	0	0
Jordan	1	0	0	0	-1	0	0	0	0	0	0
Murphy	1	0	0	0	-3	0	0	0	0	2	0

Power Play: 1-17 5.9%

Penalty Killing: 11-13 84.6%

Goaltending

TAMPA BAY LIGHTNING

GOALIE	GP	MIN	W-L-OT	SO	GA	SA	SV	GAA	SV%
Garon	3	180	3-0-0	0	4	92	88	1.34	0.957
Bishop	1	60	1-0-0	1	0	45	45	0.00	1.000
Lindback	1	60	0-1-0	0	3	28	25	3.02	0.893

CAROLINA HURRICANES

GOALIE	GP	MIN	W-L-OT	SO	GA	SA	SV	GAA	SV%
Ellis	3	180	1-2-0	0	12	106	94	4.00	0.887
Peters	1	60	0-1-0	0	4	26	22	4.00	.846
Ward	1	60	0-1-0	0	4	26	22	4.00	.846

FLORIDA PANTHERS

Inaugural Season
Arena
Stanley Cup Titles
Head Coach
Assistant Coaches
Media & Communications Managers
General Partner/Chairman of The Board/CEO
Executive President

1993-94
BBGT Center (17,040)
None
Kevin Dineen
Gord Murphy, Craig Ramsay
Matt Sacco, Justin Copertino, Glenn Odebralski
Cliff Viner
Michael Yormark

One Panther Parkway
Sunrise, FL 33323
Phone: (954) 835-7000
panthers.nhl.com



Series Information

Last Lightning Win: Mar. 12, 2013 (Lightning 3 @ Florida 2)
Last Florida Win: Apr. 27, 2013 (Florida 5 @ Lightning 3)
Last Tie: Dec. 31, 2003 (Florida 2 @ Lightning 2)
Last Lightning Overtime Win: Feb. 16, 2013 (Lightning 6 @ Florida 5)
Last Florida Overtime Win: Mar. 12, 2010 (Lightning 3 @ Florida 4)
Last Lightning Shootout Win: Nov. 6, 2011 (Lightning 4 @ Florida 3)
Last Florida Shootout Win: Apr. 2, 2013 (Florida 3 @ Tampa Bay 2)
Last Lightning Shutout: Mar. 1, 1997 (Florida 0 @ Lightning 2)
Last Panthers Shutout: Oct. 16, 2010 (Lightning 0 @ Florida 6)
Last Lightning Win at Home: Jan. 29, 2013 (Florida 2 @ Lightning 5)
Last Panthers Win at Home: Oct. 15, 2011 (Lightning 2 @ Florida 3, SO)
Last Lightning Win at Florida: Mar. 12, 2013 (Lightning 3 @ Florida 2)
Last Panthers Win at Tampa Bay: Apr. 27, 2013 (Florida 5 @ Lightning 3)
Most Goals by Lightning: 6, 5x, last: Feb. 16, 2013 (Lightning 6 @ Florida 5 OT)
Most Goals by Panthers: 8, Feb. 28, 2006 (Florida 8 @ Lightning 2)
Most Goals by Both Teams: 12, Jan. 1, 2000 (Lightning 5 @ Florida 7)
Last Lightning Hat Trick: Martin St. Louis, Feb. 4, 2012 (Florida 3 @ Lightning 6)
Last Panthers Hat Trick: Pavel Bure (4), Jan. 1, 2000 (Lightning 5 @ Florida 7)

2013 - 2014 Schedule

DATE	SITE	TIME
Thursday, October 10	Tampa Bay	7:30 PM
Sunday, October 27	Florida	5:00 PM
Monday, December 23	Florida	7:30 PM
Thursday, March 13	Tampa Bay	7:30 PM

All-Time Series

SEASON	OVERALL								HOME								ROAD							
	GP	W	L	T	OTL	PTS	GF	GA	GP	W	L	T	OTL	PTS	GF	GA	GP	W	L	T	OTL	PTS	GF	GA
2012-13	5	3	2	-	1	7	20	17	3	1	2	-	1	3	12	10	2	2	0	-	0	4	9	7
2011-12	6	4	1	-	1	9	23	17	3	2	1	-	0	4	15	11	3	2	0	-	1	5	9	8
2010-11	6	2	1	-	3	7	14	20	3	1	0	-	2	4	9	9	3	1	1	-	1	3	5	11
2009-10	6	3	3	-	0	6	16	19	3	2	1	-	0	4	9	8	3	1	2	-	0	2	7	11
2008-09	6	3	2	-	1	7	20	22	3	1	1	-	1	3	12	12	3	2	1	-	0	4	8	10
2007-08	8	4	4	-	0	8	24	23	4	3	1	-	0	6	10	6	4	1	3	-	0	2	14	17
2006-07	8	3	4	-	1	7	25	33	4	2	2	-	0	4	11	15	4	1	2	-	1	3	14	18
2005-06	8	2	4	-	2	6	20	31	4	2	1	-	1	5	10	13	4	0	3	-	1	1	10	18
2004-05	Did Not Play																							
2003-04	6	3	2	1	0	7	15	16	3	2	0	1	0	5	9	7	3	1	2	0	0	2	6	9
2002-03	5	3	0	2	0	8	18	10	2	1	0	1	0	3	4	2	3	2	0	1	0	5	14	8
2001-02	5	3	2	0	0	6	10	14	3	1	2	0	0	2	4	10	2	2	0	0	0	4	6	4
2000-01	5	3	0	0	2	8	13	11	2	2	0	0	0	4	6	4	3	1	0	0	2	4	7	7
1999-00	5	0	4	1	0	1	14	25	3	0	3	0	0	0	6	15	2	0	1	1	0	1	8	10
1998-99	5	0	5	0	-	0	5	17	2	0	2	0	-	0	2	5	3	0	3	0	-	0	3	12
1997-98	5	1	2	2	-	4	10	9	3	1	0	2	-	4	9	5	2	0	2	0	-	0	1	4
1996-97	5	1	2	2	-	4	10	12	2	1	0	1	-	3	5	3	3	0	2	1	-	1	5	9
1995-96	6	3	3	0	-	6	14	20	3	1	2	0	-	2	9	14	3	2	1	0	-	4	5	6
1994-95	4	1	3	0	-	2	7	14	2	1	1	0	-	2	4	6	2	0	2	0	-	0	3	8
1993-94	5	0	3	2	-	2	6	11	3	0	2	1	-	1	2	6	2	0	1	1	-	1	4	5
TOTALS	109	42	47	10	11	105	284	341	55	24	21	6	5	59	148	160	54	18	26	4	6	46	137	181



BE THE THUNDER™

2012-13 Season Summary

WON: 3

LOST: 1

OT: 1

at Tampa Bay Lightning

DATE	TEAM	OPPONENT	ATTEND	GOALTENDERS	W GOAL		
27 Apr '13	Lightning 3	Panthers 5	19,204	Lindback vs Markstrom	Tomas Fleischmann	* - Overtime	** - Shootout
02 Apr '13 **	Lightning 2	Panthers 3	17,904	Garon vs Markstrom	Peter Mueller		
29 Jan '13	Lightning 5	Panthers 2	19,204	Lindback vs Theodore	Tom Pyatt		

at Florida Panthers

DATE	TEAM	OPPONENT	ATTEND	GOALTENDERS	W GOAL
12 Mar '13	Lightning 3	Panthers 2	15,174	Lindback vs Markstrom	Steven Stamkos
16 Feb '13 *	Lightning 6	Panthers 5	17,009	Lindback vs Theodore	Benoit Pouliot

Goals by Period

	1ST	2ND	3RD	OT	TOTAL
LIGHTNING	8	4	6	1	19
PANTHERS	4	6	6	0	16

Shots by Period

	1ST	2ND	3RD	OT	TOTAL
LIGHTNING	47	44	58	5	154
PANTHERS	51	56	44	3	154

Individual Scoring

TAMPA BAY LIGHTNING

Player	GP	G	A	P	+/-	PIM	PP	SH	GW	S	S%
St. Louis	5	2	6	8	2	0	0	0	0	18	11.1
Purcell	5	1	6	7	4	0	0	0	0	12	8.3
Stamkos	5	4	2	6	2	8	3	0	1	18	22.2
Lecavalier	4	2	4	6	-1	7	1	0	0	7	28.6
Pyatt	5	2	2	4	1	6	0	0	1	10	20.0
Killorn	4	2	2	4	2	2	0	0	0	7	28.6
Pouliot	4	2	2	4	1	0	0	0	1	11	18.2
Carle	5	1	2	3	1	0	0	0	0	6	16.7
Conacher	4	1	2	3	-1	4	0	0	0	8	12.5
Hedman	5	0	3	3	-2	2	0	0	0	11	0
Tyrell	2	1	1	2	0	0	0	0	0	4	25.0
Malone	3	1	0	1	-1	2	0	0	0	4	25.0
Thompson	4	0	1	1	-3	0	0	0	0	2	0
Bergerson	2	0	1	1	1	4	0	0	0	1	0
Brewer	5	0	0	0	2	0	0	0	0	11	0
Crambeen	5	0	0	0	-2	7	0	0	0	4	0
Salo	5	0	0	0	-3	2	0	0	0	14	0
Aulie	4	0	0	0	1	0	0	0	0	4	0
Gudas	2	0	0	0	0	5	0	0	0	2	0
Hall	2	0	0	0	-1	0	0	0	0	2	0
Lee	2	0	0	0	1	0	0	0	0	2	0
Palat	2	0	0	0	0	0	0	0	0	2	0
Angelidis	1	0	0	0	0	0	0	0	0	0	0
Johnson	1	0	0	0	0	0	0	0	0	1	0
Labrie	1	0	0	0	0	0	0	0	0	2	0
Panik	1	0	0	0	0	0	0	0	0	0	0
Roy	1	0	0	0	-1	0	0	0	0	0	0
Sustr	1	0	0	0	1	0	0	0	0	1	0

Power Play: 4-16 25.0%

Penalty Killing: 13-15 86.7%

FLORIDA PANTHERS

Player	GP	G	A	P	+/-	PIM	PP	SH	GW	S	S%
Fleischmann	5	3	1	4	2	2	0	1	1	13	23.1
Huberdeau	5	1	3	4	0	2	0	0	0	11	9.1
Kopecsky	5	3	0	3	-1	12	1	0	0	12	25.0
Skillie	3	1	2	3	-1	2	0	0	0	4	25.0
Brennan	2	0	3	3	0	0	0	0	0	2	0
Matthias	5	1	1	2	-1	0	0	0	0	12	8.3
Goc	4	1	1	2	-1	0	0	0	0	6	16.7
Kuba	5	0	2	2	-1	4	0	0	0	1	0
Shore	4	0	2	2	3	0	0	0	0	9	0
Strachan	4	0	2	2	0	0	0	0	0	8	0
Weaver	3	0	2	2	3	4	0	0	0	3	0
Mueller	5	1	0	1	-1	2	0	0	0	19	5.3
Smithson	4	1	0	1	0	0	0	0	0	3	33.3
Upshall	3	1	0	1	-2	4	0	0	0	8	12.5
Versteeg	2	1	0	1	-1	0	0	0	0	5	20.0
Bjugstad	1	1	0	1	1	0	0	0	0	2	50.0
Rallo	1	1	0	1	-1	0	1	0	0	4	25.0
Campbell	5	0	1	1	0	2	0	0	0	7	0
Kovalev	2	0	1	1	1	2	0	0	0	1	0
Selleck	1	0	1	1	2	0	0	0	0	1	0
Weiss	1	0	1	1	0	0	0	0	0	1	0
Parros	5	0	0	0	0	7	0	0	0	1	0
Gudbranson	3	0	0	0	-2	2	0	0	0	5	0
Kulikov	3	0	0	0	2	0	0	0	0	3	0
Howden	2	0	0	0	-1	0	0	0	0	2	0
Santorelli	2	0	0	0	-1	0	0	0	0	2	0
Ellerby	1	0	0	0	1	19	0	0	0	3	0
Jovanovski	1	0	0	0	-2	0	0	0	0	0	0
Petrovic	1	0	0	0	-2	7	0	0	0	1	0
Robak	1	0	0	0	-1	0	0	0	0	4	0
Yonkman	1	0	0	0	0	0	0	0	0	1	0

Power Play: 2-15 13.3%

Penalty Killing: 12-16 75.0%

Goaltending

TAMPA BAY LIGHTNING

GOALIE	GP	MIN	W-L-OT	SO	GA	SA	SV	GAA	SV%
Lindback	4	240	3-1-0	0	13	128	115	3.25	0.898
Garon	1	65	0-0-1	0	2	25	23	1.85	0.920

FLORIDA PANTHERS

GOALIE	GP	MIN	W-L-OT	SO	GA	SA	SV	GAA	SV%
Lindback	4	240	3-1-0	0	13	128	115	3.25	0.898
Garon	1	65	0-0-1	0	2	25	23	1.85	0.920

MONTREAL CANADIENS

Inaugural Season
Arena
Stanley Cup Titles:

1917-18
Molson Centre (21,273)
23 (1924, 1930, 1931, 1944, 1946, 1953, 1956,
1957, 1958, 1959, 1960, 1965, 1966, 1968, 1969,
1971, 1973, 1976, 1977, 1978, 1986, 1993)

Head Coach
Assistant Coaches
Goaltending Coach
Video Coach
Chairman of the Board of Directors and Team Owner
Vice President and General Manager, evenko
Executive Vice President and General Manager

Michel Therrien
Gerard Gallant, Clement Jodoin, Jean-Jacques Daigneault
Pierre Groulx
Mario Leblanc
Geoff Molson
Jacques Aubé
Marc Bergevin

1260 de La Gauchetiere Street West
Montreal, QC H3B 5E8
Phone: (514) 932-2582
Fax: (514) 932-8285
www.canadiens.com



Series Information

Last Lightning Win: Feb. 28, 2012 (Montreal 1 @ Lightning 2)
Last Montreal Win: Apr. 18, 2013 (Lightning 2 @ Montreal 3)
Last Tie: Jan. 22, 2003 (Montreal 2 @ Lightning 2)
Last Lightning Overtime Win: Oct. 13, 2010 (Lightning 4 @ Montreal 3)
Last Montreal Overtime Win: Dec. 30, 2009 (Montreal 2 @ Lightning 1)
Last Lightning Shootout Win: Dec. 11, 2007 (Lightning 3 @ Montreal 2)
Last Montreal Shootout Win: Feb. 12, 2013 (Montreal 4 @ Lightning 3)
Last Lightning Shutout: Jan. 27, 2010 (Montreal 0 @ Lightning 3)
Last Montreal Shutout: Nov. 3, 1993 (Lightning 0 @ Montreal 1)
Last Lightning Win at Home: Feb. 28, 2012 (Montreal 1 @ Lightning 2)
Last Montreal Win at Home: Apr. 18, 2013 (Lightning 2 @ Montreal 3)
Last Lightning Win at Montreal: Oct. 13, 2010 (Lightning 4 @ Montreal 3)
Last Montreal Win at Tampa Bay: Mar. 9, 2013 (Montreal 4 @ Lightning 3)
Most Goals by Lightning: 6, Mar. 6, 1999 (Lightning 6 @ Montreal 1)
Most Goals by Montreal: 8, Mar. 28, 1998 (Lightning 2 @ Montreal 8)
Most Goals by Both Teams: 10, Mar. 28, 1998 (Lightning 2 @ Montreal 8)
Last Lightning Hat Trick: Wendel Clark, Mar. 6, 1999 (Lightning 6 @ Montreal 1)
Last Montreal Hat Trick: Vincent Damphousse, Mar. 28, 1998 (Lightning 2 @ Montreal 8)

2013 - 2014 Schedule

DATE	SITE	TIME
Tuesday, November 12	Montreal	7:30 PM
Saturday, December 28	Tampa Bay	7:00 PM
Saturday, February 1	Montreal	1:00 PM
Tuesday, April 1	Tampa Bay	7:30 PM

All-Time Series

SEASON	OVERALL								HOME								ROAD							
	GP	W	L	T	OTL	PTS	GF	GA	GP	W	L	T	OTL	PTS	GF	GA	GP	W	L	T	OTL	PTS	GF	GA
2012-13	3	0	3	-	1	1	8	11	2	0	2	-	1	1	6	8	1	0	1	-	0	0	2	3
2011-12	4	2	2	-	0	4	9	12	2	2	0	-	0	4	6	4	2	0	2	-	0	0	3	8
2010-11	4	2	1	-	1	5	12	10	2	1	1	-	0	2	6	5	2	1	0	-	1	3	6	6
2009-10	4	2	1	-	1	5	10	8	2	1	0	-	1	3	4	2	2	1	1	-	0	2	6	6
2008-09	4	2	0	-	2	6	11	8	2	1	0	-	1	3	6	4	2	1	0	-	1	3	5	4
2007-08	4	2	2	-	0	4	10	15	2	1	1	-	0	2	5	7	2	1	1	-	0	2	5	8
2006-07	4	1	3	-	0	2	8	13	2	1	1	-	0	2	4	4	2	0	2	-	0	0	4	9
2005-06	4	1	3	-	0	2	9	14	2	0	2	-	0	0	5	10	2	1	1	-	0	2	4	4
2004-05	Did Not Play																							
2003-04	4	2	2	0	0	4	13	12	2	1	1	0	0	2	7	8	2	1	1	0	0	2	6	4
2002-03	4	3	0	1	0	7	9	6	2	1	0	1	0	3	4	3	2	2	0	0	0	4	5	3
2001-02	4	1	2	1	0	3	9	13	2	0	1	1	0	1	4	8	2	1	1	0	0	2	5	5
2000-01	4	2	2	0	0	4	7	10	2	1	1	0	0	2	5	7	2	1	1	0	0	2	2	3
1999-00	4	1	2	0	1	3	7	13	2	0	1	0	1	1	2	5	2	1	1	0	0	2	5	8
1998-99	4	1	2	1	-	3	10	9	2	0	1	1	-	1	3	4	2	1	1	0	-	2	7	5
1997-98	4	0	4	0	-	0	7	20	2	0	2	0	-	0	4	8	2	0	2	0	-	0	3	12
1996-97	4	1	2	1	-	3	11	14	2	0	1	1	-	1	5	8	2	1	1	0	-	2	6	6
1995-96	4	3	0	1	-	7	13	6	2	2	0	0	-	4	6	2	2	1	0	1	-	3	7	4
1994-95	3	2	1	0	-	4	8	6	2	2	0	0	-	4	7	3	1	0	1	0	-	0	1	3
1993-94	4	2	1	1	-	5	8	6	2	1	0	1	-	3	5	4	2	1	1	0	-	2	3	2
1992-93	2	1	1	0	-	2	6	5	1	1	0	0	-	2	3	1	1	0	1	0	-	0	3	4
TOTALS	76	31	34	6	6	74	185	211	39	16	15	5	2	41	97	105	37	15	19	1	2	33	88	107



BE THE THUNDER™

2012-13 Season Summary

WON: 0

LOST: 2

OT: 1

at Tampa Bay Lightning

DATE	TEAM	OPPONENT	ATTEND	GOALTENDERS	W GOAL		
09 Mar '13	Lightning 3	Canadiens 4	19,204	Desjardins vs Price	Brendan Gallagher	*- Overtime	** - Shootout
12 Feb '13 **	Lightning 3	Canadiens 4	19,204	Lindback vs Price	David Desharnais		

at Montreal Canadiens

DATE	TEAM	OPPONENT	ATTEND	GOALTENDERS	W GOAL
18 Apr '13	Lightning 2	Canadiens 3	21,273	Bishop vs Price	Brian Gionta

Goals by Period

	1ST	2ND	3RD	OT	TOTAL
LIGHTNING	0	4	4	0	8
CANADIENS	1	5	4	0	10

Shots by Period

	1ST	2ND	3RD	OT	TOTAL
LIGHTNING	29	29	22	1	81
CANADIENS	25	31	36	6	98

Individual Scoring

TAMPA BAY LIGHTNING

Player	GP	G	A	P	+/-	PIM	PP	SH	GW	S	S%
Hedman	3	2	3	5	2	8	0	0	0	10	20.0
Salo	3	2	1	3	3	2	1	0	0	4	50.0
St. Louis	3	0	3	3	-2	2	0	0	0	1	0
Lecavalier	3	1	1	2	-1	0	0	0	0	5	20.0
Stamkos	3	1	1	2	-2	0	0	0	0	10	10.0
Pouliot	2	0	2	2	1	2	0	0	0	3	0
Malone	2	1	0	1	-1	4	1	0	0	3	33.3
Panik	2	1	0	1	-2	2	1	0	0	3	33.3
Crombeen	3	0	1	1	0	7	0	0	0	11	0
Killorn	3	0	1	1	1	2	0	0	0	4	0
Purcell	3	0	1	1	0	2	0	0	0	5	0
Thompson	3	0	1	1	-1	0	0	0	0	2	0
Pyatt	2	0	1	1	1	0	0	0	0	2	0
Aulie	3	0	0	0	-2	0	0	0	0	3	0
Brewer	3	0	0	0	-3	4	0	0	0	3	0
Carle	3	0	0	0	-4	0	0	0	0	3	0
Conacher	2	0	0	0	-1	2	0	0	0	1	0
Labrie	2	0	0	0	0	0	0	0	0	0	0
Lee	2	0	0	0	-1	4	0	0	0	3	0
Gudas	1	0	0	0	-1	0	0	0	0	1	0
Hall	1	0	0	0	0	0	0	0	0	0	0
Palet	1	0	0	0	-1	0	0	0	0	1	0
Tyrell	1	0	0	0	0	0	0	0	0	3	0

Power Play: 3-9 33.3%

Penalty Killing: 14-16 87.5%

MONTREAL CANADIENS

Player	GP	G	A	P	+/-	PIM	PP	SH	GW	S	S%
Gionta	3	4	1	5	3	0	2	0	1	9	44.4
Plekanec	3	1	2	3	4	4	0	0	0	9	11.1
Ryder	2	0	3	3	1	0	0	0	0	9	0
Gallagher	3	1	1	2	1	0	0	0	1	5	20.0
Subban	3	1	1	2	1	2	0	0	0	8	12.5
Eller	3	0	2	2	2	2	0	0	0	5	0
Pacioretty	3	0	2	2	1	2	0	0	0	10	0
Galchenyuk	3	1	0	1	1	0	1	0	0	4	25.0
Moen	3	1	0	1	2	5	0	0	0	1	100.0
Emelin	2	1	0	1	0	2	0	0	0	4	25.0
Bouillon	3	0	1	1	-1	2	0	0	0	1	0
Markov	3	0	1	1	0	0	0	0	0	6	0
Armstrong	2	0	1	1	1	0	0	0	0	4	0
Drewiske	1	0	1	1	1	0	0	0	0	2	0
Weber	1	0	1	1	0	0	0	0	0	0	0
Desharnais	3	0	0	0	-2	2	0	0	0	1	0
Gorges	3	0	0	0	4	2	0	0	0	4	0
Bourque	2	0	0	0	-1	0	0	0	0	4	0
Dumont	2	0	0	0	-1	0	0	0	0	5	0
Prust	2	0	0	0	-1	2	0	0	0	1	0
Cole	1	0	0	0	-1	2	0	0	0	3	0
Diaz	1	0	0	0	0	0	0	0	0	1	0
Halpern	1	0	0	0	0	0	0	0	0	2	0
Pateryn	1	0	0	0	0	0	0	0	0	0	0

Power Play: 2-16 12.5%

Penalty Killing: 6-9 66.7%

Goaltending

TAMPA BAY LIGHTNING

GOALIE	GP	MIN	W-L-OT	SO	GA	SA	SV	GAA	SV%
Lindback	1	65	0-0-1	0	3	34	31	2.78	0.912
Bishop	1	60	0-1-0	0	3	35	32	3.01	0.914
Desjardins	1	59	0-1-0	0	4	29	25	4.08	0.862

MONTREAL CANADIENS

GOALIE	GP	MIN	W-L-OT	SO	GA	SA	SV	GAA	SV%
Price	3	185	3-0-0	0	8	81	73	2.60	0.901

NEW JERSEY DEVILS

Inaugural Season

Arena
Stanley Cup Titles
Head Coach
Assistant Coaches
Media & Communications Managers
Chairman and Managing Partner
CEO, President, General Manager

1974-75 (Kansas City Scouts), 1976-77
(Moved to Colorado Rockies),
1982-83 (Moved to New Jersey Devils)
Prudential Center (17,625)
3 (1995, 2000, 2003)
Peter DeBoer
Scott Stevens, Mike Foligno, Dave Barr
Pete Abietz, Daniel Beam
Jeff Vanderbeek
Lou Lamoriello

25 Lafayette Street
Newark, NJ 07102
Phone: (973) 757-6100
Fax: (973) 757-6399
devils.nhl.com



Series Information

Last Lightning Win: Mar. 29, 2013 (New Jersey 4 @ Lightning 5)
Last New Jersey Win: Feb. 7, 2013 (Lightning 2 @ New Jersey 4)
Last Tie: Mar. 27, 2003 (New Jersey 2 @ Lightning 2)
Last Lightning Overtime Win: Jan. 26, 2006 (New Jersey 0 @ Lightning 1)
Last New Jersey Overtime Win: Apr. 3, 2009 (Lightning 4 @ New Jersey 5)
Last Lightning Shootout Win: Mar. 29, 2013 (New Jersey 4 @ Lightning 5)
Last New Jersey Shootout Win: Oct. 31, 2009 (New Jersey 2 @ Lightning 1)
Last Lightning Shutout: Jan. 26, 2006 (New Jersey 0 @ Lightning 1)
Last New Jersey Shutout: Jan. 26, 2007 (New Jersey 2 @ Lightning 0)
Last Lightning Win at Home: Mar. 29, 2013 (New Jersey 4 @ Lightning 5)
Last New Jersey Win at Home: Feb. 7, 2013 (Lightning 2 @ New Jersey 4)
Last Lightning Win at New Jersey: Mar. 5, 2013 (Lightning 5 @ New Jersey 2)
Last New Jersey Win at Tampa Bay: Dec. 12, 2011 (New Jersey 5 @ Lightning 4)
Most Goals by Lightning: 6, Oct. 26, 2005 (Lightning 6 @ New Jersey 3)
Most Goals by New Jersey: 9, Mar. 23, 1993 (Lightning 3 @ New Jersey 9)
Most Goals by Both Teams: 12, Mar. 23, 1993 (Lightning 3 @ New Jersey 9)
Last Lightning Hat Trick: Ryan Malone, Mar. 29, 2012 (Lightning 4 @ New Jersey 6)
Last New Jersey Hat Trick: Dainius Zubrus, Nov. 23, 2008 (New Jersey 7 @ Lightning 3)

2013-2014 Schedule

DATE	SITE	TIME
Tuesday, October 29	New Jersey	7:30 PM
Saturday, December 14	New Jersey	7:00 PM
Saturday, March 15	Tampa Bay	7:00 PM

All-Time Series

SEASON	OVERALL								HOME								ROAD							
	GP	W	L	T	OTL	PTS	GF	GA	GP	W	L	T	OTL	PTS	GF	GA	GP	W	L	T	OTL	PTS	GF	GA
2012-13	3	2	1	-	0	4	12	10	1	1	0	-	0	2	5	4	2	1	1	-	0	2	7	6
2011-12	4	1	3	-	0	2	14	18	2	0	2	-	0	0	6	9	2	1	1	-	0	2	8	9
2010-11	4	1	3	-	0	2	8	14	2	1	1	-	0	2	4	6	2	0	2	-	0	0	4	8
2009-10	4	1	1	-	2	4	10	9	2	0	0	-	2	2	4	4	2	1	1	-	0	2	6	5
2008-09	4	0	1	-	3	3	12	17	2	0	1	-	1	1	5	9	2	0	0	-	2	2	7	8
2007-08	4	1	2	-	1	3	7	12	2	1	1	-	0	2	5	4	2	0	1	-	1	1	2	8
2006-07	4	3	1	-	0	6	9	6	2	1	1	-	0	2	3	3	2	2	0	-	0	4	6	3
2005-06	4	2	2	-	0	4	13	18	2	1	1	-	0	2	3	8	2	1	1	-	0	2	10	10
2004-05	Did Not Play																							
2003-04	4	4	0	0	0	8	12	6	2	2	0	0	0	4	5	3	2	2	0	0	0	4	7	3
2002-03	4	1	1	2	0	4	9	11	2	0	0	2	0	2	5	5	2	1	1	0	0	2	4	6
2001-02	4	3	0	1	0	7	11	7	2	2	0	0	0	4	5	2	2	1	0	1	0	3	6	5
2000-01	4	0	4	0	0	0	4	25	2	0	2	0	0	0	2	12	2	0	2	0	0	0	2	13
1999-00	4	1	3	0	0	2	9	12	2	0	2	0	0	0	6	10	2	1	1	0	0	2	3	2
1998-99	4	1	3	0	-	2	7	14	2	1	1	0	-	2	5	4	2	0	2	0	-	0	2	10
1997-98	5	0	5	0	-	0	7	21	2	0	2	0	-	0	4	8	3	0	3	0	-	0	3	13
1996-97	6	1	4	1	-	3	10	18	3	1	1	1	-	3	6	7	3	0	3	0	-	0	4	11
1995-96	5	1	3	1	-	3	10	19	3	1	1	1	-	3	9	9	2	0	2	0	-	0	1	10
1994-95	4	2	1	1	-	5	8	7	2	1	1	0	-	2	5	5	2	1	0	1	-	3	3	2
1993-94	5	0	4	1	-	1	13	17	2	0	1	1	-	1	7	8	3	0	3	0	-	0	6	9
1992-93	2	0	2	0	-	0	3	11	1	0	1	0	-	0	0	2	1	0	1	0	-	0	3	9
TOTALS	79	23	43	7	6	59	176	262	39	12	19	5	3	32	89	118	40	11	24	2	3	27	87	144



BE THE THUNDER™

2012-13 Season Summary

WON: 2

LOST: 1

OT: 0

at Tampa Bay Lightning

DATE	TEAM	OPPONENT	ATTEND	GOALTENDERS	W GOAL
29 Mar '13 **	Lightning 5	Devils 4	19,204	Garon vs Brodeur	Teddy Purcell

* - Overtime

** - Shootout

at New Jersey Devils

DATE	TEAM	OPPONENT	ATTEND	GOALTENDERS	W GOAL
05 Mar '13	Lightning 5	Devils 2	15,229	Lindback vs Hedberg, Kinkaid	Alex Killorn
07 Feb '13	Lightning 2	Devils 4	14,802	Lindback vs Brodeur	Andy Greene

Goals by Period

	1ST	2ND	3RD	OT	TOTAL
LIGHTNING	1	5	5	0	11
DEVILS	0	5	5	0	10

Shots by Period

	1ST	2ND	3RD	OT	TOTAL
LIGHTNING	17	22	27	3	69
DEVILS	28	25	25	1	79

Individual Scoring

TAMPA BAY LIGHTNING

Player	GP	G	A	P	+/-	PIM	PP	SH	GW	S	S%
Thompson	3	4	1	5	5	0	0	0	0	6	66.7
St. Louis	3	1	4	5	4	2	0	0	0	4	25.0
Stamkos	3	2	2	4	0	2	0	0	0	12	16.7
Killorn	2	2	2	4	3	0	0	0	1	3	66.7
Carle	3	1	1	2	3	0	0	0	0	3	33.3
Conacher	3	0	2	2	2	0	0	0	0	5	0
Lecavalier	2	0	2	2	0	0	0	0	0	4	0
Crombeen	1	1	0	1	1	0	0	0	0	3	33.3
Aulie	3	0	1	1	2	9	0	0	0	5	0
Salo	3	0	1	1	1	2	0	0	0	2	0
Hall	2	0	1	1	2	2	0	0	0	1	0
Palet	2	0	1	1	3	0	0	0	0	3	0
Gudas	1	0	1	1	1	7	0	0	0	2	0
Panik	1	0	1	1	1	0	0	0	0	1	0
Brewer	3	0	0	0	2	2	0	0	0	2	0
Hedman	3	0	0	0	2	4	0	0	0	1	0
Purcell	3	0	0	0	-2	0	0	0	0	2	0
Pyatt	3	0	0	0	0	0	0	0	0	1	0
Pouliot	2	0	0	0	-2	0	0	0	0	4	0
Bergeron	1	0	0	0	1	0	0	0	0	2	0
Johnson	1	0	0	0	0	0	0	0	0	1	0
Labrie	1	0	0	0	0	7	0	0	0	1	0
Lee	1	0	0	0	1	0	0	0	0	0	0
Malone	1	0	0	0	-1	0	0	0	0	0	0
Mikkelsen	1	0	0	0	1	2	0	0	0	0	0
Sustr	1	0	0	0	0	0	0	0	0	1	0
Tyrell	1	0	0	0	0	0	0	0	0	0	0

Power Play: 0-9 0.0%

Penalty Killing: 7-11 63.6%

Goaltending

TAMPA BAY LIGHTNING

GOALIE	GP	MIN	W-L-OT	SO	GA	SA	SV	GAA	SV%
Lindback	2	119	1-1-0	0	6	54	48	3.02	0.889
Garon	1	64	1-0-0	0	4	25	21	3.74	0.840

NEW JERSEY DEVILS

Player	GP	G	A	P	+/-	PIM	PP	SH	GW	S	S%
Elias	3	2	2	4	-1	0	2	0	0	9	22.2
Greene	3	2	2	4	2	0	2	0	1	4	50.0
Kovalchuk	2	1	2	3	-2	0	0	1	0	10	10.0
Henrique	3	2	0	2	1	2	0	1	0	4	50.0
Carter	3	1	1	2	-3	0	0	1	0	5	20.0
D'Agostini	1	0	2	2	1	2	0	0	0	0	0
Loktionov	2	1	0	1	-1	0	0	0	0	5	20.0
Kostopoulos	1	1	0	1	1	5	0	0	0	2	50.0
Clarkson	3	0	1	1	-1	7	0	0	0	10	0
Zajac	3	0	1	1	-3	0	0	0	0	7	0
Zidlicky	3	0	1	1	-2	0	0	0	0	7	0
Volchenkov	2	0	1	1	-1	0	1	0	0	2	0
Bernier	3	0	0	0	-6	0	0	0	0	5	0
Fayne	3	0	0	0	-3	2	0	0	0	4	0
Gionta	3	0	0	0	-5	2	0	0	0	1	0
Salvador	3	0	0	0	-4	4	0	0	0	0	0
Barch	2	0	0	0	0	7	0	0	0	0	0
Larsson	2	0	0	0	0	2	0	0	0	0	0
Ponikarovsky	2	0	0	0	-1	0	0	0	0	0	0
Butler	1	0	0	0	0	0	0	0	0	1	0
Harrold	1	0	0	0	-3	0	0	0	0	1	0
Janssen	1	0	0	0	0	2	0	0	0	0	0
Josefson	1	0	0	0	-1	0	0	0	0	1	0
Matteau	1	0	0	0	0	0	0	0	0	1	0
Sestito	1	0	0	0	0	0	0	0	0	0	0
Tallinder	1	0	0	0	0	0	0	0	0	0	0

Power Play: 4-11 36.4%

Penalty Killing: 9-9 100.0%

NEW JERSEY DEVILS

GOALIE	GP	MIN	W-L-OT	SO	GA	SA	SV	GAA	SV%
Brodeur	2	125	1-0-1	0	6	44	38	2.88	0.864
Hedberg	1	33	0-1-0	0	3	11	8	5.42	0.727
Kinkaid	1	26	0-0-0	0	1	13	12	2.33	0.923

NEW YORK ISLANDERS

Inaugural Season
Arena
Stanley Cup Titles
Head Coach
Assistant Coach & Senior Advisor to the General Manager
Assistant Coach
Goaltending Coach
Owner & Governor
Senior Vice President & Alternate Governor
Alternate Governor
Alternate Governor
General Manager
Director of Communications

1972-73
Nassau Coliseum (16,294)
4 (1980, 1981, 1982, 1983)
Jack Capuano
Doug Weight
Brent Thompson
Mike Dunham
Charles B. Wang
Michael Picker
Art McCarthy
Roy Reichbach
Garth Snow
Kimber Auerbach

Nassau Coliseum
1255 Hempstead Turnpike
Uniondale, NY 11553
Phone: (516) 501-6700
Fax: (516) 501-6762
www.newyorkislanders.com



Series Information

Last Lightning Win: Mar. 24, 2012 (Islanders 3 @ Lightning 4)
Last Islanders Win: Apr. 6, 2013 (Lightning 2 @ Islanders 4)
Last Tie: Oct. 6, 2000 (Islanders 3 @ Lightning 3)
Last Lightning Overtime Win: Mar. 20, 2007 (Islanders 3 @ Lightning 4)
Last Islanders Overtime Win: Dec. 22, 2010 (Islanders 3 @ Lightning 2)
Last Lightning Shootout Win: Nov. 17, 2006 (Islanders 2 @ Lightning 3)
Last Islanders Shootout Win: None
Last Lightning Shutout: Dec. 5, 2009 (Islanders 0 @ Lightning 4)
Last Islanders Shutout: Mar. 14, 2013 (Islanders 2 @ Lightning 0)
Last Lightning Win at Home: Mar. 24, 2012 (Islanders 3 @ Lightning 4)
Last Islanders Win at Home: Apr. 6, 2013 (Lightning 2 @ Islanders 4)
Last Lightning Win at Long Island: Nov. 17, 2010 (Lightning 4 @ Islanders 2)
Last Islanders Win at Tampa Bay: Mar. 14, 2013 (Islanders 2 @ Lightning 0)
Most Goals by Lightning: 8, Mar. 11, 2008 (Islanders 4 @ Lightning 8)
Most Goals by Islanders: 7, 3x, Last: Nov. 21, 2002 (Islanders 7 @ Lightning 2)
Most Goals by Both Teams: 12, Mar. 11, 2008 (Islanders 4 @ Lightning 8)
Last Lightning Hat Trick: Vincent Lecavalier, Mar. 11, 2008 (Islanders 4 @ Lightning)
Last Islanders Hat Trick: Dave Scatchard, Feb. 11, 2003 (Lightning 2 @ Islanders 6)

2013 - 2014 Schedule

DATE	SITE	TIME
Tuesday, December 17	New York	7:00 PM
Thursday, January 16	Tampa Bay	7:30 PM
Thursday, March 27	Tampa Bay	7:30 PM

All-Time Series

SEASON	OVERALL						HOME						ROAD					
	GP	W	L	T	OTL	PTS	GP	W	L	T	OTL	PTS	GP	W	L	T	OTL	PTS
2012-13	3	0	3	-	0	0	5	10	1	0	1	-	0	0	0	2	2	0
2011-12	4	2	2	-	0	4	10	14	2	2	0	-	0	4	8	4	2	0
2010-11	4	1	1	-	2	4	9	12	2	0	1	-	1	1	4	8	2	1
2009-10	4	3	1	-	0	6	17	9	2	2	0	-	0	4	9	2	2	1
2008-09	4	1	2	-	1	3	6	10	2	1	0	-	1	3	4	4	2	0
2007-08	4	1	2	-	1	3	10	12	2	1	0	-	1	3	10	7	2	0
2006-07	4	4	0	-	0	8	16	9	2	2	0	-	0	4	7	5	2	2
2005-06	4	4	0	-	0	8	13	7	2	2	0	-	0	4	8	4	2	2
2004-05									Did Not Play									
2003-04	4	1	3	0	0	2	6	13	2	1	1	0	0	2	4	5	2	0
2002-03	4	2	2	0	0	4	11	17	2	1	1	0	0	2	6	10	2	1
2001-02	4	0	4	0	0	0	5	15	2	0	2	0	0	0	3	6	2	0
2000-01	4	2	1	1	0	5	17	13	2	1	0	1	0	3	7	6	2	1
1999-00	4	2	1	0	1	5	12	11	2	2	0	0	0	4	8	4	2	0
1998-99	4	2	1	1	-	5	8	6	2	1	1	0	-	2	3	2	2	1
1997-98	5	0	5	0	-	0	2	22	3	0	3	0	-	0	2	14	2	0
1996-97	6	4	1	1	-	9	23	16	3	1	1	1	-	3	8	8	3	3
1995-96	5	4	1	0	-	8	16	12	2	2	0	0	-	4	9	6	3	2
1994-95	4	4	0	0	-	8	18	6	2	2	0	0	-	4	10	4	2	2
1993-94	5	1	4	0	-	2	11	16	3	1	2	0	-	2	6	9	2	0
1992-93	2	1	1	0	-	2	7	11	1	0	1	0	-	0	1	6	1	1
TOTALS	82	39	35	3	5	86	225	241	41	22	14	2	3	49	117	116	41	17



BE THE THUNDER™

2012-13 Season Summary

WON: 0

LOST: 3

OT: 0

at Tampa Bay Lightning

DATE	TEAM	OPPONENT	ATTEND	GOALTENDERS	W GOAL
14 Mar '13	Lightning 0	Islanders 2	19,204	Lindback vs Nabokov	John Tavares

at New York Islanders

DATE	TEAM	OPPONENT	ATTEND	GOALTENDERS	W GOAL
06 Apr '13	Lightning 2	Islanders 4	16,170	Bishop vs Nabokov	Matt Martin
21 Jan '13	Lightning 3	Islanders 4	15,322	Lindback vs Nabokov	David Ullstrom

Goals by Period

	1ST	2ND	3RD	OT	TOTAL
LIGHTNING	0	1	4	0	5
ISLANDERS	1	5	4	0	10

Shots by Period

	1ST	2ND	3RD	OT	TOTAL
LIGHTNING	20	22	23	0	65
ISLANDERS	35	29	37	0	101

Individual Scoring

TAMPA BAY LIGHTNING

Player	GP	G	A	P	+/-	PIM	PP	SH	GW	S	S%
Stamkos	3	1	2	3	0	0	0	0	0	8	12.5
Carle	3	1	1	2	-2	0	0	0	0	3	33.3
St. Louis	3	1	1	2	-1	0	0	0	0	4	25.0
Pouliot	2	1	1	2	1	0	0	0	0	6	16.7
Conacher	2	0	2	2	1	2	0	0	0	1	0
Panik	1	1	0	1	1	0	0	0	0	1	100.0
Crombeen	3	0	1	1	2	5	0	0	0	4	0
Hall	2	0	1	1	1	0	0	0	0	1	0
Lecavalier	2	0	1	1	-4	0	0	0	0	2	0
Aulie	3	0	0	0	0	2	0	0	0	0	0
Brewer	3	0	0	0	-3	4	0	0	0	1	0
Purcell	3	0	0	0	-4	0	0	0	0	5	0
Salo	3	0	0	0	-1	0	0	0	0	4	0
Thompson	3	0	0	0	-2	2	0	0	0	4	0
Gudas	2	0	0	0	-1	2	0	0	0	3	0
Hedman	2	0	0	0	2	0	0	0	0	4	0
Johnson	2	0	0	0	-1	0	0	0	0	0	0
Killorn	2	0	0	0	-3	2	0	0	0	5	0
Labrie	2	0	0	0	0	5	0	0	0	1	0
Malone	2	0	0	0	-2	2	0	0	0	4	0
Pyatt	2	0	0	0	0	0	0	0	0	0	0
Connolly	1	0	0	0	-1	0	0	0	0	4	0
Lee	1	0	0	0	1	4	0	0	0	0	0
Palat	1	0	0	0	0	0	0	0	0	0	0
Taormina	1	0	0	0	0	0	0	0	0	0	0

Power Play: 0-8 0.0%

Penalty Killing: 7-9 77.8%

NEW YORK ISLANDERS

Player	GP	G	A	P	+/-	PIM	PP	SH	GW	S	S%
Tavares	3	1	3	4	3	0	1	0	1	8	12.5
Martin	3	2	0	2	1	7	0	0	1	5	40.0
Grabner	2	2	0	2	3	0	1	0	0	7	28.6
Boyes	3	1	1	2	2	0	0	0	0	10	10.0
MacDonald	3	1	1	2	4	0	0	0	0	2	50.0
Okposo	3	1	1	2	0	0	0	0	0	6	16.7
Bailey	2	1	1	2	2	0	0	0	0	4	25.0
Streit	3	0	2	2	-3	2	0	0	0	7	0
Moulson	2	0	2	2	-1	0	0	0	0	7	0
Ullstrom	2	1	0	1	2	0	0	0	1	7	14.3
Aucoin	3	0	1	1	0	0	1	0	0	7	0
Hamonic	3	0	1	1	4	0	0	0	0	4	0
Nielsen	3	0	1	1	0	4	0	0	0	5	0
Lee	1	0	1	1	-2	0	0	0	0	1	0
Cizikas	3	0	0	0	-1	0	0	0	0	1	0
Hickey	2	0	0	0	2	2	0	0	0	2	0
Martinek	2	0	0	0	-2	0	0	0	0	1	0
McDonald	2	0	0	0	1	2	0	0	0	1	0
Reasoner	2	0	0	0	0	0	0	0	0	2	0
Visnovsky	2	0	0	0	2	0	0	0	0	5	0
Boulton	1	0	0	0	0	0	0	0	0	0	0
Carkner	1	0	0	0	0	2	0	0	0	0	0
Finley	1	0	0	0	0	5	0	0	0	0	0
Joensuu	1	0	0	0	0	2	0	0	0	8	0
Strait	1	0	0	0	-1	0	0	0	0	1	0

Power Play: 2-9 22.2%

Penalty Killing: 8-8 100.0%

Goaltending

TAMPA BAY LIGHTNING

GOALIE	GP	MIN	W-L-OT	SO	GA	SA	SV	GAA	SV%
Lindback	2	119	0-2-0	0	5	72	67	2.52	0.931
Bishop	1	59	0-1-0	0	3	27	24	3.06	0.889

NEW YORK ISLANDERS

GOALIE	GP	MIN	W-L-OT	SO	GA	SA	SV	GAA	SV%
Nabokov	3	180	3-0-0	1	5	65	60	1.67	0.923

NEW YORK RANGERS

Inaugural Season

Arena

Stanley Cup Titles

Head Coach

Assistant Coaches

Associate Coach

President, MSG Sports

President, General Manager, New York Rangers

Assistant GM, Player Personnel; GM, Hartford Wolf Pack; Assistant Coach

Director, Public Relations

Manager, Public Relations

Coordinator, Public Relations

1926-27

Madison Square Garden (18,200)

4 (1928, 1933, 1940, 1994)

Alain Vigneault

Ulf Samuelson, Dan Lescroix

Scott Arniel

Dave Howard

Glen Sather

Jim Schoenfeld

Brendan McIntyre

Maggie Tadros

Dino Ticinelli

2 Penn Plaza

New York, NY 10121

Phone: (212) 465-6486

Fax: (212) 465-6494

www.newyorkrangers.com



Series Information

Last Lightning Win: Mar. 2, 2012 (Rangers 3 @ Lightning 4, OT)

Last New York Win: Feb. 28, 2013 (Lightning 1 @ Rangers 4)

Last Tie: Mar. 15, 2000 (Lightning 4 @ Rangers 4)

Last Lightning Overtime Win: Mar. 2, 2012 (Rangers 3 @ Lightning 4)

Last Rangers Overtime Win: Feb. 9, 2012 (Lightning 3 @ Rangers 4)

Last Lightning Shootout Win: Dec. 8, 2011 (Lightning 3 @ Rangers 2)

Last New York Shootout Win: Nov. 26, 2008 (Lightning 2 vs. Rangers 3)

Last Lightning Shutout: Mar. 15, 2008 (Lightning 3 vs. Rangers 0)

Last New York Shutout: Apr. 2, 2010 (Rangers 5 @ Lightning 0)

Last Lightning Win at Home: Mar. 2, 2012 (Rangers 3 @ Lightning 4, OT)

Last New York Win at Home: Feb. 28, 2013 (Lightning 1 @ Rangers 4)

Last Lightning Win at New York: Dec. 8, 2011 (Lightning 3 @ Rangers 2, SO)

Last New York Win at Tampa Bay: Feb. 2, 2013 (Rangers 3 @ Lightning 2)

Most Goals by Lightning: 6, twice, last: Mar. 22, 1999 (Lightning 6 vs. Rangers 3)

Most Goals by New York: 10, Nov. 10, 1998 (Lightning 2 vs. Rangers 10)

Most Goals by Both Teams: 12, Nov. 10, 1998 (Lightning 2 vs. Rangers 10)

Last Lightning Hat Trick: Dan Boyle, Dec. 23, 2006 (Lightning 4 @ Rangers 3)

Last New York Hat Trick: Chris Drury, Nov. 6, 2008 (Lightning 2 @ Rangers 5)

2013 - 2014 Schedule

DATE	SITE	TIME
Monday, November 25	Tampa Bay	7:30 PM
Sunday, December 29	Tampa Bay	7:00 PM
Tuesday, January 14	New York	7:00 PM

All-Time Series

SEASON	OVERALL								HOME								ROAD							
	GP	W	L	T	OTL	PTS	GF	GA	GP	W	L	T	OTL	PTS	GF	GA	GP	W	L	T	OTL	PTS	GF	GA
2012-13	3	0	3	-	0	0	4	12	1	0	1	-	0	0	2	3	2	0	2	-	0	0	2	9
2011-12	4	2	1	-	1	5	11	13	2	1	1	-	0	2	6	7	2	1	0	-	1	3	5	6
2010-11	4	4	0	-	0	8	13	8	2	2	0	-	0	4	7	4	2	2	0	-	0	4	6	4
2009-10	4	1	3	-	0	2	9	19	2	1	1	-	0	2	5	6	2	0	2	-	0	0	4	13
2008-09	4	0	3	-	1	1	6	12	2	0	1	-	1	1	3	5	2	0	2	-	0	0	3	7
2007-08	4	2	2	-	0	4	10	8	2	1	1	-	0	2	4	2	2	1	1	-	0	2	6	6
2006-07	4	2	2	-	0	4	8	14	2	2	0	-	0	4	7	5	2	0	2	-	0	0	1	9
2005-06	4	2	2	-	0	4	10	12	2	1	1	-	0	2	7	8	2	1	1	-	0	2	3	4
2004-05									Did Not Play															
2003-04	4	3	1	0	0	6	10	7	2	1	1	0	0	2	5	4	2	2	0	0	0	4	5	3
2002-03	4	3	1	0	0	6	15	9	2	2	0	0	0	4	8	3	2	1	1	0	0	2	7	6
2001-02	4	2	2	0	0	4	10	9	2	1	1	0	0	2	9	8	2	1	1	0	0	2	1	1
2000-01	4	1	2	0	1	3	12	17	2	0	1	0	1	1	7	9	2	1	1	0	0	2	5	8
1999-00	4	0	1	2	1	3	13	17	2	0	1	1	0	1	5	8	2	0	0	1	1	2	8	9
1998-99	4	1	3	0	-	2	11	20	2	1	1	0	-	2	8	13	2	0	2	0	-	0	3	7
1997-98	6	3	2	1	-	7	17	14	3	2	0	1	-	5	10	5	3	1	2	0	-	2	7	9
1996-97	5	5	0	0	-	10	22	12	2	2	0	0	-	4	9	4	3	3	0	0	-	6	13	8
1995-96	5	2	2	1	-	5	18	19	3	1	1	1	-	3	11	12	2	1	1	0	-	2	7	7
1994-95	4	0	3	1	-	1	10	15	2	0	2	0	-	0	3	6	2	0	1	1	-	1	7	9
1993-94	5	2	3	0	-	4	19	19	2	1	1	0	-	2	7	6	3	1	2	0	-	2	12	13
1992-93	3	1	2	0	-	2	14	12	1	0	1	0	-	0	4	5	2	1	1	0	-	2	10	7
TOTALS	83	36	38	5	4	81	242	268	40	19	16	3	2	43	126	123	43	17	22	2	2	38	116	145



BE THE THUNDER™

2012-13 Season Summary

WON: 0

LOST: 3

OT: 0

at Tampa Bay Lightning

DATE	TEAM	OPPONENT	ATTEND	GOALTENDERS	W GOAL
02 Feb '13	Lightning 2	Rangers 3	19,204	Garon vs Biron	Carl Hagelin

at New York Rangers

DATE	TEAM	OPPONENT	ATTEND	GOALTENDERS	W GOAL
28 Feb '13	Lightning 1	Rangers 4	17,200	Garon vs Lundqvist	Derek Stepan
10 Feb '13	Lightning 1	Rangers 5	17,200	Garon, Lindback vs Lundqvist	Ryan Callahan

Goals by Period

	1ST	2ND	3RD	OT	TOTAL
LIGHTNING	1	2	1	0	4
RANGERS	4	3	5	0	12

Shots by Period

	1ST	2ND	3RD	OT	TOTAL
LIGHTNING	17	27	33	0	77
RANGERS	46	38	20	0	104

Individual Scoring

TAMPA BAY LIGHTNING

Player	GP	G	A	P	+/-	PIM	PP	SH	GW	S	S%
Stamkos	3	2	1	3	-2	4	1	0	0	12	16.7
St. Louis	3	1	1	2	-2	0	0	0	0	5	20.0
Carle	3	0	2	2	-4	2	0	0	0	2	0
Lecavalier	3	1	0	1	-1	0	0	0	0	6	16.7
Brewer	3	0	1	1	-2	4	0	0	0	4	0
Hedman	3	0	1	1	-3	0	0	0	0	8	0
Killorn	2	0	1	1	-1	4	0	0	0	6	0
Malone	1	0	1	1	-1	0	0	0	0	2	0
Aulie	3	0	0	0	0	0	0	0	0	0	0
Conacher	3	0	0	0	-2	0	0	0	0	6	0
Crombeen	3	0	0	0	0	7	0	0	0	2	0
Lee	3	0	0	0	-4	0	0	0	0	1	0
Pouliot	3	0	0	0	-4	0	0	0	0	3	0
Purcell	3	0	0	0	0	0	0	0	0	7	0
Pyatt	3	0	0	0	-2	0	0	0	0	1	0
Thompson	3	0	0	0	-5	2	0	0	0	5	0
Hall	2	0	0	0	-1	0	0	0	0	0	0
Salo	2	0	0	0	-2	0	0	0	0	2	0
Bergeron	1	0	0	0	-1	0	0	0	0	5	0
Labrie	1	0	0	0	0	0	0	0	0	0	0
Mikkelsen	1	0	0	0	-1	0	0	0	0	0	0
Panik	1	0	0	0	0	0	0	0	0	0	0
Tyrell	1	0	0	0	-1	0	0	0	0	0	0

Power Play: 1-6 16.7%

Penalty Killing: 8-9 88.9%

NEW YORK RANGERS

Player	GP	G	A	P	+/-	PIM	PP	SH	GW	S	S%
Hagelin	3	4	2	6	4	0	0	0	1	15	26.7
Nash	3	3	2	5	5	0	0	0	0	23	13.0
Staal	3	1	2	3	3	0	1	0	0	3	33.3
Girardi	3	0	3	3	4	2	0	0	0	6	0
McDonagh	3	0	3	3	5	0	0	0	0	3	0
Stepan	3	2	0	2	6	0	0	0	1	7	28.6
Callahan	2	1	1	2	2	0	0	0	1	2	50.0
Pyatt	3	0	2	2	3	2	0	0	0	6	0
Richards	3	0	2	2	0	0	0	0	0	9	0
Asham	2	1	0	1	1	0	0	0	0	2	50.0
Miller	2	0	1	1	0	0	0	0	0	6	0
Del Zotto	3	0	0	0	2	0	0	0	0	1	0
Gaborik	3	0	0	0	-1	0	0	0	0	10	0
Halpern	3	0	0	0	1	0	0	0	0	0	0
Stralman	3	0	0	0	2	2	0	0	0	6	0
Bickel	2	0	0	0	0	7	0	0	0	0	0
Boyle	2	0	0	0	0	0	0	0	0	0	0
Gilroy	2	0	0	0	0	0	0	0	0	2	0
Powe	2	0	0	0	2	0	0	0	0	0	0
Eminger	1	0	0	0	0	2	0	0	0	1	0
Ferriero	1	0	0	0	0	0	0	0	0	1	0
Kreider	1	0	0	0	1	2	0	0	0	0	0
Rupp	1	0	0	0	0	0	0	0	0	1	0

Power Play: 1-9 11.1%

Penalty Killing: 5-6 83.3%

Goaltending

TAMPA BAY LIGHTNING

GOALIE	GP	MIN	W-L-OT	SO	GA	SA	SV	GAA	SV%
Garon	3	148	0-3-0	0	10	91	81	4.04	0.890
Lindback	1	30	0-0-0	0	2	13	11	4.00	0.846

NEW YORK RANGERS

GOALIE	GP	MIN	W-L-OT	SO	GA	SA	SV	GAA	SV%
Lundqvist	2	120	2-0-0	0	2	45	43	1.00	0.956
Biron	1	60	1-0-0	0	2	32	30	2.00	0.938

OTTAWA SENATORS

Inaugural Season
Arena
Stanley Cup Titles
Head Coach
Assistant Coaches
Goaltending Coach
Video Coach
Conditioning Coach
Owner, Governor and Chairman
President and Alternate Governor
Executive Vice-President, General Manager and Alternate Governor
Assistant General Manager
Director, Communications

1992-93
Canadien Tire Centre (19,153)
None
Paul MacLean
Dave Cameron, Mark Reads
Rick Wamsley
Tim Pattyson
Chris Schwarz
Eugene Melnyk
Cyril Leeder
Brian Murray
Tim Murray
Brian Morris

1000 Palladium Drive
Ottawa, Ontario K2V 1A5
Phone: (613) 599-0250
Fax: (613) 599-5562
www.ottawasenators.com



Series Information

Last Lightning Win: Apr. 9, 2013 (Ottawa 2 @ Lightning 3)
Last Ottawa Win: Mar. 23, 2013 (Lightning 3 @ Ottawa 5)
Last Tie: Feb. 4, 2002 (Lightning 4 vs. Ottawa 4)
Last Lightning Overtime Win: Mar. 2, 1995 (Lightning 3 @ Ottawa 2)
Last Ottawa Overtime Win: Mar. 19, 2011 (Lightning 2 @ Ottawa 3)
Last Lightning Shootout Win: Apr. 8, 2010 (Ottawa 3 @ Lightning 4)
Last Ottawa Shootout Win: None
Last Lightning Shutout: Jan. 19, 2008 (Lightning 2 @ Ottawa 0)
Last Ottawa Shutout: Feb. 14, 2012 (Ottawa 4, Lightning 0)
Last Lightning Win at Home: Apr. 9, 2013 (Ottawa 2 @ Lightning 3)
Last Ottawa Win at Home: Mar. 23, 2013 (Lightning 3 @ Ottawa 5)
Last Lightning Win at Ottawa: Jan. 8, 2011 (Lightning 2 @ Ottawa 1)
Last Ottawa Win at Tampa Bay: Mar. 6, 2012 (Ottawa 7 @ Lightning 3)
Most Goals by Lightning: 6, four times, last: Jan. 25, 2013 (Lightning 6 vs. Ottawa 4)
Most Goals by Ottawa: 9, Mar. 8, 1999 (Lightning 3 @ Ottawa 9)
Most Goals by Both Teams: 12, two times, last: Jan. 24, 2008 (Lightning 4 vs. Ottawa 8)
Last Lightning Hat Trick: None
Last Ottawa Hat Trick: Milan Michalek, Mar. 6, 2012 (Ottawa 7 @ Lightning 3)

2013 - 2014 Schedule

DATE	SITE	TIME
Thursday, December 5	Tampa Bay	7:30 PM
Thursday, January 23	Tampa Bay	7:30 PM
Thursday, January 30	Ottawa	7:30 PM
Thursday, March 20	Ottawa	7:30 PM
Monday, March 24	Tampa Bay	7:30 PM

All-Time Series

SEASON	OVERALL								HOME								ROAD							
	GP	W	L	T	OTL	PTS	GF	GA	GP	W	L	T	OTL	PTS	GF	GA	GP	W	L	T	OTL	PTS	GF	GA
2012-13	3	2	1	-	0	4	12	11	2	2	0	-	0	4	9	6	1	0	1	-	0	0	3	5
2011-12	4	0	4	-	0	0	6	19	2	0	2	-	0	0	3	11	2	0	2	-	0	0	3	8
2010-11	4	2	1	-	1	5	10	8	2	1	1	-	0	2	6	4	2	1	0	-	1	3	4	4
2009-10	4	2	1	-	1	5	11	15	2	2	0	-	0	4	8	5	2	0	1	-	1	1	3	10
2008-09	4	1	2	-	1	3	4	10	2	1	1	-	0	2	3	5	2	0	1	-	1	1	1	5
2007-08	4	2	1	-	1	5	12	15	2	1	1	-	0	2	7	11	2	1	0	-	1	3	5	4
2006-07	4	2	2	-	0	4	11	15	2	1	1	-	0	2	5	8	2	1	1	-	0	2	6	7
2005-06	4	0	4	-	0	0	6	16	2	0	2	-	0	0	1	8	2	0	2	-	0	0	5	8
2004-05									Did Not Play															
2003-04	4	0	3	0	1	1	9	17	2	0	1	0	1	1	5	9	2	0	2	0	0	0	4	8
2002-03	4	2	2	0	0	4	11	16	2	1	1	0	0	2	9	8	2	1	1	0	0	2	2	8
2001-02	4	0	3	1	0	1	8	14	2	0	1	1	0	1	5	6	2	0	2	0	0	0	3	8
2000-01	4	0	4	0	0	0	5	22	2	0	2	0	0	0	2	11	2	0	2	0	0	0	3	11
1999-00	4	2	2	0	0	4	15	18	2	2	0	0	0	4	11	7	2	0	2	0	0	0	4	11
1998-99	4	0	3	1	-	1	10	22	2	0	1	1	-	1	6	8	2	0	2	0	-	0	4	14
1997-98	4	1	3	0	-	2	8	11	2	0	2	0	-	0	4	8	2	1	1	0	-	2	4	3
1996-97	4	2	2	0	-	4	14	13	2	1	1	0	-	2	7	5	2	1	1	0	-	2	7	8
1995-96	4	2	2	0	-	4	11	13	2	1	1	0	-	2	8	8	2	1	1	0	-	2	3	5
1994-95	4	1	3	0	-	2	8	14	2	0	2	0	-	0	4	6	2	1	1	0	-	2	4	8
1993-94	4	4	0	0	-	8	17	6	2	2	0	0	-	4	8	4	2	2	0	0	-	4	9	2
1992-93	2	2	0	0	-	4	4	2	1	1	0	0	-	2	1	0	1	1	0	0	-	2	3	2
TOTALS	77	27	43	2	5	61	192	277	39	16	20	2	1	35	114	138	38	11	23	0	4	26	81	139



BE THE THUNDER™

2012-13 Season Summary

WON: 2

LOST: 1

OT: 0

at Tampa Bay Lightning

DATE	TEAM	OPPONENT	ATTEND	GOALTENDERS	W GOAL
09 Apr '13	Lightning 3	Senators 2	17,323	Bishop vs Anderson	Steven Stamkos
25 Jan '13	Lightning 6	Senators 4	19,204	Lindback vs Bishop	Ryan Malone

at Ottawa Senators

DATE	TEAM	OPPONENT	ATTEND	GOALTENDERS	W GOAL
23 Mar '13	Lightning 3	Senators 5	20,016	Garon, Desjardins vs Lehner	Daniel Alfredsson

Goals by Period

	1ST	2ND	3RD	OT	TOTAL
LIGHTNING	1	4	7	0	12
SENATORS	5	4	2	0	11

Shots by Period

	1ST	2ND	3RD	OT	TOTAL
LIGHTNING	31	31	25	0	87
SENATORS	35	32	34	0	101

Individual Scoring

TAMPA BAY LIGHTNING

Player	GP	G	A	P	+/-	PIM	PP	SH	GW	S	S%
Stamkos	3	2	2	4	-3	0	1	0	1	7	28.6
St. Louis	3	0	4	4	-3	2	0	0	0	5	0
Hedman	2	1	2	3	1	0	0	0	0	3	33.3
Lecavalier	2	1	2	3	3	0	1	0	0	3	33.3
Salo	3	0	3	3	3	0	0	0	0	6	0
Johnson	2	2	0	2	0	0	0	0	0	4	50.0
Malone	2	2	0	2	2	2	0	0	1	15	40.0
Carle	3	1	1	2	2	0	1	0	0	6	16.7
Purcell	3	1	1	2	-1	2	0	0	0	5	20.0
Conacher	2	0	2	2	-2	0	0	0	0	3	0
Pyatt	2	1	0	1	2	0	0	0	0	6	16.7
Labrie	1	1	0	1	1	2	0	0	0	1	100.0
Brewer	3	0	1	1	0	2	0	0	0	1	0
Crombeen	3	0	1	1	1	29	0	0	0	3	0
Thompson	3	0	1	1	0	0	0	0	0	6	0
Panik	2	0	1	1	1	2	0	0	0	2	0
Bergeron	1	0	1	1	0	0	0	0	0	1	0
Aulie	3	0	0	0	-1	16	0	0	0	4	0
Gudas	2	0	0	0	1	0	0	0	0	3	0
Killorn	2	0	0	0	2	0	0	0	0	6	0
Barberio	1	0	0	0	-1	0	0	0	0	1	0
Connolly	1	0	0	0	-1	0	0	0	0	0	0
Hall	1	0	0	0	0	12	0	0	0	1	0
Lee	1	0	0	0	-2	2	0	0	0	2	0
Palat	1	0	0	0	1	0	0	0	0	2	0
Pouliot	1	0	0	0	-1	0	0	0	0	0	0
Tyrell	1	0	0	0	1	0	0	0	0	1	0

Power Play: 3-15 20.0%

Penalty Killing: 7-10 70.0%

OTTAWA SENATORS

Player	GP	G	A	P	+/-	PIM	PP	SH	GW	S	S%
Turris	3	1	5	6	3	2	0	0	0	9	11.1
Alfredsson	3	3	2	5	-1	0	1	0	1	10	30.0
Gonchar	3	0	3	3	-5	4	0	1	0	4	0
Latendresse	2	2	0	2	0	0	1	0	0	6	33.3
Silfverberg	3	1	1	2	-1	0	0	0	0	7	14.3
Methot	3	0	2	2	2	5	0	0	0	6	0
Wiercioch	2	0	2	2	-1	2	0	0	0	2	0
Condra	3	1	0	1	1	2	0	0	0	5	20.0
Gryba	2	1	0	1	2	2	0	0	0	3	33.3
Karlsson	1	1	0	1	1	2	0	0	0	3	33.3
Spezza	1	1	0	1	-1	0	1	0	0	4	25.0
Greening	3	0	1	1	3	0	0	0	0	7	0
Neil	3	0	1	1	1	25	0	0	0	8	0
Phillips	3	0	1	1	-3	4	0	0	0	1	0
Zibanejad	2	0	1	1	1	0	0	0	0	5	0
Daugavins	1	0	1	1	-3	0	0	0	0	1	0
Michalek	1	0	1	1	1	2	0	0	0	2	0
Regin	3	0	0	0	-1	6	0	0	0	5	0
Smith	3	0	0	0	-4	2	0	0	0	4	0
Benoit	2	0	0	0	1	2	0	0	0	2	0
Kassian	2	0	0	0	-1	5	0	0	0	0	0
Borowiecki	1	0	0	0	1	12	0	0	0	1	0
Conacher	1	0	0	0	0	0	0	0	0	1	0
Dziurzynski	1	0	0	0	0	0	0	0	0	2	0
Lundin	1	0	0	0	0	0	0	0	0	1	0
O'Brien	1	0	0	0	-2	0	0	0	0	2	0

Power Play: 3-10 30.0%

Penalty Killing: 12-15 80.0%

Goaltending

TAMPA BAY LIGHTNING

GOALIE	GP	MIN	W-L-OT	SO	GA	SA	SV	GAA	SV%
Bishop	1	60	1-0-0	0	2	33	31	2.00	0.939
Lindback	1	60	1-0-0	0	4	36	32	4.00	0.889
Desjardins	1	42	0-1-0	0	1	20	19	1.42	0.950
Garon	1	17	0-0-0	0	3	11	8	10.58	0.727

OTTAWA SENATORS

GOALIE	GP	MIN	W-L-OT	SO	GA	SA	SV	GAA	SV%
Lehner	1	60	1-0-0	0	3	32	29	3.00	0.906
Bishop	1	60	0-1-0	0	5	30	25	5.02	0.833
Anderson	1	59	0-1-0	0	3	24	21	3.07	0.875

PHILADELPHIA FLYERS

Inaugural Season
Arena
Stanley Cup Titles
Head Coach
Assistant Coaches
Goaltending Coach
Chairman
President and COO, Comcast-Spectacor
General Manager
Senior Director of Communications
Manager of Public Relations

1967-68
Wells Fargo Center (19,523)
2 (1974, 1975)
Peter Laviolette
Joe Mullen, Kevin McCarthy, Craig Berube
Jeff Reese
Ed Snider
Peter Luukko
Paul Holmgren
Zack Hill
Joe Siville

3601 South Broad Street
Philadelphia, PA 19148
Phone: (215) 465-4500
Fax: (215) 389-9403
www.philadelphiaflyers.com



Series Information

Last Lightning Win: Mar. 18, 2013 (Philadelphia 2 @ Lightning 4)
Last Philadelphia Win: Feb. 5, 2013 (Tampa Bay 1 @ Philadelphia 2)
Last Tie: Mar. 18, 2002 (Lightning 3 @ Philadelphia 3)
Last Lightning Overtime Win: Nov. 9, 2011 (Philadelphia 1 @ Lightning 2)
Last Philadelphia Overtime Win: Dec. 2, 2008 (Lightning 3 @ Philadelphia 4)
Last Lightning Shootout Win: Jan. 30, 2007 (Lightning 4 @ Philadelphia 3)
Last Philadelphia Shootout Win: Feb. 15, 2011 (Philadelphia 4 @ Lightning 3)
Last Lightning Shutout: Feb. 1, 2011 (Philadelphia 0 @ Lightning 4)
Last Philadelphia Shutout: Dec. 1, 2001 (Lightning 0 @ Philadelphia 2)
Last Lightning Win at Home: Mar. 18, 2013 (Philadelphia 2 @ Lightning 4)
Last Philadelphia Win at Home: Feb. 5, 2013 (Lightning 1 @ Philadelphia 2)
Last Lightning Win at Philadelphia: Mar. 26, 2012 (Lightning 5 @ Philadelphia 3)
Last Philadelphia Win at Tampa Bay: Feb. 15, 2011 (Philadelphia 4 @ Lightning 3.50)
Most Goals by Lightning: 8, Nov. 18, 2010 (Lightning 8 @ Philadelphia 7)
Most Goals by Philadelphia: 7, 3x, last: Nov. 18, 2010 (Lightning 8 @ Philadelphia 7)
Most Goals by Both Teams: 15, Nov. 18, 2010 (Lightning 8 @ Philadelphia 7)
Last Lightning Hat Trick: Steven Stamkos, Nov. 18, 2010 (Lightning 8 @ Philadelphia 7)
Last Philadelphia Hat Trick: John LeClair, Dec. 6, 2000 (Lightning 3 @ Philadelphia 6)

2013-2014 Schedule

DATE	SITE	TIME
Wednesday, November 27	Tampa Bay	7:30 PM
Saturday, January 11	Philadelphia	1:00 PM
Thursday, April 10	Tampa Bay	7:30 PM

All-Time Series

SEASON	OVERALL								HOME								ROAD							
	GP	W	L	T	OTL	PTS	GF	GA	GP	W	L	T	OTL	PTS	GF	GA	GP	W	L	T	OTL	PTS	GF	GA
2012-13	3	2	1	-	0	4	10	5	2	2	0	-	0	4	9	3	1	0	1	-	0	0	1	2
2011-12	4	3	1	-	0	6	14	10	2	2	0	-	0	4	7	2	2	1	1	-	0	2	7	8
2010-11	4	3	0	-	1	7	18	12	2	1	0	-	1	3	7	3	2	2	0	-	0	4	11	9
2009-10	4	0	4	-	0	0	7	22	2	0	2	-	0	0	4	12	2	0	2	-	0	0	3	10
2008-09	4	2	1	-	1	5	10	12	2	1	1	-	0	2	5	7	2	1	0	-	1	3	5	5
2007-08	4	2	2	-	0	4	14	12	2	1	1	-	0	2	7	6	2	1	1	-	0	2	7	6
2006-07	4	3	1	-	0	6	15	10	2	1	1	-	0	2	7	5	2	2	0	-	0	4	8	5
2005-06	4	4	0	-	0	8	21	7	2	2	0	-	0	4	11	5	2	2	0	-	0	4	10	2
2004-05									Did Not Play															
2003-04	4	4	0	0	0	8	18	8	2	2	0	0	0	4	11	3	2	2	0	0	0	4	7	5
2002-03	4	1	3	0	0	2	8	10	2	0	2	0	0	0	3	7	2	1	1	0	0	2	5	3
2001-02	4	0	3	1	0	1	6	11	2	0	2	0	0	0	3	6	2	0	1	1	0	1	3	5
2000-01	4	1	2	1	0	3	7	12	2	1	1	0	0	2	4	6	2	0	1	1	0	1	3	6
1999-00	4	1	2	0	1	3	7	12	2	1	0	0	1	3	6	4	2	0	2	0	0	0	1	8
1998-99	4	1	2	1	-	3	10	14	2	1	1	0	-	2	6	6	2	0	1	1	-	1	4	8
1997-98	6	0	5	1	-	1	9	27	3	0	2	1	-	1	6	14	3	0	3	0	-	0	3	13
1996-97	5	2	2	1	-	5	13	10	3	1	2	0	-	2	9	8	2	1	0	1	-	3	4	2
1995-96	5	1	2	2	-	4	9	12	2	1	1	0	-	2	6	5	3	0	1	2	-	2	3	7
1994-95	4	0	4	0	-	0	11	17	2	0	2	0	-	0	5	9	2	0	2	0	-	0	6	8
1993-94	5	1	3	1	-	3	13	17	3	1	2	0	-	2	8	9	2	0	1	1	-	1	5	8
1992-93	2	1	1	0	-	2	6	7	1	1	0	0	-	2	4	1	1	0	1	0	-	0	2	6
TOTALS	82	32	39	8	3	75	226	247	42	19	20	1	2	41	128	121	40	13	19	7	1	34	98	125



BE THE THUNDER™

2012-13 Season Summary

WON: 2

LOST: 1

OT: 0

at Tampa Bay Lightning

DATE	TEAM	OPPONENT	ATTEND	GOALTENDERS	W GOAL
18 Mar '13	Lightning 4	Flyers 2	19,204	Lindback vs Bryzgalov	Teddy Purcell
27 Jan '13	Lightning 5	Flyers 1	19,204	Lindback vs Leighton	Eric Brewer

at Philadelphia Flyers

DATE	TEAM	OPPONENT	ATTEND	GOALTENDERS	W GOAL
05 Feb '13	Lightning 1	Flyers 2	19,616	Lindback vs Bryzgalov	Tom Sestito

Goals by Period

	1ST	2ND	3RD	OT	TOTAL
LIGHTNING	5	0	5	0	10
FLYERS	2	2	1	0	5

Shots by Period

	1ST	2ND	3RD	OT	TOTAL
LIGHTNING	5	0	5	0	10
FLYERS	2	2	1	0	5

Individual Scoring

TAMPA BAY LIGHTNING

Player	GP	G	A	P	+/-	PIM	PP	SH	GW	S	S%
Purcell	3	2	3	5	2	0	1	0	1	4	50.0
St. Louis	3	0	5	5	1	0	0	0	0	7	0
Stamkos	3	2	2	4	1	4	0	0	0	9	22.2
Salo	3	0	3	3	3	4	0	0	0	0	0
Hedman	3	1	1	2	2	0	0	0	0	4	25.0
Pyatt	3	1	1	2	0	0	0	0	0	4	25.0
Brewer	3	1	0	1	3	2	0	0	1	3	33.3
Lecavalier	2	1	0	1	0	12	1	0	0	6	16.7
Pouliot	2	1	0	1	1	4	0	0	0	4	25.0
Palat	1	1	0	1	1	0	0	0	0	1	100.0
Aulie	3	0	1	1	-3	0	0	0	0	4	0
Hall	2	0	1	1	1	0	0	0	0	3	0
Tyrell	2	0	1	1	1	2	0	0	1	2	0
Johnson	1	0	1	1	2	0	0	0	0	0	0
Killorn	1	0	1	1	0	0	0	0	1	1	0
Carle	3	0	0	0	1	0	0	0	0	6	0
Conacher	3	0	0	0	-1	0	0	0	0	7	0
Crombeen	3	0	0	0	2	11	0	0	0	1	0
Malone	3	0	0	0	0	2	0	0	0	4	0
Thompson	3	0	0	0	0	0	0	0	0	3	0
Lee	2	0	0	0	-2	0	0	0	0	1	0
Gudas	1	0	0	0	1	2	0	0	0	1	0
Labrie	1	0	0	0	-1	0	0	0	0	0	0

Power Play: 2-13 15.4%

Penalty Killing: 12-12 100.0%

PHILADELPHIA FLYERS

Player	GP	G	A	P	+/-	PIM	PP	SH	GW	S	S%
Talbot	3	1	2	3	1	7	0	0	0	8	12.5
Sestito	2	2	0	2	2	0	0	0	1	2	100.0
Couturier	3	1	0	1	-2	0	0	0	0	3	33.3
Giroux	3	1	0	1	-2	2	0	0	0	6	16.7
Fedotenko	3	0	1	1	-1	0	0	0	0	1	0
B. Schenn	3	0	1	1	-1	0	0	0	0	3	0
Voracek	3	0	1	1	-1	0	0	0	0	3	0
Meszáros	1	0	1	1	-2	0	0	0	0	2	0
Briere	3	0	0	0	-1	0	0	0	0	7	0
Coburn	3	0	0	0	-2	8	0	0	0	4	0
Gervais	3	0	0	0	-3	2	0	0	0	5	0
Grossmann	3	0	0	0	-3	2	0	0	0	1	0
Read	3	0	0	0	0	0	0	0	0	7	0
L. Schenn	3	0	0	0	1	5	0	0	0	6	0
Timonen	3	0	0	0	2	0	0	0	0	7	0
Foster	2	0	0	0	0	0	0	0	0	0	0
Knuble	2	0	0	0	0	6	0	0	0	2	0
McGinn	2	0	0	0	0	0	0	0	0	7	0
Rinaldo	2	0	0	0	-1	5	0	0	0	1	0
Simmonds	2	0	0	0	-2	14	0	0	0	1	0
Gagne	1	0	0	0	0	0	0	0	0	1	0
Hartnell	1	0	0	0	-1	2	0	0	0	2	0

Power Play: 0-12 0.0%

Penalty Killing: 11-13 84.6%

Goaltending

TAMPA BAY LIGHTNING

GOALIE	GP	MIN	W-L-OT	SO	GA	SA	SV	GAA	SV%
Lindback	3	178	2-1-0	0	5	79	74	1.68	0.937

PHILADELPHIA FLYERS

GOALIE	GP	MIN	W-L-OT	SO	GA	SA	SV	GAA	SV%
Bryzgalov	2	119	1-1-0	0	4	79	74	2.02	0.917
Leighton	1	59	0-1-0	0	5	26	21	5.07	0.806

PITTSBURGH PENGUINS

Inaugural Season
Arena
Stanley Cup Titles
Head Coach
Assistant Coaches
Goaltending Coach
Co-Owner/Chairman
Co-Owner
CEO/President
Executive Vice President and General Manager
Assistant General Manager
Vice President, Communications

1967-68
CONSOL Energy Center (18,087)
3 (1991, 1992, 2009)
Dan Bylsma
Tony Granato, Todd Reirden
Gilles Meloche
Mario Lemieux
Ron Burkle
David Morehouse
Ray Shero
Jason Botterill
Tom McMillan

1001 Fifth Avenue
Pittsburgh, PA 15219
Phone: (412) 642-1300
Fax: (412) 642-1322
www.pittsburghpenguins.com



Series Information

Last Lightning Win: Nov. 17, 2011 (Pittsburgh 1 @ Lightning 4)
Last Pittsburgh Win: Apr. 11, 2013 (Pittsburgh 6 @ Lightning 3)
Last Tie: Oct. 19, 2002 (Lightning 3 @ Pittsburgh 3)
Last Lightning Overtime Win: Nov. 8, 2006 (Lightning 4 @ Pittsburgh 3)
Last Pittsburgh Overtime Win: Feb. 4, 2009 (Lightning 3 @ Pittsburgh 4)
Last Lightning Shootout Win: Jan. 7, 2007 (Lightning 3 @ Pittsburgh 2)
Last Pittsburgh Shootout Win: None
Last Lightning Shutout: Mar. 31, 2010 (Lightning 2 @ Pittsburgh 0)
Last Pittsburgh Shutout: Mar. 4, 2008 (Pittsburgh 2 @ Lightning 0)
Last Lightning Win at Home: Nov. 17, 2011 (Pittsburgh 1 @ Lightning 4)
Last Pittsburgh Win at Home: Mar. 4, 2013 (Lightning 3 @ Pittsburgh 4)
Last Lightning Win at Pittsburgh: Mar. 31, 2010 (Lightning 2 @ Pittsburgh 0)
Last Pittsburgh Win at Tampa Bay: Apr. 11, 2013 (Pittsburgh 6 @ Lightning 3)
Most Goals by Lightning: 9, Nov. 8, 2003 (Pittsburgh 0 @ Lightning 9)
Most Goals by Pittsburgh: 10, Nov. 1, 1995 (Lightning 0 @ Pittsburgh 10)
Most Goals by Both Teams: 11, twice, last: Nov. 6, 1999 (Lightning 7 @ Pittsburgh 4)
Last Lightning Hat Trick: Vincent Lecavalier, Nov. 8, 2003 (Pittsburgh 0 @ Lightning 9)
Last Pittsburgh Hat Trick: Evgeni Malkin, Feb. 25, 2012 (Lightning 1 @ Pittsburgh 8)

2013 - 2014 Schedule

DATE	SITE	TIME
Saturday, October 12	Tampa Bay	7:00 PM
Friday, November 29	Tampa Bay	4:00 PM
Saturday, March 22	Pittsburgh	1:00 PM

All-Time Series

SEASON	OVERALL								HOME								ROAD							
	GP	W	L	T	OTL	PTS	GF	GA	GP	W	L	T	OTL	PTS	GF	GA	GP	W	L	T	OTL	PTS	GF	GA
2012-13	3	0	3	-	0	0	9	15	1	0	1	-	0	0	3	6	2	0	2	-	0	0	6	9
2011-12	4	1	3	-	0	2	10	19	2	1	1	-	0	2	7	7	2	0	2	-	0	0	3	12
2010-11	4	2	2	-	0	4	9	17	2	2	0	-	0	4	7	4	2	0	2	-	0	0	2	13
2009-10	4	2	2	-	0	4	7	7	2	1	1	-	0	2	4	3	2	1	1	-	0	2	3	4
2008-09	4	1	2	-	1	3	8	13	2	0	2	-	0	0	5	9	2	1	0	-	1	3	3	4
2007-08	4	1	3	-	0	2	6	10	2	0	2	-	0	0	1	6	2	1	1	-	0	2	5	4
2006-07	4	4	0	-	0	8	14	8	2	2	0	-	0	4	8	3	2	2	0	-	0	4	6	5
2005-06	4	4	0	-	0	8	13	6	2	2	0	-	0	4	5	1	2	2	0	-	0	4	8	5
2004-05									Did Not Play															
2003-04	4	4	0	0	0	8	23	4	2	2	0	0	0	4	14	1	2	2	0	0	0	4	9	3
2002-03	4	1	2	1	0	3	12	12	2	1	1	0	0	2	6	4	2	0	1	1	0	1	6	8
2001-02	4	2	1	0	1	5	9	11	2	2	0	0	0	4	7	4	2	0	1	0	1	1	2	7
2000-01	4	1	2	1	0	3	10	9	2	1	0	1	0	3	6	2	2	0	2	0	0	0	4	7
1999-00	4	3	1	0	0	6	14	10	2	2	0	0	0	4	4	2	2	1	1	0	0	2	10	8
1998-99	5	1	4	0	-	2	10	15	3	1	2	0	-	2	6	7	2	0	2	0	-	0	4	8
1997-98	4	4	0	3	1	-	1	4	2	0	2	0	-	0	2	8	2	0	1	1	-	1	2	6
1996-97	4	2	1	1	-	5	16	18	2	1	0	1	-	3	9	8	2	1	1	0	-	2	7	10
1995-96	4	1	3	0	-	2	9	18	2	1	1	0	-	2	8	6	2	0	2	0	-	0	1	12
1994-95	3	1	2	0	-	2	10	13	1	0	1	0	-	0	3	5	2	1	1	0	-	2	7	8
1993-94	4	1	3	0	-	2	10	18	2	1	1	0	-	2	6	8	2	0	2	0	-	0	4	10
1992-93	2	0	1	1	-	1	7	8	1	0	1	0	-	0	4	5	1	0	0	1	-	1	3	3
TOTALS	77	32	38	5	2	71	210	245	38	20	16	2	0	42	115	99	39	12	22	3	2	29	95	146



BE THE THUNDER™

2012-13 Season Summary

WON: 0

LOST: 3

OT: 0

at Tampa Bay Lightning

DATE	TEAM	OPPONENT	ATTEND	GOALTENDERS	W GOAL
11 Apr '13	Lightning 3	Penguins 6	19,204	Bishop vs Vokoun	Evgeni Malkin

at Pittsburgh Penguins

DATE	TEAM	OPPONENT	ATTEND	GOALTENDERS	W GOAL
04 Mar '13	Lightning 3	Penguins 4	18,656	Garon, Lindback vs Fleury	James Neal
24 Feb '13	Lightning 3	Penguins 5	18,632	Garon, Lindback vs Fleury	Beau Bennett

Goals by Period

	1ST	2ND	3RD	OT	TOTAL
LIGHTNING	1	5	3	0	9
PENGUINS	6	2	7	0	15

Shots by Period

	1ST	2ND	3RD	OT	TOTAL
LIGHTNING	25	29	23	0	77
PENGUINS	34	30	31	0	96

Individual Scoring

TAMPA BAY LIGHTNING

Player	GP	G	A	P	+/-	PIM	PP	SH	GW	S	S%
Stamkos	3	3	3	6	-1	2	1	0	0	7	42.9
St. Louis	3	0	4	4	-2	4	0	0	0	5	0
Purcell	3	2	1	3	-3	0	2	0	0	5	40.0
Killorn	3	0	2	2	-1	0	0	0	0	5	0
Hedman	2	0	2	2	-2	2	0	0	0	5	0
Brewer	3	1	0	1	-4	4	0	0	0	6	16.7
Conacher	2	1	0	1	-4	0	0	0	0	3	33.3
Pyatt	2	1	0	1	1	0	0	0	0	4	25.0
Connolly	1	1	0	1	-1	0	1	0	0	2	50.0
Carle	3	0	1	1	-2	0	0	0	0	2	0
Lecavalier	3	0	1	1	-4	0	0	0	0	7	0
Salo	3	0	1	1	-2	2	0	0	0	5	0
Thompson	3	0	1	1	0	2	0	0	0	4	0
Panik	2	0	1	1	0	0	0	0	0	2	0
Palat	1	0	1	1	1	0	0	0	0	0	0
Aulie	3	0	0	0	-1	4	0	0	0	1	0
Crambeen	3	0	0	0	-1	7	0	0	0	2	0
Hall	2	0	0	0	0	5	0	0	0	0	0
Labrie	2	0	0	0	-1	7	0	0	0	3	0
Barberio	1	0	0	0	-1	0	0	0	0	0	0
Bergeron	1	0	0	0	0	0	0	0	0	0	0
Gudas	1	0	0	0	-1	16	0	0	0	3	0
Johnson	1	0	0	0	-1	0	0	0	0	1	0
Lee	1	0	0	0	1	0	0	0	0	1	0
Malone	1	0	0	0	0	4	0	0	0	2	0
Pouliot	1	0	0	0	-1	0	0	0	0	2	0

Power Play: 4-7 57.1%

Penalty Killing: 7-11 63.6%

Goaltending

TAMPA BAY LIGHTNING

GOALIE	GP	MIN	W-L-OT	SO	GA	SA	SV	GAA	SV%
Garon	2	61	0-1-0	0	2	24	22	1.96	0.917
Bishop	1	60	0-1-0	0	6	41	35	6.00	0.854
Lindback	2	57	0-1-0	0	5	28	23	5.27	0.821

PITTSBURGH PENGUINS

Player	GP	G	A	P	+/-	PIM	PP	SH	GW	S	S%
Crosby	2	3	2	5	3	0	0	0	0	7	42.9
Letang	3	0	5	5	4	0	0	0	0	8	0
Kunitz	3	2	1	3	4	0	1	0	0	7	28.6
Malkin	2	2	1	3	2	4	0	0	1	13	15.4
Jokinen	1	2	1	3	2	0	0	0	0	3	66.7
Dupuis	3	1	2	3	6	0	1	0	0	5	20.0
Cooke	3	1	1	2	2	0	0	0	0	5	20.0
Neal	2	1	1	2	2	0	0	0	1	5	20.0
Martin	1	1	1	2	1	0	0	0	0	2	50.0
Iginla	1	0	2	2	0	0	0	0	0	0	0
Glass	3	1	0	1	-2	0	1	0	0	5	20.0
Bennett	2	1	0	1	0	2	1	0	1	2	50.0
Kennedy	3	0	1	1	-1	0	0	0	0	9	0
Niskanen	3	0	1	1	2	3	0	0	0	5	0
Sutter	3	0	1	1	1	0	0	0	0	6	0
Morrow	1	0	1	1	2	0	0	0	0	2	0
Murray	1	0	1	1	2	7	0	0	0	1	0
Adams	3	0	0	0	-1	2	0	0	0	4	0
Engelland	3	0	0	0	-1	13	0	0	0	1	0
Orpik	3	0	0	0	3	2	0	0	0	2	0
Despres	2	0	0	0	0	2	0	0	0	0	0
Eaton	2	0	0	0	1	0	0	0	0	1	0
Jeffrey	2	0	0	0	-1	0	0	0	0	2	0
Vitale	2	0	0	0	-2	5	0	0	0	0	0

Power Play: 4-11 36.4%

Penalty Killing: 3-7 42.9%

PITTSBURGH PENGUINS

GOALIE	GP	MIN	W-L-OT	SO	GA	SA	SV	GAA	SV%
Fleury	2	120	2-0-0	0	6	58	52	3.01	0.897
Vokoun	1	60	1-0-0	0	3	19	16	3.01	0.842

TORONTO MAPLE LEAFS

Inaugural Season
Arena
Stanley Cup Titles
Head Coach
Assistant Coaches
Goaltending Coach
Video Coach
Strength and Conditioning Coach
President & CEO, MLSE
Vice President and General Manager
Assistant General Manager
Director of Public Relations

1917-18
Air Canada Centre (18,819)
13 (1918, 1922, 1932, 1942, 1945, 1947-49, 1951, 1962-64, 1967)
Randy Carlyle
Scott Gordon, Greg Cronin, Dave Farrish
Rick St. Croix
Chris Dennis
Anthony Belza
Tim Leiweke
Dave Nonis
Claude Loiselle
Pat Park

40 Bay Street, Suite 400
Toronto, Ontario, Canada M5J 2X2
Phone: (416) 815-5700
Fax: (416) 359-9331
www.mapleleafs.com



Series Information

Last Lightning Win: Apr. 24, 2013 (Toronto 2 @ Lightning 5)
Last Toronto Win: Mar. 20, 2013 (Lightning 2 @ Toronto 4)
Last Tie: Feb. 10, 2004 (Toronto 4 @ Lightning 4)
Last Lightning Overtime Win: Nov. 30, 2010 (Lightning 4 @ Toronto 3)
Last Toronto Overtime Win: Apr. 5, 2012 (Lightning 2 @ Toronto 3)
Last Lightning Shootout Win: Jan. 31, 2006 (Toronto 2 @ Lightning 3)
Last Toronto Shootout Win: Mar. 17, 2009 (Toronto 4 @ Lightning 3)
Last Lightning Shutout: Jan. 25, 2011 (Toronto 0 @ Lightning 2)
Last Toronto Shutout: Dec. 16, 2003 (Lightning 0 @ Toronto 3)
Last Lightning Win at Home: Apr. 24, 2013 (Toronto 2 @ Lightning 5)
Last Toronto Win at Home: Mar. 20, 2013 (Lightning 2 @ Toronto 4)
Last Lightning Win at Toronto: Mar. 14, 2011 (Lightning 6 @ Toronto 2)
Last Toronto Win at Tampa Bay: Mar. 15, 2012 (Toronto 3 @ Lightning 1)
Most Goals by Lightning: 7, twice, Last: Mar. 23, 2004 (Lightning 7 @ Toronto 2)
Most Goals by Toronto: 8, Mar. 12, 1993 (Lightning 2 @ Toronto 8)
Most Goals by Both Teams: 11, Oct. 12, 1996 (Lightning 7 @ Toronto 4)
Last Lightning Hat Trick: Martin St. Louis, Apr. 24, 2013 (Toronto 2 @ Lightning 5)
Last Toronto Hat Trick: Alexander Mogilny, Nov. 5, 2002 (Lightning 3 @ Toronto 4)

2013 - 2014 Schedule

DATE	SITE	TIME
Tuesday, January 28	Toronto	7:00 PM
Thursday, February 6	Tampa Bay	7:30 PM
Wednesday, March 19	Toronto	7:00 PM
Tuesday, April 8	Tampa Bay	7:30 PM

All-Time Series

SEASON	OVERALL								HOME								ROAD							
	GP	W	L	T	OTL	PTS	GF	GA	GP	W	L	T	OTL	PTS	GF	GA	GP	W	L	T	OTL	PTS	GF	GA
2012-13	3	2	1	-	0	4	11	8	2	2	0	-	0	4	9	4	1	0	1	-	0	0	2	4
2011-12	4	0	3	-	1	1	7	20	2	0	2	-	0	0	2	10	2	0	1	-	0	1	5	10
2010-11	4	4	0	-	0	8	16	5	2	2	0	-	0	4	6	0	2	2	0	-	0	4	10	5
2009-10	4	2	1	-	1	5	11	11	2	1	1	-	0	2	6	6	2	1	0	-	1	3	5	5
2008-09	4	3	0	-	1	7	16	10	2	1	0	-	1	3	9	7	2	2	0	-	0	4	7	3
2007-08	4	2	1	-	1	5	9	12	2	2	0	-	0	4	5	3	2	0	1	-	1	1	4	9
2006-07	4	0	4	-	0	0	10	16	2	0	2	-	0	0	4	8	2	0	2	-	0	0	6	8
2005-06	4	2	2	-	0	4	9	13	2	2	0	-	0	4	5	3	2	0	2	-	0	0	4	10
2004-05									Did Not Play															
2003-04	4	2	1	1	0	5	15	12	2	1	0	1	0	3	8	7	2	1	1	0	0	2	7	5
2002-03	4	0	2	0	2	2	9	13	2	0	1	0	1	1	3	5	2	0	1	0	1	1	6	8
2001-02	4	0	4	0	0	0	7	17	2	0	2	0	0	0	3	7	2	0	2	0	0	0	4	10
2000-01	4	2	1	1	0	5	10	8	2	1	1	0	0	2	5	5	2	1	0	1	0	3	5	3
1999-00	3	0	3	0	0	0	7	13	2	0	2	0	0	0	5	9	1	0	1	0	0	0	2	4
1998-99	4	0	4	0	-	0	8	18	2	0	2	0	-	0	3	7	2	0	2	0	-	0	5	11
1997-98	2	0	2	0	-	0	4	10	1	0	1	0	-	0	2	5	1	0	1	0	-	0	2	5
1996-97	2	1	1	0	-	2	8	7	1	0	1	0	-	0	1	3	1	1	0	0	-	2	7	4
1995-96	2	1	1	0	-	2	7	7	1	0	1	0	-	0	4	5	1	1	0	0	-	2	3	2
1994-95	-	-	-	-	-	-	-	-	-	-	-	-	-	-	-	-	-	-	-	-	-	-	-	-
1993-94	3	2	1	0	-	4	3	3	1	0	1	0	-	0	0	2	2	2	0	0	-	4	3	1
1992-93	9	2	7	0	-	4	19	39	4	1	3	0	-	2	8	16	5	1	4	0	-	2	11	23
TOTALS	72	25	39	2	6	58	186	242	36	13	20	1	2	29	88	112	36	12	19	1	4	29	98	130



BE THE THUNDER™

2012-13 Season Summary

WON: 2

LOST: 1

OT: 0

at Tampa Bay Lightning

DATE	TEAM	OPPONENT	ATTEND	GOALTENDERS	W GOAL
24 Apr '13	Lightning 5	Maple Leafs 2	18,826	Bishop vs Reimer	Radko Gudas
19 Feb '13	Lightning 4	Maple Leafs 2	19,204	Lindback vs Rynnas, Scrivens	Alex Killorn

at Toronto Maple Leafs

DATE	TEAM	OPPONENT	ATTEND	GOALTENDERS	W GOAL
20 Mar '13	Lightning 2	Maple Leafs 4	19,433	Garon, Lindback vs Reimer	Tyler Bozak

Goals by Period

	1ST	2ND	3RD	OT	TOTAL
LIGHTNING	1	3	7	0	11
MAPLE LEAFS	3	4	1	0	8

Shots by Period

	1ST	2ND	3RD	OT	TOTAL
LIGHTNING	17	26	30	0	73
MAPLE LEAFS	23	30	26	0	79

Individual Scoring

TAMPA BAY LIGHTNING

Player	GP	G	A	P	+/-	PIM	PP	SH	GW	S	S%
St. Louis	3	3	2	5	3	0	0	0	0	9	33.3
Stamkos	3	2	1	3	4	2	0	0	0	6	33.3
Pouliot	2	0	3	3	1	0	0	0	0	3	0
Gudas	2	2	0	2	3	0	0	0	1	4	50.0
Carle	3	1	1	2	-3	0	1	0	0	3	33.3
Conacher	2	1	1	2	-1	2	0	0	0	3	33.3
Lecavalier	2	1	1	2	0	0	0	0	0	4	25.0
Crambeen	3	0	2	2	2	10	0	0	0	7	0
Thompson	3	0	2	3	0	0	0	0	0	1	0
Killorn	3	1	0	1	-3	2	0	0	1	7	14.3
Aulie	3	0	1	1	3	7	0	0	0	2	0
Hedman	3	0	1	1	0	5	0	0	0	2	0
Purcell	3	0	1	1	-1	6	0	0	0	3	0
Labrie	2	0	1	1	2	0	0	0	0	3	0
Tyrell	2	0	1	1	0	0	0	0	0	3	0
Johnson	1	0	1	1	0	0	0	0	0	1	0
Brewer	3	0	0	0	2	0	0	0	0	2	0
Pyatt	3	0	0	0	-3	2	0	0	0	3	0
Salo	3	0	0	0	0	0	0	0	0	4	0
Panik	2	0	0	0	-2	0	0	0	0	2	0
Bergeron	1	0	0	0	-1	0	0	0	0	0	0
Lee	1	0	0	0	0	0	0	0	0	1	0
Palat	1	0	0	0	0	0	0	0	0	3	0

Power Play: 1-12 8.3%

Penalty Killing: 17-7 100.0%

TORONTO MAPLE LEAFS

Player	GP	G	A	P	+/-	PIM	PP	SH	GW	S	S%
Lupul	2	2	1	3	2	4	0	0	0	5	40.0
Bozak	3	1	2	3	0	0	0	0	1	3	33.3
Kessel	3	1	2	3	-1	0	0	0	0	5	20.0
Kadri	3	0	3	3	3	7	0	0	0	9	0
Kulemin	3	1	1	2	2	0	0	0	0	2	50.0
Gunnarsson	3	0	2	2	0	2	0	0	0	2	0
MacArthur	3	0	2	0	2	0	0	0	0	5	0
Grabovski	3	1	0	1	-3	2	0	0	0	8	12.5
Phaneuf	3	1	0	1	-2	0	0	0	0	6	16.7
Van Riemsdyk	3	1	0	1	-1	2	0	0	0	10	10.0
Franson	3	0	1	1	0	0	0	0	0	8	0
Fraser	3	0	1	1	0	14	0	0	0	5	0
Komarov	3	0	0	0	-2	0	0	0	0	0	0
McClement	3	0	0	0	-2	0	0	0	0	0	0
Frattin	2	0	0	0	-2	0	0	0	0	4	0
Kostka	2	0	0	0	1	0	0	0	0	3	0
Orr	2	0	0	0	0	12	0	0	0	0	0
Brown	1	0	0	0	-1	17	0	0	0	0	0
Colborne	1	0	0	0	-1	0	0	0	0	1	0
Gardiner	1	0	0	0	-1	0	0	0	0	1	0
Holzer	1	0	0	0	-2	0	0	0	0	0	0
Liles	1	0	0	0	-1	0	0	0	0	2	0
McLaren	1	0	0	0	-1	0	0	0	0	0	0
O'Byrne	1	0	0	0	1	0	0	0	0	0	0

Power Play: 0-7 0.0%

Penalty Killing: 11-12 91.7%

Goaltending

TAMPA BAY LIGHTNING

GOALIE	GP	MIN	W-L-OT	SO	GA	SA	SV	GAA	SV%
Lindback	2	81	1-0-0	0	3	33	30	2.23	0.909
Bishop	1	60	1-0-0	0	2	28	26	2.00	0.929
Garon	1	38	0-1-0	0	3	18	15	4.70	0.833

TORONTO MAPLE LEAFS

GOALIE	GP	MIN	W-L-OT	SO	GA	SA	SV	GAA	SV%
Reimer	2	119	1-1-0	0	6	53	47	3.01	0.887
Scrivens	1	47	0-1-0	0	4	13	9	5.11	0.692
Rynnas	1	10	0-0-0	0	0	6	6	0.00	1.000

WASHINGTON CAPITALS

Inaugural Season
Arena
Stanley Cup Titles
Head Coach
Assistant Coach
Video Coach
Director of Goaltending and NHL Goaltender Coach
Associate Goaltending Coach
Strength and Conditioning Coach
Majority Owner, Chairman and Chief Executive Officer
Vice Chairman and Chief Operating Officer, Team President
Vice Chairman
Vice Chairman
Vice President & GM
Assistant General Manager, Director of Legal Affairs
Assistant General Manager, Director of Player Personnel
Director, Media Relations
Manager, Media Relations
Coordinator, Communications

1974-75
Verizon Center (18,277)
None
Adam Dates
Calle Johansson, Tim Hunter, Blaine Forsythe
Brett Leonhardt
Dave Prior
Ollie Kolzig
Mark Nemish
Ted Leonsis
Dick Patrick
Raul Fernandez
Sheila Johnson
George McPhee
Don Fishman
Brian MacLellan
Sergey Kocharov
Ben Guerrero
Megan Eichenberg

Kettler Capitals Iceplex
627 N. Glebe Rd., Suite 850
Arlington, VA 22203
Phone: (202) 266-2200
Fax: (202) 266-2360
www.washingtoncaps.com



Series Information

Last Lightning Win: Jan. 19, 2013 (Washington 3 @ Lightning 6)
Last Washington Win: Apr. 9, 2013 (Lightning 5 @ Washington 6, OT)
Last Tie: Oct. 23, 2001 (Lightning 1 vs. Washington 1)
Last Lightning Overtime Win: Jan. 31, 2012 (Washington 3 @ Lightning 4)
Last Washington Overtime Win: Apr. 9, 2013 (Lightning 5 @ Washington 6, OT)
Last Lightning Shootout Win: Mar. 1, 2007 (Lightning 5 @ Washington 4)
Last Washington Shootout Win: Oct. 10, 2011 (Lightning 5 @ Washington 6)
Last Lightning Shutout: Jan. 12, 2011 (Lightning 3 vs. Washington 0)
Last Washington Shutout: Nov. 26, 2010 (Lightning 0 @ Washington 6)
Last Lightning Win at Home: Apr. 9, 2013 (Washington 3 @ Lightning 6)
Last Washington Win at Home: Apr. 13, 2013 (Lightning 5 @ Washington 6, OT)
Last Lightning Win at Washington: Jan. 4, 2011 (Lightning 1 @ Washington 0, OT)
Last Washington Win at Tampa Bay: Feb. 14, 2013 (Washington 4 @ Lightning 3)
Most Goals by Lightning: 7, Jan. 12, 2010 (Washington 4 @ Lightning 7)
Most Goals by Washington: 10, Feb. 3, 1999 (Lightning 1 @ Washington 10)
Most Goals by Both Teams: 11, 4 times, last: Apr. 13, 2013 (Washington 5 @ Lightning 6, OT)
Last Lightning Hat Trick: None
Last Washington Hat Trick: Troy Brouwer, Jan. 13, 2012 (Lightning 3 @ Washington 4)

2013 - 2014 Schedule

DATE	SITE	TIME
Tuesday, December 10	Washington	7:00 PM
Thursday, January 9	Tampa Bay	7:30 PM
Sunday, April 13	Washington	3:00 PM

All-Time Series

SEASON	OVERALL						HOME						ROAD					
	GP	W	L	T	OTL	PTS	GP	W	L	T	OTL	PTS	GP	W	L	T	OTL	PTS
2012-13	4	1	2	-	1	3	2	1	1	-	0	2	2	0	1	-	1	1
2011-12	6	3	1	-	2	8	3	3	0	-	0	6	3	0	1	-	2	2
2010-11	6	2	3	-	1	5	3	1	1	-	1	3	3	1	2	-	0	2
2009-10	6	2	4	-	0	4	3	1	2	-	0	2	3	1	2	-	0	2
2008-09	6	0	6	0	0	0	3	0	3	0	0	0	3	0	3	0	0	0
2007-08	8	2	5	-	1	5	4	1	2	-	1	3	4	1	3	-	0	2
2006-07	8	6	2	-	0	12	4	3	1	-	0	6	4	3	1	-	0	6
2005-06	8	4	2	-	2	10	4	3	1	-	-	6	4	1	1	-	2	4
2004-05																		
2003-04	6	4	2	0	0	8	3	2	1	0	0	4	3	2	1	0	0	4
2002-03	5	2	3	0	0	4	3	2	1	0	0	4	2	0	2	0	0	2
2001-02	5	0	4	1	0	1	2	0	1	1	0	1	3	0	3	0	0	0
2000-01	5	1	4	0	0	2	3	1	2	0	0	2	2	0	2	0	0	2
1999-00	5	0	5	0	0	0	2	0	2	0	0	0	5	0	3	0	0	0
1998-99	5	2	3	0	-	4	3	1	2	0	-	2	2	1	1	0	-	2
1997-98	5	3	2	0	-	6	2	1	1	0	-	2	3	2	1	0	-	4
1996-97	5	1	4	0	-	2	3	1	2	0	-	2	2	0	2	0	-	0
1995-96	6	2	2	2	-	6	3	1	1	1	-	3	3	1	1	1	-	3
1994-95	4	0	3	1	-	1	2	0	2	0	-	0	2	0	1	1	-	1
1993-94	5	1	3	1	-	3	2	0	2	0	-	0	3	1	1	1	-	3
1992-93	2	0	1	1	-	1	1	0	1	0	-	0	1	0	0	1	-	1
TOTALS	110	36	61	6	7	85	55	22	29	2	2	48	55	14	32	4	5	37



BE THE THUNDER™

2012-13 Season Summary

WON: 1

LOST: 2

OT: 1

at Tampa Bay Lightning

DATE	TEAM	OPPONENT	ATTEND	GOALTENDERS	W GOAL	
14 Feb '13	Lightning 3	Capitals 4	19,204	Garon vs Holtby	Jay Beagle	* - Overtime
19 Jan '13	Lightning 6	Capitals 3	19,204	Lindback vs Holtby	Martin St Louis	** - Shootout

at Washington Capitals

DATE	TEAM	OPPONENT	ATTEND	GOALTENDERS	W GOAL
13 Apr '13*	Lightning 5	Capitals 6	18,506	Garon, Bishop vs Holtby	Mike Green
07 Apr '13	Lightning 2	Capitals 4	18,506	Bishop vs Neuvirth	Joel Ward

Goals by Period

	1ST	2ND	3RD	OT	TOTAL
LIGHTNING	4	4	8	0	16
CAPITALS	5	8	3	1	17

Shots by Period

	1ST	2ND	3RD	OT	TOTAL
LIGHTNING	30	55	47	2	134
CAPITALS	62	42	37	4	145

Individual Scoring

TAMPA BAY LIGHTNING

Player	GP	G	A	P	+/-	PIM	PP	SH	GW	S	S%
St. Louis	4	5	3	8	2	2	0	1	18	27.8	
Purcell	4	2	4	6	1	0	0	0	13	15.4	
Lecavalier	4	2	3	5	0	2	1	0	16	12.5	
Stamkos	4	0	4	4	-3	2	0	0	13	0	
Panik	3	2	1	3	2	0	0	0	5	40.0	
Pyatt	4	0	3	3	2	2	0	0	6	0	
Brewer	4	2	0	2	0	0	1	0	6	33.3	
Conacher	2	1	1	2	-1	0	0	0	4	25.0	
Aulie	4	0	2	2	0	4	0	0	4	0	
Carle	4	0	2	2	2	0	0	0	6	0	
Pouliot	4	0	2	3	4	0	0	0	2	0	
Thompson	4	1	0	1	-1	2	0	0	7	14.3	
Killorn	3	1	0	1	-3	0	0	0	6	16.7	
Salo	4	0	1	1	2	2	0	0	6	0	
Hedman	3	0	1	1	0	2	0	0	4	0	
Gudas	2	0	1	1	-1	0	0	0	3	0	
Crombeen	4	0	0	0	-3	10	0	0	4	0	
Hall	2	0	0	0	0	0	0	0	3	0	
Lee	2	0	0	0	-5	4	0	0	1	0	
Malone	3	0	0	0	-1	2	0	0	3	0	
Bergeron	1	0	0	0	1	0	0	0	2	0	
Connolly	1	0	0	0	0	0	0	0	1	0	
Johnson	1	0	0	0	0	0	0	0	1	0	
Taormina	1	0	0	0	-1	0	0	0	0	0	
Tyrell	1	0	0	0	-2	0	0	0	0	0	

Power Play: 4-13 30.8%

Penalty Killing: 8-12 66.7%

WASHINGTON CAPITALS

Player	GP	G	A	P	+/-	PIM	PP	SH	GW	S	S%
Perreault	4	0	6	6	3	2	0	0	0	2	0
Ward	3	3	2	5	4	0	1	0	1	8	37.5
Ribeiro	4	0	5	5	-1	2	0	0	0	7	0
Ovechkin	4	3	1	4	-2	2	0	0	0	26	11.5
Fehr	3	3	1	4	4	2	0	0	0	4	75.0
Carlson	4	1	2	3	6	2	0	0	0	8	12.5
Chimera	4	1	2	3	1	2	0	0	0	10	10.0
Hillen	3	1	2	3	3	0	0	0	0	3	33.3
Backstrom	4	0	3	3	-2	6	0	0	0	12	0
Brouwer	4	2	0	2	-3	2	2	0	0	13	15.4
Beagle	4	1	1	2	1	2	0	0	1	7	14.3
Oleksy	2	0	2	2	1	2	0	0	0	1	0
Green	4	1	0	1	-4	2	1	0	1	13	7.7
Wolski	2	1	0	1	1	2	0	0	0	3	33.3
Schultz	2	0	1	1	0	0	0	0	0	2	0
Hamrik	1	0	1	1	0	0	0	0	0	0	0
Kundratek	1	0	1	1	0	0	0	0	0	2	0
Poti	1	0	1	1	-2	0	0	0	0	1	0
Alzner	4	0	0	0	-3	0	0	0	0	4	0
Hendricks	4	0	0	0	1	4	0	0	0	7	0
Erskine	3	0	0	0	1	0	0	0	0	4	0
Johansson	3	0	0	0	-3	0	0	0	0	5	0
Volpatti	1	0	0	0	0	0	0	0	0	1	0
Crabb	1	0	0	0	1	0	0	0	0	1	0
Erat	1	0	0	0	-2	0	0	0	0	1	0

Power Play: 4-12 33.3%

Penalty Killing: 9-13 69.2%

Goaltending

TAMPA BAY LIGHTNING

GOALIE	GP	MIN	W-L-OT	SO	GA	SA	SV	GAA	SV%
Garon	2	101	0-1-1	0	7	57	50	4.14	0.877
Bishop	2	79	0-1-0	0	6	57	51	4.55	0.895
Lindback	1	60	1-0-0	0	3	30	27	3.00	0.900

WASHINGTON CAPITALS

GOALIE	GP	MIN	W-L-OT	SO	GA	SA	SV	GAA	SV%
Holtby	3	183	2-1-0	0	14	104	90	4.60	0.865
Neuvirth	1	60	1-0-0	0	2	30	28	2.00	0.933

WINNIPEG JETS

Inaugural Season
Arena
Stanley Cup Titles
Head Coach
Assistant Coaches
Goaltending Coach
Video Coach
President, CEO
Chief Operating Officer
Executive Vice President, General Manager
Senior VP, Director of Hockey Operations/Assistant GM
Senior Director, Corporate Communications

1999-00 (Relocated from Atlanta in 2011)
MTS Centre (15,015)
None
Claude Noel
Charlie Huddy, Pascal Vincent
Wade Flaherty
Tony Borgford
Jim Ludlow
John Olfert
Kevin Cheveldayoff
Craig Heisinger
Scott Brown

345 Graham Avenue
Winnipeg, MB R3C 5S6
Phone: (204) 987-7825
Fax: (204) 926-5555
www.winnipegjets.com



Series Information

Last Lightning Win: Feb. 1, 2013 (Winnipeg 3 @ Lightning 8)
Last Winnipeg/Atlanta Win: Apr. 16, 2013 (Lightning 3 @ Winnipeg 4, SO)
Last Tie: Feb. 14, 2003 (Lightning 2 @ Atlanta 2)
Last Lightning Overtime Win: Apr. 7, 2012 (Lightning 4 @ Winnipeg 3)
Last Winnipeg/Atlanta Overtime Win: Feb. 2, 2012 (Winnipeg 2 @ Lightning 1)
Last Lightning Shootout Win: Jan. 20, 2011 (Lightning 3 @ Atlanta 2)
Last Winnipeg/Atlanta Shootout Win: Apr. 16, 2013 (Lightning 3 @ Winnipeg 4, SO)
Last Lightning Shutout: Oct. 29, 2012 (Winnipeg 0 @ Lightning 1)
Last Winnipeg/Atlanta Shutout: Mar. 31, 2008 (Atlanta 2 @ Lightning 0)
Last Lightning Win at Home: Feb. 1, 2013 (Winnipeg 3 @ Lightning 8)
Last Winnipeg/Atlanta Win at Home: Apr. 16, 2013 (Lightning 3 @ Winnipeg 4, OT)
Last Lightning Win at Winnipeg/Atlanta: Apr. 7, 2012 (Lightning 4 @ Winnipeg 3, OT)
Last Winnipeg/Atlanta Win at Tampa Bay: Mar. 7, 2013 (Winnipeg 2 @ Lightning 1)
Most Goals by Lightning: 8, three, Last: Feb. 1, 2013 (Atlanta 3 @ Lightning 8)
Most Goals by Winnipeg/Atlanta: 6, 8x, Last: Oct. 3, 2009 (Lightning 3 @ Atlanta 6)
Most Goals by Both Teams: 13, Nov. 18, 2002 (Atlanta 5 @ Lightning 8)
Last Lightning Hat Trick: Teddy Purcell, Apr. 7, 2012 (Lightning 4 @ Atlanta 3, OT)
Last Winnipeg/Atlanta Hat Trick: Kovalchuk, Nov. 3, 2007 (Atlanta 6 @ Lightning 4)

2013 - 2014 Schedule

DATE	SITE	TIME
Saturday, December 7	Tampa Bay	7:00 PM
Tuesday, January 7	Winnipeg	8:00 PM

All-Time Series

SEASON	OVERALL								HOME								ROAD							
	GP	W	L	T	OTL	PTS	GF	GA	GP	W	L	T	OTL	PTS	GF	GA	GP	W	L	T	OTL	PTS	GF	GA
2012-13	4	1	2	-	1	3	14	11	2	1	1	-	0	2	9	5	2	0	1	-	1	1	5	7
2011-12	6	3	2	-	1	7	14	16	3	2	0	-	1	5	5	4	3	1	2	-	0	2	9	12
2010-11	6	6	0	-	0	12	25	11	3	3	0	-	0	6	14	5	3	3	0	-	0	6	11	6
2009-10	6	5	1	-	0	10	21	16	3	3	0	-	0	6	12	6	3	2	1	-	0	4	9	10
2008-09	6	2	3	-	1	5	16	20	3	1	1	-	1	3	7	9	3	1	2	-	0	2	9	11
2007-08	8	2	4	-	2	6	22	28	4	2	2	-	0	4	15	12	4	0	2	-	2	2	7	16
2006-07	8	5	2	-	1	11	27	17	4	3	1	-	0	6	16	6	4	2	1	-	1	5	11	11
2005-06	8	5	3	-	0	10	26	24	4	2	2	-	0	4	13	17	4	3	1	-	0	6	13	7
2004-05	Did Not Play																							
2003-04	6	3	3	0	0	6	15	13	3	2	1	0	0	4	9	6	3	1	2	0	0	2	6	7
2002-03	5	2	1	1	1	6	16	16	3	2	0	0	1	5	12	8	2	0	1	1	0	1	4	8
2001-02	5	2	1	2	0	6	18	14	2	2	0	0	0	4	9	4	3	0	1	2	0	2	9	10
2000-01	5	3	2	0	0	6	20	14	3	2	1	0	0	4	13	6	2	1	1	0	0	2	7	8
1999-00	5	1	3	1	0	3	14	20	2	1	0	1	0	3	6	5	3	0	3	0	0	0	8	15
Totals	78	40	27	4	7	91	248	220	39	26	9	1	3	56	140	93	39	14	18	3	4	35	108	128



BE THE THUNDER™

2012-13 Season Summary

WON: 1

LOST: 2

OT: 1

at Tampa Bay Lightning

DATE	TEAM	OPPONENT	ATTEND	GOALTENDERS	W GOAL
07 Mar '13	Lightning 1	Jets 2	19,204	Lindback vs Montoya	Bryan Little
01 Feb '13	Lightning 8	Jets 3	19,204	Lindback vs Montoya, Pavelec	Cory Conacher

* - Overtime ** - Shootout

at Winnipeg Jets

DATE	TEAM	OPPONENT	ATTEND	GOALTENDERS	W GOAL
16 Apr '13 **	Lightning 3	Jets 4	15,004	Bishop vs Pavelec	Mike Santorelli
24 Mar '13	Lightning 2	Jets 3	15,004	Desjardins vs Pavelec	Tobias Enstrom

Goals by Period

	1ST	2ND	3RD	OT	TOTAL
LIGHTNING	4	4	6	0	14
CAPITALS	3	4	4	0	11

Shots by Period

	1ST	2ND	3RD	OT	TOTAL
LIGHTNING	45	24	35	0	106
CAPITALS	41	37	35	0	117

Individual Scoring

TAMPA BAY LIGHTNING

Player	GP	G	A	P	+/-	PIM	PP	SH	GW	S	S%
Stamkos	4	4	2	6	-1	0	2	0	0	15	26.7
Conacher	3	3	1	4	3	0	1	0	1	4	75.0
St. Louis	4	1	3	4	-1	2	0	0	0	5	20.0
Lecavalier	3	1	2	3	1	2	1	0	0	10	10.0
Brewer	4	0	3	3	4	2	0	0	0	1	0
Purcell	4	1	1	2	0	2	0	0	0	8	12.5
Thompson	4	1	1	2	2	9	0	0	0	10	10.0
Malone	3	1	1	2	0	0	0	0	0	3	33.3
Pouliot	2	1	1	2	2	0	0	0	0	4	25.0
Carle	4	0	2	2	2	0	0	0	0	5	0
Labrie	3	1	0	1	2	0	0	0	0	4	25.0
Hedman	4	0	1	1	1	2	0	0	0	9	0
Salo	4	0	1	1	0	2	0	0	0	5	0
Crombeen	3	0	1	1	1	5	0	0	0	4	0
Pyatt	3	0	1	1	2	2	0	0	0	3	0
Gudas	2	0	1	1	1	0	0	0	0	3	0
Aulie	4	0	0	0	0	2	0	0	0	1	0
Killorn	3	0	0	0	-1	0	0	0	0	6	0
Tyrell	3	0	0	0	0	0	0	0	0	3	0
Lee	2	0	0	0	-2	0	0	0	0	0	0
Palat	2	0	0	0	-1	0	0	0	0	1	0
Panik	2	0	0	0	1	0	0	0	0	2	0
Hall	1	0	0	0	0	2	0	0	0	0	0
Johnson	1	0	0	0	0	2	0	0	0	0	0

Power Play: 4-16 25.0%

Penalty Killing: 8-12 66.7%

WINNIPEG JETS

Player	GP	G	A	P	+/-	PIM	PP	SH	GW	S	S%
Ladd	4	3	4	7	2	2	2	0	0	11	27.3
Little	4	2	4	6	2	0	0	0	1	8	25.0
Wheeler	4	1	5	6	-1	2	0	0	0	10	10.0
Enstrom	2	2	2	4	-1	0	0	0	1	2	100.0
Postma	4	1	2	3	1	2	1	0	0	5	20.0
Bogosian	3	0	2	2	-2	3	0	0	0	7	0
Byfuglien	3	1	0	1	2	0	1	0	0	7	14.3
Tangradi	3	1	0	1	1	5	0	0	0	8	12.5
Burmistrov	4	0	0	0	-2	0	0	0	0	4	0
Clitsome	4	0	0	0	-2	0	0	0	0	7	0
Jokinen	4	0	0	0	-3	4	0	0	0	4	0
Kane	4	0	0	0	-2	4	0	0	0	17	0
Antropov	3	0	0	0	0	2	0	0	0	5	0
Hainsey	3	0	0	0	-4	2	0	0	0	3	0
Stuart	3	0	0	0	0	9	0	0	0	2	0
Thorburn	3	0	0	0	0	17	0	0	0	0	0
Wellwood	3	0	0	0	0	0	0	0	0	3	0
Wright	3	0	0	0	-2	0	0	0	0	2	0
Miettinen	2	0	0	0	0	0	0	0	0	2	0
Slater	2	0	0	0	-1	0	0	0	0	2	0
Cormier	1	0	0	0	0	0	0	0	0	0	0
Gagnon	1	0	0	0	0	0	0	0	0	0	0
Meech	1	0	0	0	0	0	0	0	0	0	0
Ponikarovsky	1	0	0	0	-2	2	0	0	0	2	0
Redmond	1	0	0	0	0	2	0	0	0	1	0
Santorelli	1	0	0	0	-1	0	0	0	0	4	0
Scheifele	1	0	0	0	0	0	0	0	0	1	0

Power Play: 4-12 33.3%

Penalty Killing: 12-16 75.0%

Goaltending

TAMPA BAY LIGHTNING

GOALIE	GP	MIN	W-L-OT	SO	GA	SA	SV	GAA	SV%
Lindback	2	118	1-1-0	0	5	57	52	2.54	0.912
Bishop	1	65	0-0-1	0	3	36	33	2.77	0.917
Desjardins	1	59	0-1-0	0	3	24	21	3.05	0.875

WINNIPEG JETS

GOALIE	GP	MIN	W-L-OT	SO	GA	SA	SV	GAA	SV%
Pavelec	3	150	2-1-0	0	10	66	56	4.01	0.848
Montoya	2	95	1-0-0	0	4	40	36	2.52	0.900

2013-2014 MEDIA GUIDE

 BE THE THUNDER



2012-2013 WESTERN CONFERENCE OPPONENTS

ANAHEIM DUCKS

Inaugural Season
Arena
Stanley Cup Titles
Head Coach
Assistant Coaches
Media & Communications Managers
Owners
Chief Executive Officer
Executive Vice President/General Manager

1993-94
Honda Center (17,174)
1 (2007)
Bruce Boudreau
Bob Woods, Brad Lauer, Scott Niedermayer
Alex Gilchrist, Steve Hoem, Lauren O’Gorman
Henry and Susan Samueli
Michael Schulman
Bob Murray

2695 Katella Avenue
Anaheim, CA 92806
Phone: (714) 940-2900
Fax: (714) 940-2953
www.anaheimducks.com



Series Information

Last Lightning Win: Feb. 21, 2012 (Anaheim 2 @ Lightning 3)
Last Anaheim Win: Nov. 3, 2010 (Lightning 3 @ Anaheim 4, OT)
Last Tie: Mar. 3, 1996 (Lightning 2 @ Anaheim 2)
Last Lightning Overtime Win: None
Last Anaheim Overtime Win: Nov. 3, 2010 (Lightning 3 @ Anaheim 4)
Last Lightning Shootout Win: None
Last Anaheim Shootout Win: Jan. 29, 2010 (Anaheim 2 @ Lightning 1)
Last Lightning Shutout: Feb. 25, 2003 (Anaheim 0 @ Lightning 2)
Last Anaheim Shutout: Dec. 29, 2003 (Anaheim 2 @ Lightning 0)
Last Lightning Win at Home: Feb. 21, 2012 (Anaheim 2 @ Lightning 3)
Last Anaheim Win at Home: Nov. 3, 2010 (Lightning 3 @ Anaheim 4, OT)
Last Lightning Win at Anaheim: Jan. 9, 2009 (Lightning 4 @ Anaheim 3)
Last Anaheim Win at Tampa Bay: Jan. 29, 2010 (Anaheim 2 @ Lightning 1, SO)
Most Goals by Lightning: 4, twice, Jan. 9, 2009 (Lightning 4 @ Anaheim 3)
Most Goals by Anaheim: 5, 3 times, Last: Feb. 5, 1999 (Anaheim 5 @ Lightning 3)
Most Goals by Both Teams: 8, twice, Last: Feb. 5, 1999 (Anaheim 5 @ Lightning 3)
Last Lightning Hat Trick: None
Last Anaheim Hat Trick: None

2013 - 2014 Schedule

DATE	SITE	TIME
Thursday, November 14	Tampa Bay	7:30 PM
Friday, November 22	Anaheim	10:00PM

All-Time Series

SEASON	OVERALL								HOME								ROAD									
	GP	W	L	T	OTL	PTS	GF	GA	GP	W	L	T	OTL	PTS	GF	GA	GP	W	L	T	OTL	PTS	GF	GA		
2012-13	-	-	-	-	-	-	-	-	-	-	-	-	-	-	-	-	-	-	-	-	-	-	-	-		
2011-12	1	1	0	-	-	2	3	2	1	1	0	-	0	2	3	2	-	-	-	-	-	-	-	-		
2010-11	1	0	0	-	1	1	2	3	-	-	-	-	-	-	-	-	1	0	0	-	1	1	2	3		
2009-10	2	0	0	-	2	2	4	6	1	0	0	-	1	1	1	2	1	0	0	-	1	1	3	4		
2008-09	1	1	0	-	0	2	4	3	-	-	-	-	-	-	-	-	1	1	0	-	0	2	4	3		
2007-08	-	-	-	-	-	-	-	-	-	-	-	-	-	-	-	-	-	-	-	-	-	-	-	-		
2006-07	1	0	1	-	0	0	3	4	1	0	1	-	0	0	3	4	0	0	0	-	0	0	0	0		
2005-06	1	0	1	-	0	0	2	4	-	-	-	-	-	-	-	-	1	0	1	-	0	0	2	4		
2004-05	-	-	-	-	-	-	-	-	Did Not Play								-	-	-	-	-	-	-	-	-	-
2003-04	1	0	1	0	0	0	0	2	1	0	1	0	0	0	0	2	-	-	-	-	-	-	-	-		
2002-03	1	1	0	0	0	2	2	0	1	1	0	0	0	2	2	0	-	-	-	-	-	-	-	-		
2001-02	2	2	0	0	0	4	6	4	1	1	0	0	0	2	3	2	1	1	0	0	0	2	3	2		
2000-01	1	0	1	0	0	0	1	3	-	-	-	-	-	-	-	-	1	0	1	0	0	0	1	3		
1999-00	2	1	1	0	0	2	6	5	1	0	1	0	0	0	2	3	1	1	0	0	0	2	4	2		
1998-99	2	0	2	0	-	0	6	10	1	0	1	0	-	0	3	5	1	0	1	0	-	0	3	5		
1997-98	2	0	2	0	-	0	3	9	1	0	1	0	-	0	1	4	1	0	1	0	-	0	2	5		
1996-97	2	1	1	0	-	2	4	5	1	1	0	0	-	2	3	2	1	0	1	0	-	0	1	3		
1995-96	2	1	0	1	-	3	4	3	1	1	0	0	-	2	2	1	1	0	0	1	-	1	2	2		
1994-95	-	-	-	-	-	-	-	-	-	-	-	-	-	-	-	-	-	-	-	-	-	-	-	-		
1993-94	2	1	1	0	-	2	5	6	1	0	1	0	-	0	1	4	1	1	0	0	-	2	4	2		
TOTALS	24	9	11	1	3	22	55	69	12	5	6	0	1	11	24	31	12	4	5	1	2	11	31	38		



BE THE THUNDER™

COLUMBUS BLUE JACKETS

Inaugural Season

Arena

Stanley Cup Titles

Head Coach

Associate Coach

Assistant Coach

Media & Communications Managers

Majority Owner, Governor

President, Alternate Governor

President of Hockey Operations, Alternate Governor

2000-01

Nationwide Arena (18,144)

None

Todd Richards

Craig Hartsburg

Dan Hinote

Todd Sharrrock, Rick Bowness

John P. McConnell

Mike Priest

John Davidson

200 W. Nationwide Blvd.

Columbus, OH 43215

Phone: (614) 246-4625

www.bluejackets.nhl.com



Series Information

Last Lightning Win: Jan. 24, 2012 (Columbus 2 @ Lightning 4)

Last Columbus Win: Mar. 30, 2010 (Lightning 2 @ Columbus 3)

Last Tie: Oct. 23, 2002 (Lightning 2 @ Columbus 2)

Last Lightning Overtime Win: Mar. 24, 2009 (Columbus 1 @ Lightning 2)

Last Columbus Overtime Win: None

Last Lightning Shootout Win: Jan. 18, 2011 (Columbus 2 @ Lightning 3)

Last Columbus Shootout Win: None

Last Lightning Shutout: Oct. 23, 2003 (Lightning 1 @ Columbus 0)

Last Columbus Shutout: Jan. 2, 2004 (Columbus 2 @ Lightning 0)

Last Lightning Win at Home: Jan. 24, 2012 (Columbus 2 @ Lightning 4)

Last Columbus Win at Home: Mar. 30, 2010 (Lightning 2 @ Columbus 3)

Last Lightning Win at Columbus: Dec. 17, 2011 (Lightning 3 @ Columbus 2)

Last Columbus Win at Tampa Bay: Jan. 2, 2004 (Columbus 2 @ Lightning 0)

Most Goals by Lightning: 4, Twice, Jan. 24, 2012 (Columbus 2 @ Lightning 4)

Most Goals by Columbus: 5, Mar. 9, 2008 (Lightning 3 @ Columbus 5)

Most Goals by Both Teams: 8, Mar. 9, 2008 (Lightning 3 @ Columbus 5)

Last Lightning Hat Trick: None

Last Columbus Hat Trick: None

2013-2014 Schedule

DATE	SITE	TIME
Tuesday, December 3	Columbus	7:00 PM
Monday, January 13	Columbus	7:00 PM
Friday, April 11	Tampa Bay	7:30 PM

All-Time Series

SEASON	OVERALL									HOME									ROAD									
	GP	W	L	T	OTL	PTS	GF	GA		GP	W	L	T	OTL	PTS	GF	GA		GP	W	L	T	OTL	PTS	GF	GA		
2012-13	-	-	-	-	-	-	-	-		-	-	-	-	-	-	-	-		-	-	-	-	-	-	-	-		
2011-12	2	2	0	-	0	4	7	4		1	1	0	-	0	2	4	2		1	1	0	-	0	2	3	2		
2010-11	1	1	0	-	0	2	2	2		1	1	0	0	-	2	2	2		-	-	-	-	-	-	-	-		
2009-10	1	0	1	-	0	0	2	3		-	-	-	-	-	-	-	-		1	0	1	-	0	0	2	3		
2008-09	1	1	0	-	0	2	2	1		1	1	0	-	0	2	2	1		-	-	-	-	-	-	-	-		
2007-08	1	0	1	-	0	0	3	5		-	-	-	-	-	-	-	-		1	0	1	-	0	0	3	5		
2006-07	-	-	-	-	-	-	-	-		-	-	-	-	-	-	-	-		-	-	-	-	-	-	-	-		
2005-06	1	1	0	-	0	2	4	2		1	1	0	-	0	2	4	2		-	-	-	-	-	-	-	-		
2004-05	Did Not Play																											
2003-04	2	1	1	0	0	2	1	2		1	0	1	0	0	0	0	2		1	1	0	0	0	2	1	0		
2002-03	1	0	0	1	0	1	2	2		-	-	-	-	-	-	-	-		1	0	0	1	0	1	2	2		
2001-02	1	1	0	0	0	2	1	0		1	1	0	0	0	2	1	0		0	0	0	0	0	0	0	0		
2000-01	2	1	1	0	0	2	5	4		1	1	0	0	0	2	4	1		1	0	1	0	0	0	1	3		
TOTALS	13	8	4	1	0	17	29	25		7	6	1	0	0	12	17	10		6	2	3	1	0	5	12	15		

CALGARY FLAMES

Inaugural Season
Arena
Stanley Cup Titles
Head Coach
Associate Coach
Assistant Coach
Media & Communications Managers
Owners

1972-73 (Moved from Atlanta in 1980)
Pengrowth Saddledome (19,289)
1 (1989)
Bob Hartley
Jacques Cloutier
Martin Gellinas
Peter Hanlon, Sean Kelso
N. Murray Edwards, Alvin G. Libin,
Allan P. Markin, Jeff McCaig, Clayton H. Riddell,
Byron J. Seaman, (the late) Daryl K. Seaman
Ken King
Jay Feaster

PO Box 1540, Station M
Calgary, Alberta T2P 3B9
Phone: (403) 777-4636
Fax: (403) 777-2171
www.calgaryflames.com



President and Chief Executive Officer
General Manager

Series Information

Last Lightning Win: Dec. 15, 2011 (Calgary 4 @ Lightning 5, OT)

Last Calgary Win: Dec. 7, 2010 (Lightning 2 @ Calgary 4)

Last Tie: Oct. 7, 1995 (Calgary 3 @ Lightning 3)

Last Lightning Overtime Win: Dec. 15, 2011 (Calgary 4 @ Lightning 5)

Last Calgary Overtime Win: Mar. 10, 2007 (Lightning 3 @ Calgary 2)

Last Lightning Shootout Win: None

Last Calgary Shootout Win: None

Last Lightning Shutout: Feb. 23, 1994 (Lightning 4 @ Calgary 0)

Last Calgary Shutout: Jan. 2, 1996 (Lightning 0 @ Calgary 10)

Last Lightning Win at Home: Dec. 15, 2011 (Calgary 4 @ Lightning 5, OT)

Last Calgary Win at Home: Dec. 7, 2010 (Lightning 2 @ Calgary 4)

Last Lightning Win at Calgary: Mar. 1, 2009 (Lightning 8 @ Calgary 6)

Last Calgary Win at Tampa Bay: Dec. 13, 2007 (Calgary 9 @ Lightning 6)

Most Goals by Lightning: 8, March 1, 2009 (Lightning 8 @ Calgary 6)

Most Goals by Calgary: 10, Jan. 2, 1996 (Lightning 0 @ Calgary 10)

Most Goals by Both Teams: 15, Dec. 13, 2007 (Calgary 9 @ Lightning 6)

Last Lightning Hat Trick: Martin St. Louis, Jan. 24, 2004 (Lightning 6 @ Calgary 2)

Last Calgary Hat Trick: Kristian Huselius/Jarome Iginla, Dec. 13, 2007
(Calgary 9 @ Lightning 6)

2013 - 2014 Schedule

DATE	SITE	TIME
Friday, January 3	Calgary	9:00 PM
Thursday, April 3	Tampa Bay	7:30 PM

All-Time Series

SEASON	OVERALL								HOME								ROAD							
	GP	W	L	T	OTL	PTS	GF	GA	GP	W	L	T	OTL	PTS	GF	GA	GP	W	L	T	OTL	PTS	GF	GA
2012-13	-	-	-	-	-	-	-	-	-	-	-	-	-	-	-	-	-	-	-	-	-	-	-	-
2011-12	1	1	0	-	0	2	5	4	1	1	0	-	0	2	5	4	-	-	-	-	-	-	-	-
2010-11	1	0	1	-	0	0	2	4	-	-	-	-	-	-	-	-	1	0	1	-	0	0	2	4
2009-10	1	1	0	-	0	2	2	1	1	1	0	-	0	2	2	1	-	-	-	-	-	-	-	-
2008-09	1	1	0	-	0	2	8	6	1	0	1	0	-	0	3	4	1	1	0	-	0	2	8	6
2007-08	1	0	1	-	0	0	6	9	1	0	1	-	0	0	6	9	-	-	-	-	-	-	-	-
2006-07	1	1	0	-	0	2	3	2	0	0	0	-	0	0	0	0	1	1	0	-	0	2	3	2
2005-06	-	-	-	-	-	-	-	-	-	-	-	-	-	-	-	-	-	-	-	-	-	-	-	-
2004-05	Did Not Play																							
2003-04	1	1	0	0	0	2	6	2	-	-	-	-	-	-	-	-	1	1	0	0	0	2	6	2
2002-03	1	0	1	0	0	0	1	4	-	-	-	-	-	-	-	-	1	0	1	0	0	0	1	4
2001-02	2	2	0	0	0	4	6	3	1	1	0	0	0	2	3	2	1	1	0	0	0	2	3	1
2000-01	1	0	1	0	0	0	3	4	1	0	1	0	0	0	3	4	-	-	-	-	-	-	-	-
1999-00	2	1	0	0	1	3	4	4	1	1	0	0	0	2	2	1	1	0	0	0	1	1	2	3
1998-99	2	0	2	0	-	0	2	6	1	0	1	0	-	0	1	2	1	0	1	0	-	0	1	4
1997-98	2	1	1	0	-	2	5	5	1	1	0	0	-	2	4	3	1	0	1	0	-	0	1	2
1996-97	2	2	0	0	-	4	6	4	1	1	0	0	-	2	2	1	1	1	0	0	-	2	4	3
1995-96	2	0	1	1	-	1	3	13	1	0	0	1	-	1	3	3	1	0	1	0	-	0	0	10
1994-95	-	-	-	-	-	-	-	-	-	-	-	-	-	-	-	-	-	-	-	-	-	-	-	-
1993-94	2	1	1	0	-	2	7	7	1	0	1	0	-	0	3	7	1	1	0	0	-	2	4	0
1992-93	3	1	2	0	-	2	12	12	2	1	1	0	-	2	10	9	1	0	1	0	-	0	2	3
TOTALS	26	13	11	1	1	28	81	90	13	7	5	1	0	15	44	46	13	6	6	0	1	13	37	44



BE THE THUNDER™

CHICAGO BLACKHAWKS

Inaugural Season
Arena
Stanley Cup Titles
Head Coach
Assistant Coaches
Media & Communications Managers
Chairman
President & Chief Executive Officer
Executive Vice President

1926-27
United Center (19,717)
5 (1934, 1938, 1961, 2010, 2013)
Joel Quenneville
Jamie Kompon, Mike Kitchen
Brandon Faber, Adam Rogowin
W. Rockwell "Rocky" Wirtz
John F. McDonough
Jay Blunk

1901 W. Madison Street
Chicago, IL 60612
Phone: (312) 455-7000
Fax: (312) 455-7041
www.chicagoblackhawks.com



Series Information

Last Lightning Win: Nov. 4, 2011 (Chicago 4 @ Lightning 5, OT)
Last Chicago Win: Dec. 13, 2009 (Lightning 0 @ Chicago 4)
Last Tie: Jan. 18, 2002 (Chicago 2 @ Lightning 2)
Last Lightning Overtime Win: Nov. 4, 2011 (Chicago 4 @ Lightning 5)
Last Chicago Overtime Win: Nov. 9, 2002 (Chicago 3 @ Lightning 2)
Last Lightning Shootout Win: Mar. 9, 2011 (Chicago 3 @ Lightning 4)
Last Chicago Shootout Win: None
Last Lightning Shutout: Apr. 3, 2011 (Lightning 0 @ Chicago 0)
Last Chicago Shutout: Dec. 13, 2009 (Lightning 0 @ Chicago 4)
Last Lightning Win at Home: Nov. 4, 2011 (Chicago 4 @ Lightning 5, OT)
Last Chicago Win at Home: Dec. 13, 2009 (Lightning 0 @ Chicago 4)
Last Lightning Win at Chicago: Apr. 3, 2011 (Lightning 2 @ Chicago 0)
Last Chicago Win at Tampa Bay: Feb. 17, 2009 (Chicago 5 @ Lightning 3)
Most Goals by Lightning: 7, Oct. 7, 1992 (Lightning 7 vs. Chicago 3)
Most Goals by Chicago: 7, twice, Last: Jan. 7, 2001 (Lightning 4 @ Chicago 7)
Most Goals by Both Teams: 12, Dec. 6, 1998 (Lightning 5 @ Chicago 7)
Last Lightning Hat Trick: Steven Stamkos, Nov. 4, 2011 (Chicago 4 @ Lightning 5, OT)
Last Chicago Hat Trick: Tony Amonte, Mar. 12, 2000 (Chicago 4 @ Lightning 1)

2013-2014 Schedule

DATE	SITE	TIME
Saturday, October 5	Chicago	8:00 PM
Thursday, October 24	Tampa Bay	7:30 PM

All-Time Series

SEASON	OVERALL								HOME								ROAD							
	GP	W	L	T	OTL	PTS	GF	GA	GP	W	L	T	OTL	PTS	GF	GA	GP	W	L	T	OTL	PTS	GF	GA
2012-13	-	-	-	-	-	-	-	-	-	-	-	-	-	-	-	-	-	-	-	-	-	-	-	-
2011-12	1	1	0	-	0	2	5	4	1	1	0	-	0	2	5	4	-	-	-	-	-	-	-	-
2010-11	2	2	0	-	0	4	5	3	1	1	0	-	0	2	3	3	1	1	0	-	0	2	2	0
2009-10	1	0	1	-	0	0	0	4	-	-	-	-	-	-	-	-	1	0	1	-	0	0	0	4
2008-09	1	0	1	-	0	0	3	5	1	0	1	-	0	0	3	5	-	-	-	-	-	-	-	-
2007-08	1	0	1	-	0	0	1	5	-	-	-	-	-	-	-	-	1	0	1	-	0	0	1	5
2006-07	-	-	-	-	-	-	-	-	-	-	-	-	-	-	-	-	-	-	-	-	-	-	-	-
2005-06	1	1	0	-	0	2	3	2	1	1	0	-	0	2	3	2	-	-	-	-	-	-	-	-
2004-05	-	-	-	-	-	-	-	-	Did Not Play								-	-	-	-	-	-	-	-
2003-04	1	1	0	0	0	2	5	3	-	-	-	-	-	-	-	-	1	1	0	0	0	2	5	3
2002-03	2	0	1	0	1	1	3	6	1	0	0	0	1	1	2	3	1	0	1	0	0	0	1	3
2001-02	2	0	1	1	0	1	2	4	1	0	0	1	0	1	2	2	1	0	1	0	0	0	0	2
2000-01	1	0	1	0	0	0	4	7	-	-	-	-	-	-	-	-	1	0	1	0	0	0	4	7
1999-00	2	0	2	0	0	0	2	9	1	0	1	0	0	0	1	4	1	0	1	0	0	0	1	5
1998-99	2	0	1	1	-	1	7	9	1	0	0	1	-	1	2	2	1	0	1	0	-	0	5	7
1997-98	2	2	0	0	-	4	5	1	1	1	0	0	-	2	1	0	1	1	0	0	-	2	4	1
1996-97	2	1	0	1	-	3	4	2	1	0	0	1	-	1	2	2	1	1	0	0	-	2	2	0
1995-96	2	2	0	0	-	4	6	1	1	1	0	0	-	2	2	0	1	1	0	0	-	2	4	1
1994-95	-	-	-	-	-	-	-	-	-	-	-	-	-	-	-	-	-	-	-	-	-	-	-	-
1993-94	2	1	1	0	-	2	4	4	1	1	0	0	-	2	4	3	1	0	1	0	-	0	0	1
1992-93	7	1	4	2	-	4	19	27	3	1	2	0	-	2	10	12	4	0	2	2	-	2	9	15
TOTALS	32	12	14	5	1	30	78	96	15	7	4	3	1	18	40	42	17	5	10	2	0	12	38	54

COLORADO AVALANCHE

Inaugural Season
Arena
Stanley Cup Titles
Head Coach
Assistant Coaches
Media & Communications Managers
Owner
President & Governor
Executive Vice President of Hockey Operations

1979-80 (Moved from Quebec in 1995-96)
Pepsi Center (18,007)
2 (1996, 2001)
Patrick Roy
Tim Army, Andre Tourigny
Brendan McNicholas, Ron Knabenbauer
E. Stanley Kroenke
Josh Kroenke
Joe Sakic

1000 Chopper Circle
Denver, CO 80204
Phone: (303) 405-1100
Fax: (303) 893-0614
www.coloradoavalanche.com



Series Information

Last Lightning Win: Dec. 4, 2010 (Colorado 5 @ Lightning 6)

Last Colorado Win: Dec. 23, 2011 (Lightning 1 @ Colorado 2, OT)

Last Tie: Dec. 11, 2000 (Lightning 2 @ Colorado 2)

Last Lightning Overtime Win: Jan. 21, 1997 (Colorado 2 @ Lightning 3)

Last Colorado Overtime Win: Dec. 23, 2011 (Lightning 1 @ Colorado 2)

Last Lightning Shootout Win: None

Last Colorado Shootout Win: Dec. 11, 2009 (Lightning 1 @ Colorado 2)

Last Lightning Shutout: Mar. 1, 2004 (Lightning 3 @ Colorado 0)

Last Colorado Shutout: Nov. 30, 2009 (Colorado 3 @ Lightning 0)

Last Lightning Win at Home: Dec. 4, 2010 (Colorado 5 @ Lightning 6)

Last Colorado Win at Home: Dec. 23, 2011 (Lightning 1 @ Colorado 2, OT)

Last Lightning Win at Colorado: Mar. 1, 2004 (Lightning 3 @ Colorado 0)

Last Colorado Win at Tampa Bay: Nov. 30, 2009 (Colorado 3 @ Lightning 0)

Most Goals by Lightning: 6, Dec. 4, 2010 (Colorado 5 @ Lightning 6)

Most Goals by Colorado: 8, 3x, last: Nov. 13, 1998 (Lightning 1 @ Colorado 8)

Most Goals by Both Teams: 11, Dec. 4, 2010 (Colorado 5 @ Lightning 6)

Last Lightning Hat Trick: None

Last Colorado Hat Trick: Uwe Krupp, Mar. 1, 1995 (Lightning 2 @ Quebec 8)

2013-2014 Schedule

DATE	SITE	TIME
Saturday, January 25	Tampa Bay	7:00 PM
Sunday, March 2	Colorado	8:00 PM

All-Time Series

SEASON	OVERALL								HOME								ROAD							
	GP	W	L	T	OTL	PTS	GF	GA	GP	W	L	T	OTL	PTS	GF	GA	GP	W	L	T	OTL	PTS	GF	GA
2012-13	-	-	-	-	-	-	-	-	-	-	-	-	-	-	-	-	-	-	-	-	-	-	-	-
2011-12	1	0	0	-	1	1	1	2	-	-	-	-	-	-	-	-	1	0	0	-	1	1	1	2
2010-11	1	1	0	-	0	2	6	5	1	1	0	-	0	2	6	5	-	-	-	-	-	-	-	-
2009-10	2	0	1	-	1	1	1	4	1	0	1	-	0	0	0	3	1	0	0	-	1	1	1	1
2008-09	2	0	1	-	1	1	4	5	1	0	0	-	1	1	1	1	1	0	1	-	0	0	3	4
2007-08	1	0	1	-	0	0	0	3	1	0	1	-	0	0	0	3	-	-	-	-	-	-	-	-
2006-07	1	0	1	-	0	0	2	4	-	-	-	-	-	-	-	-	1	0	1	-	0	0	2	4
2005-06	-	-	-	-	-	-	-	-	-	-	-	-	-	-	-	-	-	-	-	-	-	-	-	-
2004-05	Did Not Play																							
2003-04	2	1	0	0	1	3	7	5	1	0	0	0	1	1	4	5	1	1	0	0	0	2	3	0
2002-03	1	1	0	0	0	2	4	3	1	1	0	0	0	2	4	3	-	-	-	-	-	-	-	-
2001-02	1	0	1	0	0	0	1	2	-	-	-	-	-	-	-	-	1	0	1	0	0	0	1	2
2000-01	2	0	1	1	0	1	2	4	1	0	1	0	0	0	0	2	1	0	0	1	0	1	2	2
1999-00	1	0	1	0	0	0	1	4	-	-	-	-	-	-	-	-	1	0	1	0	0	0	1	4
1998-99	2	1	1	0	-	2	3	9	1	1	0	0	-	2	2	1	1	0	1	0	-	0	1	8
1997-98	2	1	0	1	-	3	5	4	1	0	0	1	-	1	3	3	1	1	0	0	-	2	2	1
1996-97	2	1	1	0	-	2	5	6	1	1	0	0	-	2	3	2	1	0	1	0	-	0	2	4
1995-96	2	1	0	1	-	3	8	6	1	1	0	0	-	2	4	2	1	0	0	1	-	1	4	4
1994-95	3	1	2	0	-	2	8	14	1	1	0	0	-	2	5	2	2	0	2	0	-	0	3	12
1993-94	4	3	1	0	-	6	15	14	2	2	0	0	-	4	9	5	2	1	1	0	-	2	6	9
1992-93	3	1	2	0	-	2	8	11	2	1	1	0	-	2	5	7	1	0	1	0	-	0	3	4
TOTALS	33	12	14	3	4	31	81	105	16	9	4	1	2	21	46	44	17	3	10	2	2	10	35	61



BE THE THUNDER™

DALLAS STARS

Inaugural Season
Arena
Stanley Cup Titles
Head Coach
Assistant Coaches
Media & Communications Managers
Owner and Governor
President & CEO

1967-68 (Moved from Minnesota in 1993-94)
Dr. Pepper Arena (18,532)
1 (1999)
Lindy Ruff
Curt Fraser, James Patrick
Jason Rademan, Greg Ramirez
Tom Gaglardi
James R. Lites

2601 Avenue of the Stars
Frisco, TX 75034
Phone: (214) 387-5500
Fax: (214) 387-5564
www.dallasstars.com



Series Information

Last Lightning Win: Jan. 20, 2012 (Lightning 2 @ Dallas 1)

Last Stars Win: Nov. 28, 2009 (Lightning 3 @ Dallas 4, OT)

Last Tie: Oct. 21, 1996 (Lightning 3 @ Dallas 3)

Last Lightning Overtime Win: None

Last Stars Overtime Win: Nov. 28, 2009 (Lightning 3 @ Dallas 4)

Last Lightning Shootout Win: None

Last Stars Shootout Win: None

Last Lightning Shutout: None

Last Stars Shutout: Dec. 10, 1997 (Lightning 0 @ Dallas 3)

Last Lightning Win at Home: Oct. 18, 2010 (Dallas 4 @ Lightning 5)

Last Stars Win at Home: Nov. 28, 2009 (Lightning 3 @ Dallas 4, OT)

Last Lightning Win at Dallas: Jan. 20, 2012 (Lightning 2 @ Dallas 1)

Last Stars Win at Tampa Bay: Feb. 27, 2007 (Dallas 2 @ Lightning 1)

Most Goals by Lightning: 6, Jan. 20, 2006 (Lightning 6 @ Dallas 3)

Most Goals by Stars: 6, 3x, last: Nov. 20, 2000 (Lightning 2 @ Dallas 6)

Most Goals by Both Teams: 10, twice, last: Mar. 31, 1999 (Lightning 4 @ Dallas 6)

Last Lightning Hat Trick: None

Last Stars Hat Trick: None

2013 - 2014 Schedule

DATE	SITE	TIME
Saturday, March 1	Dallas	3:00 PM
Saturday, April 5	Tampa Bay	7:00 PM

All-Time Series

SEASON	OVERALL								HOME								ROAD							
	GP	W	L	T	OTL	PTS	GF	GA	GP	W	L	T	OTL	PTS	GF	GA	GP	W	L	T	OTL	PTS	GF	GA
2012-13	-	-	-	-	-	-	-	-	-	-	-	-	-	-	-	-	-	-	-	-	-	-	-	-
2011-12	1	1	0	-	0	2	2	1	-	-	-	-	-	-	-	-	1	1	0	-	0	2	2	1
2010-11	1	1	0	-	0	2	5	4	1	1	0	0	-	2	5	4	-	-	-	-	-	-	-	-
2009-10	1	0	0	-	1	1	3	4	-	-	-	-	-	-	-	-	1	0	0	-	1	1	3	4
2008-09	1	1	0	-	0	2	4	2	1	1	0	-	0	2	4	2	-	-	-	-	-	-	-	-
2007-08	-	-	-	-	-	-	-	-	-	-	-	-	-	-	-	-	-	-	-	-	-	-	-	-
2006-07	1	0	0	-	1	1	1	2	1	0	0	-	1	1	1	2	0	0	0	-	0	0	0	0
2005-06	1	1	0	-	0	2	6	3	-	-	-	-	-	-	-	-	1	1	0	-	0	2	6	3
2004-05	-	-	-	-	-	-	-	-	Did Not Play								-	-	-	-	-	-	-	-
2003-04	1	0	1	0	0	0	1	2	1	0	1	0	0	0	1	2	-	-	-	-	-	-	-	-
2002-03	1	1	0	0	0	2	4	1	-	0	-	-	-	-	-	-	1	1	0	0	0	2	4	1
2001-02	1	0	1	0	0	0	1	2	1	0	1	0	0	0	1	2	0	0	0	0	0	0	0	0
2000-01	2	0	2	0	0	0	0	4	1	0	1	0	0	0	2	3	1	0	1	0	0	0	2	6
1999-00	2	1	1	0	0	2	4	5	1	0	1	0	0	0	2	4	1	1	0	0	0	2	2	1
1998-99	2	0	2	0	-	0	5	10	1	0	1	0	-	0	1	4	1	0	1	0	-	0	4	6
1997-98	2	0	2	0	-	0	1	8	1	0	1	0	-	0	1	5	1	0	1	0	-	0	0	3
1996-97	2	0	2	0	-	0	1	6	1	0	1	0	-	0	1	2	1	0	1	0	-	0	0	4
1995-96	2	1	0	1	-	3	7	5	1	1	0	0	-	2	4	2	1	0	0	1	-	1	3	3
1994-95	-	-	-	-	-	-	-	-	-	-	-	-	-	-	-	-	-	-	-	-	-	-	-	-
1993-94	2	0	1	1	-	1	5	6	1	0	0	1	-	1	2	2	1	0	1	0	-	0	3	4
1992-93	7	1	5	1	-	3	14	22	4	0	3	1	-	1	5	11	3	1	2	0	-	2	9	11
TOTALS	30	8	17	3	2	21	68	92	16	3	10	2	1	9	30	45	14	5	7	1	1	12	38	47

DETROIT RED WINGS

Inaugural Season
Arena
Stanley Cup Titles 11 (1936, 1937, 1943, 1950, 1952, 1954, 1955, 1997, 1998, 2002, 2008)
Head Coach
Associate Coach
Assistant Coach
Media & Communications Managers
Owner & Governor
Owner & Secretary
VP, Red Wings; President & CEO, Ilitch Holdings
President & CEO

1926-27
Joe Louis Arena (20,066)
Mike Babcock
Tom Renney
Bill Peters
John Hahn, Todd Beam
Mike Ilitch
Marian Ilitch
Christopher Ilitch
Tom Wilson

600 Civic Center Drive
Detroit, MI 48226
Phone: (313) 396-7544
Fax: (313) 567-0296
www.detroitredwings.com



Series Information

Last Lightning Win: Jan. 7, 2003 (Detroit 0 @ Lightning 1)
Last Detroit Win: Nov. 30, 2011 (Lightning 2 @ Detroit 4)
Last Tie: Mar. 8, 2004 (Lightning 1 @ Detroit 1)
Last Lightning Overtime Win: None
Last Detroit Overtime Win: Feb. 26, 2002 (Detroit 4 @ Lightning 3)
Last Lightning Shootout Win: None
Last Detroit Shootout Win: None
Last Lightning Shutout: Jan. 7, 2003 (Detroit 0 @ Lightning 1)
Last Detroit Shutout: Dec. 17, 2009 (Lightning 0 @ Detroit 3)
Last Lightning Win at Home: Jan. 7, 2003 (Detroit 0 @ Lightning 1)
Last Detroit Win at Home: Nov. 30, 2011 (Lightning 2 @ Detroit 4)
Last Lightning Win at Detroit: Jan. 12, 1994 (Lightning 4 @ Detroit 2)
Last Detroit Win at Tampa Bay: Feb. 17, 2011 (Detroit 6 @ Lightning 2)
Most Goals by Lightning: 7, Dec. 5, 1992 (Detroit 9 @ Lightning 7)
Most Goals by Detroit: 10, Nov. 23, 1992 (Lightning 5 @ Detroit 10)
Most Goals by Both Teams: 16, Dec. 5, 1992 (Detroit 9 @ Lightning 7)
Last Lightning Hat Trick: Wendel Clark, Mar. 19, 1999 (Detroit 5 @ Lightning 3)
Last Detroit Hat Trick: None

2013 - 2014 Schedule

DATE	SITE	TIME
Saturday, November 9	Detroit	7:00 PM
Thursday, December 12	Tampa Bay	7:30 PM
Sunday, December 15	Detroit	5:00 PM
Saturday, February 8	Tampa Bay	7:00 PM
Sunday, March 30	Detroit	5:00 PM

All-Time Series

SEASON	OVERALL								HOME								ROAD							
	GP	W	L	T	OTL	PTS	GF	GA	GP	W	L	T	OTL	PTS	GF	GA	GP	W	L	T	OTL	PTS	GF	GA
2012-13	-	-	-	-	-	-	-	-	-	-	-	-	-	-	-	-	-	-	-	-	-	-	-	-
2011-12	1	0	1	-	0	0	2	4	-	-	-	-	-	-	-	-	1	0	1	-	0	0	2	4
2010-11	1	0	1	-	0	0	2	6	1	0	1	-	0	0	2	6	-	-	-	-	-	-	-	-
2009-10	1	0	1	-	0	0	0	3	-	-	-	-	-	-	-	-	1	0	1	-	0	0	0	3
2008-09	1	0	1	-	0	0	3	4	1	0	1	-	0	0	3	4	-	-	-	-	-	-	-	-
2007-08	1	0	1	-	0	0	2	4	-	-	-	-	-	-	-	-	1	0	1	-	0	0	2	4
2006-07	-	-	-	-	-	-	-	-	-	-	-	-	-	-	-	-	-	-	-	-	-	-	-	-
2005-06	1	0	1	-	0	0	3	6	1	0	1	-	0	0	3	6	-	-	-	-	-	-	-	-
2004-05	-	-	-	-	-	-	-	-	Did Not Play								-	-	-	-	-	-	-	-
2003-04	1	0	0	1	0	1	1	1	-	-	-	-	-	-	-	-	1	0	0	1	0	1	1	1
2002-03	2	1	1	0	0	2	3	3	1	1	0	0	0	2	1	0	1	0	1	0	0	0	2	3
2001-02	1	0	0	0	1	1	3	4	1	0	0	0	1	1	3	4	0	0	0	0	0	0	0	0
2000-01	2	1	1	0	0	2	4	5	1	1	0	0	0	2	3	0	1	0	1	0	0	0	1	5
1999-00	2	1	1	0	0	2	4	5	1	1	0	0	0	2	3	2	1	0	1	0	0	0	1	3
1998-99	2	0	2	0	-	0	4	11	1	0	1	0	-	0	3	5	1	0	1	0	-	0	1	6
1997-98	2	0	2	0	-	0	4	8	1	0	1	0	-	0	4	5	1	0	1	0	-	0	0	3
1996-97	2	0	1	1	-	1	5	7	1	0	0	1	-	1	3	3	1	0	1	0	-	0	2	4
1995-96	2	0	2	0	-	0	2	5	1	0	1	0	-	0	2	3	1	0	1	0	-	0	0	2
1994-95	-	-	-	-	-	-	-	-	-	-	-	-	-	-	-	-	-	-	-	-	-	-	-	-
1993-94	3	1	2	0	-	2	8	11	2	0	2	0	-	0	4	9	1	1	0	0	-	2	4	2
1992-93	7	1	6	0	-	2	26	48	4	1	3	0	-	2	17	30	3	0	3	0	-	0	9	18
TOTALS	32	5	24	2	1	13	76	135	17	4	11	1	1	10	51	77	15	1	13	1	0	3	25	58

EDMONTON OILERS

Inaugural Season
Arena
Stanley Cup Titles
Head Coach
Associate Coach
Assistant Coaches
Media & Communications Managers
President & CEO
President, Hockey Operations

1979-80
Rexall Place (16,839)
5 (1984, 1985, 1987, 1988, 1990)
Dallas Eakins
Keith Acton
Steve Smith, Kelly Buchberger
J.J. Hebert, Patrick Garland, Shawn May
Patrick LaForge
Kevin Lowe

Edmonton Oilers Hockey Club
11230-110th Street
Edmonton, AB T5G 3H7
Phone: (780) 414-4000
Fax: (780) 409-5848
www.edmontonoilers.com



Series Information

Last Lightning Win: Mar. 22, 2012 (Edmonton 2 @ Lightning 3, SO)
Last Edmonton Win: Dec. 10, 2010 (Lightning 3 @ Edmonton 4, SO)
Last Tie: Dec. 12, 1996 (Edmonton 2 @ Lightning 2)
Last Lightning Overtime Win: None
Last Edmonton Overtime Win: Mar. 13, 2001 (Edmonton 5 @ Lightning 4)
Last Lightning Shootout Win: Mar. 22, 2012 (Edmonton 2 @ Lightning 3)
Last Edmonton Shootout Win: Dec. 10, 2010 (Lightning 3 @ Edmonton 4)
Last Lightning Shutout: Jan. 3, 1996 (Lightning 5 @ Edmonton 0)
Last Edmonton Shutout: Mar. 11, 1998 (Edmonton 2 @ Lightning 0)
Last Lightning Win at Home: Mar. 22, 2012 (Edmonton 2 @ Lightning 3, SO)
Last Edmonton Win at Home: Dec. 10, 2010 (Lightning 3 @ Edmonton 4, SO)
Last Lightning Win at Edmonton: Mar. 7, 2007 (Lightning 3 @ Edmonton 1)
Last Edmonton Win at Tampa Bay: Dec. 9, 2009 (Edmonton 3 @ Lightning 2)
Most Goals by Lightning: 6, Oct. 20, 1992 (Edmonton 1 @ Lightning 6)
Most Goals by Edmonton: 7, Jan. 28, 2000 (Edmonton 7 @ Lightning 3)
Most Goals by Both Teams: 10, Jan. 28, 2000 (Edmonton 7 @ Lightning 3)
Last Lightning Hat Trick: None
Last Edmonton Hat Trick: None

2013 - 2014 Schedule

DATE	SITE	TIME
Thursday, November 7	Tampa Bay	7:30 PM
Sunday, January 5	Edmonton	8:00 PM

All-Time Series

SEASON	OVERALL								HOME								ROAD							
	GP	W	L	T	OTL	PTS	GF	GA	GP	W	L	T	OTL	PTS	GF	GA	GP	W	L	T	OTL	PTS	GF	GA
2012-13	-	-	-	-	-	-	-	-	-	-	-	-	-	-	-	-	-	-	-	-	-	-	-	-
2011-12	1	1	0	-	0	2	3	2	1	1	0	-	0	2	3	2	-	-	-	-	-	-	-	-
2010-11	1	0	0	-	1	1	3	4	-	-	-	-	-	-	-	-	1	0	0	-	1	1	3	4
2009-10	1	0	1	-	0	0	2	3	1	0	1	-	0	0	2	3	-	-	-	-	-	-	-	-
2008-09	1	0	1	-	0	0	3	5	-	-	-	-	-	-	-	-	1	0	1	-	0	0	3	5
2007-08	1	1	0	-	0	2	4	3	1	1	0	-	0	2	4	3	-	-	-	-	-	-	-	-
2006-07	1	1	0	-	0	2	3	1	-	-	-	-	-	-	-	-	1	1	0	-	0	2	3	1
2005-06	-	-	-	-	-	-	-	-	-	-	-	-	-	-	-	-	-	-	-	-	-	-	-	-
2004-05	Did Not Play																							
2003-04	1	1	0	0	0	2	3	2	-	-	-	-	-	-	-	-	1	1	0	0	0	2	3	2
2002-03	1	1	0	0	0	2	3	2	1	1	0	0	0	2	3	2	-	-	-	-	-	-	-	-
2001-02	2	0	2	0	0	0	3	5	1	0	1	0	0	0	2	3	1	0	1	0	0	0	1	2
2000-01	1	0	0	0	1	1	4	5	1	0	0	0	1	1	4	5	-	-	-	-	-	-	-	-
1999-00	2	0	2	0	0	0	4	12	1	0	1	0	0	0	3	7	1	0	1	0	0	0	1	5
1998-99	2	1	1	0	-	2	3	5	1	0	1	0	-	0	1	4	1	1	0	0	-	2	2	1
1997-98	2	0	2	0	-	0	2	6	1	0	1	0	-	0	0	2	1	0	1	0	-	0	2	4
1996-97	2	0	1	1	-	1	3	5	1	0	0	1	-	1	2	2	1	0	1	0	-	0	1	3
1995-96	2	1	1	0	-	2	8	4	1	0	1	0	-	0	3	4	1	1	0	0	-	2	5	0
1994-95	-	-	-	-	-	-	-	-	-	-	-	-	-	-	-	-	-	-	-	-	-	-	-	-
1993-94	2	0	1	1	-	1	6	7	1	0	0	1	-	1	4	4	1	0	1	0	-	0	2	3
1992-93	4	2	2	0	-	4	13	8	2	2	0	0	-	4	9	2	2	0	2	0	-	0	4	6
TOTALS	27	9	14	2	2	22	70	79	14	5	6	2	1	13	40	43	13	4	8	0	1	9	30	36

LOS ANGELES KINGS

Inaugural Season
Arena
Stanley Cup Titles
Head Coach
Assistant Coaches
Media & Communications Managers
Owners
Governor
President, General Manager, Alternate Governor

1967-68
STAPLES Center (18,118)
1 (2012)
Darryl Sutter
John Stevens, Davis Payne
Jeff Moeller, Mike Kalinowski, Jeremy Zager
Philip F. Anschutz, Edward P. Roski, Jr.
Dan Beckerman
Dean Lombardi

1111 South Figueroa Street
Los Angeles, CA 90015
Phone: (213) 742-7100
Fax: (310) 535-4525
kings.nhl.com



Series Information

Last Lightning Win: Jan. 12, 2009 (Lightning 3 @ Los Angeles 1)
Last Los Angeles Win: Feb. 7, 2012 (Los Angeles 3 @ Lightning 1)
Last Tie: Mar. 20, 2003 (Lightning 2 @ Los Angeles 2)
Last Lightning Overtime Win: None
Last Los Angeles Overtime Win: Nov. 6, 2003 (Los Angeles 1 @ Lightning 0)
Last Lightning Shootout Win: Feb. 6, 2007 (Lightning 3 @ Los Angeles 2)
Last Los Angeles Shootout Win: Nov. 14, 2009 (Los Angeles 2 @ Lightning 1)
Last Lightning Shutout: Oct. 25, 2001 (Los Angeles 0 @ Lightning 3)
Last Los Angeles Shutout: Nov. 4, 2010 (Lightning 0 @ Los Angeles 1)
Last Lightning Win at Home: Mar. 12, 2003 (Los Angeles 2 @ Lightning 4)
Last Los Angeles Win at Home: Nov. 4, 2010 (Lightning 0 @ Los Angeles 1)
Last Lightning Win at Los Angeles: Jan. 12, 2009 (Lightning 3 @ Los Angeles 1)
Last Los Angeles Win at Tampa Bay: Feb. 7, 2012 (Los Angeles 3 @ Lightning 1)
Most Goals by Lightning: 6, Jan. 6, 1993 (Lightning 6 @ Los Angeles 3)
Most Goals by Los Angeles: 5, 3x, last: Oct. 7, 1999 (Los Angeles 5 @ Lightning 2)
Most Goals by Both Teams: 9, twice, last: Dec. 4, 1993 (Lightning 5 @ Los Angeles 4)
Last Lightning Hat Trick: None
Last Los Angeles Hat Trick: Luc Robitaille, Oct. 7, 1999 (Los Angeles 5 @ Lightning 2)

2013-2014 Schedule

DATE	SITE	TIME
Tuesday, October 15	Tampa Bay	7:30 PM
Tuesday, November 19	Los Angeles	10:30 PM

All-Time Series

SEASON	OVERALL								HOME								ROAD							
	GP	W	L	T	OTL	PTS	GF	GA	GP	W	L	T	OTL	PTS	GF	GA	GP	W	L	T	OTL	PTS	GF	GA
2012-13	-	-	-	-	-	-	-	-	-	-	-	-	-	-	-	-	-	-	-	-	-	-	-	-
2011-12	1	0	1	-	0	0	1	3	1	0	1	-	0	0	1	3	-	-	-	-	-	-	-	-
2010-11	1	0	1	-	0	0	0	1	-	-	-	-	-	-	-	-	1	0	1	-	0	0	0	1
2009-10	1	0	0	-	1	1	1	1	1	0	0	-	1	1	1	1	-	-	-	-	-	-	-	-
2008-09	1	1	0	-	0	2	3	1	-	-	-	-	-	-	-	-	1	1	0	-	0	2	3	1
2007-08	-	-	-	-	-	-	-	-	-	-	-	-	-	-	-	-	-	-	-	-	-	-	-	-
2006-07	1	1	0	-	0	2	2	2	1	1	0	-	0	2	2	2	-	-	-	-	-	-	-	-
2005-06	1	1	0	-	0	2	4	1	-	-	-	-	-	-	-	-	1	1	0	-	0	2	4	1
2004-05	-	-	-	-	-	-	-	-	Did Not Play								-	-	-	-	-	-	-	-
2003-04	1	0	0	0	1	1	0	1	1	0	0	0	1	1	0	1	-	-	-	-	-	-	-	-
2002-03	2	1	0	1	0	3	6	4	1	1	0	0	0	2	4	2	1	0	0	1	0	1	2	2
2001-02	2	2	0	0	0	4	4	0	1	1	0	0	0	2	3	0	1	1	0	0	0	2	1	0
2000-01	1	1	0	0	0	2	4	3	-	-	-	-	-	-	-	-	1	1	0	0	0	2	4	3
1999-00	2	0	1	1	0	1	5	8	1	0	1	0	0	0	2	5	1	0	0	1	0	1	3	3
1998-99	2	2	0	0	-	4	6	2	1	1	0	0	-	2	3	2	1	1	0	0	-	2	3	0
1997-98	2	0	2	0	-	0	3	8	1	0	1	0	-	0	1	3	1	0	1	0	-	0	2	5
1996-97	2	2	0	0	-	4	5	1	1	1	0	0	-	2	3	0	1	1	0	0	-	2	2	1
1995-96	2	2	0	0	-	4	7	1	1	1	0	0	-	2	2	0	1	1	0	0	-	2	5	1
1994-95	-	-	-	-	-	-	-	-	-	-	-	-	-	-	-	-	-	-	-	-	-	-	-	-
1993-94	2	1	1	0	-	2	8	8	1	0	1	0	-	0	3	4	1	1	0	0	-	2	5	4
1992-93	3	2	1	0	-	4	11	10	1	0	1	0	-	0	2	5	2	2	0	0	-	4	9	5
TOTALS	27	16	7	2	2	36	70	55	13	6	5	0	2	14	27	28	14	10	2	2	0	22	43	27



BE THE THUNDER™

MINNESOTA WILD

Inaugural Season
Arena
Stanley Cup Titles
Head Coach
Assistant Coaches
Media & Communications Managers
Owner, Governor
General Manager

2000-01
Xcel Energy Center (18,064)
None
Mike Yeo
Darby Hendrickson, Rick Wilson, Darryl Sydor
Aaron Sickman, Ryan Stanzel, Carly Peters
Craig Leipold
Chuck Fletcher

317 Washington Street
St. Paul, MN 55102
Phone: (651) 602-6000
Fax: (651) 293-9574
wild.nhl.com



Series Information

Last Lightning Win: Apr. 2, 2011 (Lightning 3 @ Minnesota 1)
Last Minnesota Win: Nov. 28, 2011 (Lightning 1 @ Minnesota 3)
Last Tie: Mar. 17, 2003 (Minnesota 3 @ Lightning 3)
Last Lightning Overtime Win: None
Last Minnesota Overtime Win: None
Last Lightning Shootout Win: Nov. 12, 2009 (Minnesota 3 @ Lightning 4)
Last Minnesota Shootout Win: Oct. 18, 2008 (Minnesota 1 @ Lightning 0)
Last Lightning Shutout: None
Last Minnesota Shutout: Oct. 18, 2008 (Minnesota 1 @ Lightning 0)
Last Lightning Win at Home: Nov. 12, 2009 (Minnesota 3 @ Lightning 4)
Last Minnesota Win at Home: Nov. 28, 2011 (Lightning 1 @ Minnesota 3)
Last Lightning Win at Minnesota: Apr. 2, 2011 (Lightning 3 @ Minnesota 1)
Last Minnesota Win at Tampa Bay: Nov. 14, 2010 (Minnesota 4 @ Lightning 1)
Most Goals by Lightning: 5, Oct. 18, 2000 (Lightning 5 @ Minnesota 6)
Most Goals by Minnesota: 6, Oct. 18, 2000 (Lightning 5 @ Minnesota 6)
Most Goals by Both Teams: 11, Oct. 18, 2000 (Lightning 5 @ Minnesota 6)
Last Lightning Hat Trick: None
Last Minnesota Hat Trick: None

2013 - 2014 Schedule

DATE	SITE	TIME
Thursday, October 17	Tampa Bay	7:30 PM
Tuesday, February 4	Minnesota	8:00 PM

All-Time Series

SEASON	OVERALL									HOME									ROAD									
	GP	W	L	T	OTL	PTS	GF	GA		GP	W	L	T	OTL	PTS	GF	GA		GP	W	L	T	OTL	PTS	GF	GA		
2012-13	-	-	-	-	-	-	-	-		-	-	-	-	-	-	-	-		-	-	-	-	-	-	-	-		
2011-12	1	0	1	-	0	0	1	3		-	-	-	-	-	-	-	-		1	0	1	-	0	0	1	3		
2010-11	2	1	1	-	0	2	4	5		1	0	1	-	0	0	1	4		1	1	0	-	0	2	3	1		
2009-10	1	1	0	-	0	2	3	3		1	1	0	-	0	2	3	3		-	-	-	-	-	-	-	-		
2008-09	2	0	1	-	1	1	2	4		1	0	0	-	1	1	0	0		1	0	1	-	0	0	2	4		
2007-08	1	0	1	-	0	0	2	3		1	0	1	-	0	0	2	3		-	-	-	-	-	-	-	-		
2006-07	1	1	0	-	0	2	3	2		-	-	-	-	-	-	-	-		1	1	0	-	0	2	3	2		
2005-06	-	-	-	-	-	-	-	-		-	-	-	-	-	-	-	-		-	-	-	-	-	-	-	-		
2004-05	Did Not Play																											
2003-04	1	1	0	0	0	2	3	2		1	1	0	0	0	2	3	2		-	-	-	-	-	-	-	-		
2002-03	2	0	1	1	0	1	6	8		1	0	0	1	0	1	3	3		1	0	1	0	0	0	3	5		
2001-02	1	0	1	0	0	0	0	2		0	0	0	0	0	0	0	0		1	0	1	0	0	0	0	2		
2000-01	2	0	2	0	0	0	7	10		1	0	1	0	0	0	2	4		1	0	1	0	0	0	5	6		
TOTALS	14	4	8	1	1	10	31	42		7	2	3	1	1	6	14	19		7	2	5	0	0	4	17	23		

NASHVILLE PREDATORS

Inaugural Season
Arena
Stanley Cup Titles
Head Coach
Associate Coach
Assistant Coach
Goaltending Coach
Chairman and Alternate Governor
Governor
President of Hockey Operations/General Manager and Alternate Governor
Assistant General Manager
Manager, Hockey Communications
Manager, Corporate Communications

1998-99
Bridgestone Arena (17,113)
None
Barry Trotz
Peter Horachek
Lane Lambert
Mitch Korn
Thomas Cigararr
Joel Dobberpuhl
David Poile
Paul Fenton
Kevin Wilson
Jessica Jones

Bridgestone Arena
501 Broadway
Nashville, TN 37203
Phone: (615) 770-2300
Fax: (615) 770-2309
www.nashvillepredators.com



Series Information

Last Lightning Win: Nov. 21, 2008 (Nashville 1 @ Lightning 4)
Last Nashville Win: Oct. 27, 2011 (Lightning 3 @ Nashville 5)
Last Tie: Dec. 21, 2002 (Nashville 2 @ Lightning 2)
Last Lightning Overtime Win: Feb. 7, 2008 (Lightning 2 @ Nashville 1)
Last Nashville Overtime Win: None
Last Lightning Shootout Win: None
Last Nashville Shootout Win: None
Last Lightning Shutout: Dec. 26, 2001 (Lightning 1 @ Nashville 0)
Last Nashville Shutout: Mar. 24, 1999 (Nashville 3 @ Lightning 0)
Last Lightning Win at Home: Nov. 21, 2008 (Nashville 1 @ Lightning 4)
Last Nashville Win at Home: Oct. 27, 2011 (Lightning 3 @ Nashville 5)
Last Lightning Win at Nashville: Feb. 7, 2008 (Lightning 2 @ Nashville 1)
Last Nashville Win at Tampa Bay: Oct. 24, 2010 (Nashville 4 @ Lightning 3)
Most Goals by Lightning: 5, twice, Last: Feb. 5, 2004 (Lightning 5 @ Nashville 2)
Most Goals by Nashville: 7, Dec. 15, 2009 (Lightning 4 @ Nashville 7)
Most Goals by Both Teams: 11, Dec. 15, 2009 (Lightning 4 @ Nashville 7)
Last Lightning Hat Trick: None
Last Nashville Hat Trick: None

2013 - 2014 Schedule

DATE	SITE	TIME
Thursday, December 19	Tampa Bay	7:30 PM
Thursday, February 27	Nashville	8:00 PM

All-Time Series

SEASON	OVERALL									HOME									ROAD								
	GP	W	L	T	OTL	PTS	GF	GA		GP	W	L	T	OTL	PTS	GF	GA		GP	W	L	T	OTL	PTS	GF	GA	
2012-13	-	-	-	-	-	-	-	-		-	-	-	-	-	-	-	-		-	-	-	-	-	-	-	-	
2011-12	1	0	1	-	0	0	3	5		-	-	-	-	-	-	-	-		1	0	1	-	0	0	3	5	
2010-11	1	0	1	-	0	0	3	4		1	0	1	-	0	0	3	4		-	-	-	-	-	-	-	-	
2009-10	1	0	1	-	0	0	4	7		-	-	-	-	-	-	-	-		1	0	1	-	0	0	4	7	
2008-09	1	1	0	-	0	2	4	1		1	1	0	-	0	2	4	1		-	-	-	-	-	-	-	-	
2007-08	1	1	0	-	0	2	2	1		-	-	-	-	-	-	-	-		1	1	0	-	0	2	2	1	
2006-07	0	-	-	-	-	-	-	-		-	-	-	-	-	-	-	-		-	-	-	-	-	-	-	-	
2005-06	1	1	0	-	0	2	4	3		1	1	0	-	0	2	4	3		-	-	-	-	-	-	-	-	
2004-05	Did Not Play																										
2003-04	1	1	0	0	0	2	5	2		-	-	-	-	-	-	-	-		1	1	0	0	0	2	5	2	
2002-03	2	0	1	1	0	1	4	5		1	0	0	1	0	1	2	2		1	0	1	0	0	0	2	3	
2001-02	2	2	0	0	0	4	6	1		1	1	0	0	0	2	5	1		1	1	0	0	0	2	1	0	
2000-01	1	0	1	0	0	0	2	3		-	-	-	-	-	-	-	-		1	0	1	0	0	0	2	3	
1999-00	2	1	0	1	0	3	7	6		1	0	0	1	0	1	4	4		1	1	0	0	0	2	3	2	
1998-99	2	1	1	0	-	2	3	5		1	0	1	0	-	0	0	3		1	1	0	0	-	2	3	2	
TOTALS	16	8	6	2	0	18	47	43		7	3	2	2	0	8	22	18		9	5	4	0	0	10	25	25	



BE THE THUNDER™

PHOENIX COYOTES

Inaugural Season
Arena
Stanley Cup Titles
Head Coach
Associate Coach
Assistant Coach
Goaltending Coach
Chief Operating Officer & Alternate Governor
Executive VP, General Manager & Alternate Governor
VP of Hockey Operations & Assistant GM
Senior Director of Media Relations

1979-80 (Moved from Winnipeg in 1996-97)
Jobing.com Arena (17,125)
None
Dave Tippett
Jim Playfair
John Anderson
Sean Burke
Mike Nealy
Don Maloney
Brad Treliving
Rich Nairn

6751 N. Sunset Blvd. #200
Glendale, AZ 85305
Phone: (623) 772-3200
Fax: (623) 872-2000
www.PhoenixCoyotes.com



Series Information

Last Lightning Win: Jan 21, 2012 (Lightning 4 @ Phoenix 3)
Last Phoenix Win: Mar. 16, 2010 (Phoenix 2 @ Lightning 1)
Last Tie: None
Last Lightning Overtime Win: None
Last Phoenix Overtime Win: None
Last Lightning Shootout Win: None
Last Phoenix Shootout Win: None
Last Lightning Shutout: Oct. 30, 2010 (Lightning 3 @ Phoenix 0)
Last Phoenix Shutout: Mar. 6, 1997 (Phoenix 5 @ Lightning 0)
Last Lightning Win at Home: Feb. 23, 2011 (Phoenix 3 @ Lightning 8)
Last Phoenix Win at Home: Jan. 8, 2009 (Lightning 2 @ Phoenix 3)
Last Lightning Win at Phoenix: Jan 21, 2012 (Lightning 4 @ Phoenix 3)
Last Phoenix Win at Tampa Bay: Mar. 16, 2010 (Phoenix 2 @ Lightning 1)
Most Goals by Lightning: 8, Feb. 23, 2011 (Phoenix 3 @ Lightning 8)
Most Goals by Phoenix: 6, Nov. 17, 1992 (Winnipeg 6 @ Lightning 5)
Most Goals by Both Teams: 11, Twice, Last: Feb. 23, 2011 (Phoenix 3 @ Lightning 8)
Last Lightning Hat Trick: Teddy Purcell, Feb. 23, 2011 (Phoenix 3 @ Lightning 8)
Last Phoenix Hat Trick: Teemu Selanne, Mar. 9, 1993 (Winnipeg 4 @ Lightning 2)

2013 - 2014 Schedule

DATE	SITE	TIME
Saturday, November 16	Phoenix	8:00 PM
Monday, March 10	Tampa Bay	7:30 PM

All-Time Series

SEASON	OVERALL								HOME								ROAD							
	GP	W	L	T	OTL	PTS	GF	GA	GP	W	L	T	OTL	PTS	GF	GA	GP	W	L	T	OTL	PTS	GF	GA
2012-13	-	-	-	-	-	-	-	-	-	-	-	-	-	-	-	-	-	-	-	-	-	-	-	-
2011-12	1	1	0	-	0	2	4	3	-	-	-	-	-	-	-	-	1	1	0	-	0	2	4	3
2010-11	2	2	0	-	0	4	11	3	1	0	0	-	0	2	8	3	1	1	0	-	0	2	3	0
2009-10	2	1	1	-	0	2	5	3	1	0	1	-	0	0	1	2	1	1	0	-	0	2	4	1
2008-09	1	0	1	-	0	0	2	3	-	-	-	-	-	-	-	-	1	0	1	-	0	0	2	3
2007-08	-	-	-	-	-	-	-	-	-	-	-	-	-	-	-	-	-	-	-	-	-	-	-	-
2006-07	1	1	0	-	0	2	5	3	1	1	0	-	0	2	5	3	-	-	-	-	-	-	-	-
2005-06	1	1	0	-	0	2	3	1	-	-	-	-	-	-	-	-	1	1	0	-	0	2	3	1
2004-05	-	-	-	-	-	-	-	-	Did Not Play								-	-	-	-	-	-	-	-
2003-04	1	1	0	0	0	2	5	1	1	1	0	0	0	2	5	1	-	-	-	-	-	-	-	-
2002-03	2	2	0	0	0	4	8	2	1	1	0	0	0	2	4	2	1	1	0	0	0	2	4	0
2001-02	1	1	0	0	0	2	3	0	-	-	-	-	-	-	-	-	1	1	0	0	0	2	3	0
2000-01	2	0	2	0	0	0	4	8	1	0	1	0	0	0	2	5	1	0	1	0	0	0	2	3
1999-00	1	0	1	0	0	0	1	3	-	-	-	-	-	-	-	-	1	0	1	0	0	0	1	3
1998-99	2	1	1	0	-	2	5	6	1	1	0	0	-	2	4	2	1	0	1	0	-	0	1	4
1997-98	2	1	1	0	-	2	4	6	1	1	0	0	-	2	2	1	1	0	1	0	-	0	2	5
1996-97	2	1	1	0	-	2	2	5	1	0	1	0	-	0	0	5	1	1	0	0	-	2	2	0
1995-96	2	1	1	0	-	2	8	8	1	1	0	0	-	2	6	3	1	0	1	0	-	0	2	5
1994-95	-	-	-	-	-	-	-	-	-	-	-	-	-	-	-	-	-	-	-	-	-	-	-	-
1993-94	2	1	1	0	-	2	6	6	1	0	1	0	-	0	3	4	1	1	0	0	-	2	3	2
1992-93	4	1	3	0	-	2	13	16	2	0	2	0	-	0	7	10	2	1	1	0	-	2	6	6
TOTALS	29	16	13	0	0	32	89	77	13	6	6	0	0	14	47	41	16	9	7	0	0	18	42	36

SAN JOSE SHARKS

Inaugural Season
Arena
Stanley Cup Titles
Head Coach
Associate Coach
Assistant Coaches
Owner
President & Chief Executive Officer
Executive Vice President & General Manager
Vice President and Assistant General Manager
Senior Director of Communications

1991-92
HP Pavilion at San Jose (17496)
None
Todd McLellan
Larry Robinson
Jim Johnson, Jay Woodcroft
San Jose Sports and Entertainment Enterprises
Greg Jamison
Doug Wilson
Wayne Thomas
Ken Arnold

525 West Santa Clara St.
San Jose, California 95113
Phone: (408) 287-7070
Fax: (408) 999-5797
www.sjssharks.com



Series Information

Last Lightning Win: Feb. 16, 2012 (San Jose 5 @ Lightning 6, OT)
Last San Jose Win: Dec. 21, 2011 (Lightning 2 @ San Jose 7)
Last Tie: Oct. 30, 2003 (San Jose 2 @ Lightning 2)
Last Lightning Overtime Win: Feb. 16, 2012 (San Jose 5 @ Lightning 6)
Last San Jose Overtime Win: None
Last Lightning Shootout Win: None
Last San Jose Shootout Win: None
Last Lightning Shutout: None
Last San Jose Shutout: Oct. 25, 2008 (San Jose 3 @ Lightning 0)
Last Lightning Win at Home: Feb. 16, 2012 (San Jose 5 @ Lightning 6, OT)
Last San Jose Win at Home: Dec. 21, 2011 (Lightning 2 @ San Jose 7)
Last Lightning Win at San Jose: Mar. 24, 2003 (Lightning 4 @ San Jose 1)
Last San Jose Win at Tampa Bay: Oct. 25, 2008 (San Jose 3 @ Lightning 0)
Most Goals by Lightning: 7, Mar. 1, 1996 (San Jose 3 @ Lightning 7)
Most Goals by San Jose: 8, Feb. 8, 2000 (San Jose 8 @ Lightning 0)
Most Goals by Both Teams: 11, Feb. 16, 2012 (San Jose 5 @ Lightning 6, OT)
Last Lightning Hat Trick: Brian Bellows and Jason Wiemer, Mar. 1, 1996 (San Jose 3 @ Lightning 7)
Last San Jose Hat Trick: None

2013 - 2014 Schedule

DATE	SITE	TIME
Thursday, November 21	San Jose	10:30 PM
Saturday, January 18	Tampa Bay	2:00 PM

All-Time Series

SEASON	OVERALL								HOME								ROAD							
	GP	W	L	T	OTL	PTS	GF	GA	GP	W	L	T	OTL	PTS	GF	GA	GP	W	L	T	OTL	PTS	GF	GA
2012-13	-	-	-	-	-	-	-	-	-	-	-	-	-	-	-	-	-	-	-	-	-	-	-	-
2011-12	2	1	1	-	0	2	8	12	1	1	0	-	0	2	6	5	1	0	1	-	0	0	2	7
2010-11	1	0	1	-	0	0	2	5	-	-	-	-	-	-	-	-	1	0	1	-	0	0	2	5
2009-10	1	1	0	-	0	2	5	2	1	1	0	-	0	2	5	2	-	-	-	-	-	-	-	-
2008-09	2	0	2	-	0	0	1	10	1	0	1	-	0	0	0	3	1	0	1	-	0	0	1	7
2007-08	-	-	-	-	-	-	-	-	-	-	-	-	-	-	-	-	-	-	-	-	-	-	-	-
2006-07	1	0	1	-	0	0	2	4	1	0	1	-	0	0	2	4	-	-	-	-	-	-	-	-
2005-06	1	0	1	-	0	0	1	3	-	-	-	-	-	-	-	-	1	0	1	-	0	0	1	3
2004-05	Did Not Play																							
2003-04	1	0	0	1	0	1	2	2	1	0	0	1	0	1	2	2	-	-	-	-	-	-	-	-
2002-03	2	2	0	0	-	4	8	3	1	1	0	0	0	2	4	2	1	1	0	0	0	2	4	1
2001-02	2	1	1	0	0	2	7	6	1	1	0	0	0	2	4	2	1	0	1	0	0	0	3	4
2000-01	1	1	0	0	0	2	2	1	1	1	0	0	0	2	2	1	-	-	-	-	-	-	-	-
1999-00	2	0	1	1	0	1	3	11	1	0	1	0	0	0	0	8	1	0	0	1	0	1	3	3
1998-99	2	0	2	0	-	0	2	9	1	0	1	0	-	0	1	3	1	0	1	0	-	0	1	6
1997-98	2	1	1	0	-	2	3	4	1	1	0	0	-	2	2	1	1	0	1	0	-	0	1	3
1996-97	2	2	0	0	-	4	8	6	1	1	0	0	-	2	4	3	1	1	0	0	-	2	4	3
1995-96	2	2	0	0	-	4	13	7	1	1	0	0	-	2	6	4	1	1	0	0	-	2	7	3
1994-95	-	-	-	-	-	-	-	-	-	-	-	-	-	-	-	-	-	-	-	-	-	-	-	-
1993-94	2	1	1	0	-	2	4	3	1	0	1	0	-	0	1	2	1	1	0	0	-	2	3	1
1992-93	4	3	1	0	-	6	16	11	2	1	1	0	-	2	6	3	2	2	0	0	-	4	10	8
TOTALS	30	15	13	2	0	32	87	99	16	7	6	1	0	19	45	45	14	6	7	1	0	13	42	54



BE THE THUNDER™

ST. LOUIS BLUES

Inaugural Season
Arena
Stanley Cup Titles
Head Coach
Associate Coach
Assistant Coaches
Goaltending Consultant
Chairman/Governor
Executive Vice President and General Manager
Asst. GM, Director of Professional Scouting & Peoria GM
Vice President of Public Relations

1967-68
Scottrade Center (19,150)
None
Ken Hitchcock
Brad Shaw
Gary Agnew, Ray Bennett
Corey Hirsch
Tom Stillman
Doug Armstrong
Kevin McDonald
Mike Caruso

1401 Clark Avenue
St. Louis, MO 63103
Phone: (314) 622-2500
Fax: (314) 622-2533
www.stlouisblues.com



Series Information

Last Lightning Win: Feb. 6, 2011 (St. Louis 3 @ Lightning 4, OT)
Last St. Louis Win: Mar. 17, 2012 (St. Louis 3 @ Lightning 1)
Last Tie: Nov. 28, 2003 (St. Louis 2 @ Lightning 2)
Last Lightning Overtime Win: Feb. 6, 2011 (St. Louis 3 @ Lightning 4)
Last St. Louis Overtime Win: Mar. 6, 2009 (St. Louis 4 @ Lightning 3)
Last Lightning Shootout Win: None
Last St. Louis Shootout Win: None
Last Lightning Shutout: None
Last St. Louis Shutout: Nov. 12, 2011 (Lightning 0 @ St. Louis 3)
Last Lightning Win at Home: Feb. 6, 2011 (St. Louis 3 @ Lightning 4, OT)
Last St. Louis Win at Home: Nov. 12, 2011 (Lightning 0 @ St. Louis 3)
Last Lightning Win at St. Louis: Dec. 19, 2009 (Lightning 6 @ St. Louis 3)
Last St. Louis Win at Tampa Bay: Mar. 17, 2012 (St. Louis 3 @ Lightning 1)
Most Goals by Lightning: 6, twice, last: Dec. 18, 2009 (Lightning 6 @ St. Louis 3)
Most Goals by St. Louis: 7, Dec. 23, 1992 (Lightning 4 @ St. Louis 7)
Most Goals by Both Teams: 11, twice, last: Dec. 23, 1992 (Lightning 4 @ St. Louis 7)
Last Lightning Hat Trick: None
Last St. Louis Hat Trick: None

2013-2014 Schedule

DATE	SITE	TIME
Saturday, November 2	Tampa Bay	7:00 PM
Tuesday, March 4	St. Louis	8:00 PM

All-Time Series

SEASON	OVERALL								HOME								ROAD							
	GP	W	L	T	OTL	PTS	GF	GA	GP	W	L	T	OTL	PTS	GF	GA	GP	W	L	T	OTL	PTS	GF	GA
2012-13	-	-	-	-	-	-	-	-	-	-	-	-	-	-	-	-	-	-	-	-	-	-	-	-
2011-12	2	0	2	-	0	0	1	6	1	0	1	-	0	0	1	3	1	0	1	-	0	0	0	3
2010-11	1	1	0	-	0	2	4	3	1	1	0	-	0	2	4	3	-	-	-	-	-	-	-	-
2009-10	1	1	0	-	0	2	6	3	-	-	-	-	-	-	-	-	1	1	0	-	0	2	6	3
2008-09	1	0	0	-	1	1	3	4	1	0	0	-	1	1	3	4	-	-	-	-	-	-	-	-
2007-08	1	1	0	-	0	2	5	4	-	-	-	-	-	-	-	-	1	1	0	-	0	2	5	4
2006-07	-	-	-	-	-	-	-	-	-	-	-	-	-	-	-	-	-	-	-	-	-	-	-	-
2005-06	1	1	0	-	0	2	5	4	1	1	0	-	0	2	5	4	-	-	-	-	-	-	-	-
2004-05	-	-	-	-	-	-	-	-	Did Not Play								-	-	-	-	-	-	-	-
2003-04	2	0	0	1	1	2	5	6	1	0	0	1	0	1	2	2	1	0	0	0	1	1	3	4
2002-03	1	0	1	0	0	0	1	5	-	-	-	-	-	-	-	-	1	0	1	0	0	0	1	5
2001-02	1	1	0	0	0	2	4	3	1	1	0	0	0	2	4	3	-	-	-	-	-	-	-	-
2000-01	2	1	1	0	0	2	4	6	1	1	0	0	0	2	3	2	1	0	1	0	0	0	1	4
1999-00	1	0	1	0	0	0	1	5	1	0	1	0	0	0	1	5	-	-	-	-	-	-	-	-
1998-99	2	0	2	0	-	0	4	8	1	0	1	0	-	0	4	5	1	0	1	0	-	0	0	3
1997-98	2	0	1	1	-	1	4	5	1	0	0	1	-	1	2	2	1	0	1	0	-	0	2	3
1996-97	2	1	1	0	-	2	6	7	1	1	0	0	-	2	3	2	1	0	1	0	-	0	3	5
1995-96	2	0	2	0	-	0	3	5	1	0	1	0	-	0	2	3	1	0	1	0	-	0	1	2
1994-95	-	-	-	-	-	-	-	-	-	-	-	-	-	-	-	-	-	-	-	-	-	-	-	-
1993-94	2	1	1	0	-	2	8	10	1	1	0	0	-	2	4	3	1	0	1	0	-	0	4	7
1992-93	7	2	4	1	-	5	22	26	4	1	2	1	-	3	13	15	3	1	2	0	-	2	9	11
TOTALS	31	10	16	3	2	25	86	110	17	7	6	3	1	18	51	56	14	3	10	0	1	7	35	54

VANCOUVER CANUCKS

Inaugural Season
Arena
Stanley Cup Titles
Head Coach
Assistant Coaches
Assistant Coach, Video
Strength & Conditioning Coach
Goaltending Coach
Skill Coach
Chairman & Governor
Alternate Governor
Alternate Governor
Chief Operating Officer & Alternate Governor
President, General Manager & Alternate Governor
VP, Player Personnel & Assistant General Manager
VP, Hockey Operations & Assistant General Manager
Director of Media Relations

1970-71
General Motors Place (18,630)
None
John Tortorella
Mike Sullivan, Glen Gulutzan
Darryl Williams
Roger Takahashi
Roland Melanson
Glenn Carnegie
Francesco Aquilini
Roberto Aquilini
Paolo Aquilini
Victor de Bonis
Mike Gillis
Lorne Henning
Laurence Gilman
Ben Brown

800 Griffiths Way
Vancouver, British Columbia V6B 6G1
Phone: (604) 699-4600
Fax: (604) 699-4640
www.canucks.com



Series Information

Last Lightning Win: Dec. 11, 2010 (Lightning 5 @ Vancouver 4, OT)
Last Vancouver Win: Jan. 10, 2012 (Vancouver 5 @ Lightning 4, SO)
Last Tie: Dec. 10, 2001 (Lightning 1 @ Vancouver 1)
Last Lightning Overtime Win: Dec. 11, 2010 (Lightning 5 @ Vancouver 4)
Last Vancouver Overtime Win: Jan. 21, 2004 (Lightning 4 @ Vancouver 5)
Last Lightning Shootout Win: None
Last Vancouver Shootout Win: Jan. 10, 2012 (Vancouver 5 @ Lightning 4)
Last Lightning Shutout: None
Last Vancouver Shutout: Jan. 4, 1993 (Lightning 0 @ Vancouver 7)
Last Lightning Win at Home: Feb. 9, 2010 (Vancouver 1 @ Lightning 3)
Last Vancouver Win at Home: Feb. 27, 2009 (Lightning 1 @ Vancouver 2)
Last Lightning Win at Vancouver: Dec. 11, 2010 (Lightning 5 @ Vancouver 4, OT)
Last Vancouver Win at Tampa Bay: Jan. 10, 2012 (Vancouver 5 @ Lightning 4, SO)
Most Goals by Lightning: 5, 3x, last: Dec. 11, 2010 (Lightning 5 @ Vancouver 4, OT)
Most Goals by Vancouver: 9, Jan. 6, 1996 (Lightning 2 @ Vancouver 9)
Most Goals by Both Teams: 11, twice, last: Oct. 19, 1999 (Vancouver 6 @ Lightning 5)
Last Lightning Hat Trick: None
Last Vancouver Hat Trick: Mason Raymond, Jan. 6, 1996 (Lightning 2 @ Vancouver 9)

2013 - 2014 Schedule

DATE	SITE	TIME
Wednesday, January 1	Vancouver	10:00 PM
Monday, March 17	Tampa Bay	7:30 PM

All-Time Series

SEASON	OVERALL								HOME								ROAD							
	GP	W	L	T	OTL	PTS	GF	GA	GP	W	L	T	OTL	PTS	GF	GA	GP	W	L	T	OTL	PTS	GF	GA
2012-13	-	-	-	-	-	-	-	-	-	-	-	-	-	-	-	-	-	-	-	-	-	-	-	-
2011-12	1	0	0	-	1	1	4	4	1	0	0	-	1	1	4	4	-	-	-	-	-	-	-	-
2010-11	1	1	0	-	0	2	5	4	-	-	-	-	-	-	-	-	1	1	0	-	0	2	5	4
2009-10	1	1	0	-	0	2	3	1	1	1	0	-	0	2	3	1	-	-	-	-	-	-	-	-
2008-09	1	0	1	-	0	0	1	2	-	-	-	-	-	-	-	-	1	0	1	-	0	0	1	2
2007-08	1	1	0	-	0	2	4	3	1	1	0	-	0	2	4	3	-	-	-	-	-	-	-	-
2006-07	1	0	1	-	0	0	1	5	-	-	-	-	-	-	-	-	1	0	1	-	0	0	1	5
2005-06	-	-	-	-	-	-	-	-	-	-	-	-	-	-	-	-	-	-	-	-	-	-	-	-
2004-05	-	-	-	-	-	-	-	-	Did Not Play								-	-	-	-	-	-	-	-
2003-04	1	0	0	0	1	1	4	5	-	-	-	-	-	-	-	-	1	0	0	0	1	1	4	5
2002-03	1	0	1	0	0	0	3	5	1	0	1	0	0	0	3	5	-	-	-	-	-	-	-	-
2001-02	1	0	0	1	0	1	1	1	-	-	-	-	-	-	-	-	1	0	0	1	0	1	1	1
2000-01	1	0	1	0	0	0	4	5	1	0	1	0	0	0	4	5	-	-	-	-	-	-	-	-
1999-00	2	0	0	1	1	2	8	9	1	0	0	0	1	1	5	6	1	0	0	1	0	1	3	3
1998-99	1	1	0	0	-	2	3	2	1	1	0	0	-	2	3	2	-	-	-	-	-	-	-	-
1997-98	2	1	1	0	-	2	6	7	1	1	0	0	-	2	4	2	1	0	1	0	-	0	2	5
1996-97	2	0	2	0	-	0	4	8	1	0	1	0	-	0	2	5	1	0	1	0	-	0	2	3
1995-96	2	1	1	0	-	2	7	13	1	1	0	0	-	2	5	4	1	0	1	0	-	0	2	9
1994-95	-	-	-	-	-	-	-	-	-	-	-	-	-	-	-	-	-	-	-	-	-	-	-	-
1993-94	2	0	2	0	-	0	3	6	1	0	1	0	-	0	2	3	1	0	1	0	-	0	1	3
1992-93	3	0	3	0	-	0	5	16	1	0	1	0	-	0	3	5	2	0	2	0	-	0	2	11
TOTALS	24	6	13	2	3	17	66	96	12	5	5	0	2	12	42	45	12	1	8	2	1	5	24	51



BE THE THUNDER™

2013-2014 MEDIA GUIDE

 BE THE THUNDER



2012-2013 SEASON IN REVIEW

FINAL STANDINGS

EASTERN CONFERENCE

ATLANTIC DIVISION

TEAM	CONF. RANK	GP	W	L	OT	GF	GA	POINTS
Pittsburgh Penguins	1	48	36	12	0	165	119	72
New York Rangers	6	48	26	18	4	130	112	56
New York Islanders	8	48	24	17	7	139	139	55
Philadelphia Flyers	10	48	23	22	3	133	141	49
New Jersey Devils	11	48	19	19	10	112	129	48

NORTHEAST DIVISION

TEAM	CONF. RANK	GP	W	L	OT	GF	GA	POINTS
Montreal Canadiens	2	48	29	14	5	149	126	63
Boston Bruins	4	48	28	14	6	131	109	62
Toronto Maple Leafs	5	48	26	17	5	145	133	57
Ottawa Senators	7	48	25	17	6	116	104	56
Buffalo Sabres	12	48	21	21	6	125	143	48

SOUTHEAST DIVISION

TEAM	CONF. RANK	GP	W	L	OT	GF	GA	POINTS
Washington Capitals	3	48	27	18	3	149	130	57
Winnipeg Jets	9	48	24	21	3	128	144	51
Carolina Hurricanes	13	48	19	25	4	128	160	42
Tampa Bay Lightning	14	48	18	26	4	148	150	40
Florida Panthers	15	48	15	27	6	112	171	36

WESTERN CONFERENCE

CENTRAL DIVISION

TEAM	CONF. RANK	GP	W	L	OT	GF	GA	POINTS
Chicago Blackhawks	1	48	36	7	5	155	102	77
St. Louis Blues	4	48	29	17	2	129	115	60
Detroit Red Wings	7	48	24	16	8	124	115	56
Columbus Blue Jackets	9	48	24	17	7	120	119	55
Nashville Predators	14	48	16	23	9	111	139	41

NORTHWEST DIVISION

TEAM	CONF. RANK	GP	W	L	OT	GF	GA	POINTS
Vancouver Canucks	3	48	26	15	7	127	121	59
Minnesota Wild	8	48	26	19	3	122	127	55
Edmonton Oilers	12	48	19	22	7	125	134	45
Calgary Flames	13	48	19	25	4	128	160	42
Colorado Avalanche	15	48	16	25	7	116	152	39

PACIFIC DIVISION

TEAM	CONF. RANK	GP	W	L	OT	GF	GA	POINTS
Anaheim Ducks	2	48	30	12	6	140	118	66
Los Angeles Kings	5	48	27	16	5	133	118	59
San Jose Sharks	6	48	25	16	7	124	116	57
Phoenix Coyotes	10	48	21	18	9	125	131	51
Dallas Stars	11	48	22	22	4	130	142	48

Teams receive 2 points for a victory (W), 1 point for an overtime or shootout loss (OT).

2012-2013 PLAYOFF RESULTS

EASTERN CONFERENCE QUARTERFINALS

- (1) Pittsburgh 4 - (8) NY Islanders 2 (2) Montreal 1 - (7) Ottawa 4
(3) Washington 3 - (6) NY Rangers 4 (4) Boston 4 - (5) Toronto 3

EASTERN CONFERENCE SEMIFINALS

- (1) Pittsburgh 4 - (7) Ottawa 0, (4) Boston 4 - (6) NY Rangers 1

EASTERN CONFERENCE FINALS

- (1) Pittsburgh 0 - (4) Boston 4

STANLEY CUP FINALS

- (1) Chicago 4 - (4) Boston 2

WESTERN CONFERENCE QUARTERFINALS

- (1) Chicago 4 - (8) Minnesota 1 (2) Anaheim 3 - (7) Detroit 4
(3) Vancouver 0 - (6) San Jose 4 (4) St. Louis 2 - (5) Los Angeles 4

WESTERN CONFERENCE SEMIFINALS

- (1) Chicago 4 - (7) Detroit 3, (5) Los Angeles 4 - (6) San Jose 3

WESTERN CONFERENCE FINALS

- (1) Chicago 4 - (5) Los Angeles 1



BE THE THUNDER™



INDIVIDUAL LEADERS

FORWARD SCORING LEADERS

PLAYER	TEAM	GP	G	A	PTS	+/-	PIM	PP	SH	GW	S	SHOT PCTG
Martin St.Louis	TBL	48	17	43	60	0	14	3	0	2	112	15.2
Steven Stamkos	TBL	48	29	28	57	-4	32	10	0	2	157	18.5
Alex Ovechkin	WSH	48	32	24	56	2	36	16	0	4	220	14.5
Sidney Crosby	PIT	36	15	41	56	26	16	3	0	1	124	12.1
Patrick Kane	CHI	47	23	32	55	11	8	8	0	3	138	16.7
Eric Staal	CAR	48	18	35	53	5	54	3	1	4	152	11.8
Chris Kunitz	PIT	48	22	30	52	30	39	9	0	5	113	19.5
Phil Kessel	TOR	48	20	32	52	-3	18	6	0	4	161	12.4
Taylor Hall	EDM	45	16	34	50	5	33	4	0	4	154	10.4
Pavel Datsyuk	DET	47	15	34	49	21	14	8	0	6	107	14.0
Ryan Getzlaf	ANA	44	15	34	49	14	41	4	3	3	99	15.2
Mike Robeiro	WSH	48	13	36	49	-4	53	6	0	1	63	20.6
Jonathan Toews	CHI	47	23	25	48	28	27	2	2	5	143	16.1
Claude Giroux	PHI	48	13	35	48	-7	22	6	1	2	137	9.5
Henrik Zetterberg	DET	46	11	37	48	2	18	4	2	5	173	6.4
Niklas Blomstrom	WSH	48	8	40	48	8	20	3	0	1	82	9.8
John Tavares	NYI	48	28	19	47	-2	18	9	0	5	162	17.3
Jakub Voracek	PHI	48	22	24	46	-7	35	8	0	3	129	17.1
Andrew Ladd	WPG	48	18	28	46	10	22	3	0	4	121	14.9
Henrik Sedin	VAN	48	11	34	45	19	24	1	1	1	70	15.7

DEFENSEMEN SCORING LEADERS

PLAYER	TEAM	GP	G	A	PTS	+/-	PIM	PP	SH	GW	S	SHOT PCTG
P.K. Subban	MTL	42	11	27	38	12	57	7	0	0	126	8.7
Kris Letang	PIT	35	5	33	38	16	8	1	0	1	95	5.3
Ryan Suter	MIN	48	4	28	32	2	24	3	0	1	91	4.4
Andrei Markov	MTL	48	10	20	30	-9	14	8	0	4	79	12.7
Keith Vande	PHX	48	10	20	30	4	54	5	0	3	130	7.7
Niklas Kronwall	DET	48	5	24	29	-5	44	2	0	2	67	7.5
Kimmo Timonen	PHI	45	5	24	29	3	36	3	0	1	78	6.4
Cody Franson	TOR	45	4	25	29	4	8	3	0	0	70	5.7
Shea Weber	NSH	48	9	19	28	-2	48	3	0	1	124	7.3
Dion Phaneuf	TOR	48	9	19	28	-4	65	3	0	1	88	10.2
Dustin Byfuglien	WPG	43	8	20	28	-1	34	4	0	2	142	5.6
Brian Campbell	FLA	48	8	19	27	-22	12	4	0	2	70	11.4
Justin Schultz	EDM	48	8	19	27	-17	8	4	0	3	85	9.4
Mark Streit	NYI	48	6	21	27	-14	22	3	0	1	83	7.2
Duncan Keith	CHI	47	3	24	27	16	31	2	0	0	91	3.3
Sergei Gonchar	OTT	45	3	24	27	4	26	2	0	3	85	3.5
Alex Goligoski	DAL	47	3	24	27	4	18	0	1	0	80	3.8
Mike Green	WSH	35	12	14	26	-3	20	4	1	2	96	12.5
Slava Voynov	LAK	48	6	19	25	5	14	1	0	2	79	7.6
Francois Beauchemin	ANA	48	6	18	24	19	22	1	0	0	74	8.1

GOAL SCORING LEADERS

PLAYER	TEAM	GP	G
Alex Ovechkin	WSH	48	32
Steven Stamkos	TBL	48	29
John Tavares	NYI	48	28
Jeff Carter	LAK	48	26
Patrick Kane	CHI	47	23
Jonathan Toews	CHI	47	23
Jiri Tlusty	CAR	48	23
Chris Kunitz	PIT	48	22
Jakub Voracek	PHI	48	22
Rick Nash	NYR	44	21
Ryan Getzlaf	ANA	47	34

POWER PLAY GOALS LEADERS

PLAYER	TEAM	GP	PP
Alex Ovechkin	WSH	48	16
Steven Stamkos	TBL	48	10
Chris Kunitz	PIT	48	9
John Tavares	NYI	48	9
Thomas Vanek	BUF	38	9
James Neal	PIT	40	9
Patrick Kane	CHI	47	8
Pavel Datsyuk	DET	47	8
Jakub Voracek	PHI	48	8
Matt Moulson	NYI	47	8
Daniel Paille	BOS	46	2
Adam Henrique	NJD	42	2
Eric Staal	CAR	48	1
Claude Giroux	PHI	48	1
Henrik Sedin	VAN	48	1

GOALS AGAINST AVERAGE

PLAYER	TEAM	GPI	MINS	GA	AVG
Craig Anderson	OTT	24	1,420	40	1.69
Ray Emery	CHI	21	1,116	36	1.94
Corey Crawford	CHI	30	1,832	57	1.94
Tuukka Rask	BOS	36	2,104	70	2.00
Sergei Bobrovsky	CBJ	38	2,218	74	2.00
Henrik Lundqvist	NYR	43	2,575	88	2.05
Cory Schneider	VAN	30	1,733	61	2.11
Jimmy Howard	DET	42	2,445	87	2.13
Jaroslav Halak	STL	16	812	29	2.14
Antti Niemi	SJS	43	2,580	93	2.16

ASSISTS LEADERS

PLAYER	TEAM	GP	A
Martin St.Louis	TBL	48	43
Sidney Crosby	PIT	36	41
Niklas Blackstrom	WSH	48	40
Henrik Zetterberg	DET	46	37
Mike Ribeiro	WSH	48	36
Eric Staal	CAR	48	35
Claude Giroux	PHI	48	35
Taylor Hall	EDM	45	34
Pavel Datsyuk	DET	47	34

SHORT HANDED GOALS LEADERS

PLAYER	TEAM	GP	SH
Ilya Kovalchuk	NJD	37	4
Ryan Getzlaf	ANA	44	3
Gabriel Landeskog	COL	36	3
Henrik Zetterberg	DET	46	2
Jonathan Toews	CHI	47	2
Brad Marchand	BOS	45	2
Ryan Callahan	NYR	45	2
Mark Letestu	CBJ	46	2
Patrik Berglund	STL	48	2
Andrew Cogliano	ANA	48	2

SAVE PERCENTAGE

PLAYER	TEAM	GPI	GA	SA	SPCTG
Craig Anderson	OTT	24	40	677	.941
Sergei Bobrovsky	CBJ	38	74	1,084	.932
Tuukka Rask	BOS	36	70	980	.929
Cory Schneider	VAN	30	61	835	.927
Henrik Lundqvist	NYR	43	88	1,190	.926
Corey Crawford	CHI	30	57	769	.926
Antti Niemi	SJS	43	93	1,220	.924
James Reimer	TOR	33	76	995	.924
Jimmy Howard	DET	42	87	1,129	.923
Ray Emery	CHI	21	36	460	.922



WINS

PLAYER	TEAM	GPI	MINs	W	L	OT
Antti Niemi	SJS	43	2,580	24	12	6
Henrik Lundqvist	NYR	43	2,575	24	16	3
Niklas Blackstrom	MIN	42	2,368	24	15	3
Evgeni Nabokov	NYI	41	2,475	23	11	7
Braden Holtby	WSH	36	2,089	23	12	1
Marc-Andre Fleury	PIT	33	1,857	23	8	0
Andrej Pavelc	WPG	44	2,552	21	20	3
Jimmy Howard	DET	42	2,445	21	13	7
Carey Price	MTL	39	2,249	21	13	4
Sergei Bobrovsky	CBJ	38	2,218	21	11	6

SHUTOUTS

PLAYER	TEAM	GPI	SO	W	L	OT
Jimmy Howard	DET	42	5	21	13	7
Tuukka Rask	BOS	36	5	19	10	5
Corey Schneider	VAN	30	5	17	9	4
Pekka Rinne	NSH	43	5	15	16	8
Mike Smith	PHX	34	5	15	12	5
Antti Niemi	SJS	43	4	24	12	6
Braden Holtby	WSH	36	4	23	12	1
Sergei Bobrovsky	CBJ	38	2	21	11	6
James Reimer	TOR	33	4	19	8	5

ROOKIE SCORING LEADERS

PLAYER	TEAM	GP	G	A	PTS	+/-	PIM	PP	SH	GW	S	SHOT PCTG
Nail Yakupov	EDM	48	17	14	31	-4	24	6	0	2	81	21.0
Jonathan Huberdeau	FLA	48	14	17	31	-15	18	2	0	1	112	12.5
Cory Conacher	OTT/TBL	47	11	18	29	3	20	1	0	3	67	16.4
Brendan Gallagher	MTL	44	15	13	28	10	33	4	0	3	117	12.8
Brandon Saad	CHI	46	10	17	27	17	12	7	1	2	98	10.2
Alex Galchenyuk	MTL	48	9	18	27	14	20	2	0	2	79	11.4
Justin Schultz	EDM	48	8	19	27	-17	8	4	0	3	85	9.4
Mika Zibanejad	OTT	42	7	13	20	9	6	3	0	0	90	7.8
Jakob Silfverberg	OTT	48	10	9	19	9	12	2	1	2	134	7.5
Alex Killorn	TBL	38	7	12	19	-6	14	1	0	2	82	8.5

ROOKIE GOAL SCORING LEADERS

PLAYER	TEAM	GP	G
Nail Yakupov	EDM	48	17
Brendan Gallagher	MTL	44	15
Jonathan Huberdeau	FLA	48	14
Cory Conacher	OTT/TBL	47	11
Brandon Saad	CHI	46	10
Jakob Silfverberg	OTT	48	10
Alex Galchenyuk	MTL	48	9
Justin Schultz	EDM	48	8
Vladimir Tarasenko	STL	38	8
Charlie Coyle	MIN	37	8
Mika Zibanejad	OTT	42	7

ROOKIE ASSISTS LEADERS

PLAYER	TEAM	GP	A
Justin Schultz	EDM	48	19
Cory Conacher	OTT/TBL	47	18
Alex Galchenyuk	MTL	48	18
Jonathan Huberdeau	FLA	48	17
Brandon Saad	CHI	46	17
Nail Yakupov	EDM	48	14
Patrick Wiercioch	OTT	42	14
Brendan Gallagher	MTL	44	13
Mika Zibanejad	OTT	42	13
Marcus Foligno	BUF	47	13

NHL AWARD WINNERS

AWARD	RECIPIENT
Stanley Cup	Chicago Blackhawks
Prince of Wales Trophy	Boston Bruins
Clarence S. Campbell Bowl	Chicago Blackhawks
President's Trophy	Chicago Blackhawks
Hart Memorial Trophy	Alexander Ovechkin
Ted Lindsay Award (Formerly Lester B. Pearson)	Sidney Crosby
Art Ross Trophy	Martin St. Louis
Maurice "Rocket" Richard Trophy	Alex Ovechkin
Calder Memorial Trophy	Jonathan Huberdeau
James Norris Trophy	P.K. Subban
Vezina Trophy	Sergei Bobrovsky
Lady Byng Memorial Trophy	Martin St. Louis
Frank J. Selke Trophy	Jonathan Toews
William Jennings Trophy	Corey Crawford/Ray Emery
Jack Adams Award	Paul MacLean
King Clancy Trophy	Patrice Bergeron
Bill Masterton Trophy	Josh Harding





2012-2013 STATS

PLAYERS

#	PLAYER	POS	GP	G	A	P	+/-	PIM	PP	SH	GW	OT	S	S%	TOI/G
26	Martin St. Louis	R	48	17	43	60	0	14	3	0	2	0	112	15.2	21:59
91	Steven Stamkos	C	48	29	28	57	-4	32	10	0	2	0	157	18.5	22:01
16	Teddy Purcell	R	48	11	25	36	-1	12	3	0	2	0	94	11.7	16:44
4	Vincent Lecavalier	C	39	10	22	32	-5	29	5	0	0	0	86	11.6	17:52
89	Cory Conacher	L	35	9	15	24	-3	16	1	0	2	0	53	17.0	14:21
25	Matthew Carle	D	48	5	17	22	1	4	2	0	0	0	66	7.6	23:44
67	Benoit Pouliot	L	34	8	12	20	8	15	0	0	1	1	60	13.3	13:14
77	Victor Hedman	D	44	4	16	20	1	31	0	0	0	0	76	5.3	22:39
17	Alex Killorn	C	38	7	12	19	-6	14	1	0	2	0	82	8.5	16:49
6	Sami Salo	D	46	2	15	17	5	16	1	0	0	0	48	4.2	20:59
11	Tom Pyatt	C	43	8	8	16	5	12	0	0	1	0	60	13.3	13:34
44	Nate Thompson	C	45	7	8	15	-2	17	0	0	0	0	58	12.1	14:20
2	Eric Brewer	D	48	4	8	12	3	30	1	0	1	0	56	7.1	20:30
71	Richard Panik	R	25	5	4	9	-2	4	1	0	1	0	34	14.7	11:19
12	Ryan Malone	L	34	6	2	8	-3	22	2	0	1	0	37	16.2	15:44
19	B.J. Crombeen	R	44	1	7	8	4	112	0	0	0	0	50	2.0	11:04
3	Keith Aulie	D	45	2	5	7	1	60	0	0	0	0	37	5.4	12:49
63	Tyler Johnson	C	34	3	3	6	3	4	0	0	0	0	11	27.3	13:04
75	Radko Gudas	D	22	2	3	5	3	38	0	0	1	0	31	6.5	16:59
47	Marc-Andre Bergeron	D	12	1	4	5	3	4	0	0	0	0	22	4.5	12:21
74	Ondrej Palat	L	14	2	2	4	5	0	0	0	1	0	16	12.5	11:44
42	Dana Tyrell	C	21	1	3	4	-3	4	0	0	0	0	19	5.3	10:21
18	Adam Hall	R	20	0	4	4	3	23	0	0	0	0	16	0	10:17
76	Pierre-Cedric Labrie	L	19	2	1	3	2	30	0	0	0	0	16	12.5	8:33
14	Brett Connolly	R	5	1	0	1	-3	0	1	0	0	0	10	10	10:16
29	Brendan Mikkelson	D	4	0	1	1	1	6	0	0	0	0	0	0	9:45
15	Brian Lee	D	22	0	0	0	-13	16	0	0	0	0	13	0	13:55
55	Matt Taormina	D	2	0	0	0	-1	0	0	0	0	0	0	0	16:38
8	Mark Barberio	D	2	0	0	0	-2	0	0	0	0	0	1	0	15:29
62	Andrej Sustr	D	2	0	0	0	1	0	0	0	0	0	2	0	10:43
7	Mathieu Roy	D	1	0	0	0	-1	0	0	0	0	0	0	0	14:07
34	JT Wyman	R	1	0	0	0	-1	0	0	0	0	0	0	0	13:31
59	Mike Angelidis	L	1	0	0	0	0	0	0	0	0	0	0	0	7:22

GOALTENDERS

#	PLAYER	GP	TOI	GAA	W	L	OTL	SA	GA	SV	SV%	SO	G	A	PIM
39	Anders Lindback	24	1,304:11	2.90	10	10	1	642	63	579	.902	0	0	1	0
32	Mathieu Garon	18	910:04	2.90	5	9	2	427	44	383	.897	0	0	0	0
30	Ben Bishop	9	502:26	2.99	3	4	1	302	25	277	.917	1	0	0	2
30	Cedrick Desjardins	3	160:06	3.00	0	3	0	73	8	65	.890	0	0	1	0



BE THE THUNDER™

GAME-BY-GAME RESULTS

	OPPONENT	RESULT	RECORD	SCORERS	W GOAL	PP	PK	SF - SA	W - L GOALTENDER	ATTEND.
1	1/19 vs. WSH	W, 6-3	1-0-0	Brewer, Lecavalier St. Louis (p), St. Louis (p), Conacher, Brewer	St. Louis	3-7	3-4	34-30	Lindback-Holtby	19,204+
2	1/21 @ NYI	L, 4-3	1-1-0	St. Louis, Pouliot, Stamkos	Ullstrom	0-3	6-7	26-44	Nabokov-Lindback	15,322
3	1/22 @ CAR	W, 4-1	2-1-0	Pyatt, Conacher, Aulie, Malone (p)	Conacher	1-6	4-5	26-36	Garon-Ward	18,680+
4	1/25 vs. OTT	W, 6-4	3-1-0	Carle (p), Stamkos, Hedman, Malone, Malone Pyatt	Malone	1-4	3-4	31-36	Lindback-Bishop	19,204+
5	1/27 vs. PHI	W, 5-1	4-1-0	Purcell (p), Brewer, Lecavalier (p), Hedman, Stamkos	Brewer	2-5	6-6	26-25	Lindback-Leighton	19,204+
6	1/29 vs. FLA	W, 5-2	5-1-0	Stamkos (p), Conacher, Pyatt, Tyrell, Lecavalier (p)	Pyatt	2-5	4-4	33-28	Lindback-Theodore	19,204+
7	2/1 vs. WPG	W, 8-3	6-1-0	Conacher (p), Stamkos (p), Lecavalier (p), Conacher, Thompson, Purcell, Malone, Pouliot	Conacher	3-5	2-4	25-29	Lindback-Pavelec	19,204+
8	2/2 vs. NYR	L, 2-1	6-2-0	Stamkos (p), Stamkos	Hagelin	1-1	2-2	32-30	Biron-Garon	19,204+
9	2/5 @ PHI	L, 2-1	6-3-0	Pouliot	Sestito	0-4	2-2	22-24	Lindback-Bryzgalov	19,616+
10	2/7 @ NJD	L, 4-2	6-4-0	Thompson, Carle	Greene	0-4	2-4	19-27	Lindback-Brodeur	14,802
11	2/10 @ NYR	L, 5-1	6-5-0	Lecavalier	Callahan	0-2	3-3	20-32	Garon-Lundqvist	17,200+
12	2/12 vs. MTL	L, 4-3**	6-5-1	Hedman, Hedman, Salo (p)	Desharnais (x)	1-5	6-7	24-34	Price-Lindback	19,204+
13	2/14 vs. WSH	L, 4-3	6-6-1	St. Louis, Purcell, Thompson	Beagle	0-2	0-1	30-39	Holtby-Garon	19,204+
14	2/16 @ FLA	W, 6-5*	7-6-1	Pouliot, Killorn, Stamkos, Stamkos (p), Purcell, Pouliot (y)	Pouliot (y)	1-4	3-3	36-30	Lindback-Theodore	17,009
15	2/19 vs. TOR	W, 4-2	8-6-1	Lecavalier, Stamkos, Killorn, Carle (p)	Killorn	1-6	3-3	19-25	Lindback-Scrivens	19,204+
16	2/21 vs. BOS	L, 4-2	8-7-1	Stamkos, Conacher	Marchand	0-3	0-0	26-26	Rask-Lindback	19,204+
17	2/23 @ CAR	W, 5-2	9-7-1	Bergeron, Pouliot, Panik, Pyatt, Stamkos	Panik	0-3	3-3	39-34	Garon-Ellis	18,680+
18	2/24 @ PIT	L, 5-3	9-8-1	Brewer, Stamkos (p), Conacher	Bennett	1-2	1-2	30-22	Fleury-Garon	18,656+
19	2/26 vs. BUF	L, 2-1	9-9-1	Stamkos	Myers	0-6	1-1	31-21	Miller-Garon	19,204+
20	2/28 @ NYR	L, 4-1	9-10-1	St. Louis	Stepan	0-3	3-4	25-42	Lundqvist-Garon	17,200+
21	3/2 @ BOS	L, 3-2	9-11-1	Stamkos (p), Killorn (p)	Marchand	2-8	3-5	22-27	Khudobin-Garon	17,565+
22	3/4 @ PIT	L, 4-3	9-12-1	Stamkos, Pyatt, Stamkos,	Neal	0-1	3-3	28-32	Fleury-Lindback	18,656+
23	3/5 @ NJD	W, 5-2	10-12-1	Thompson, St. Louis, Killorn, Thompson, Croombeen	Killorn	0-2	1-2	25-27	Lindback-Hedberg	15,229
24	3/7 vs. WPG	L, 2-1	10-13-1	Stamkos	Little	0-5	2-2	29-28	Montoya-Lindback	19,204+
25	3/9 vs. MTL	L, 4-3	10-14-1	Stamkos, Salo, Malone (p)	Gallagher	1-2	2-3	23-29	Price-Desjardins	19,204+
26	3/12 @ FLA	W, 3-2	11-14-1	Lecavalier, St. Louis, Stamkos (p)	Stamkos	1-2	4-4	13-39	Lindback-Markstrom	15,174
27	3/14 vs. NYI	L, 2-0	11-15-1		Tavares	0-2	0-1	18-29	Nabokov-Lindback	19,204+
28	3/16 vs. CAR	W, 4-1	12-15-1	Johnson, Palat, Thompson, Purcell	Palat	0-1	2-2	26-22	Garon-Peters	19,204+
29	3/18 vs. PHI	W, 4-2	13-15-1	Palat, Pyatt, Purcell, Stamkos	Purcell	0-4	4-4	27-30	Lindback-Bryzgalov	19,204+
30	3/20 @ TOR	L, 4-2	13-16-1	Gudas, Conacher	Bozak	0-4	2-2	28-26	Reimer-Garon	19,433+
31	3/23 @ OTT	L, 5-3	13-17-1	Johnson, Johnson, Purcell	Alfredsson	0-4	1-2	32-32	Lehner-Desjardins	20,016+
32	3/24 @ WPG	L, 3-2	13-18-1	Stamkos (p), Conacher	Enstrom	1-5	2-3	25-24	Pavelec-Desjardins	15,004+
33	3/26 vs. BUF	W, 2-1	14-18-1	Stamkos, St. Louis (p)	St. Louis	1-5	4-4	25-14	Garon-Miller	19,204+
34	3/29 vs. NJD	W, 5-4**	15-18-1	Stamkos, Thompson, Stamkos, Killorn	Purcell (x)	0-3	4-5	25-25	Garon-Brodeur	19,204+
35	4/2 vs. FLA	L, 3-2**	15-18-2	Pyatt, Killorn	Mueller (x)	0-3	1-3	41-25	Markstrom-Garon	17,904
36	4/4 @ CAR	W, 5-0	16-18-2	Purcell, Pyatt, Aulie, St. Louis, Pouliot	Purcell	0-1	1-2	30-45	Bishop-Ellis	17,042
37	4/6 @ NYI	L, 4-2	16-19-2	Panik, Carle	Martin	0-3	1-1	21-28	Nabokov-Bishop	16,170
38	4/7 @ WSH	L, 4-2	16-20-2	Lecavalier (p), Killorn	Ward	1-2	2-2	30-38	Neuvirth-Bishop	18,506+
39	4/9 vs. OTT	W, 3-2	17-20-2	Labrie, Lecavalier (p), Stamkos (p)	Stamkos	2-7	3-4	24-33	Bishop-Anderson	17,323
40	4/11 vs. PIT	L, 6-3	17-21-2	Purcell (p), Connolly (p) Purcell (p)	Malkin	3-4	3-6	19-41	Vokoun-Bishop	19,204+
41	4/13 @ WSH	L, 6-5*	17-21-3	Panik, St. Louis, Panik, St. Louis, Purcell	Green (y)	0-2	2-4	40-38	Holtby-Garon	18,506+
42	4/14 @ BUF	L, 3-1	17-21-3	Pouliot	Hecht	0-1	2-3	33-22	Enroth-Garon	18,991+
43	4/16 @ WPG	L, 4-3**	17-22-3	Panik (p), Lecavalier	Santorelli (x)	0-1	2-3	27-36	Pavelec-Bishop	15,004+
44	4/18 @ MTL	L, 3-2	17-22-4	Stamkos (p), St. Louis	Gionta	1-2	5-6	34-35	Price-Bishop	21,273+
45	4/21 vs. CAR	L, 3-2	17-23-4	Lecavalier, Pyatt, Malone Moore, Stamkos	Tlusty	1-2	4-4	37-28	Ellis-Lindback	19,204+
46	4/24 vs. TOR	W, 5-2	18-24-4	Stamkos, St. Louis, Gudas, St. Louis, St. Louis	Gudas	0-2	2-2	26-28	Bishop-Reimer	18,826
47	4/25 @ BOS	L, 2-0	18-25-4	Seidenberg	0-3	1-1	30-24	Rask-Lindback	17,565+	
48	4/27 vs. FLA	L, 5-3	18-26-4	Carle, Malone, St. Louis	Fleischmann	0-2	1-1	31-32	Markstrom-Lindback	19,204+

*= Overtime **= Shootout += Sellout (p)= Power Play Goal (s)= Shorthanded Goal (x)= Shootout Game-Winner (y)= Overtime Game-Winner

2012-2013 HOME & AWAY

HOME GAME-BY-GAME RESULTS

#	OPPONENT	RESULT	RECORD	SHOTS FOR				SHOTS AGAINST				GOALS FOR				GOALS AGAINST				PP	PK	ATTEND.
				1	2	3	0	1	2	3	0	1	2	3	0	1	2	3	0			
1	1/17 vs. WSH	W, 6-3	1-0-0	8	13	13	-	17	6	7	-	2	1	3	-	1	2	0	-	3-7	3-4	19,204
4	1/25 vs. OTT	W, 6-4	3-1-0	15	5	11	-	7	16	13	-	1	2	3	-	0	4	0	-	1-4	3-4	19,204
5	1/27 vs. PHI	W, 5-1	4-1-0	13	5	8	-	6	11	8	-	3	0	2	-	1	0	0	-	2-5	6-6	19,204
6	1/29 vs. FLA	W, 5-2	5-1-0	11	10	12	-	6	11	11	-	2	2	1	-	1	0	1	-	2-5	4-4	19,204
7	2/1 vs. WPG	W, 8-3	6-1-0	10	7	8	-	7	10	12	-	3	3	2	-	0	0	3	-	3-5	2-4	19,204
8	2/2 vs. NYR	L, 3-2	6-2-0	8	9	15	-	11	15	4	-	0	1	2	-	0	1	1	-	1-1	2-2	19,204
12	2/12 vs. MTL	L, 4-3***	6-5-1	9	7	7	1	8	9	11	6	0	0	3	0	1	2	0	0	1-5	6-7	19,204
13	2/14 vs. WSH	L, 4-3	6-6-1	6	12	12	-	12	13	14	-	1	0	2	-	1	1	2	-	0-2	0-1	19,204
15	2/19 vs. TOR	W, 4-2	8-6-1	4	6	9	-	9	7	9	-	1	1	2	-	1	0	1	-	1-6	3-3	19,204
16	2/21 vs. BOS	L, 4-2	8-7-1	5	12	9	-	8	12	6	-	1	1	0	-	2	1	1	-	0-3	0-0	19,204
19	2/26 vs. BUF	L, 2-1	9-9-1	5	14	12	-	5	10	6	-	1	0	0	-	1	0	1	-	0-6	1-1	19,204
24	3/7 vs. WPG	L, 2-1	10-13-1	12	6	11	-	13	7	8	-	0	0	1	-	1	0	1	-	0-5	2-2	19,204
25	3/9 vs. MTL	L, 4-3	10-14-1	10	11	2	-	7	9	13	-	0	3	0	-	0	1	3	-	1-2	2-3	19,204
27	3/14 vs. NYI	L, 2-0	11-15-1	6	6	6	-	13	9	7	-	0	0	0	-	0	1	1	-	0-2	0-1	19,204
28	3/16 vs. CAR	W, 4-1	12-15-1	10	8	8	-	8	10	4	-	1	2	1	-	0	0	1	-	0-1	2-2	19,204
29	3/18 vs. PHI	W, 4-2	13-15-1	11	9	7	-	12	12	6	-	2	0	2	-	1	1	0	-	0-4	2-4	19,204
33	3/26 vs. BUF	W, 2-1	14-18-1	4	16	5	-	4	5	5	-	1	1	0	-	0	0	1	-	1-5	4-4	19,204
34	3/29 vs. NJD	W, 5-4**	15-18-1	5	8	9	3	7	10	7	1	0	3	3	0	0	3	1	0	0-3	4-5	19,204
35	4/2 vs. FLA	L, 3-2**	15-18-2	14	10	13	4	8	10	5	2	0	0	2	0	1	1	0	0	0-3	1-3	17,904
39	4/9 vs. OTT	W, 3-2	16-20-2	8	12	4	-	13	9	11	-	0	2	1	-	1	0	1	-	2-7	3-4	17,323
40	4/11 vs. PIT	L, 6-3	17-21-2	8	7	4	-	13	14	14	-	1	1	1	-	2	1	3	-	3-4	3-6	19,204
45	4/21 vs. CAR	L, 3-2	17-24-4	10	11	16	-	15	9	4	-	3	0	0	-	0	1	1	-	1-2	4-4	19,204
46	4/24 vs. TOR	W, 5-2	18-24-4	7	9	10	-	6	13	9	-	0	2	3	-	1	1	0	-	0-2	2-2	18,826
48	4/27 vs. FLA	L, 5-3	18-26-4	9	10	12	-	9	14	9	-	2	1	0	-	1	1	3	-	0-2	1-1	19,204

AWAY GAME-BY-GAME RESULTS

#	OPPONENT	RESULT	RECORD	SHOTS FOR				SHOTS AGAINST				GOALS FOR				GOALS AGAINST				PP	PK	ATTEND.
				1	2	3	0	1	2	3	0	1	2	3	0	1	2	3	0			
2	1/21 @ NYI	L, 4-3	1-1-0	7	8	11	-	10	16	18	-	0	0	3	-	0	3	1	-	0-3	6-7	15,322
3	1/22 @ CAR	W, 4-1	2-1-0	8	11	7	-	8	13	15	-	2	0	2	-	0	1	0	-	1-6	4-5	18,680
9	2/5 @ PHI	L, 2-1	6-3-0	8	5	9	-	6	10	8	-	0	0	1	-	0	1	1	-	0-4	2-2	19,616
10	2/7 @ NJD	L, 4-2	6-4-0	8	4	7	-	11	11	5	-	0	1	1	-	0	2	2	-	0-3	2-4	14,802
11	2/10 @ NYR	L, 5-1	6-5-0	6	10	4	-	15	8	9	-	0	1	0	-	2	1	2	-	0-2	2-4	17,200
14	2/16 @ FLA	W, 6-5*	7-6-1	10	11	14	1	11	8	10	1	2	1	2	1	1	2	2	0	1-4	3-3	17,009
17	2/23 @ CAR	W, 5-2	9-7-1	13	10	16	-	11	12	11	-	1	0	4	-	0	0	1	-	0-3	3-3	18,680
18	2/24 @ PIT	L, 4-3	9-8-1	10	10	10	-	10	7	5	-	0	2	1	-	3	1	1	-	1-2	1-2	18,632
20	2/28 @ NYR	L, 4-1	9-10-1	3	8	14	-	20	15	7	-	1	0	0	-	2	1	1	-	0-3	3-4	17,200
21	3/2 @ BOS	L, 3-2	9-11-1	5	8	9	-	7	9	11	-	2	0	0	-	0	2	1	-	2-8	3-5	17,565
22	3/4 @ PIT	L, 4-3	9-12-1	7	12	9	-	11	9	12	-	0	2	1	-	1	0	3	-	0-1	3-3	18,656
23	3/5 @ NJD	W, 5-2	10-12-1	4	10	11	-	10	4	13	-	1	2	2	-	0	0	2	-	0-2	1-2	15,229
26	3/12 @ FLA	W, 3-2	11-14-1	3	3	7	-	17	13	9	-	2	0	1	-	0	2	0	-	1-2	4-4	15,174
30	3/20 @ TOR	L, 4-2	13-16-1	6	11	11	-	8	10	8	-	0	0	2	-	1	3	0	-	0-4	2-2	19,433
31	3/23 @ OTT	L, 5-3	13-17-1	8	14	10	-	15	7	10	-	0	0	3	-	4	0	1	-	0-4	1-2	20,016
32	3/24 @ WPG	L, 3-2	13-18-1	12	7	6	-	8	9	7	-	0	1	1	-	1	2	0	-	1-5	2-3	15,004
36	4/4 @ CAR	W, 5-0	16-18-2	9	13	8	-	16	12	17	-	0	3	2	-	0	0	0	-	0-1	1-2	17,042
37	4/6 @ NYI	L, 4-2	16-19-2	7	8	6	-	12	4	12	-	0	1	1	-	1	1	2	-	0-3	1-1	16,170
38	4/7 @ WSH	L, 4-2	16-20-2	10	9	11	-	13	13	12	-	1	1	0	-	0	3	1	-	1-2	2-2	18,506
41	4/13 @ WSH	L, 6-5*	17-21-3	6	21	11	2	20	10	14	4	0	2	3	0	3	2	0	1	0-2	2-4	18,506
42	4/14 @ BUF	L, 3-1	17-22-3	7	15	11	-	10	8	4	-	0	1	0	-	1	2	0	-	0-1	2-3	18,991
43	4/16 @ WPG	L, 4-3**	17-22-4	11	4	10	2	13	11	8	4	1	0	2	0	1	2	0	0	0-1	2-3	15,004
44	4/18 @ MTL	L, 4-3	17-23-4	10	11	13	-	10	13	12	-	0	1	1	-	0	2	1	-	1-2	2-4	21,273
47	4/25 @ BOS	L, 2-0	18-25-4	9	9	12	-	4	8	12	-	0	0	0	-	0	2	0	-	0-3	1-1	17,565



BE THE THUNDER™

HOME & AWAY INDIVIDUAL STATISTICS

POS	NO.	PLAYER	SHOTS FOR					SHOTS AGAINST GOALS FOR					GOALS AGAINST				
			GP	G	A	P	+/-	GP	G	A	P	+/-	GP	G	A	P	+/-
RW	26	Martin St. Louis	24	7	25	34	7	24	8	18	26	-7	48	17	43	60	0
C	91	Steven Stamkos	24	18	16	34	7	24	11	12	23	-11	48	29	28	57	-4
RW	16	Teddy Purcell	24	7	16	23	6	24	4	9	13	-7	48	11	25	36	-1
C	4	Vincent Lecavalier	18	6	11	17	-1	21	4	11	15	-4	39	10	22	32	-5
D	25	Matt Carle	24	3	9	12	1	24	2	8	10	0	48	5	17	22	1
LW	67	Benoit Pouliot	16	1	8	9	5	18	7	4	11	3	34	8	12	20	8
D	77	Victor Hedman	22	4	9	13	10	22	0	7	7	-9	44	4	16	20	1
C	17	Alex Killorn	18	3	4	7	-5	20	4	8	12	-1	38	7	12	19	-6
D	6	Sami Salo	24	2	9	11	10	22	0	6	6	-5	46	2	15	17	5
C	11	Tom Pyatt	21	4	3	7	1	22	4	5	9	4	43	8	8	16	5
C	44	Nate Thompson	23	4	4	8	0	22	3	4	7	-2	45	7	8	15	-2
D	2	Eric Brewer	24	3	2	5	7	24	1	6	7	-4	48	4	8	12	3
RW	71	Richard Panik	11	0	2	2	-8	14	5	2	7	6	25	5	4	9	-2
LW	12	Ryan Malone	15	2	5	7	-1	9	1	0	1	-2	24	6	2	8	-3
RW	19	B.J. Crombeen	22	0	5	5	5	22	1	2	3	-1	44	1	7	8	4
D	3	Keith Aulie	23	0	4	4	-3	22	2	1	3	4	45	2	5	7	1
C	63	Tyler Johnson	8	1	2	3	2	6	2	1	3	1	14	3	3	6	3
D	75	Radko Gudas	10	1	1	2	4	12	1	2	3	-1	22	2	3	5	3
LW	74	Ondrej Palat	8	2	0	2	2	6	0	2	2	3	14	2	2	4	5
C	42	Dana Tyrell	10	1	3	4	0	11	0	0	0	-3	21	1	3	4	-3
LW	76	Pierre-Cedric Labrie	8	1	0	1	2	11	1	1	2	1	19	2	1	3	2
RW	14	Brett Connolly	2	1	0	1	-2	3	0	0	0	-1	5	1	0	1	-3
D	29	Brendan Mikkelson	0	0	0	0	0	4	0	1	1	1	4	0	1	1	1
D	8	Mark Barberio	2	0	0	0	-2	0	0	0	0	0	2	0	0	0	-2
LW	10	Mike Angelidis	1	0	0	0	0	0	0	0	0	0	1	0	0	0	0
D	62	Andrei Sustr	2	0	0	0	1	0	0	0	0	0	2	0	0	0	1
D	55	Matt Taormina	0	0	0	0	0	2	0	0	0	-1	2	0	0	0	-1
D	28	Mathieu Roy	1	0	0	0	-1	0	0	0	0	0	1	0	0	0	-1
RW	34	JT Wyman	0	0	0	0	0	1	0	0	0	-1	1	0	0	0	-1
D	15	Brian Lee	13	0	0	0	-14	9	0	0	0	1	22	0	0	0	-13

HOME & AWAY GOALTENDING STATISTICS

HOME

NO.	GOALTENDER	GP	MIN	GAA	W	L	OT	SO	GA	SHOTS	SV%
39	Anders Lindback	13	779	2.62	7	5	0	0	34	378	.910
32	Mathieu Garon	7	425	2.40	3	3	0	0	17	176	.903
30	Ben Bishop	3	180	3.33	2	1	0	0	10	102	.907
30	Cedrick Desjardins	1	59	4.07	0	1	0	0	4	29	.862

AWAY

NO.	GOALTENDER	GP	MIN	GAA	W	L	OT	SO	GA	SHOTS	SV%
39	Anders Lindback	11	525	3.31	3	5	0	0	29	264	.890
32	Mathieu Garon	11	485	3.34	2	6	1	0	27	251	.892
30	Ben Bishop	6	322	2.86	1	3	1	1	15	200	.915
30	Cedrick Desjardins	2	101	2.38	0	2	0	0	4	44	.909

2012-2013 SEASON SUMMARY

Overall record	18-26-4
Home record	12-10-2
Road record	6-16-2
Scoring first	13-6-0
Opponent scoring first	5-20-4
Leading after 1 period	13-3-0
Trailing after 1 period	2-13-3
Tied after 1 period	3-10-1
Leading after 2 periods	11-3-0
Trailing after 2 periods	4-13-1
Tied after 2 periods	5-3-0
Outshooting opponent	7-9-2
Outshot by opponent	10-15-2
Even shots	1-2-0

MARGIN OF SCORES

	HOME	ROAD	TOTAL
	W-L-OT	W-L-OT	W-L-OT
1-goal games	3-6-2	2-6-2	5-12-4
2-goal games	3-3	0-8	3-11
3-goal or more games	6-1	4-2	10-3

LONGEST TEAM STREAKS

	WINNING	WITH A POINT	LOSING
Overall	5 (1/22/13 - 2/1/13)	5 (1/22/13 - 2/1/13)	5 (2/24/13 - 3/4/13)
Home	4 (1/25/13 - 2/1/13)	4 (1/25/13 - 2/1/13)	2 (3/7/13 - 3/9/13)
Away	2 (3/5/13 - 3/12/13)	2 (3/5/13 - 3/12/13)	3 (2x, Last: 3/20/13 - 3/24/13)

RECORD BY CONFERENCE

	RECORD	PTS
vs. Eastern Conference	18-26-4	40
vs. Western Conference	0-0-0	0

RECORD BY DIVISION

DIVISION	W-L-OT	PTS
VS. Atlantic	4-11-0	8
VS. Northeast	5-9-1	11
VS. Southeast	9-6-3	21
VS. Central	0-0-0	0
VS. Northwest	0-0-0	0
VS. Pacific	0-0-0	0

RECORD BY MONTH

MONTH	W-L-OT	PTS
October	0-0-0	0
November	0-0-0	0
December	0-0-0	0
January	5-1-0	10
February	4-9-1	9
March	6-8-0	12
April	3-8-3	9
TOTALS	18-26-4	40

RECORD BY DAY

DAY	W-L-OT	PTS
Monday	1-2-0	2
Tuesday	7-2-3	17
Wednesday	1-1-0	2
Thursday	1-9-0	2
Friday	3-0-0	6
Saturday	4-6-1	9
Sunday	1-6-0	2

VS. EASTERN CONFERENCE

ATLANTIC	GP	W	L	OTL	PTS
New Jersey	3	2	1	0	4
NY Islanders	3	0	3	0	0
NY Rangers	3	0	3	1	0
Philadelphia	3	2	1	0	4
Pittsburgh	3	0	3	0	0
NORTHEAST	GP	W	L	OTL	PTS
Boston	3	0	3	0	0
Buffalo	3	1	2	0	2
Montreal	3	0	2	1	1
Ottawa	3	2	1	0	4
Toronto	3	2	1	1	4
SOUTHEAST	GP	W	L	OTL	PTS
Carolina	5	4	1	0	8
Florida	5	3	1	1	7
Washington	4	1	2	1	8
Winnipeg	4	1	2	1	7

VS. WESTERN CONFERENCE

CENTRAL	GP	W	L	OTL	PTS
Chicago	0	0	0	0	0
Columbus	0	0	0	0	0
Detroit	0	0	0	0	0
Nashville	0	0	0	0	0
St. Louis	0	0	0	0	0
NORTHWEST	GP	W	L	OTL	PTS
Calgary	0	0	0	0	0
Colorado	0	0	0	0	0
Edmonton	0	0	0	0	0
Minnesota	0	0	0	0	0
Vancouver	0	0	0	0	0
PACIFIC	GP	W	L	OTL	PTS
Anaheim	0	0	0	0	0
Dallas	0	0	0	0	0
Los Angeles	0	0	0	0	0
Phoenix	0	0	0	0	0
San Jose	0	0	0	0	0



GOALS BY PERIOD

	1	2	3	OT	T	AVG.
Lightning	35	45	66	1	147	3.1
Opponents	41	56	49	1	147	3.1

SHOTS BY PERIOD

	1	2	3	OT	T	AVG.
Lightning	395	455	460	13	1323	27.6
Opponents	500	491	442	18	1451	30.2

POWER PLAY

	G	ATT.	PCT.
Overall	31	163	19.02 (13th NHL)
Home	22	91	24.2 (5th NHL)
Road	9	72	12.5 (24th NHL)

4 SHORT HANDED GOALS ALLOWED (18th NHL)

PENALTY KILL

	G	ATT.	PCT.
Overall	30	155	80.65 (17th NHL)
Home	14	77	81.8 (18th NHL)
Road	16	78	79.5 (14th NHL)

0 SHORT HANDED GOALS SCORED (29th NHL)

SHUTOUTS

FOR

DATE	OPPONENT	FINAL SCORE	SAVES	GOALTENDER
4/4/13	Carolina	5-0	45	Bishop

against

DATE	OPPONENT	FINAL SCORE	SAVES	GOALTENDER
4/25/13	Boston	0-2	26	Rask
3/14/13	NY Islanders	0-2	18	Nabokov

PENALTY SHOTS

FOR

DATE	OPPONENT	FINAL SCORE	PLAYER	GOALTENDER	RESULT
4/27/13	Florida	3-5	Pouliot	Markstrom	Unsuccessful

AGAINST

DATE	OPPONENT	FINAL SCORE	PLAYER	GOALTENDER	RESULT
3/29/13	New Jersey	5-4	Kostopoulos	Garon	Successful

SITUATIONAL GOALS

	FOR	AGAINST
5 on 5	108	100
5 on 4	24	4
5 on 3	6	0
4 on 4	4	5
4 on 3	1	0
3 on 3	0	0
3 on 4	0	2
3 on 5	0	5
4 on 5	0	23
Empty Net	4	7
Pen. Shot	0	1
TOTALS	147	147

PENALTIES

GP	MIN	AVG./RANK
48	577	12.0 (20th NHL)

HAT TRICKS

FOR

DATE	PLAYER	OPPONENT	FINAL SCORE	GOALTENDER
4/24/13	St. Louis	Toronto	5-2	Bishop

AGAINST

DATE	PLAYER	OPPONENT	FINAL SCORE	GOALTENDER
None				

OVERTIME/SHOOTOUT

OVERTIME

	HOME	ROAD	TOTAL
Overtime Record - This Season	0-0	1-1	1-1
Overtime Record - Franchise	51-47-59	50-56-67	101-117-112

SHOOTOUT

	HOME	ROAD	TOTAL
Shootout Record - This Season	1-2	0-1	1-3
Shootout Record - Franchise	19-21	16-15	35-36

OVERTIME/SHOOTOUT DECISIONS

FOR

DATE	OPPONENT	GOAL SCORER	TIME	FINAL SCORE	W GOALTENDER	L GOALTENDER
3/29/13	New Jersey	Purcell	SO	5-4	Garon	Brodeur
2/16/13	Florida	Pouliot	1:19	6-5	Lindback	Theodore

AGAINST

DATE	OPPONENT	GOAL SCORER	TIME	FINAL SCORE	W GOALTENDER	L GOALTENDER
4/16/13	Winnipeg	Santorelli	SO	3-4	Pavelec	Bishop
4/13/13	Washington	Green	2:59	5-6	Holtby	Garon
4/2/13	Florida	Mueller	SO	2-3	Markstrom	Garon
2/12/13	Montreal	Desharnais	SO	3-4	Price	Lindback

SPECIAL TEAMS SCORING

	EVEN STRENGTH			POWER PLAY			SHORT HANDED		
	G	A	PTS	G	A	PTS	G	A	PTS
Martin St Louis	14	26	40	3	17	20	0	0	0
Steven Stamkos	19	20	39	10	8	18	0	0	0
Teddy Purcell	8	15	23	3	10	13	0	0	0
Vincent Lecavalier	5	18	23	5	4	9	0	0	0
Sami Salo	1	9	10	1	6	7	0	0	0
Matthew Carle	3	14	17	2	3	5	0	0	0
Alex Killorn	6	10	16	1	2	3	0	0	0
Benoit Pouliot	8	9	17	0	3	3	0	0	0
Ryan Malone	4	2	6	2	0	2	0	0	0
Richard Panik	4	3	7	1	1	2	0	0	0
Victor Hedman	4	14	18	0	2	2	0	0	0
Eric Brewer	3	8	11	1	0	1	0	0	0
Brett Connolly	0	0	0	1	0	1	0	0	0
Mark Barberio	0	0	0	0	0	0	0	0	0
Brian Lee	0	0	0	0	0	0	0	0	0
Tyler Johnson	3	3	6	0	0	0	0	0	0
Brendan Mikkelsen	0	1	1	0	0	0	0	0	0
Matt Taormina	0	0	0	0	0	0	0	0	0
Tom Pyatt	8	8	16	0	0	0	0	0	0
Mike Angelidis	0	0	0	0	0	0	0	0	0
Radko Gudas	2	3	5	0	0	0	0	0	0
B.J. Crombeen	1	7	8	0	0	0	0	0	0
Keith Aulie	2	5	7	0	0	0	0	0	0
Ondrej Palat	2	2	4	0	0	0	0	0	0
Nate Thompson	7	8	15	0	0	0	0	0	0
Dana Tyrell	1	3	4	0	0	0	0	0	0
Andrej Sustr	0	0	0	0	0	0	0	0	0
Mathieu Roy	0	0	0	0	0	0	0	0	0
Pierre-Cedric Labrie	2	1	3	0	0	0	0	0	0
JT Wyman	0	0	0	0	0	0	0	0	0





2012-2013 SEASON HIGHS & LOWS

INDIVIDUAL	IN 2012-2013	
Most Goals, Game	3	St. Louis (4/24 vs. TOR)
Most Assists, Game	4	St. Louis (1/27 vs. PHI)
Most Points, Game	4	St. Louis (1/27 vs. PHI)
Most Goals, Period	3	St. Louis (4/24 vs. TOR, P3)
Most Assists, Period	3	Multiple Players, Last: St. Louis (1/27 vs. PHI, P1)
Most Points, Period	3	Multiple Players, Last: St. Louis (1/27 vs. PHI, P1)
Most Shots, Game	8	Stamkos (2/26 vs. BUF)
Most PIM, Game	22	Crombeen (3/23 at OTT)
Most Ice Time, Game	30:06	Carle (3/18 vs. PHI)
Best Plus-Minus Rating, Game	+5	Multiple Players, Last: Stamkos (4/24 vs. TOR)
Most Power-Play Goals, Game	2	Purcell (4/11 vs. PIT)
Consecutive Games with a Goal	6	Stamkos (2/16-2/26)
Consecutive Games with an Assist	5	Multiple Players, Last: Carle (3/29-4/7)
Consecutive Games with a Point	10	Stamkos (2/16-3/4, 10 G, 6 A, 16 P)

TEAM	IN 2012-2013	
Most Goals Scored, Period	4	2/23 vs. CAR, P3
Most Goals Scored, Game	8	2/1 vs. WPG
Most Goals Allowed, Period	4	3/23 at OTT, P1
Most Goals Allowed, Game	6	4/11 vs. PIT
Most Power-Play Goals For, Game	3	Multiple Times, Last: (4/11 vs. PIT)
Most Power-Play Goals Allowed, Game	3	4/11 vs. PIT
Most Power-Plays For, Game	8	3/2 at BOS
Most Power-Plays Against, Game	7	Multiple Times, Last: (2/12 vs. MTL)
Most Shots, Period	21	4/13 at WSH, P2
Most Shots, Game	41	4/2 vs. FLA
Fewest Shots, Period	2	3/9 vs. MTL
Fewest Shots, Game	13	3/12 at FLA
Most Shots Allowed, Period	20	Multiple Times, Last: (4/13 at WSH, P1)
Most Shots Allowed, Game	45	4/4 at CAR
Most Blocks, Game	26	1/27 vs. PHI
Fewest Blocks, Game	5	2/7 at NJD
Fewest Shots Allowed, Period	4	Multiple Times, Last: (4/25 at BOS, P1)
Fewest Shots Allowed, Game	14	3/26 vs. BUF
Most Lightning PIM, Game	37	Multiple Times, Last: (4/11 vs. PIT)
Fewest Lightning PIM Game	2	Multiple Times, Last: (3/14 vs. NYI)
Largest Margin of Victory	5	Multiple Times, Last: (4/4 at CAR)
Largest Margin of Defeat	4	2/10 at NYR

2012-2013 LIGHTNING RECORD WHEN...

Tampa Bay has 10-19 shots:	2-3-0	Opponent is shutout:	1-0-0
Tampa Bay has 20-29 shots:	10-12-2	Opponent scores one goal:	4-0-0
Tampa Bay has 30-39 shots:	6-11-0	Opponent scores two goals:	7-6-0
Tampa Bay has 40+ shots:	0-0-2	Opponent scores three goals:	2-6-1
		Opponent scores four goals:	2-10-2
Opponent has 10-19 shots:	1-0-0	Opponent scores five or more goals:	1-5-1
Opponent has 20-29 shots:	8-15-1		
Opponent has 30-39 shots:	8-8-3	Tampa Bay scores on the power play:	11-9-1
Opponent has 40+ shots:	1-3-0	Opponent scores on the power play:	7-17-3
		Tampa Bay fails to score on the power play:	7-12-4
Tampa Bay has more penalties than opponent:	5-10-3	Opponent fails to score on the power play:	11-14-0
Opponent has more penalties:	9-14		
Penalties are even:	3-3-1	Playing on Monday:	1-2-0
		Playing on Tuesday:	7-2-3
Tampa Bay is shutout:	0-2-0	Playing on Wednesday:	1-1-0
Tampa Bay scores one goal:	0-6-0	Playing on Thursday:	1-9-0
Tampa Bay scores two goals:	1-10-1	Playing on Friday:	3-0-0
Tampa Bay scores three goals:	2-8-2	Playing on Saturday:	4-6-1
Tampa Bay scores four goals:	4-0-0	Playing on Sunday:	1-6-0
Tampa Bay scores five or more goals:	11-0-1		
		First game of back-to-back:	5-7-0
		Second game of back-to-back:	6-5-1

INJURIES

PLAYER	DATE	MAN-GAMES LOST	INJURY
Matt Taormina	January 19 - February 24	18 Games Lost	Upper Body
Ryan Malone	February 10 - March 5	13 Games Lost	Lower Body
	March 20 - April 9	9 Games Lost	Shoulder
Sami Salo	February 28 - March 2	2 Games Lost	Lower Body
Vincent Lecavalier	March 14 - April 2	9 Games Lost	Ankle
B.J. Crombeen	March 24 - March 26	2 Games Lost	Lower Body
Benoit Pouliot	March 4 - March 24	11 Games Lost	Upper Body
P.C. Labrie	March 26 - April 7	6 Games Lost	Upper Body
	April 13 - 14	2 Games Lost	Upper Body
Mathieu Garon	March 7 - March 9	2 Games Lost	Lower Body
Anders Lindback	March 23 - April 21	14 Games Lost	Ankle
Victor Hedman	April 6 - April 11	4 Games Lost	Lower Body
TOTAL		92 GAMES LOST	



BE THE **THUNDER**™

2012-2013 TRANSACTIONS

JANUARY 17:	Reassigned Tyler Johnson, Radko Gudas and Mark Barberio to Syracuse
JANUARY 18:	Reassigned J.T. Wyman, Kyle Wilson and Mike Angelidis to Syracuse
JANUARY 21:	Acquired J.F. Jacques from the Florida Panthers in exchange for future considerations
FEBRUARY 10:	Recalled Alex Killorn from Syracuse; reassigned Dana Tyrell to the Crunch
FEBRUARY 11:	Recalled Richard Panik from Syracuse
FEBRUARY 14:	Assigned Brendan Mikkelsen and P.C. Labrie to Syracuse on conditioning assignment
FEBRUARY 14:	Acquired Cedrick Desjardins from the Montreal Canadiens in exchange for Dustin Tokarski
FEBRUARY 27:	Recalled Brendan Mikkelsen and P.C. Labrie from Syracuse after conditioning stint
MARCH 1:	Reassigned Richard Panik to Syracuse
MARCH 3:	Recalled Ondrej Palat from Syracuse
MARCH 5:	Recalled Cedrick Desjardins from Syracuse
MARCH 11:	Recalled Radko Gudas from Syracuse; reassigned Brendan Mikkelsen to the Crunch
MARCH 11:	Acquired Dan Sexton from Anaheim in exchange for Kyle Wilson
MARCH 15:	Placed Adam Hall on waivers (claimed by Carolina)
MARCH 16:	Recalled Dana Tyrell from Syracuse
MARCH 21:	Recalled Cedrick Desjardins and Richard Panik from Syracuse
MARCH 21:	Agreed to terms with free agent defenseman Andrej Sustr
MARCH 23:	Signed Nate Thompson to a four-year contract extension
MARCH 24:	Relieved Guy Boucher of his coaching duties
MARCH 25:	Named Jon Cooper head coach
MARCH 26:	Reassigned Brian Lee to Syracuse
APRIL 1:	Signed forward Tanner Richard and defenseman Luke Witkowski to entry-level contracts
APRIL 1:	Recalled Mike Angelidis from Syracuse; reassigned Dana Tyrell to the Crunch
APRIL 1:	Signed B.J. Crombeen to a two-year contract extension
APRIL 2:	Acquired Adam Hall, along with a seventh-round selection in the 2013 from the Carolina Hurricanes for Marc-Andre Bergeron
APRIL 2:	Placed Adam Hall on waivers (claimed by Philadelphia)
APRIL 3:	Recalled Dana Tyrell and Brett Connolly from Syracuse; reassigned Ondrej Palat, Richard Panik, Mike Angelidis and Andrej Sustr to the Crunch
APRIL 3:	Acquired Ben Bishop from the Ottawa Senators in exchange for Cory Conacher and a fourth-round selection in the 2013 NHL Entry Draft
APRIL 6:	Recalled Matt Taormina from Syracuse
APRIL 8:	Recalled Mark Barberio from Syracuse; reassigned Matt Taormina to the Crunch
APRIL 12:	Reassigned Tyler Johnson and Brett Connolly to Syracuse
APRIL 14:	Recalled J.T. Wyman from Syracuse; reassigned Mark Barberio to the Crunch
APRIL 15:	Signed Ben Bishop to a two-year contract extension
APRIL 16:	Reassigned J.T. Wyman to Syracuse
APRIL 23:	Signed free agent defenseman Mathieu Roy to a one-year contract
APRIL 26:	Reassigned Richard Panik and Radko Gudas to Syracuse

2012-2013 LIGHTNING FULL SEASON WIN / LOSS RECORD

JANUARY						
SUN	MON	TUES	WED	THUR	FRI	SAT
		1	2	3	4	5
6	7	8	9	10	11	12
13	14	15	16	17	18	19 WSH
20	21 NYI	22 CAR	23	24	25 OTT	26
27 PHI	28	29 FLA	30	31		

FEBRUARY						
SUN	MON	TUES	WED	THUR	FRI	SAT
					1 WPG	2 NYI
3	4	5 PHI	6	7 NJD	8	9
10 NYR	11	12 MTL	13	14 WSH	15	16 FLA
17	18	19 TOR	20	21 BOS	22	23 CAR
24 PIT	25	26 BUF	27	28 NYR		

MARCH						
SUN	MON	TUES	WED	THUR	FRI	SAT
				1	2 BOS	
3	4 PIT	5 NJD	6	7 WPG	8	9 MTL
10	11	12 FLA	13	14 NYI	15	16 CAR
17	18 PHI	19	20 TOR	21	22	23 OTT
24 WPG	25	26 BUF	27	28	29 NJD	30
31						

APRIL						
SUN	MON	TUES	WED	THUR	FRI	SAT
	1	2 FLA	3	4 CAR	5	6 NYI
7 WSH	8	9 OTT	10	11 PIT	12	13 WSH
14 BUF	15	16 WPG	17	18 MTL	19	20
21 CAR	22	23	24 TOR	25 BOS	26	27 FLA
28	29	30				

- Home
- Win
- Away
- Loss
- Overtime / Shootout Loss



2013-2014 MEDIA GUIDE

 BE THE **THUNDER**



HISTORY & RECORDS

SEASON RECORDS

OVERALL

SEASON	GP	W	L	T	OTL	PTS	PCT	GF	GA	FINISH, PLAYOFF RESULT
2012-13	48	18	26	-	4	40	0.417	148	150	4th, Southeast, Out of Playoffs
2011-12	82	38	36	-	8	84	0.512	235	281	3rd, Southeast, Out of Playoffs
2010-11	82	46	25	-	11	103	0.628	241	234	2nd, Southeast, Conf. Finals
2009-10	82	34	36	-	12	80	0.488	213	253	4th, Southeast, Out of Playoffs
2008-09	82	24	40	-	18	66	0.402	207	269	5th, Southeast, Out of Playoffs
2007-08	82	31	42	-	9	71	0.433	221	266	5th, Southeast, Out of Playoffs
2006-07	82	44	33	-	5	93	0.567	243	259	2nd, Southeast, Conf. Quarterfinals
2005-06	82	43	33	-	6	92	0.561	246	256	2nd, Southeast, Conf. Quarterfinals
2004-05	Did Not Play									
2003-04	82	46	22	8	6	106	0.646	245	192	1st, Southeast, Won Stanley Cup
2002-03	92	36	25	16	5	93	0.567	219	210	1st, Southeast, Conf. Semifinals
2001-02	82	27	40	11	4	69	0.421	178	219	3rd, Southeast, Out of Playoffs
2000-01	82	24	47	6	5	59	0.36	201	280	5th, Southeast, Out of Playoffs
1999-00	82	19	47	9	7	54	0.329	204	310	4th, Southeast, Out of Playoffs
1998-99	82	19	54	9	-	47	0.287	179	292	4th, Southeast, Out of Playoffs
1997-98	82	17	55	10	-	44	0.268	151	269	7th, Atlantic, Out of Playoffs
1996-97	82	32	40	10	-	74	0.451	217	247	6th, Atlantic, Out of Playoffs
1995-96	82	38	32	12	-	88	0.537	238	248	5th, Atlantic, Conf Quarterfinals
1994-95	48	17	28	3	-	37	0.385	120	144	6th, Atlantic, Out of Playoffs
1993-94	84	30	43	11	-	71	0.423	224	251	7th, Atlantic, Out of Playoffs
1992-93	84	23	54	7	-	53	0.315	245	332	6th, Norris, Out of Playoffs
Totals	1576	606	758	112	96	1424	0.452	4172	4959	

HOME

SEASON	GP	W	L	T	OTL	PTS	PCT
2012-13	24	12	10	-	2	26	0.542
2011-12	41	25	14	-	2	52	0.634
2010-11	41	25	11	-	5	55	0.671
2009-10	41	21	14	-	6	48	0.585
2008-09	41	12	18	-	11	35	0.427
2007-08	41	20	18	-	3	43	0.524
2006-07	41	22	18	-	1	45	0.549
2005-06	41	25	14	-	2	52	0.634
2004-05	Did Not Play						
2003-04	41	24	10	4	3	55	0.671
2002-03	41	22	9	7	3	54	0.659
2001-02	41	16	17	5	3	40	0.488
2000-01	41	17	19	3	2	39	0.476
1999-00	41	13	20	4	4	34	0.415
1998-99	41	12	25	4	-	28	0.341
1997-98	41	11	23	7	-	29	0.354
1996-97	41	15	18	8	-	38	0.463
1995-96	41	22	14	5	-	49	0.598
1994-95	24	10	14	0	-	20	0.417
1993-94	42	14	22	6	-	34	0.405
1992-93	42	12	27	3	-	27	0.321
TOTALS	788	350	335	56	47	803	0.510

AWAY

SEASON	GP	W	L	T	OTL	PTS	PCT
2012-13	24	6	16	-	2	14	0.292
2011-12	41	13	22	-	6	32	0.390
2010-11	41	21	14	-	6	48	0.585
2009-10	41	13	22	-	6	32	0.390
2008-09	41	12	22	-	7	31	0.378
2007-08	41	11	24	-	6	28	0.341
2006-07	41	22	15	-	4	48	0.585
2005-06	41	18	19	-	4	40	0.488
2004-05	Did Not Play						
2003-04	41	22	12	4	3	51	0.622
2002-03	41	14	16	9	2	39	0.476
2001-02	41	11	23	6	1	29	0.354
2000-01	41	7	28	3	3	20	0.244
1999-00	41	6	27	5	3	20	0.244
1998-99	41	7	29	5	-	19	0.232
1997-98	41	6	32	3	-	15	0.183
1996-97	41	17	22	2	-	36	0.439
1995-96	41	16	18	7	-	39	0.476
1994-95	24	7	14	3	-	17	0.354
1993-94	42	16	21	5	-	37	0.440
1992-93	42	11	27	4	-	26	0.310
TOTALS	788	256	423	56	53	621	0.394

AGAINST EASTERN CONFERENCE

SEASON	GP	W	L	T	OTL	PTS	PCT
2012-13	48	18	26	-	4	40	0.488
2011-12	64	29	29	-	6	64	0.500
2010-11	64	36	19	-	9	81	0.633
2009-10	64	28	29	-	7	63	0.492
2008-09	64	18	31	-	15	51	0.398
2007-08	72	27	36	-	9	63	0.438
2006-07	72	39	29	-	4	82	0.569
2005-06	72	36	30	-	6	78	0.542
2004-05	Did Not Play						
2003-04	64	38	19	5	2	83	0.648
2002-03	60	26	18	12	4	68	0.567
2001-02	60	15	33	9	3	42	0.350
2000-01	60	19	32	5	4	47	0.392
1999-00	59	14	35	5	5	38	0.322
1998-99	57	12	37	8	-	32	0.281
1997-98	56	10	38	8	-	28	0.250
1996-97	56	20	29	7	-	47	0.420
1995-96	56	25	23	8	-	58	0.518
1994-95	48	17	28	3	-	37	0.385
1993-94	58	20	29	9	-	49	0.422
1992-93	26	7	16	3	-	17	0.327
TOTALS	1173	454	566	82	78	1068	0.455

AGAINST WESTERN CONFERENCE

SEASON	GP	W	L	T	OTL	PTS	PCT
2012-13	0	0	0	-	0	0	0.000
2011-12	18	9	7	-	2	20	0.556
2010-11	18	10	6	-	2	22	0.611
2009-10	18	6	7	-	5	17	0.472
2008-09	18	6	9	-	3	15	0.417
2007-08	10	4	6	-	0	8	0.400
2006-07	10	5	4	-	1	11	0.550
2005-06	10	7	3	-	0	14	0.700
2004-05	Did Not Play						
2003-04	18	8	3	3	4	23	0.639
2002-03	22	10	7	4	1	25	0.568
2001-02	22	12	7	2	1	27	0.614
2000-01	22	5	15	1	1	12	0.273
1999-00	23	5	12	4	2	16	0.348
1998-99	25	7	17	1	-	15	0.300
1997-98	26	7	17	2	-	16	0.308
1996-97	26	12	11	3	-	27	0.519
1995-96	26	13	9	4	-	30	0.577
1994-95	-	-	-	-	-	-	-
1993-94	26	10	14	2	-	22	0.423
1992-93	58	16	38	4	-	36	0.310
TOTALS	396	152	192	30	22	356	0.449



BE THE THUNDER™

AGAINST OWN DIVISION

SEASON	GP	W	L	T	OTL	PTS	PCT
2012-13	18	9	6	-	3	21	0.583
2011-12	24	13	7	-	4	30	0.625
2010-11	24	14	6	-	4	32	0.667
2009-10	24	13	10	-	1	27	0.563
2008-09	24	5	15	-	4	14	0.292
2007-08	32	12	17	-	3	27	0.422
2006-07	32	19	11	-	2	40	0.625
2005-06	32	16			5	37	0.578
2004-05			Did Not Play				
2003-04	24	13	8	3	0	29	0.604
2002-03	20	10	4	5	1	26	0.650
2001-02	20	7	10	3	0	17	0.425
2000-01	20	9	8	0	3	21	0.525
1999-00	20	2	15	3	0	7	0.175
1998-99	15	2	10	3	-	7	0.233
1997-98	32	7	21	4	-	18	0.281
1996-97	32	14	13	5	-	33	0.516
1995-96	32	13	13	6	-	32	0.500
1994-95	24	7	14	3	-	17	0.354
1993-94	30	5	20	5	-	15	0.250
1992-93	37	7	26	4	-	18	0.243
TOTALS	516	197	245	44	30	468	0.453

AGAINST OTHER DIVISIONS

SEASON	GP	W	L	T	OTL	PTS	PCT
2012-13	30	9	20	-	1	19	0.317
2011-12	58	25	29	-	4	54	0.466
2010-11	58	32	19	-	7	71	0.612
2009-10	58	21	26	-	11	53	0.457
2008-09	40	13	16	-	11	37	0.463
2007-08	50	19	25	-	6	44	0.440
2006-07	50	25	22	-	3	53	0.530
2005-06	50	27	22	-	1	55	0.550
2004-05			Did Not Play				
2003-04	58	33	14	5	6	77	0.663
2002-03	62	26	21	11	4	67	0.540
2001-02	62	20	30	8	4	52	0.419
2000-01	62	15	39	6	2	38	0.306
1999-00	62	17	32	6	7	47	0.379
1998-99	67	17	44	6	-	40	0.299
1997-98	50	10	34	6	-	26	0.260
1996-97	50	18	27	5	-	41	0.410
1995-96	50	25	19	6	-	56	0.560
1994-95	24	10	14	0	-	20	0.417
1993-94	54	25	23	6	-	56	0.519
1992-93	47	16	28	3	-	35	0.372
TOTALS	1042	403	504	68	67	941	0.452

RECORD BY MONTH

SEASON	OCT	NOV	DEC	JAN	FEB	MAR	APR	MAY
2012-13	-	-	-	5-1-0	4-9-1	6-8-0	3-8-3	-
2011-12	5-4-2	6-7-0	6-6-1	5-6-1	7-5-2	7-7-1	2-1-1	-
2010-11	7-2-1	7-6-2	8-3-2	9-4-0	6-3-2	5-6-4	4-1-0	-
2009-10	4-3-4	6-4-4	5-8-2	7-6-1	4-3-0	5-10-1	3-2-0	-
2008-09	3-3-3	3-7-4	4-6-3	7-7-0	3-7-2	4-6-5	0-4-1	-
2007-08	5-5-1	5-8-1	5-8-1	6-5-2	5-5-2	5-8-2	0-3-0	-
2006-07	5-6-0	8-5-2	5-8-0	9-4-0	9-2-2	7-7-0	1-1-1	-
2005-06	7-3-2	7-7-1	5-7-0	9-4-1	4-2-0	7-6-1	4-4-1	-
2004-05				Did Not Play				
2003-04	6-0-1-0	5-4-3-1	4-9-2-0	11-3-0-2	9-1-1-2	10-4-1-1	1-1-0-0	-
2002-03	7-1-2-0	5-6-1-1	5-6-2-2	5-6-2-1	5-3-3-1	8-1-6-0	1-2-0-0	-
2001-02	4-6-1-0	6-6-0-1	5-6-2-1	4-9-2-0	1-3-1-1	5-5-4-1	2-5-1-0	-
2000-01	2-6-1-1	6-5-1-1	4-7-3-0	2-12-0-1	2-8-1-0	8-6-0-1	0-3-0-1	-
1999-00	3-5-1-1	5-6-1-1	2-6-3-1	2-10-1-1	3-6-1-2	3-10-1-1	1-4-1-0	-
1998-99	4-6-1	2-8-1	3-10-1	2-9-1	2-8-1	4-9-1	2-4-3	-
1997-98	2-9-2	2-8-2	5-6-3	0-12-1	3-3-1	5-8-0	0-9-1	-
1996-97	5-4-1	2-10-1	5-5-3	6-5-1	6-6-1	5-8-1	3-2-2	-
1995-96	2-4-4	7-6-1	7-5-1	5-5-1	7-5-1	6-4-4	4-3-0	-
1994-95	-	-	-	3-3-0	5-6-2	5-8-0	4-10-1	0-1-0
1993-94	3-8-1	3-8-1	6-6-2	7-4-2	4-7-2	3-7-3	4-3-0	-
1992-93	4-7-1	6-8-1	4-8-0	3-10-1	2-7-2	3-9-0	1-5-2	-
TOTALS	78-82-16-15	91-119-13-19	88-120-22-13	107-125-12-8	91-99-17-17	111-137-21-18	40-75-11-8	0-1-0-0

RECORD BY DAY

SEASON	MON	TUE	WED	THU	FRI	SAT	SUN
2012-13	1-2-0	7-2-3	2-1-0	1-9-0	3-0-0	3-6-1	1-6-0
2011-12	2-6-1	8-8-1	1-3-0	7-7-4	5-1-1	13-9-1	2-2-0
2010-11	4-0-1	7-5-1	8-2-2	6-5-2	4-6-1	12-4-4	5-3-0
2009-10	5-3-0	5-7-1	2-5-1	7-6-4	4-2-2	9-8-4	2-5-0
2008-09	2-2-0	5-8-4	1-2-4	5-8-4	3-5-2	5-12-3	3-3-1
2007-08	0-4-1	8-4-1	3-8-1	9-12-1	3-1-1	8-12-4	0-1-0
2006-07	2-3-0	8-9-1	3-2-0	14-2-1	3-7-0	10-7-3	4-3-0
2005-06	6-4-1	5-8-2	4-2-0	9-5-1	5-6-1	11-6-0	3-2-1
2004-05				Did Not Play			
2003-04	3-1-1-2	5-9-2-0	3-0-1-1	14-3-1-2	5-2-1-1	14-6-0-0	2-1-2-0
2002-03	6-1-2-0	4-7-0-1	4-1-4-0	5-3-2-2	8-4-2-0	7-5-5-2	2-4-1-0
2001-02	3-3-3-0	2-6-4-1	4-7-0-0	5-6-0-0	3-7-2-0	5-8-0-2	5-3-2-1
2000-01	0-3-1-0	5-5-0-2	3-7-0-0	4-9-1-1	4-5-2-0	5-7-2-2	3-11-0-0
1999-00	2-3-1-0	2-8-2-1	1-5-2-1	4-7-0-2	3-6-1-0	6-11-3-1	1-7-0-2
1998-99	1-5-2	2-9-1	2-10-0	4-4-0	6-12-2	2-10-2	2-4-2
1997-98	3-7-1	0-4-1	7-14-2	1-6-1	1-8-1	5-12-3	0-4-1
1996-97	4-3-1	9-0-3	1-8-0	4-9-2	3-4-1	8-13-3	3-3-0
1995-96	5-2-1	3-4-1	10-2-3	4-3-3	7-4-0	6-10-2	3-7-2
1994-95	1-3-0	4-2-1	1-4-0	3-3-1	3-5-0	3-6-0	2-5-1
1993-94	3-3-0	4-5-1	6-9-2	6-6-0	2-3-0	7-11-2	2-6-6
1992-93	2-5-0	7-7-1	5-6-0	1-12-0	1-7-1	6-13-1	1-4-4
TOTALS	55-63-13-6	100-117-17-19	71-98-14-10	113-125-11-24	76-95-13-9	145-176-23-27	46-83-21-5

SPECIAL TEAMS

POWER PLAY OVERALL

YEAR	GAMES	G	ATT	PCT	RANK
2012-13	48	31	163	19.0	13th
2011-12	82	41	269	15.2	T-25th
2010-11	82	69	336	20.5	6th
2009-10	82	63	326	19.3	8th
2008-09	82	61	343	17.8	19th
2007-08	82	57	296	19.3	5th
2006-07	82	69	374	18.4	9th
2005-06	82	81	485	16.7	23rd
2004-05	Did Not Play				
2003-04	82	55	339	16.2	16th
2002-03	82	70	391	17.9	10th
2001-02	82	46	312	14.7	T-19th
2000-01	82	53	424	12.5	29th
1999-00	82	51	365	14.0	24th
1998-99	82	43	310	13.9	20th
1997-98	82	33	353	9.3	26th
1996-97	82	47	340	13.8	24th
1995-96	82	83	400	20.8	4th
1994-95	48	25	177	14.1	22nd
1993-94	84	57	388	14.7	24th
1992-93	84	74	424	17.5	20th

POWER PLAY HOME

YEAR	GAMES	G	ATT	PCT	RANK
2012-13	24	22	91	24.2	5th
2011-12	41	22	132	16.7	18th
2010-11	41	40	178	22.5	5th
2009-10	41	31	162	19.1	16th
2008-09	41	29	179	16.2	T-22nd
2007-08	41	35	163	21.5	4th
2006-07	41	34	186	18.3	T-16th
2005-06	41	39	238	16.4	T-23rd
2004-05	Did Not Play				
2003-04	41	29	182	15.9	23rd
2002-03	41	40	218	18.3	T-9th
2001-02	41	27	170	15.9	T-18th
2000-01	41	30	214	14.0	25th
1999-00	41	30	189	15.9	T-17th
1998-99	41	24	160	15.0	18th
1997-98	41	19	182	10.4	25th
1996-97	41	28	186	15.1	17th
1995-96	41	50	213	23.5	5th
1994-95	24	11	94	11.7	26th
1993-94	42	28	209	13.4	26th
1992-93	42	38	240	15.8	22nd

POWER PLAY AWAY

YEAR	GAMES	G	ATT	PCT	RANK
2012-13	24	9	72	12.5	T-23rd
2011-12	41	19	137	13.9	T-21st
2010-11	41	29	158	18.4	9th
2009-10	41	32	164	19.5	8th
2008-09	41	32	164	19.5	12th
2007-08	41	22	133	16.5	T-22nd
2006-07	41	35	188	18.6	9th
2005-06	41	42	247	17.0	13th
2004-05	Did Not Play				
2003-04	41	26	157	16.5	10th
2002-03	41	30	173	17.3	12th
2001-02	41	19	142	13.4	22nd
2000-01	41	23	210	11.0	T-27th
1999-00	41	21	176	11.9	26th
1998-99	41	19	150	12.7	20th
1997-98	41	14	171	8.2	25th
1996-97	41	19	154	12.3	23rd
1995-96	41	33	187	17.6	9th
1994-95	24	14	83	16.9	11th
1993-94	42	29	179	16.2	15th
1992-93	42	36	184	19.6	11th

PENALTY KILL OVERALL

YEAR	GAMES	G	ATT	PCT	RANK
2012-13	48	30	155	80.6	19th
2011-12	82	59	284	79.2	26th
2010-11	82	49	302	83.8	8th
2009-10	82	67	336	80.1	22nd
2008-09	82	89	405	80.0	26th
2007-08	82	56	312	82.1	T-17th
2006-07	82	66	305	78.4	T-28th
2005-06	82	72	390	81.5	20th
2004-05	Did Not Play				
2003-04	82	42	278	84.8	10th
2002-03	82	55	316	82.6	T-19th
2001-02	82	40	273	85.3	13th
2000-01	82	72	422	82.9	17th
1999-00	82	77	399	80.7	22nd
1998-99	82	68	387	82.4	20th
1997-98	82	72	410	82.4	23rd
1996-97	82	55	361	84.8	8th
1995-96	82	68	439	84.5	5th
1994-95	48	32	205	84.4	7th
1993-94	84	58	335	82.7	6th
1992-93	84	101	395	74.4	24th

PENALTY KILL HOME

YEAR	GAMES	G	ATT	PCT	RANK
2012-13	24	14	77	81.8	19th
2011-12	41	29	134	78.4	28th
2010-11	41	24	153	84.3	T-8th
2009-10	41	29	169	82.8	T-16th
2008-09	41	40	199	79.9	22nd
2007-08	41	28	156	82.1	19th
2006-07	41	27	137	80.3	T-24th
2005-06	41	32	193	83.4	16th
2004-05	Did Not Play				
2003-04	41	22	146	84.9	17th
2002-03	41	25	153	83.7	16th
2001-02	41	20	131	84.7	T-16th
2000-01	41	30	205	85.4	T-12th
1999-00	41	45	204	77.9	28th
1998-99	41	29	183	84.2	20th
1997-98	41	43	212	79.7	25th
1996-97	41	23	188	87.8	2nd
1995-96	41	35	217	83.9	12th
1994-95	24	14	109	87.2	3rd
1993-94	42	28	159	82.4	12th
1992-93	42	42	184	77.2	22nd

PENALTY KILL AWAY

YEAR	GAMES	G	ATT	PCT	RANK
2012-13	41	16	78	79.5	16th
2011-12	41	30	150	80.0	T-18th
2010-11	41	25	149	83.2	11th
2009-10	41	38	167	77.2	25th
2008-09	41	49	206	76.2	30th
2007-08	41	28	156	82.1	16th
2006-07	41	39	168	76.8	27th
2005-06	41	40	197	79.7	24th
2004-05	Did Not Play				
2003-04	41	20	132	84.8	7th
2002-03	41	30	163	81.6	23rd
2001-02	41	20	142	85.9	7th
2000-01	41	42	217	80.6	23rd
1999-00	41	32	195	83.6	15th
1998-99	41	29	204	80.9	22nd
1997-98	41	39	198	85.4	11th
1996-97	41	32	173	81.5	18th
1995-96	41	33	222	85.1	2nd
1994-95	24	18	96	81.3	14th
1993-94	42	30	176	83.0	5th
1992-93	42	59	211	72.0	24th

SHORT-HANDED GOALS

YEAR	GAMES	FOR	AGAINST
2012-13	48	0	4
2011-12	82	2	12
2010-11	82	1	16
2009-10	82	2	6
2008-09	82	4	9
2007-08	82	7	7
2006-07	82	14	11
2005-06	82	11	11
2004-05	Did Not Play		
2003-04	82	15	4
2002-03	82	6	4
2001-02	82	6	9
2000-01	82	9	11
1999-00	82	9	7
1998-99	82	11	10
1997-98	82	11	16
1996-97	82	13	9
1995-96	82	6	13
1994-95	48	6	5
1993-94	84	7	20
1992-93	84	8	12

PENALTY MINUTES

YEAR	GAMES	MINUTES	AVERAGE
2012-13	48	577	12.0
2011-12	82	865	10.5
2010-11	82	905	11.0
2009-10	82	1357	16.8
2008-09	82	1306	15.9
2007-08	82	1040	12.7
2006-07	82	891	10.9
2005-06	82	959	11.7
2004-05	Did Not Play		
2003-04	82	951	12.0
2002-03	82	1079	13.2
2001-02	82	1072	13.1
2000-01	82	1404	17.1
1999-00	82	1733	21.1
1998-99	82	1316	16.0
1997-98	82	1823	22.2
1996-97	82	1686	20.6
1995-96	82	1628	19.9
1994-95	48	1040	21.7
1993-94	84	1579	18.8
1992-93	84	1625	19.3



BE THE THUNDER™

SEASON LEADERS

SEASON	GOALS	ASSISTS	POINTS	PIM	SHOTS
2012-13	Stamkos 29	St. Louis 43	St. Louis 60	Crombeen 112	Stamkos 157
2011-12	Stamkos 60	St. Louis 49	Stamkos 97	Malone 82	Stamkos 303
2010-11	Stamkos 45	St. Louis 68	St. Louis 99	Downie 171	Stamkos 272
2009-10	Stamkos 51	St. Louis 65	Stamkos 95	Konopka 265	Stamkos 297
2008-09	St. Louis 30	St. Louis 50	St. Louis 80	Artyukhin 151	Lecavalier 291
2007-08	Lecavalier 40	St. Louis 58	Lecavalier 92	O'Brien 154	Lecavalier 318
2006-07	Lecavalier 52	St. Louis 59	Lecavalier 108	Roy 116	Lecavalier 339
2005-06	Lecavalier 35	Richards 68	Richards 91	Kubina 96	Lecavalier 309
2004-05			Did Not Play		
2003-04	St. Louis 38	St. Louis 56	St. Louis 94	Dingman 140	Richards 244
2002-03	Lecavalier 33	Richards 57	Prospal 79	Roy 119	Richards 277
	St. Louis 33	Prospal 57			
2001-02	Andreychuk 21	Richards 42	Richards 62	Andreychuk 109	Richards 251
2000-01	Modin 32	Richards 41	Richards 62	Sarich 106	Modin 217
1999-00	Lecavalier 25	Lecavalier 42	Lecavalier 67	Svoboda 170	Lecavalier 166
1998-99	D. Tucker 21	Gratton 26	D. Tucker 43	D. Tucker 176	Gratton 181
1997-98	Renberg 16	Ysebaert 27	Ysebaert 40	Ciccone 175	Selivanov 206
	Selivanov 16				
1996-97	Ciccarelli 35	Cullen 37	Gratton 62	Gratton 201	Hamrik 238
1995-96	Selivanov 31	Bradley 56	Bradley 79	Petit 135	Hamrik 281
1994-95	Bradley 13	Bradley 27	Bradley 40	Ciccone 225	Hamrik 134
	Klima 13				
1993-94	Klima 28	Bradley 40	Bradley 64	Ciccone 226	Savard 181
1992-93	Bradley 42	Bradley 44	Bradley 86	Hartman 154	Bradley 205

SEASON	GWG	PPG	SHG	GAA	WINS
2012-13	5 Tied 2	Stamkos 10	None	Lindback 2.90 Garon 2.90	Lindback 10
2011-12	Stamkos 12	Stamkos 12	Malone 1	Garon 2.85	Garon 23
2010-11	Stamkos 8	Stamkos 17	Thompson 1	Roloson 2.56	Roloson 18
2009-10	St. Louis 7	Stamkos 24	Stamkos 1	Niittymaki 2.87	Niittymaki 21
	Malone 7		St. Louis 1		
2008-09	Lecavalier 6	Lecavalier 10	St. Louis 2	Smith 2.62	Smith 14
2007-08	Lecavalier 7	Lecavalier 10	St. Louis 2	Smith 2.59	Smith 15
		St. Louis 10			
2006-07	Lecavalier 7	Lecavalier 16	Lecavalier 5	Holmqvist 2.85	Holmqvist 27
	St. Louis 7		St. Louis 5		
2005-06	St. Louis 7	Lecavalier 13	Richards 4	Burke 2.80	Grahame 29
	Lecavalier 7				
2004-05			Did Not Play		
2003-04	St. Louis 7	Stillman 11	St. Louis 8	Grahame 2.06	Khabibulin 28
2002-03	Fedotenko 6	Andreychuk 15	St. Louis 3	Khabibulin 2.47	Khabibulin 30
2001-02	Andreychuk 5	Andreychuk 9	Kubina 2	Khabibulin 2.36	Khabibulin 24
2000-01	Modin 4	Modin 8	St. Louis 3	Weekes 3.14	Weekes 20
	St. Louis 4				
1999-00	Modin 5	Lecavalier 6 Kubina 6 M. Johnson 6	Druia 2 Holzinger 2	Cloutier 3.49	Cloutier 9
1998-99	Forbes 4	D. Tucker 8	Richer 2 Sillinger 2	Bierk 2.03	Schwab 8
1997-98	Zamuner 4	Renberg 6 Zamuner 3	Renberg 3	Puppa 2.72	Fitzpatrick 7
1996-97	Ciccarelli 6	Ciccarelli 12	Zamuner 4	Puppa 2.58	Tabaracci 22
1995-96	Bradley 5	Bellows 13	Zamuner 3	Puppa 2.46	Puppa 29
	Selivanov 5	Selivanov 13			
1994-95	Klima 3	Hamrik 7	Zamuner 3	Puppa 2.68	Puppa 14
	Selivanov 3				
1993-94	J. Tucker 6	Klima 10	Seven With 1	Young 2.50	Puppa 22
1992-93	Bradley 6	Bradley 16	Andersson 2 Bureau 2	Bergeron 3.66 Young 3.66	Bergeron 8 Jablonski 8

* To be considered a season leader, player must finish the season with the Lightning.

ALL-TIME RECORDS

ALL-TIME SCORING

PLAYER	TP	PLAYER	TP	PLAYER	TP	PLAYER	TP	PLAYER	TP
Martin St. Louis	892	Pavel Kubina	243	Dave Andreychuk	129	Cory Sarich	85	Denis Savard	63
Vincent Lecavalier	874	Rob Zamuner	200	Mikael Andersson	123	Cory Stillman	80	Tim Taylor	61
Brad Richards	489	Ryan Malone	186	Steve Downie	112	Dino Ciccarelli	77	Daymond Langkow	61
Steven Stamkos	386	Roman Hamrik	185	Paul Ysebaert	108	Ben Clymer	76	Marc Bureau	60
Vaclav Prospal	371	Teddy Purcell	161	John Cullen	105	Danton Cole	76	Mike Johnson	60
Brian Bradley	300	Alex Selivanov	155	Paul Ranger	92	Filip Kuba	68	Nate Thompson	59
Fredrik Modin	286	Ruslan Fedotenko	144	Darcy Tucker	91	Shawn Burr	65	Adam Creighton	59
Chris Gratton	259	Peter Klima	133	Victor Hedman	89	Stephane J.J. Richer	65		
Dan Boyle	253	John Tucker	131	Shawn Chambers	87	Ryan Craig	63		

ALL-TIME GOALTENDING

PLAYER	YEARS	GP	MIN	GAA	W	L	OTL	SO	GA	SA	SPCT
Riku Helenius	2008-09	1	7	0.00	0	0	0	0	0	2	1.000
Cedrick Desjardins	2010-11/12-13	5	280	2.14	2	3	0	0	10	136	.926
Nikolai Khabibulin	2000-01/03-04	192	11080	2.39	83	74	28	14	442	5157	.914
John Grahame	2002-03/05-06	103	5754	2.64	53	36	5	8	253	2538	.900
Daren Puppa	1993-94/99-00	206	11576	2.68	77	91	26	12	518	5477	.905
Rick Tabaracci	1996-97	55	3012	2.75	20	25	6	4	138	1415	.902
Sean Burke	2005-06	35	1713	2.80	14	10	0	2	80	764	.895
Mike Smith	2007-08/10-11	118	6720	2.85	43	52	17	6	319	3361	.905
Mathieu Garon	2011-12/12-13	66	3394	2.86	28	25	6	1	162	1618	.900
Antero Niittymäki	2009-10	49	1657	2.87	21	18	5	1	127	1388	.909
Anders Lindback	2012-13	24	1304	2.90	10	10	1	0	63	642	.902
Dan Ellis	2010-11	31	1679	2.93	13	7	6	2	82	741	.889
Johan Holmqvist	2006-07/07-08	93	5017	2.93	47	31	9	3	245	2263	.892
Ben Bishop	2012-13	9	502	2.99	3	4	1	1	25	302	.917
Evgeny Konstantinov	2000-01/02-03	2	20	3.00	0	0	0	0	1	6	.833
Kevin Weekes	2000-01/01-02	80	4207	3.09	23	42	3	6	217	2252	.904
Sebastien Caron	2011-12	3	135	3.11	1	1	0	0	7	57	.877
Dwayne Roloson	2010-11/11-12	74	4091	3.12	31	28	7	5	213	2093	.898
Mark Fitzpatrick	1997-98	34	1938	3.16	7	24	1	1	102	975	.895
Corey Schwab	1996-97/98-99	87	4429	3.25	21	46	5	3	240	2241	.893
Kevin Hodson	1998-00/02-03	36	1290	3.25	4	11	6	0	70	546	.872
Jeff Reese	1995-96	19	994	3.26	7	7	1	0	54	464	.884
Marc Denis	2006-07/07-08	54	2768	3.32	18	23	2	1	153	1267	.879
Karri Ramo	2006-07/08-09	48	2650	3.35	11	21	10	0	148	1411	.895
Wendell Young	1992-93/93-94	40	2071	3.39	9	22	3	1	117	969	.879
Dan Cloutier	1999-00/00-01	76	3497	3.50	12	43	6	1	204	1799	.887
Dustin Tokarski	2009-10/11-12	7	288	3.54	1	3	1	0	17	132	.871
Mike McKenna	2008-09	15	776	3.56	7	8	1	1	46	406	.887
J.C. Bergeron	1992-93/93-96	53	2775	3.65	14	26	5	1	169	1267	.867
Derek Wilkinson	1995-96/98-99	22	933	3.66	3	12	3	0	57	454	.874
Olaf Kolzig	2008-09	8	410	3.66	2	4	1	0	25	245	.898
Rich Parent	1999-00	14	698	3.70	2	7	1	0	43	353	.878
Zac Bierk	1997-98/99-00	26	1001	3.78	5	9	2	0	63	539	.883
Dieter Kochan	1999-00/01-02	20	789	3.88	1	10	1	0	51	378	.865
Bill Ranford	1998-99	32	1568	3.90	3	18	3	1	102	858	.881
Pat Jablonski	1992-93/93-94	58	3102	3.94	13	30	7	1	204	1568	.870
Wade Flaherty	2000-01	2	118	4.06	0	2	0	0	8	55	.854
David Littman	1992-93	1	45	9.33	0	1	0	0	7	21	.667

ALL-TIME LEADERS

GAMES PLAYED

RANK	PLAYER	GP
1	Vincent Lecavalier	1037
2	Martin St. Louis	910
3	Pavel Kubina	662
4	Brad Richards	552
5	Cory Sarich	490
6	Chris Gratton	482
7	Rob Zamuner	475
8	Vaclav Prospal	468
9	Fredrik Modin	445
10	Mikael Andersson	435

GOALS

RANK	PLAYER	G
1	Vincent Lecavalier	383
2	Martin St. Louis	336
3	Steven Stamkos	208
4	Brad Richards	150
5	Fredrik Modin	145
6	Vaclav Prospal	127
7	Brian Bradley	111
8	Chris Gratton	98
9	Ryan Malone	87
10	Rob Zamuner	84

ASSISTS

RANK	PLAYER	A
1	Martin St. Louis	556
2	Vincent Lecavalier	491
3	Brad Richards	339
4	Vaclav Prospal	244
5	Brian Bradley	189
6	Dan Boyle	187
7	Steven Stamkos	178
8	Pavel Kubina	171
9	Chris Gratton	161
10	Fredrik Modin	141

PENALTY MINUTES

RANK	PLAYER	PTM
1	Chris Gratton	828
2	Pavel Kubina	784
3	Vincent Lecavalier	746
4	Enrico Ciccone	604
5	Cory Sarich	554
6	Steve Downie	554
7	Andre Roy	484
8	Roman Hamrik	474
9	Rudy Poeschek	418
10	Jassen Cullimore	396

POWER-PLAY GOALS

RANK	PLAYER	PPG
1	Vincent Lecavalier	112
2	Martin St. Louis	87
3	Steven Stamkos	72
4	Brad Richards	49
5	Vaclav Prospal	44
6	Dave Andreychuk	38
7	Brian Bradley	37
8	Pavel Kubina	33
9	Fredrik Modin	32
10	Dan Boyle	31

GAME-WINNING GOALS

RANK	PLAYER	GWG
1	Vincent Lecavalier	60
2	Martin St. Louis	59
3	Steven Stamkos	28
4	Fredrik Modin	23
5	Brad Richards	18
	Pavel Kubina	18

SHORT-HANDED GOALS

RANK	PLAYER	SHG
1	Martin St. Louis	28
2	Rob Zamuner	14
3	Vincent Lecavalier	13
4	Mikael Andersson	7
	Brad Richards	7
6	Pavel Kubina	5
	Mike Sillinger	5



BE THE THUNDER™

GOALTENDING

GAMES PLAYED

RANK	PLAYER	GP
1.	Daren Poppa	206
2.	Nikolai Khabibulin	192
3.	Mike Smith	118
4.	John Grahame	103
5.	Johan Holmqvist	93

MINUTES

RANK	PLAYER	MIN
1.	Daren Poppa	11576
2.	Nikolai Khabibulin	11080
3.	Mike Smith	6720
4.	John Grahame	5754
5.	Johan Holmqvist	5017

GOAL-AGAINST AVERAGE

RANK	PLAYER	GAA
1.	Nikolai Khabibulin	2.39
2.	John Grahame	2.64
3.	Daren Poppa	2.68
4.	Rick Tabaracci	2.75
5.	Mike Smith	2.85

WINS

RANK	PLAYER	W
1.	Nikolai Khabibulin	83
2.	Daren Poppa	77
3.	John Grahame	53
4.	Johan Holmqvist	47
5.	Mike Smith	43

* Minimum 50 Games

SHUTOUTS

RANK	PLAYER	SO
1.	Nikolai Khabibulin	14
2.	Daren Poppa	12
3.	John Grahame	8
4.	Kevin Weekes	6
	Mike Smith	6

SAVES

RANK	PLAYER	SV
1.	Daren Poppa	4959
2.	Nikolai Khabibulin	4715
3.	Mike Smith	3042
4.	John Grahame	2285
5.	Johan Holmqvist	2018

SINGLE-SEASON LEADERS

GAMES PLAYED

RANK	PLAYER	GP
1.	Chris Gratton (1993-94)	84
2.	Rob Zamuner (1992-93)	84
3.	Adam Creighton (1992-93)	83

POINTS

RANK	PLAYER	TP
1	Vincent Lecavalier (2006-07)	108
2	Martin St. Louis (2006-07)	102
3	Martin St. Louis (2010-11)	99
4	Steven Stamkos (2011-12)	97
5	Steven Stamkos (2009-10)	95
6	Martin St. Louis (2003-04)	94
	Martin St. Louis (2009-10)	94
8	Vincent Lecavalier (2007-08)	92
9	Steven Stamkos (2010-11)	91

GOALS

RANK	PLAYER	G
1	Steven Stamkos (2011-12)	60
2	Vincent Lecavalier (2006-07)	52
3	Steven Stamkos (2009-10)	51
4	Steven Stamkos (2010-11)	45
5	Martin St. Louis (2006-07)	43
6	Brian Bradley (1992-93)	42
7	Vincent Lecavalier (2007-08)	40
8	Martin St. Louis (2003-04)	38
9	Vincent Lecavalier (2005-06)	35
	Dino Ciccarelli (1996-97)	35

ASSISTS

RANK	PLAYER	A
1	Martin St. Louis (2010-11)	68
	Brad Richards (2005-06)	68
3	Martin St. Louis (2009-10)	65
4	Martin St. Louis (2006-07)	59
5	Martin St. Louis (2007-08)	58
6	Brad Richards (2002-03)	57
7	Vaclav Prospal (2002-03)	57
8	Vincent Lecavalier (2006-07)	56
	Martin St. Louis (2003-04)	56
	Brian Bradley (1995-96)	56

PENALTY MINUTES

RANK	PLAYER	PTM
1.	Zenon Konopka (2009-10)	265
2.	Enrico Ciccone (1995-96)	258
3.	Enrico Ciccone (1994-95)	225
4.	Steve Downie (2009-10)	208
5.	Chris Gratton (1996-97)	201
6.	Darcy Tucker (1998-99)	176

POWER-PLAY GOALS

RANK	PLAYER	PPG
1	Steven Stamkos (2009-10)	24
2	Steven Stamkos (2010-11)	17
3	Vincent Lecavalier (2006-07)	16
	Brian Bradley (1992-93)	16
5	Dave Andreychuk (2002-03)	15
6	Martin St. Louis (2006-07)	14
7	Vincent Lecavalier (2005-06)	13
	Brian Bellows (1995-96)	13
	Alex Selivanov (1995-96)	13

SHORT-HANDED GOALS

RANK	PLAYER	SHG
1.	Martin St. Louis (2003-04)	8
2.	Vincent Lecavalier (2006-07)	5
	Martin St. Louis (2006-07)	5
4.	Brad Richards (2005-06)	4
	Rob Zamuner (1996-97)	4

GOALTENDING

GAMES PLAYED

RANK	PLAYER	GP
1.	Nikolai Khabibulin (2001-02)	70
2.	Nikolai Khabibulin (2002-03)	65
3.	Daren Poppa (1993-94)	63
4.	Kevin Weekes (2000-01)	61
5.	John Grahame (2005-06)	57
6.	Daren Poppa (1995-96)	57

MINUTES

RANK	PLAYER	MIN
1.	Nikolai Khabibulin (2001-02)	3896
2.	Nikolai Khabibulin (2002-03)	3787
3.	Daren Poppa (1993-94)	3653
4.	Kevin Weekes (2000-01)	3378
5.	Nikolai Khabibulin (2003-04)	3274

GOALS AGAINST AVERAGE

RANK	PLAYER	GAA
1.	John Grahame (2003-04)	2.06
2.	Nikolai Khabibulin (2003-04)	2.33
3.	Nikolai Khabibulin (2001-02)	2.36
4.	Daren Poppa (1995-96)	2.46
5.	Nikolai Khabibulin (2002-03)	2.47

WINS

RANK	PLAYER	W
1.	Nikolai Khabibulin (2002-03)	30
2.	John Grahame (2005-06)	29
3.	Daren Poppa (1995-96)	29
4.	Nikolai Khabibulin (2003-04)	28
5.	Johan Holmqvist (2006-07)	27

* Minimum 50 Games

OVERTIME/SHOOTOUT LOSSES

RANK	PLAYER	OTL
1	Mike Smith (2008-09)	9
2	Karri Ramo (2008-09)	7
3	Mike Smith (2009-10)	7
4	Dan Ellis (2010-11)	6
5	Antero Niittymäki (2009-10)	5
6	Sean Burke (2005-06)	4
	Dwayne Roloson (2010-11)	4
	Mathieu Garon (2011-12)	4

TIES

RANK	PLAYER	T
1.	Nikolai Khabibulin (2002-03)	11
2.	Nikolai Khabibulin (2001-02)	10
3.	Daren Poppa (1995-96)	9
4.	Nikolai Khabibulin (2003-04)	7
5.	Daren Poppa (1997-98)	6
6.	Rick Tabaracci (1996-97)	6
7.	Daren Poppa (1993-94)	6

SHOOTOUTS

RANK	PLAYER	SO
1.	Nikolai Khabibulin (2001-02)	7
2.	John Grahame (2005-06)	5
	Daren Poppa (1995-96)	5
4.	Dwayne Roloson (2010-11)	4
	Nikolai Khabibulin (2002-03)	4
	Kevin Weekes (2000-01)	4
	Rick Tabaracci (1996-97)	4
	Daren Poppa (1993-94)	4

SAVES

RANK	PLAYER	SV
1.	Nikolai Khabibulin (2001-02)	1761
2.	Nikolai Khabibulin (2002-03)	1604
3.	Kevin Weekes (2000-01)	1565
4.	Daren Poppa (1995-96)	1474
5.	Daren Poppa (1993-94)	1472

LAST TRADE WITH

ANAHEIM DUCKS: March 11, 2013 - Acquired Dan Sexton from Anaheim in exchange for Kyle Wilson

BOSTON BRUINS: June 23, 2012 - Acquired Forward Benoit Pouliot in exchange for Forward Michel Ouellet and 2012 fifth round pick

BUFFALO SABRES: June 25, 2000 - Acquired Buffalo's seventh-round (later traded, Jan Platil) and ninth-round (Ilya Solarev) selections in the 2001 NHL Entry Draft in exchange for Tampa Bay's eighth-round

selection in the 2000 NHL Entry Draft

CALGARY FLAMES: January 6, 2012 - Acquired D Brendan Mikkelsen in exchange for C Blair Jones.

CAROLINA HURRICANES: April 2, 2013 - Acquired Adam Hall, along with a seventh-round pick in the 2013 draft from Carolina in exchange for Marc-Andre Bergeron

CHICAGO BLACKHAWKS: April 2, 2013 - Acquired Philippe Paradis in exchange for Kirill Gotovets

COLORADO AVALANCHE: June 24, 2001 - Acquired Colorado's ninth-round selection (Henrik Bergfors) in the 2001 NHL Entry Draft for Tampa Bay's ninth-round selection in the 2002 NHL Entry Draft

COLUMBUS BLUE JACKETS: July 2, 2013 - Acquired D Drew Olson in exchange for future considerations

DALLAS STARS: November 30, 2008 - Acquired RW Lauri Tukonen from Dallas in exchange for D Andrew Hutchinson

DETROIT RED WINGS: February 27, 2012 - Acquired D Mike Commodore in exchange for a conditional seventh-round draft pick in 2013.

EDMONTON OILERS: January 29, 1999 - Acquired C Alexandre Daigle in exchange for RW Alex Selivanov

FLORIDA PANTHERS: January 21, 2013 - Acquired J.F. Jacques from Florida in exchange for future considerations

LOS ANGELES KINGS: March 3, 2010 - Acquired RW Teddy Purcell along with a third round pick in 2010 in exchange for C Jeff Halpern.

MINNESOTA WILD: June 29, 2008 - Acquired the rights to RW Brian Rolston in exchange for a conditional 2009 or 2010 draft choice

MONTREAL CANADIENS: February 14, 2013 - Acquired G Cedrick Desjardins from Montreal in exchange for Dustin Tokarski

NASHVILLE PREDATORS: June 15, 2012 - Acquired Goaltender Anders Lindback, Forward Kyle Wilson and a seventh round pick in the 2012 Draft in exchange for Goaltender Sebastien Caron, Minnesota's second round and Philadelphia's second round selections in 2012, and Tampa Bay's third round pick in the 2013 Draft.

NEW JERSEY DEVILS: November 9, 2001 - Acquired D Josef Boumedienne and D Sascha Goc and the rights to F Anton But for D Andrei Zyuzin

NEW YORK ISLANDERS: June 25, 2011 - Acquired D Bruno Gervais in exchange for future considerations

NEW YORK RANGERS: July 4, 2007 - Acquired D Bryce Lampman in exchange for LW Mitch Fritz

OTTAWA SENATORS: April 3, 2013 - Acquired G Ben Bishop from Ottawa in exchange for Cory Conacher and a fourth-round selection in the 2013 draft.

PHILADELPHIA FLYERS: February 18, 2012 - Acquired LW Jon Kalinski, a second round pick (2012 or 2013) and a fourth round pick in 2013 in exchange for D Pavel Kubina.

PHOENIX COYOTES: June 25, 2011 - Acquired the 201st overall pick at the 2011 NHL Entry Draft (C Matthew Peca) in exchange for C Marc-Antoine Pouliot

PITTSBURGH PENGUINS: June 28, 2008 - Acquired the rights to LWs Ryan Malone and Gary Roberts in exchange for a conditional draft pick in 2009

SAN JOSE SHARKS: February 16, 2012 - Acquired a second round pick in 2012 in exchange for C Dominic Moore.

ST. LOUIS BLUES: July 10, 2012 - Acquired RW B.J. Crombeen and a fifth round pick in 2014 in exchange for both their 2013 and 2014 fourth round picks

TORONTO MAPLE LEAFS: February 27, 2012 - Acquired D Keith Aulie in exchange for RW Carter Ashton.

VANCOUVER CANUCKS: October 6, 2008 - Acquired D Lukas Krajicek and LW Juraj Simek in exchange for D Shane O'Brien and RW Michel Ouellet

WASHINGTON CAPITALS: June 23, 2001 - Acquired New Jersey's second-round selection (D Andreas Holmqvist) in the 2001 NHL Entry Draft in exchange for the New York Islanders' second-round selection

in the 2002 NHL Entry Draft (previously acquired)

WINNIPEG JETS: January 31, 2007 - Acquired RW Kyle Wanvig and RW Stephen Baby in exchange for D Andy Delmore and C Andre Deveau



RECORD VS. OPPONENTS

OVERALL

TEAM	GP	W	L	T/OT	PTS	GF	GA	PCT
Los Angeles	27	16	7	4	36	71	56	0.667
Columbus	13	8	4	1	17	30	25	0.654
Atlanta-Winnipeg	78	40	27	11	91	248	220	0.583
Nashville	16	8	6	2	18	47	43	0.563
Winnipeg-Phoenix	29	16	13	0	32	89	77	0.552
Calgary	26	13	11	2	28	81	90	0.538
San Jose	30	15	13	2	32	87	99	0.533
NY Islanders	82	39	35	8	86	222	241	0.524
Hartford-Carolina	108	47	44	15	109	318	310	0.514
NY Rangers	83	36	38	9	81	242	268	0.488
Montreal	76	31	33	12	74	186	212	0.487
Florida	109	42	46	21	105	283	340	0.482
Que.-Colorado	33	12	14	7	31	81	107	0.470
Chicago	32	12	14	6	30	79	96	0.469
Pittsburgh	77	32	38	7	71	213	245	0.461
Anaheim	24	9	11	4	22	55	69	0.458
Philadelphia	82	32	39	11	75	227	248	0.457
Edmonton	27	9	14	4	22	70	79	0.407
St. Louis	31	10	16	5	25	86	110	0.403
Toronto	72	25	39	8	58	186	244	0.403
Ottawa	77	27	43	7	61	195	277	0.396
Washington	110	36	61	13	85	286	378	0.386
New Jersey	82	25	44	13	63	188	276	0.384
Buffalo	77	23	43	11	57	192	251	0.370
Minnesota	14	4	8	2	10	32	43	0.357
Vancouver	24	6	13	5	17	66	97	0.354
Boston	77	20	43	14	54	201	261	0.351
Minnesota-Dallas	30	8	17	5	21	68	92	0.350
Detroit	32	5	24	3	13	76	135	0.203

HOME

TEAM	GP	W	L	T/OTL	PTS	PCT
Columbus	7	6	1	0	12	0.857
Atlanta-Winnipeg^	39	26	9	4	56	0.718
Que.-Colorado+	16	9	4	3	21	0.656
Chicago	15	7	4	4	18	0.600
NY Islanders	41	22	14	5	49	0.598
Hartford-Carolina*	52	29	19	4	62	0.596
San Jose	16	9	6	1	19	0.594
Calgary	13	7	5	1	15	0.577
Nashville	7	3	2	2	8	0.571
Pittsburgh	38	20	16	2	42	0.553
Los Angeles	13	6	5	2	14	0.538
Winnipeg-Phoenix++	13	7	6	0	14	0.538
NY Rangers	40	19	16	5	43	0.538
Florida	55	24	20	11	59	0.536
St. Louis	17	7	6	4	18	0.529
Montreal	39	16	14	9	41	0.526
Vancouver	12	5	5	2	12	0.500
Philadelphia	42	19	20	3	41	0.488
Boston	38	16	17	5	37	0.487
Edmonton	14	5	6	3	13	0.464
Anaheim	12	5	6	1	11	0.458
Ottawa	39	16	20	3	35	0.449
Washington	55	22	29	4	48	0.436
Minnesota	7	2	3	2	6	0.429
New Jersey	40	13	19	8	34	0.425
Toronto	36	13	20	3	29	0.403
Buffalo	39	10	22	7	27	0.346
Detroit	17	4	11	2	10	0.294
Minnesota-Dallas**	16	3	10	3	9	0.281

AWAY

TEAM	GP	W	L	T/OTL	PTS	PCT
Los Angeles	14	10	2	2	22	0.786
Winnipeg-Phoenix++	16	9	7	0	18	0.563
Nashville	9	5	4	0	10	0.556
Calgary	13	6	6	1	13	0.500
San Jose	14	6	7	1	13	0.464
Anaheim	12	4	5	3	11	0.458
NY Islanders	41	17	21	3	37	0.451
Atlanta-Winnipeg^	39	14	18	7	35	0.449
Montreal	37	15	19	3	33	0.446
NY Rangers	43	17	22	4	38	0.442
Hartford-Carolina*	54	18	25	11	47	0.435
Minnesota-Dallas**	14	5	7	2	12	0.429
Florida	54	18	26	10	46	0.426
Philadelphia	40	13	19	8	34	0.425
Columbus	6	2	3	1	5	0.417
Toronto	36	12	19	5	29	0.403
Buffalo	38	13	21	4	30	0.395
Pittsburgh	39	12	22	5	29	0.372
Chicago	17	5	10	2	12	0.353
Edmonton	13	4	8	1	9	0.346
New Jersey	42	12	25	5	29	0.345
Ottawa	38	11	23	4	26	0.342
Washington	55	14	32	9	37	0.336
Que.-Colorado+	17	3	10	4	10	0.294
Minnesota	7	2	5	0	4	0.286
St. Louis	14	3	10	1	7	0.250
Boston	39	4	26	9	17	0.218
Vancouver	12	1	8	3	5	0.208
Detroit	15	1	13	1	3	0.100

* includes games against Hartford ** includes games against Minnesota

+ includes games against Quebec ++ includes games against Winnipeg (1979-1996)

^ includes games against Atlanta

OVERTIME / SHOOTOUT

WINS

	DATE	OPPONENT	WINNING GOAL SCORER	TIME	SCORE
1992-93					
1.	11/7/92	at NY Islanders	Doug Crossman	1:16	6-5
2.	12/16/92	at San Jose	John Tucker	2:53	5-4
3.	3/25/93	at Ottawa	Mikael Andersson	0:36	3-2

1993-94					
4.	1/16/94	at Winnipeg	Mikael Andersson	0:09	3-2
5.	1/19/94	vs. NY Islanders	Chris Gratton	4:20	4-3
6.	3/30/94	at Buffalo	Brian Bradley	3:52	3-2

1994-95					
7.	3/2/95	at Ottawa	Brian Bradley	3:55	3-2
8.	3/27/95	vs. Montreal	Petr Klima	2:23	3-2

1995-96					
9.	11/18/95	vs. Vancouver	Petr Klima	2:06	5-4
10.	2/21/96	at Toronto	Brian Bellows	1:42	3-2
11.	2/23/96	at NY Islanders	Rob Zamuner	4:45	3-2

1996-97					
12.	10/5/96	at Pittsburgh	Shawn Burr	1:37	4-3
13.	1/21/97	vs. Colorado	Bill Houlder	2:02	3-2
14.	3/9/97	vs. Calgary	Rob Zamuner	2:20	2-1
15.	3/27/97	at Calgary	Jeff Toms	2:46	4-3

1998-99					
16.	12/12/98	at NY Islanders	Benoit Hogue	4:12	2-1

2000-01					
17.	11/3/00	vs. NY Islanders	Craig Millar	2:46	4-3
18.	3/6/01	vs. San Jose	Brad Richards	4:02	2-1

2001-02					
19.	11/10/01	vs. Pittsburgh	Vaclav Prospal	4:29	3-2
20.	12/21/01	vs. St. Louis	Vincent Lecavalier	3:29	4-3
21.	1/15/02	at New Jersey	Zdeno Ciger	1:25	5-4
22.	4/14/02	at Florida	Vincent Lecavalier	0:17	3-2

2002-03					
23.	10/10/02	at Florida	Vaclav Prospal	3:34	4-3
24.	11/17/02	at Carolina	Cory Sarich	3:45	2-1

2003-04					
25.	10/21/03	vs. Atlanta	Pavel Kubina	3:28	3-2
26.	12/18/03	at Philadelphia	Martin St. Louis	2:03	5-4
27.	1/11/04	at NY Rangers	Jassen Cullimore	2:03	2-1
28.	3/5/04	vs. New Jersey	Dave Andreychuk	2:17	3-2

2004-05
Did Not Play

2005-06					
29.	11/23/05	at Washington	Vaclav Prospal	Shootout	4-3
30.	12/2/05	vs. Chicago	Brad Richards	Shootout	3-2
31.	12/26/05	vs. Carolina	Dan Boyle	4:26	5-4
32.	1/3/06	at NY Rangers	Vaclav Prospal	3:47	1-0
33.	1/26/06	vs. New Jersey	Ruslan Fedotenko	2:22	1-0
34.	1/31/06	vs. Toronto	Vincent Lecavalier	Shootout	3-2
35.	2/6/06	at NY Islanders	Vincent Lecavalier	4:05	3-2
36.	3/7/06	at Pittsburgh	Brad Richards	Shootout	5-4
37.	3/23/06	vs. Washington	Pavel Kubina	0:37	4-3
38.	3/25/06	vs. NY Rangers	Brad Richards	Shootout	4-3
39.	4/6/06	vs. Atlanta	Brad Richards	Shootout	3-2
40.	4/15/06	vs. Carolina	Martin St. Louis	4:49	3-2

2006-07					
41.	10/5/06	at Atlanta	Vincent Lecavalier	Shootout	3-2
42.	11/8/06	at Pittsburgh	Vincent Lecavalier	2:41	4-3
43.	11/17/06	vs. NY Islanders	Omitry Afanasev	Shootout	3-2
44.	11/24/06	vs. Atlanta	Martin St. Louis	2:25	3-2
45.	1/7/07	at Pittsburgh	Martin St. Louis	Shootout	3-2
46.	1/18/07	at New Jersey	Brad Richards	Shootout	3-2

	DATE	OPPONENT	WINNING GOAL SCORER	TIME	SCORE
47.	1/20/07	at Carolina	Vaclav Prospal	Shootout	6-5
48.	1/30/07	at Philadelphia	Vincent Lecavalier	Shootout	4-3
49.	2/6/07	vs. Los Angeles	Brad Richards	Shootout	3-2
50.	2/15/07	vs. Washington	Martin St. Louis	Shootout	3-2
51.	2/20/07	vs. Florida	Martin St. Louis	Shootout	3-2
52.	2/22/07	at Atlanta	Martin St. Louis	3:44	5-4
53.	3/1/07	at Washington	Nick Tarnasky	Shootout	5-4
54.	3/10/07	at Calgary	Dan Boyle	2:59	3-2
55.	3/20/07	vs. NY Islanders	Filip Kuba	0:55	4-3

2007-08					
56.	12/4/07	vs. Ottawa	Vaclav Prospal	Shootout	4-3
57.	12/11/07	at Montreal	Brad Richards	Shootout	3-2
58.	2/7/08	at Nashville	Vaclav Prospal	0:58	2-1
59.	2/29/08	vs. Toronto	Dan Boyle	2:02	3-2

2008-09					
60.	10/21/08	vs. Atlanta	Vincent Lecavalier	1:41	3-2
61.	11/1/08	vs. Ottawa	Evgeny Artyukhin	Shootout	3-2
62.	12/26/08	at Florida	Ryan Malone	Shootout	4-3
63.	3/14/09	at Florida	Steven Stamkos	Shootout	4-3
64.	3/24/09	vs. Columbus	Martin St. Louis	3:04	2-1

2009-10					
65.	11/3/09	at Toronto	Ryan Malone	2:21	2-1
66.	11/12/09	vs. Minnesota	Vincent Lecavalier	Shootout	4-3
67.	11/22/09	at Atlanta	Steven Stamkos	2:56	4-3
68.	1/21/10	vs. Toronto	Martin St. Louis	4:50	3-2
69.	1/23/10	vs. Atlanta	Jeff Halpern	Shootout	2-1
70.	2/6/10	vs. Calgary	Andrej Meszaros	1:58	2-1
71.	3/23/10	vs. Carolina	Martin St. Louis	0:29	3-2
72.	4/8/10	vs. Ottawa	Teddy Purcell	Shootout	4-3
73.	4/10/10	vs. Florida	Steven Stamkos	Shootout	4-3

2010-11					
74.	10/13/10	at Montreal	Ryan Malone	4:09	4-3
75.	11/30/10	at Toronto	Simon Gagne	1:15	4-3
76.	12/11/10	at Vancouver	Steven Stamkos	0:34	5-4
77.	12/15/10	vs. Atlanta	Victor Hedman	Shootout	2-1
78.	12/23/10	at NY Rangers	Ryan Malone	Shootout	4-3
79.	12/26/10	at Atlanta	Vincent Lecavalier	1:13	3-2
80.	1/1/11	vs. NY Rangers	Nate Thompson	0:19	2-1
81.	1/4/11	at Washington	Martin St. Louis	2:54	1-0
82.	1/18/11	vs. Columbus	Ryan Malone	Shootout	3-2
83.	1/20/11	at Atlanta	Dominic Moore	Shootout	3-2
84.	1/21/11	at Florida	Dominic Moore	Shootout	2-1
85.	2/6/11	vs. St. Louis	Vincent Lecavalier	4:53	4-3
86.	2/12/11	vs. Carolina	Marc-Andre Bergeron	1:32	4-3
87.	3/9/11	vs. Chicago	Martin St. Louis	Shootout	4-3

2011-12					
88.	11/4/11	vs. Chicago	Vincent Lecavalier	4:06	5-4
89.	11/6/11	at Florida	Dominic Moore	Shootout	4-3
90.	11/9/11	vs. Philadelphia	Brett Connolly	2:30	2-1
91.	11/25/11	at Florida	Steven Stamkos	2:29	2-1
92.	12/8/11	at NY Rangers	Dominic Moore	Shootout	3-2
93.	12/15/11	vs. Calgary	Steven Stamkos	0:30	5-4
94.	1/31/12	vs. Washington	Steven Stamkos	2:45	4-3
95.	2/16/12	vs. San Jose	Martin St. Louis	4:27	6-5
96.	3/2/12	vs. NY Rangers	Ryan Malone	1:58	4-3
97.	3/3/12	at Carolina	Steven Stamkos	2:41	4-3
98.	3/22/12	vs. Edmonton	Teddy Purcell	Shootout	3-2
99.	3/31/12	vs. Winnipeg	Steven Stamkos	0:45	3-2
100.	4/7/12	at Winnipeg	Teddy Purcell	1:08	4-3

2012-13					
101.	2/16/13	at Florida	Benoit Pouliot	1:19	6-5
102.	3/29/13	vs. New Jersey	Teddy Purcell	Shootout	5-4



BE THE THUNDER™

LOSSES

DATE	OPPONENT	WINNING GOAL SCORER	TIME	SCORE
1992-93				
1. 10/16/92	at Buffalo	Bob Sweeney	2:30	4-5
2. 11/27/92	at Calgary	John Otto	1:01	2-3
3. 11/28/92	at Edmonton	Craig Simpson	3:45	3-4
4. 3/16/93	vs. Hartford	Murray Craven	1:03	3-4
1993-94				
5. 10/30/93	at Florida	Dave Lowry	4:56	1-2
6. 11/27/93	vs. Philadelphia	Kevin Dineen	0:34	3-4
7. 3/3/94	vs. New Jersey	John MacLean	3:04	4-5
8. 3/22/94	at NY Islanders	Vladimir Malakhov	3:59	4-5
1994-95				
9. 3/4/95	at Hartford	Robert Kron	1:11	2-3
10. 3/24/95	vs. Boston	Fred Knipscheer	3:32	3-4
1995-96				
11. 11/10/95	vs. Edmonton	Jason Annett	2:41	3-4
12. 11/16/95	vs. Toronto	Benoit Hogue	0:32	4-5
13. 2/10/96	vs. Detroit	Sergei Fedorov	0:52	2-3
1996-97				
14. 12/21/96	at Hartford	Robert Kron	2:11	5-6
15. 2/14/97	at Washington	Steve Konowalchuk	2:57	4-5
1997-98				
16. 1/21/98	vs. Washington	Kelly Miller	3:32	2-3
17. 3/16/98	at Boston	Steve Heinze	1:24	3-4
18. 3/25/98	vs. Montreal	Patrice Brisebois	2:34	1-2
1998-99				
19. 12/15/98	at Pittsburgh	Kevin Hatcher	3:17	2-3
20. 1/4/99	at Toronto	Fredrik Modin	1:54	4-5
1999-00				
21. 10/19/99	vs. Vancouver	Mark Messier	0:43	5-6
22. 11/28/99	vs. Buffalo	Michael Grosse	2:26	2-3
23. 12/19/99	at NY Rangers	Theo Fleury	0:45	4-5
24. 1/8/00	at Calgary	Phil Housley	4:28	2-3
25. 2/3/00	vs. Montreal	Martin Rucinsky	0:31	1-2
26. 2/10/00	at NY Islanders	Tim Connolly	3:49	4-5
27. 3/8/00	at Philadelphia	Eric Desjardins	3:49	2-3
2000-01				
28. 10/31/00	at Carolina	Sandis Ozolinsh	2:35	5-6
29. 11/25/00	at Florida	Pavel Bure	2:47	1-2
30. 1/27/01	at Florida	Pavel Bure	0:59	2-3
31. 3/13/01	vs. Edmonton	Eric Brewer	1:17	4-5
32. 4/5/01	vs. NY Rangers	Manny Malhotra	3:23	3-4
2001-02				
33. 11/3/01	at Pittsburgh	Billy Tibbetts	1:51	1-2
34. 12/29/01	vs. Boston	Glen Murray	2:34	4-5
35. 2/26/02	vs. Detroit	Brendan Shanahan	2:55	3-4
36. 3/24/02	vs. Boston	Bill Guerin	4:35	3-4
2002-03				
37. 11/9/02	vs. Chicago	Igor Korolev	2:39	2-3
38. 12/3/02	at Toronto	Karel Pilar	3:48	3-4
39. 12/7/02	at Boston	Nick Boynton	3:11	2-3
40. 1/9/03	vs. Atlanta	Ilya Kovalchuk	4:44	2-3
41. 2/6/03	vs. Toronto	Nik Antropov	3:49	2-3
2003-04				
42. 11/6/03	vs. Los Angeles	Zigmund Palffy	4:52	0-1
43. 1/19/04	vs. Colorado	Milan Hejduk (ps)	0:59	4-5
44. 1/21/04	at Vancouver	Alexander Naslund	4:39	4-5
45. 2/19/04	at St. Louis	Doug Weight	1:06	3-4
46. 2/20/04	at Buffalo	Nick Briere	3:01	3-4
47. 3/29/04	vs. Ottawa	Chris Phillips	4:00	4-5
2004-05				
	Did Not Play			
2005-06				
48. 10/13/05	vs. Buffalo	Daniel Briere	Shootout	3-4
49. 10/16/05	at Washington	Petr Sykora	Shootout	2-3
50. 11/15/05	at Washington	Alexander Ovechkin	Shootout	3-4
51. 1/24/06	vs. Florida	Olli Jokinen	3:15	2-3
52. 3/20/06	at Florida	Olli Jokinen	3:16	5-6
53. 4/14/06	at Carolina	Matt Cullen	Shootout	4-5

DATE	OPPONENT	WINNING GOAL SCORER	TIME	SCORE
2006-07				
54. 11/4/06	at Boston	Glen Murray	0:17	5-6
55. 11/30/06	at Boston	Phil Kessel	Shootout	3-4
56. 2/17/07	at Florida	Nathan Horton	0:29	4-5
57. 2/27/07	vs. Dallas	Ladislav Nagy	1:35	1-2
58. 4/7/07	at Atlanta	Jonathan Nasm	Shootout	2-3
2007-08				
59. 10/27/07	vs. Buffalo	Thomas Vanek	4:19	3-4
60. 11/19/07	at Atlanta	Todd White	2:49	3-4
61. 12/8/07	vs. NY Islanders	Mike Sillinger	4:32	2-3
62. 1/1/08	at Toronto	Mats Sundin	Shootout	3-4
63. 1/5/08	at Ottawa	Mike Fisher	3:17	3-4
64. 2/9/08	at Atlanta	Alexei Zhitnik	1:26	1-2
65. 2/20/08	at Buffalo	Thomas Vanek	2:25	3-4
66. 3/7/08	at New Jersey	Patrick Elias	4:02	1-2
67. 3/27/08	vs. Washington	Tomas Fleischmann	2:27	3-4
2008-09				
68. 10/11/08	vs. Carolina	Eric Staal	4:36	3-4
69. 10/16/08	vs. NY Islanders	Trent Hunter	0:51	3-4
70. 10/18/08	vs. Minnesota	Antti Miettinen	Shootout	0-1
71. 11/5/08	at New Jersey	Jamie Langenbrunner	Shootout	2-3
72. 11/16/08	at Carolina	Tuomo Ruutu	Shootout	2-3
73. 11/18/08	vs. Florida	Nathan Horton	Shootout	3-4
74. 11/26/08	vs. NY Rangers	Markus Naslund	Shootout	2-3
75. 12/2/08	at Philadelphia	Mike Richards	2:05	3-4
76. 12/18/08	vs. Colorado	Milan Hejduk	Shootout	1-2
77. 12/30/08	vs. Montreal	Maxim Lapierre	Shootout	1-2
78. 2/4/09	at Pittsburgh	Evgeni Malkin	4:44	3-4
79. 2/19/09	vs. New Jersey	Patrick Elias	Shootout	2-3
80. 3/6/09	vs. St. Louis	Brad Boyes	0:27	3-4
81. 3/11/09	at Ottawa	Mike Fisher	2:38	2-3
82. 3/17/09	vs. Toronto	John Mitchell	Shootout	3-4
83. 3/21/09	vs. Atlanta	Vyacheslav Kozlov	Shootout	3-4
84. 3/26/09	at Montreal	Saku Koivu	1:45	2-3
85. 4/3/09	at New Jersey	Zach Parise	1:21	4-5
2009-10				
86. 10/6/09	at Carolina	Sergei Samsonov	Shootout	1-2
87. 10/8/09	vs. New Jersey	Zach Parise	Shootout	3-4
88. 10/24/09	vs. Buffalo	Tyler Myers	Shootout	2-3
89. 10/31/09	vs. New Jersey	David Clarkson	Shootout	1-2
90. 11/5/09	at Ottawa	Jason Spezza	4:17	2-3
91. 11/14/09	vs. Los Angeles	Anze Kopitar	Shootout	1-2
92. 11/19/09	at Anaheim	Scott Niedermayer	0:52	3-4
93. 11/28/09	at Dallas	Tom Wandell	2:12	3-4
94. 12/11/09	at Colorado	Wojtek Wolski	Shootout	1-2
95. 12/30/09	vs. Montreal	Tomas Plekanec	3:32	1-2
96. 1/29/10	vs. Anaheim	James Wisniewski	Shootout	1-2
97. 3/11/10	at Toronto	Phil Kessel	3:33	3-4
2010-11				
98. 10/21/10	vs. NY Islanders	Matt Moulson	1:56	2-3
99. 11/3/10	at Anaheim	Ryan Getzlaf	2:53	2-3
100. 11/27/10	vs. Florida	Stephen Weiss	Shootout	3-4
101. 12/10/10	at Edmonton	Jordan Eberle	Shootout	3-4
102. 12/22/10	at NY Islanders	John Tavares	3:23	1-2
103. 2/15/11	vs. Philadelphia	Kimmo Timonen	Shootout	3-4
104. 2/19/11	vs. Florida	Mike Santorelli	Shootout	2-3
105. 3/7/11	vs. Washington	Alex Ovechkin	Shootout	1-2
106. 3/12/11	at Florida	Jason Garrison	4:44	3-4
107. 3/17/11	at Montreal	Mike Cammalleri	Shootout	2-3
108. 3/19/11	at Ottawa	Jason Spezza	3:28	2-3
2011-12				
109. 10/10/11	at Washington	Matt Hedricks	Shootout	6-5
110. 10/15/11	at Florida	Marcel Goc	Shootout	3-2
111. 12/23/11	at Colorado	Matt Duchene	3:38	2-1
112. 1/10/12	vs. Vancouver	Mason Raymond	Shootout	5-4
113. 2/2/12	vs. Winnipeg	Kyle Wellwood	3:14	2-1
114. 2/9/12	at NY Rangers	Brad Richards	2:37	4-3
115. 3/8/12	at Washington	Alex Ovechkin	4:09	3-2
116. 4/5/12	at Toronto	Dion Phaneuf	4:01	3-2
2012-13				
117. 2/12/13	vs. Montreal	David Desharnais	Shootout	3-4
118. 4/2/13	vs. Florida	Peter Mueller	Shootout	2-3
119. 4/13/13	at Washington	Mike Green	2:59	5-6
120. 4/16/13	at Winnipeg	Mike Santorelli	Shootout	3-4

OVERTIME HISTORY

LIGHTNING OVERTIME SCORING LEADERS

PLAYER	G	A	PTS	PLAYER	G	A	PTS	PLAYER	G	A	PTS
M. St. Louis	9	11	20	M. Bergvein	0	2	2	B. Clark	0	1	1
V. Lecavalier	8	6	14	R. Hamrik	0	2	2	D. Tyrell	0	1	1
S. Stamkos	7	5	12	N. Pratt	0	2	2	T. Pyatt	0	1	1
V. Prospal	4	4	8	A. Tanguay	0	2	2	S. Bergenheim	0	1	1
P. Kubina	2	6	8	E. Brewer	0	2	2	R. Petiot	0	1	1
B. Richards	1	5	6	D. Moore	0	2	2	J. Jokinen	0	1	1
D. Boyle	3	2	5	V. Hedman	0	2	2	E. Perrin	0	1	1
B. Bradley	2	3	5	S. Downie	0	2	2	B. Clymer	0	1	1
M. Bergeron	1	4	5	S. Gagne	1	0	1	F. Modin	0	1	1
R. Malone	3	1	4	N. Thompson	1	0	1	C. Cross	0	1	1
C. Gratton	1	3	4	F. Kuba	1	0	1	J. Cullen	0	1	1
M. Andersson	2	1	3	S. Burr	1	0	1	M. Johnson	0	1	1
P. Klim	2	1	3	Z. Ciger	1	0	1	A. Kharitonov	0	1	1
J. Tucker	1	2	3	D. Crossman	1	0	1	J. Lafreniere	0	1	1
C. Sarich	1	2	3	B. Hogue	1	0	1	S. Neckar	0	1	1
T. Purcell	1	2	3	R. Fedotenko	1	0	1	P. Poulin	0	1	1
C. Stillman	0	3	3	B. Houlder	1	0	1	A. Selivanov	0	1	1
R. Zamuner	2	0	2	C. Millar	1	0	1	T. Warriner	0	1	1
A. Meszaros	1	1	2	J. Toms	1	0	1	J. Wiemer	0	1	1
D. Andreychuk	1	1	2	J. Cullimore	1	0	1	J. Ylonen	0	1	1
B. Bellows	1	1	2	B. Connolly	1	0	1	P. Ysebaert	0	1	1
M. Lundin	0	2	2	B. Pouliot	1	0	1	T. Taylor	0	1	1
P. Ranger	0	2	2	B. Lee	0	1	1	M. Garon	0	1	1

LIGHTNING ALL-TIME SHOOTOUT SCORING LEADERS

PLAYER	S	G	%	GDG
N. Tarnasky	1	1	100.0	1
B. Richards	24	13	54.2	7
D. Moore	10	5	50.0	4
A. Hall	8	3	37.5	0
V. Prospal	14	5	35.7	3
E. Artyukhin	3	1	33.3	1
J. Halpern	3	1	33.3	1
S. Gagne	3	1	33.3	0
J. Jokinen	3	1	33.3	0
V. Hedman	10	3	30.0	1
R. Malone	11	3	27.3	3
T. Purcell	11	3	27.3	3
V. Lecavalier	49	12	24.5	4
M. St. Louis	32	7	21.9	4
S. Stamkos	27	5	18.5	2
R. Panik	1	0	0.0	0
M. Pouliot	1	0	0.0	0
M. Ritala	1	0	0.0	0
A. Meszaros	1	0	0.0	0
B. Bochenki	1	0	0.0	0
S. Veilleux	1	0	0.0	0
K. Foster	1	0	0.0	0
M. Ohlund	1	0	0.0	0
J. Ward	1	0	0.0	0
D. Afanasenkov	1	0	0.0	0
D. Boyle	1	0	0.0	0
R. Craig	1	0	0.0	0
M. Recchi	1	0	0.0	0
R. Vrbata	1	0	0.0	0
N. Thompson	1	0	0.0	0
T. Pyatt	1	0	0.0	0
S. Bergenheim	2	0	0.0	0
P. Kubina	2	0	0.0	0
F. Kuba	2	0	0.0	0
S. Downie	3	0	0.0	0
R. Fedotenko	3	0	0.0	0
E. Perrin	4	0	0.0	0
A. Tanguay	4	0	0.0	0

OVERTIME/SHOOTOUT RECORD VS. NHL

OPPONENT	GP	W	L	T	PTS
Anaheim	4	0	3	1	4
Boston	16	0	7	9	16
Buffalo	13	1	7	5	13
Calgary	8	5	2	1	32
Carolina	25	7	8	10	33
Chicago	9	3	1	5	12
Colorado	9	3	4	2	12
Columbus	2	1	0	1	5
Dallas	4	0	2	2	4
Detroit	4	0	2	2	4
Edmonton	7	1	4	2	8
Florida	32	10	12	10	41
Los Angeles	5	1	2	2	6
Minnesota	4	1	1	2	5
Montreal	16	3	7	6	18
Nashville	3	1	0	2	4
New Jersey	19	5	7	7	24
NY Islanders	17	8	6	3	25
NY Rangers	16	7	4	5	23
Ottawa	12	5	5	2	17
Philadelphia	15	3	4	8	18
Phoenix	1	1	0	0	2
Pittsburgh	13	5	3	5	18
St. Louis	7	2	2	3	9
San Jose	5	3	0	2	8
Toronto	16	6	8	2	22
Vancouver	7	2	3	2	9
Washington	21	6	9	6	26
Winnipeg	24	13	7	4	36

SHOOTOUT RECORD VS. NHL

OPPONENT	GP	W	L	PTS
Anaheim	1	0	1	1
Boston	1	0	1	1
Buffalo	2	0	2	2
Calgary	-	-	-	-
Carolina	4	1	3	5
Chicago	2	2	0	4
Colorado	2	0	2	2
Columbus	1	1	0	2
Dallas	-	-	-	-
Detroit	-	-	-	-
Edmonton	2	1	1	3
Florida	11	6	5	17
Los Angeles	2	1	1	3
Minnesota	2	1	1	3
Montreal	4	1	3	5
Nashville	-	-	-	-
New Jersey	6	2	4	8
NY Islanders	1	1	0	2
NY Rangers	4	3	1	7
Ottawa	3	3	0	6
Philadelphia	2	1	1	3
Phoenix	-	-	-	-
Pittsburgh	2	2	0	4
St. Louis	-	-	-	-
San Jose	-	-	-	-
Toronto	3	1	2	4
Vancouver	1	0	1	1
Washington	7	3	4	10
Winnipeg	8	5	3	13
TOTAL	71	35	36	106

YEAR-BY-YEAR SHOOTOUT RECORD

SEASON	OVERALL GP	W	L	PTS
2012-13	4	1	3	2
2011-12	6	3	3	9
2010-11	12	6	6	18
2009-10	11	4	7	15
2008-09	13	3	10	16
2007-08	3	2	1	5
2006-07	12	10	2	22
2005-06	10	6	4	16
TOTAL	71	35	36	103

SEASON	HOME GP	W	L	PTS
2012-13	3	1	2	2
2011-12	2	1	1	3
2010-11	7	3	4	10
2009-10	9	4	5	13
2008-09	9	1	8	10
2007-08	1	1	0	2
2006-07	4	4	0	8
2005-06	5	4	1	9
TOTAL	40	19	21	57

SEASON	AWAY GP	W	L	PTS
2012-13	1	0	1	0
2011-12	4	2	2	6
2010-11	5	3	2	8
2009-10	2	0	2	2
2008-09	4	2	2	6
2007-08	2	1	1	3
2006-07	8	6	2	14
2005-06	5	2	3	7
TOTAL	31	16	15	46

GOALTENDING SHOOTOUT LEADERS

PLAYER	W	L	SA	GA	SV%
M. Denis	5	1	23	2	.913
J. Holmqvist	7	1	37	5	.865
M. Garon	2	2	10	2	.800
A. Niittymaki	3	4	23	5	.783
J. Grahame	4	1	16	4	.750
D. Roloson	5	5	39	11	.718
D. Ellis	2	3	24	6	.750
M. Smith	4	10	45	20	.555
S. Burke	2	3	11	5	.545
K. Ramo	1	4	15	7	.533
A. Lindback	0	1	2	1	.500
B. Bishop	0	1	3	2	.333



BE THE THUNDER™

YEAR-BY-YEAR STREAKS

YEAR	WINNING	UNBEATEN	GAMES W/POINT	LOSING	WINLESS
2012-13	5 (1/22-2/1)	-	5 (1/22-2/1)	6 (2 times)	-
Home	5 (1/19-2/1)	-	6 (3/16-4/9)	5 (2/21-3/14)	-
Away	2 (2 times)	-	2 (2 times)	7 (4/6-4/25)	-
2011-12	5 (1/17-1/31)	-	6 (1/17-2/2)	6 (1/13-1/15)	-
Home	6 (10/20-11/17)	-	6 (10/20-11/17)	3 (2 times)	-
Away	2 (2 times)	-	4 (2 times)	6 (12/21-1/13)	-
2010-11	6 (1/18-2/1)	-	8 (12/10-12/26)	4 (2 times)	-
Home	4 (2 times)	-	7 (11/22-12/20)	3 (2 times)	-
Away	3 (3 times)	-	7 (3/12-4/3)	5 (11/3-11/12)	-
2009-10	4 (2/2-2/9)	-	7 (11/3-11/19)	6 (12/7-12/17)	-
Home	3 (3 times)	-	9 (10/8-11/14)	4 (3/14-3/20)	-
Away	2 (3 times)	-	5 (11/3-11/19)	7 (11/28-12/17)	-
2008-09	3 (3 Times)	-	4 (4 times)	9 (2 times)	-
Home	3 (1/19-1/27)	-	4 (10/11-10/21)	5 (3/3-3/21)	-
Away	2 (4 times)	-	5 (3/1-3/26)	8 (11/10-12/10)	-
2007-08	5 (11/7-11/16/07)	-	6 (11/7-11/19/07)	7 (12/22-1/5/08)	-
Home	5 (10/4-10/25/07)	-	6 (10/4-10/27/07)	5 (12/22-1/15/08)	-
Away	6 (1/8-2/7/08)	-	*10 (1/5-2/20/08)	7 (10/13-11/5/07)	-
2006-07	5 (1/7-1/15/07)	-	6 (2/11-2/22/07)	4 (2 times)	-
Home	5 (2/3-2/20/07)	-	5 (2/3-2/20/07)	2 (7 times)	-
Away	*7 (1/7-2/1/07)	-	7 (1/7-2/1/07)	4 (11/30-12/14/06)	-
2005-06	5 (11/27-12/10/05)	-	6 (2 times)	5 (11/1-11/1/05)	-
Home	*8 (3/17-4/8/06)	-	8 (3/17-4/8/06)	3 (2/28-3/6/06)	-
Away	4 (1/17-1/28/06)	-	5 (10/15-10/29/05)	6 (3/14-4/14/06)	-
2003-04	*8 (2/23-3/6/04)	11 (2/23-3/12/04)	*18 (2/5-3/12/04)	4 (12/9-12/16)	6 (11/23-12/4/03)
Home	7 (2/12-3/12/04)	*10 (1/29-3/12/04)	*13 (1/3-3/12/04)	3 (12/4-12/20/03)	5 (11/25-12/20/03)
Away	5 (2/3-3/6/04)	*7 (2/23-3/10/04)	*10 (2/5-3/10/04)	3 (12/9-12/16/03)	3 (12/23/03-1/6/04)
2002-03	4 (2/5-3/4/03)	*13 (3/7-4/2/03)	13 (3/7-4/2/03)	3 (5 Times)	5 (2 Times)
Home	5 (10/12-11/08/02)	9 (2/25-4/2/03)	9 (2/25-4/2/03)	3 (11/19-11/29/02)	3 (2 Times)
Away	2 (4 Times)	6 (3/14-3/31/03)	6 (3/14-3/31/03)	5 (2 Times)	6 (2 Times)
2001-02	3 (12/17-12/26/01)	7 (3/10-3/22/02)	8 (3/10-3/24/02)	5 (3/26-4/3/02)	7 (3/22-4/3/02)
Home	6 (11/17-12/21/01)	6 (11/17-12/21/01)	6 (2 Times)	3 (12/31/01-1/12/02)	7 (12/27/01-1/19/02)
Away	2 (3 Times)	3 (1/6-1/15/02)	3 (1/6-1/15/02)	4 (2 Times)	9 (2/11-4/10/02)
2000-01	3 (3 Times)	3 (4 Times)	7 (3/6-3/21/01)	10 (1/12-1/25/01)	10 (1/12-1/29/01)
Home	4 (2/20-3/10/01)	4 (2/20-3/10/01)	7 (2/20-3/17/01)	5 (2 Times)	6 (2 Times)
Away	2 (3/21-3/30/01)	2 (2 Times)	2 (2 Times)	4 (4 Times)	12 (1/16-3/1/01)
1999-00	3 (2/21-2/26/00)	4 (12/4-12/14/99)	4 (12/4-12/14/99)	7 (3 Times)	12 (12/14/99-1/11/00)
Home	5 (10/23-11/22/99)	5 (10/23-11/22/99)	7 (10/16-11/22/99)	7 (3/1-3/28/00)	7 (3/1-3/28/00)
Away	None	3 (3/14-3/17/00)	3 (3/14-3/17/00)	8 (1/7-2/19/00)	17 (12/2/98-2/19/00)
1998-99	3 (10/21-10/25/98)	3 (4 Times)	-	9 (11/10-12/3/98)	10 (1/26-2/17/99)
Home	3 (10/21-10/25/98)	5 (2 Times)	-	9 (11/10-12/26/98)	9 (11/10-12/26/98)
Away	None	2 (1/16-1/21/99)	-	8 (12/21/98-1/15/99)	11 (12/15/98-1/16/99)
1997-98	2 (4 Times)	4 (12/16-12/22/97)	-	*13 (1/3-2/26/98)	*16 (2 Times)
Home	3 (3/14-3/21/98)	8 (11/19-12/22/97)	-	*11 (1/3-2/26/98)	*11 (1/2-2/26/98)
Away	2 (2/7-2/25/98)	3 (2/4-2/25/98)	-	*11 (10/24-12/10/97)	*16 (10/10-12/10/97)
1996-97	4 (2 Times)	6 (2/15-2/25/97)	-	6 (11/23-12/4/96)	6 (2 Times)
Home	5 (2/20-3/1/97)	7 (2/15-3/1/97)	-	4 (11/23-11/30/96)	6 (10/24-11/8/96)
Away	4 (1/6-1/13/97)	4 (1/6-1/13/97)	-	5 (11/10-12/4/96)	5 (11/10-12/4/96)
1995-96	5 (2 Times)	7 (2/28-3/13/96)	-	4 (11/5-11/12/95)	5 (2 Times)
Home	6 (2/15-3/10/96)	8 (2/15-3/23/96)	-	4 (2/3-2/13/96)	4 (2/3-2/13/96)
Away	2 (5 Times)	4 (2 Times)	-	3 (2 Times)	5 (2 Times)
1994-95	2 (6 Times)	3 (2 Times)	-	6 (4/22-5/3/95)	6 (4/22-5/3/95)
Home	4 (1/25-2/10/95)	4 (1/25-2/10/95)	-	5 (2/20-3/24/95)	5 (2/20-3/24/95)
Away	2 (2 Times)	3 (2 Times)	-	6 (4/14-4/29/95)	6 (4/14-4/29/95)
1993-94	4 (1/4-1/12/94)	4 (1/4-1/12/94)	-	6 (10/23-11/3/93)	9 (2 Times)
Home	2 (3 Times)	3 (2 Times)	-	4 (10/23-11/1/93)	5 (2 Times)
Away	3 (2 Times)	6 (12/28/93-1/12/94)	-	3 (2 Times)	10 (10/6-11/26/93)
1992-93	4 (11/7-11/13/92)	6 (11/3-11/13/92)	-	8 (3/9-3/23/93)	8 (2 Times)
Home	3 (11/3-11/13/92)	3 (11/3-11/13/92)	-	7 (11/14-12/11/92)	9 (3/9-4/10/93)
Away	2 (3 Times)	3 (11/6-11/9/92)	-	5 (12/22/92-1/4/93)	8 (2/3-2/23/93)

* Indicates club record.

YEAR-BY-YEAR OVERTIME AND SHOOTOUT RECORD

SEASON	OVERALL					HOME					AWAY				
	GP	W	L	T	PTS	GP	W	L	T	PTS	GP	W	L	T	PTS
2012-13	6	2	4	-	4 ^A	8	1	2	-	4 ^A	3	1	2	-	4 ^A
2011-12	21	13	8	-	34 ^A	10	8	2	-	18 ^A	11	5	6	-	16 ^A
2010-11	25	14	11	-	39 ^A	11	6	5	-	17 ^A	14	8	6	-	22 ^A
2009-10	21	9	12	-	30 ^A	13	7	6	-	20 ^A	8	2	6	-	10 ^A
2008-09	23	5	18	-	28 ^A	14	3	11	-	17 ^A	9	2	7	-	11 ^A
2007-08	13	4	9	-	17 ^A	5	2	3	-	7 ^A	8	2	6	-	10 ^A
2006-07	20	15	5	-	35 ^A	7	6	1	-	13 ^A	13	9	4	-	22 ^A
2005-06	18	12	6	-	30 ^A	10	8	2	-	18 ^A	8	4	4	-	12 ^A
2004-05															
2003-04	18	4	6	8	22 [*]	9	2	3	4	11 [*]	9	2	3	4	11 [*]
2002-03	23	2	5	16	25 [*]	10	0	3	7	10 [*]	13	2	2	9	15 [*]
2001-02	19	4	4	11	23 [*]	10	2	3	5	12 [*]	9	2	1	6	11 [*]
2000-01	13	2	5	6	15 [*]	7	2	2	3	9 [*]	6	0	3	3	6 [*]
1999-00	16	0	7	9	16 [*]	8	0	4	4	8 [*]	8	0	3	5	8
1998-99	12	1	2	9	11	4	0	0	4	4	8	1	2	5	7
1997-98	13	0	3	10	10	9	0	2	7	7	4	0	1	3	3
1996-97	16	4	2	10	18	7	2	0	5	9	9	2	2	5	9
1995-96	18	3	3	12	18	9	1	3	5	7	9	2	0	7	11
1994-95	7	2	2	3	7	2	1	1	0	2	5	1	1	3	5
1993-94	18	3	4	11	17	8	1	1	6	8	10	2	3	5	9
1992-93	14	3	4	7	13	4	0	1	3	3	10	3	3	4	10
TOTALS:	334	102	120	112	416	160	52	55	53	204	174	50	65	59	212

* Includes points from overtime and/or shootout losses.

^A Includes shootout wins and losses.

ALL-TIME HAT TRICKS

HAT TRICKS FOR

DATE	PLAYER	OPPONENT	SCORE	GOALTENDER
1992-93				
1. 10/17/92	Chris Kontos (4)	vs. Chicago	W, 7-3	Ed Belfour
2. 11/17/92	Doug Crossman	at NY Islanders	W, 6-5 (OT)	Mark Fitzpatrick
3. 12/5/92	Brian Bradley	vs. Detroit	L, 9-7	Vincent Riendeau
4. 4/13/93	Mikael Andersson	at Winnipeg	W, 5-3	Jim Hrivnak
1995-96				
5. 3/1/96	Brian Bellows	at San Jose	W, 7-3	Wade Flaherty
6. 3/1/96	Jason Wiemer	at San Jose	W, 7-3	Wade Flaherty
1996-97				
7. 10/12/96	Chris Gratton	at Toronto	W, 7-4	Felix Potvin
8. 11/8/96	Dino Ciccarelli	vs. Pittsburgh	T, 5-5	Ken Wregg
1997-98				
9. 11/19/97	Rob Zamuner	vs. NY Rangers	W, 6-3	Jason Muzzatti
10. 3/21/98	Mikael Renberg	vs. Florida	W, 5-1	John Vanbiesbrouck
1998-99				
11. 12/30/98	Wendel Clark	at Carolina	L, 3-4	Arturs Irbe
12. 3/6/99	Wendel Clark	at Montreal	W, 6-1	Jeff Hackett
13. 3/19/99	Wendel Clark	vs. Detroit	L, 3-5	Chris Osgood
2000-01				
14. 10/22/00	Fredrik Modin	at NY Rangers	W, 4-2	Mike Richter
2001-02				
15. 1/15/02	Zdeno Ciger	at New Jersey	W, 5-4 (OT)	Martin Brodeur
2002-03				
16. 11/8/02	Vincent Lecavalier	vs. Pittsburgh	W, 4-1	Johan Hedberg
17. 1/30/03	Martin St. Louis	vs. Carolina	W, 3-1	John Weekes
18. 3/22/03	Vincent Lecavalier	at Phoenix	W, 4-0	Brian Boucher
2003-04				
19. 11/8/03	Vincent Lecavalier	vs. Pittsburgh	W, 9-0	Sebastien Caron
20. 1/3/04	Fredrik Modin	vs. Philadelphia	W, 6-1	Robert Esche
21. 1/13/04	Martin St. Louis	vs. Carolina	W, 5-4	Kevin Weekes/Jamie Storr
22. 1/24/04	Martin St. Louis	at Calgary	W, 6-2	Roman Turek
2004-05				
		Did Not Play		
2005-06				
23. 11/14/05	Vaclav Prospal	vs. Philadelphia	W, 5-2	Robert Esche
24. 1/28/06	Fredrik Modin	at Philadelphia	W, 6-0	Antero Nittymaki
2006-07				
25. 10/26/06	Martin St. Louis	vs. Carolina	W, 5-1	Cam Ward
26. 12/7/06	Vincent Lecavalier	at Atlanta	W, 8-0	Kari Lehtonen
27. 12/23/06	Dan Boyle	vs. NY Rangers	W, 4-3	Henrik Lundqvist
2007-08				
28. 11/14/07	Vincent Lecavalier	vs. Carolina	W, 6-1	John Grahame
29. 3/11/08	Vincent Lecavalier	vs. NY Islanders	W, 8-4	Rick DiPietro
2008-09				
30. 2/17/09	Steven Stamkos	vs. Chicago	L, 3-5	Cristobal Huet
2009-10				
31. 10/10/09	Ryan Malone	vs. Carolina	W, 5-2	Cam Ward
2010-11				
32. 10/22/10	Steven Stamkos	at Atlanta	W, 5-2	Chris Mason/Peter Mannino
33. 11/18/10	Steven Stamkos	at Philadelphia	W, 8-7	Sergei Bobrovsky/
	Brian Boucher			Jason Labarbera
34. 2/23/11	Teddy Purcell	vs. Phoenix	W, 8-3	Jason Labarbera
2011-12				
35. 11/4/11	Steven Stamkos	vs. Chicago	W, 5-4 (OT)	Ray Emery
36. 12/31/11	Steven Stamkos	vs. Carolina	W, 5-2	Cam Ward
37. 2/4/12	Martin St. Louis	vs. Florida	W, 6-3	Scott Clemmensen
38. 2/26/12	Martin St. Louis	at New Jersey	W, 4-3	Martin Brodeur
39. 3/29/12	Ryan Malone	at New Jersey	L, 4-6	Martin Brodeur
40. 4/7/12	Teddy Purcell	at Winnipeg	W, 4-3 (OT)	Ondrej Pavelec
2012-13				
41. 4/24/13	Martin St. Louis	vs. Toronto	W, 5-2	James Reimer

HAT TRICKS AGAINST

DATE	PLAYER	OPPONENT	SCORE	GOALTENDER
1992-93				
1. 11/17/92	Evgeny Davydov	vs. Winnipeg	L, 5-6	Wendell Young
2. 3/9/93	Teemu Selanne	vs. Winnipeg	L, 2-4	Wendell Young
1993-94				
3. 12/1/93	Derek Plante	vs. Buffalo	L, 0-3	Daren Pappa
4. 2/5/94	Peter Bondra (5)	at Washington	L, 3-6	Daren Pappa
5. 3/15/94	Gary Roberts (4)	vs. Calgary	L, 3-7	Daren Pappa/Wendell Young
1994-95				
6. 2/14/95	John LeClair	vs. Philadelphia	L, 2-5	Daren Pappa
7. 3/1/95	Uwe Krupp	at Quebec	L, 2-8	Daren Pappa/J.C. Bergeron

1995-96				
8. 10/15/95	Dan Quinn	vs. Ottawa	L, 4-7	Daren Pappa
9. 1/2/96	Theoren Fleury	at Calgary	L, 0-10	Daren Pappa/J.C. Bergeron
10. 1/6/96	Alexander Mogilny	at Vancouver	L, 2-9	Daren Pappa/J.C. Bergeron
11. 3/26/96	Stephane Richer	vs. New Jersey	L, 4-6	Daren Pappa
1996-97				
12. 11/16/96	Brian Rolston	at New Jersey	L, 3-6	Derek Wilkinson
1997-98				
13. 3/28/98	Vincent Damphousse	at Montreal	L, 2-8	Mark Fitzpatrick/Zac Bierk
1998-99				
14. 10/16/98	John LeClair	vs. Philadelphia	L, 2-5	Daren Pappa
15. 11/10/98	Kevin Stevens	vs. NY Rangers	L, 2-10	Bill Ranford
16. 2/3/99	Peter Bondra (4)	at Washington	L, 1-10	Corey Schwab/Bill Ranford
17. 3/8/99	Magnus Arvedsson	at Ottawa	L, 3-9	Corey Schwab
1999-00				
18. 10/7/99	Luc Robitaille	vs. Los Angeles	L, 2-5	Daren Pappa
19. 10/28/99	Dave Andreychuk (4)	at Boston	L, 3-7	Daren Pappa/Kevin Hodson
20. 1/1/00	Pavel Bure (4)	at Florida	L, 5-7	Kevin Hodson
21. 3/12/00	Tony Amonte	vs. Chicago	L, 1-4	Rich Parent
2000-01				
22. 11/1/00	Theoren Fleury	at NY Rangers	L, 1-6	Kevin Weekes
23. 12/6/00	John LeClair	at Philadelphia	L, 3-6	Dan Cloutier
24. 1/4/01	Radek Bank	at Ottawa	L, 3-8	Kevin Weekes/Dan Cloutier
25. 2/17/01	Petr Nedved	vs. NY Rangers	L, 4-5	Kevin Weekes
26. 3/1/01	Joe Thornton	at Boston	L, 1-3	Kevin Weekes
2002-03				
27. 11/5/02	Alexander Mogilny	at Toronto	L, 3-4	Nikolai Khabibulin
28. 2/4/03	Jaromir Jagr	vs. Washington	L, 1-5	John Grahame/
	Nikolai Khabibulin			John Grahame
29. 2/11/03	Dave Scatchard	at NY Islanders	L, 2-6	Nikolai Khabibulin
30. 4/6/03	Kamil Piro	at Atlanta	L, 2-6	John Grahame
2003-04				
-None-				
2004-05				
		Did Not Play		
2005-06				
31. 11/11/05	Ilya Kovalchuk	at Atlanta	L, 2-5	John Grahame
32. 3/9/06	Derek Roy	at Buffalo	L, 5-8	John Grahame/Sean Burke
2006-07				
33. 10/16/06	Justin Williams	vs. Carolina	L, 1-5	Marc Denis/
	Johan Holmqvist			Johan Holmqvist
34. 11/8/06	Nils Ekman	at Pittsburgh	W, 4-3	Johan Holmqvist
35. 12/5/06	Daniel Briere	at Buffalo	L, 1-4	Marc Denis
36. 3/18/07	Alexander Semin	at Washington	L, 1-7	Marc Denis
2007-08				
37. 10/31/07	Jay Pandolfo	at New Jersey	L, 1-6	Johan Holmqvist/
	Marc Denis			Marc Denis
38. 11/3/07	Ilya Kovalchuk	vs. Atlanta	L, 4-6	Johan Holmqvist
39. 12/13/07	Kristian Huselius	vs. Calgary	L, 6-9	Johan Holmqvist/
	Marc Denis			Marc Denis
40. 12/13/07	Jarome Iginla	vs. Calgary	L, 6-9	Marc Denis
41. 1/24/08	Daniel Alfredsson	vs. Ottawa	L, 8-4	Johan Holmqvist/
	Karri Ramo			Karri Ramo
42. 2/20/08	Thomas Vanek	at Buffalo	L, 3-4 (OT)	Johan Holmqvist
43. 3/19/08	Thomas Vanek	at Buffalo	L, 4-7	Karri Ramo
44. 4/2/08	Chad Larose	at Carolina	L, 2-6	Mike Smith
2008-09				
45. 1/6/08	Chris Drury	at NY Rangers	L, 2-5	Mike Smith
46. 11/23/08	Dainius Zubrus (4)	vs. New Jersey	L, 3-7	Olaf Kolzig/Karri Ramo
47. 3/7/09	Eric Staal (4)	vs. Carolina	L, 3-9	Mike McKenna/Karri Ramo
2009-10				
48. 10/15/09	Milan Michalek	at Ottawa	L, 1-7	Mike Smith
49. 3/18/10	Jason Pominville	vs. Buffalo	L, 2-6	Antero Nittymaki
50. 3/27/10	Derek Roy	at Buffalo	L, 1-7	Antero Nittymaki/
	Mike Smith			Antero Nittymaki
2010-11				
51. 11/11/10	Alexander Semin	at Washington	L, 3-6	Dan Ellis
52. 11/26/10	Alexander Semin	at Washington	L, 0-6	Mike Smith/Dan Ellis
53. 1/5/11	Chris Kunitz	at Pittsburgh	L, 1-8	Dwayne Roloson
54. 2/8/11	Drew Stafford	vs. Buffalo	L, 4-7	Dwayne Roloson
55. 4/5/11	Thomas Vanek	at Buffalo	L, 2-4	Dwayne Roloson
2011-12				
56. 1/13/12	Troy Brouwer	at Washington	L, 3-4	Dwayne Roloson
57. 1/15/12	Evgeni Malkin	vs. Pittsburgh	L, 3-6	Mathieu Garon
58. 2/14/12	Jason Spezza	at Ottawa	L, 0-4	Mathieu Garon
59. 2/25/12	Evgeni Malkin	at Pittsburgh	L, 1-8	Dwayne Roloson
60. 3/6/12	Milan Michalek	vs. Ottawa	L, 3-7	Dwayne Roloson
2012-13				
-None-				



BE THE THUNDER™

ALL-TIME ATTENDANCE

HOME ATTENDANCE

SEASON	ARENA	CAPACITY	GAMES	TOTAL ATTENDANCE	% CAPACITY	HIGH	LOW	AVERAGE
2012-13	Times Forum	19,204	24	457,337	99.2	19,204	17,323	19,056
2011-12	Times Forum	19,204	41	757,192	96.2	19,204	16,489	18,468
2010-11	Times Forum	19,758	41	708,022	87.4	20,849	13,277	17,269
2009-10	Times Forum	19,758	41	635,388	78.4	20,230	12,154	15,497
2008-09	Times Forum [^]	19,758	41	676,409	83.5	20,544	13,490	16,498
2007-08	Times Forum	19,758	41	766,412	94.6	20,926	16,110	18,693
2006-07	Times Forum	19,758	41	814,944	100.6	21,404	17,704	19,877
2005-06	Times Forum	19,758	41	840,887	103.8	22,120	19,802	20,509
2004-05				Did Not Play				
2003-04	Times Forum	19,758	41	730,634	90.2	20,762	12,784	17,820
2002-03	Times Forum	19,758	41	678,354	83.7	20,819	12,022	16,545
2001-02	Times Forum	19,758	41	644,610	79.6	20,914	11,421	15,722
2000-01	Times Forum	19,758	41	611,173	75.4	20,835	10,656	14,907
1999-20	Times Forum	19,758	41	557,618	68.8	19,758	8,323	13,600
1998-99	Times Forum	19,758	41	471,518	58.2	20,184	7,715	11,500
1997-98	Times Forum	19,758	41	568,539	70.2	17,808	10,137	13,867
1996-97	Times Forum	19,758	41	713,891	88.1	20,543	13,925	17,412
1995-96	ThunderDome	26,000	41	774,569	72.7	26,415	13,488	18,892
1994-95	ThunderDome	26,000	24	478,419	76.7	26,387	14,926	19,934
1993-94	ThunderDome*	26,000	41	805,874	75.6	27,227	8,809*	19,655
1992-93	Expo Hall	10,425	41	410,540	96.0	10,425	8,062	10,013
Totals		15,772,777	786	13,102,330	83.1	-	-	16,670

* Five home games played at Orlando Arena

[^] Game played at Orlando Arena

[^] Includes one game played in Prague, Czech Republic

TEN LOWEST HOME ATTENDANCES

NO.	DATE	SITE	OPPONENT	ATTEND.
1.	October 18, 1998	Times Forum	Washington	7,715
2.	March 2, 1999	Times Forum	Washington	8,035
3.	November 17, 1992	Expo Hall	Winnipeg	8,062
4.	October 25, 1998	Times Forum	Vancouver	8,315
5.	January 17, 2000	Times Forum	Washington	8,323
6.	November 3, 1992	Expo Hall	St. Louis	8,452
7.	October 30, 1992	Expo Hall	San Jose	8,706
8.	October 23, 1998	Times Forum	Los Angeles	8,708
9.	February 11, 1992	Expo Hall	Minnesota	8,748
10.	February 22, 1999	Times Forum	New Jersey	8,802

TEN LOWEST TAMPA BAY TIMES FORUM ATTENDANCES

NO.	DATE	OPPONENT	ATTEND.
1.	October 18, 1998	Washington	7,715
2.	March 2, 1999	Washington	8,035
3.	October 25, 1998	Vancouver	8,315
4.	January 17, 2000	Washington	8,323
5.	October 23, 1998	Los Angeles	8,708
6.	February 22, 1999	New Jersey	8,802
7.	October 21, 1998	Pittsburgh	9,073
8.	February 2, 1999	Toronto	9,097
9.	January 26, 1999	Montreal	9,108
10.	February 10, 1999	St. Louis	9,347

TEN HIGHEST TAMPA BAY TIMES FORUM ATTENDANCES

NO.	DATE	OPPONENT	ATTEND.
1.	October 5, 2005	Carolina	22,120*
2.	December 28, 2005	Montreal	21,934*
3.	November 25, 2005	New Jersey	21,812*
4.	December 30, 2005	Boston	21,524*
5.	January 26, 2007	New Jersey	21,404*
6.	February 3, 2007	NY Rangers	21,354*
7.	March 25, 2006	NY Rangers	21,319*
8.	March 16, 2007	Buffalo	21,264*
9.	October 7, 2006	Boston	21,234*
10.	February 4, 2006	Washington	21,219*

* Indicates sellout - 19,758 prior to 2011-12 season, 19,204 following.

ALL-TIME HOME GAMES AT ORLANDO ARENA

DATE	OPPONENT	RESULT	ATTEND.
December 14, 1993	Montreal	T, 1-1	9,433
December 26, 1993	Florida	L, 1-3	10,964
January 2, 1994	Anaheim	L, 1-4	10,871
January 24, 1994	Buffalo	W, 4-0	10,261
March 20, 1994	Washington	L, 0-3	8,809

ALL-TIME NEUTRAL SITE GAMES

DATE	SITE	OPPONENT	RESULT	ATTENDANCE
December 9, 1992	Miami Arena (Miami, Florida)	NY Rangers	L, 5-6	12,842
February 20, 1993	Halifax Metro Center (Halifax, Nova Scotia)	Quebec	L, 2-5	9,594
January 4, 1994	Copps Coliseum (Hamilton, Ontario)	Toronto	W, 1-0	17,526
January 17, 1994	Target Center (Minneapolis, Minnesota)	Detroit	L, 3-6	8,764

GREATEST MARGIN OF VICTORY

MARGIN	DATE	OPPONENT	SCORE
9	11/8/03	vs. Pittsburgh	9-0
8	12/7/06	vs. Atlanta	8-0
6	1/23/11	vs. Atlanta	7-1
	1/28/06	at Philadelphia	6-0
	10/20/05	at Atlanta	6-0
	3/3/01	at NY Islanders	6-0
	11/22/00	vs. Atlanta	8-2

GREATEST MARGIN OF DEFEAT

MARGIN	DATE	OPPONENT	SCORE
10	1/2/96	at Calgary	10-0
	11/1/95	at Pittsburgh	10-0
9	2/3/99	at Washington	10-1
8	2/8/00	vs. San Jose	8-0
	11/10/98	vs. NY Rangers	10-2
	4/8/93	vs. Detroit	9-1

ALL-TIME SHOOTOUTS & PENALTY SHOTS

ALL-TIME SHUTOUTS FOR

DATE	OPPONENT	SCORE	SAVES	GOALTENDER
1992-93				
1. 11/13/92	vs. Ottawa	1-0	38	Pat Jablonski
1993-94				
2. 12/30/93	at Ottawa	3-0	11	Daren Poppa
3. 1/4/94	at Toronto*	1-0	28	Daren Poppa
4. 1/24/94	vs. Buffalo	4-0	23	Daren Poppa
5. 2/23/94	at Calgary	4-0	18	Daren Poppa
6. 4/9/94	at Boston	3-0	32	Wendell Young
* Game played at Hamilton, Ontario.				
1994-95				
7. 3/31/95	vs. Hartford	2-0	25	Daren Poppa
8. 4/9/95	at Hartford	3-0	23	J. C. Bergeron
1995-96				
9. 11/27/95	vs. Los Angeles	2-0	45	Daren Poppa
10. 12/31/95	at Ottawa	3-0	18	Daren Poppa
11. 1/3/96	at Edmonton	5-0	28	Daren Poppa
12. 3/5/96	vs. Chicago	2-0	20	Daren Poppa
13. 3/10/96	vs. Washington	1-0	28	Daren Poppa
1996-97				
14. 10/15/96	at Buffalo	4-0	22	Corey Schwab
15. 11/19/96	vs. Los Angeles	3-0	31	Corey Schwab
16. 1/13/97	at Chicago	2-0	27	Rick Tabaracci
17. 2/4/97	at Phoenix	2-0	21	Rick Tabaracci
18. 3/1/97	vs. Florida	2-0	24	Rick Tabaracci
19. 3/25/97	vs. Ottawa	5-0	28	Rick Tabaracci
1997-98				
20. 12/17/97	vs. Boston	2-0	31	Corey Schwab
21. 12/31/97 (53 min.)	vs. NY Rangers	2-0	14	Corey Schwab
22. 3/14/98	vs. Chicago	1-0	37	Mark Fitzpatrick
1998-99				
23. 10/21/98	vs. Pittsburgh	5-0	28	Daren Poppa
24. 10/30/98	at Los Angeles	3-0	27	Daren Poppa
25. 12/29/98	vs. NY Islanders	3-0	35	Bill Ranford
26. 4/8/99	vs. Boston	3-0	7	Kevin Hodson
(20 min., W), 20 Corey Schwab (40 min.)				
2000-01				
27. 11/14/00	at Montreal	1-0	34	Kevin Weekes
28. 12/2/00	vs. Detroit	3-0	26	Dan Cloutier
29. 2/24/01	at Philadelphia	0-0	27	Kevin Weekes
30. 3/3/01	at NY Islanders	6-0	25	Kevin Weekes
31. 3/8/01	vs. Carolina	1-0	20	Kevin Weekes
2001-02				
32. 10/13/01	at Los Angeles	1-0	31	Kevin Weekes
33. 10/25/01	vs. Los Angeles	3-0	28	Nikolai Khabibulin
34. 11/17/01	vs. Carolina	2-0	26	Nikolai Khabibulin
35. 11/23/01	vs. New Jersey	2-0	29	Nikolai Khabibulin
36. 11/25/01	at Carolina	4-0	41	Nikolai Khabibulin
37. 12/6/01	vs. Columbus	1-0	27	Nikolai Khabibulin
38. 12/26/01	at Nashville	1-0	31	Kevin Weekes
39. 1/6/02	at Phoenix	3-0	33	Nikolai Khabibulin
40. 1/28/02	at NY Rangers	1-0	42	Nikolai Khabibulin
2002-03				
41. 10/30/02	vs. NY Rangers	3-0	24	Nikolai Khabibulin
42. 1/7/03	vs. Detroit	1-0	30	Nikolai Khabibulin
43. 1/28/03	at Philadelphia	3-0	34	John Grahame
44. 2/19/03	vs. Atlanta	2-0	27	John Grahame
45. 2/25/03	vs. Anaheim	2-0	24	Nikolai Khabibulin
46. 3/22/03	at Phoenix	4-0	21	Nikolai Khabibulin
2003-04				
47. 10/23/03	at Columbus	1-0	20	John Grahame
48. 11/8/03	vs. Pittsburgh	9-0	15	Nikolai Khabibulin
49. 11/23/03	at Carolina	0-0	37	Nikolai Khabibulin
50. 3/1/04	at Colorado	3-0	16	Nikolai Khabibulin
2004-05				
Did Not Play				
2005-06				
51. 10/20/05	at Atlanta	6-0	15	John Grahame
52. 1/3/06	at NY Rangers	1-0	36	John Grahame
53. 1/21/06	at Atlanta	2-0	20	John Grahame
54. 1/26/06	vs. New Jersey	1-0	20	John Grahame
55. 1/28/06	at Philadelphia	6-0	38	Sean Burke
56. 2/4/06	vs. Washington	5-0	29	John Grahame
57. 4/8/06	vs. Pittsburgh	1-0	25	Sean Burke
2006-07				
58. 12/7/06	vs. Atlanta	8-0	21	Marc Denis
59. 2/1/07	at Carolina	4-0	31	Johan Holmqvist
2007-08				
60. 1/18/08	at Pittsburgh	3-0	27	Johan Holmqvist
61. 1/19/08	at Ottawa	2-0	25	Johan Holmqvist
62. 3/15/08	vs. NY Rangers	3-0	20	Mike Smith
2008-09				
63. 10/18/08	vs. Minnesota	0-1 (SO)	21	Mike Smith
64. 12/23/08	at Pittsburgh	2-0	15	Mike Smith
65. 2/7/09	vs. NY Islanders	1-0	28	Mike McKenna

2009-10

66. 12/5/09	vs. NY Islanders	4-0	30	Mike Smith
67. 1/27/10	vs. Montreal	3-0	33	Antero Niittymäki
68. 3/31/10	at Pittsburgh	2-0	27	Mike Smith
2010-11				
69. 10/30/10	at Phoenix	3-0	23	Dan Ellis
70. 11/17/10	vs. Toronto	4-0	28	Dan Ellis
71. 1/4/11	at Washington	1-0 (OT)	23	Dwayne Roloson
72. 1/12/11	vs. Washington	3-0	34	Dwayne Roloson
73. 1/25/11	vs. Toronto	2-0	26	Dwayne Roloson
74. 2/1/11	vs. Philadelphia	4-0	38	Dwayne Roloson
75. 4/3/11	at Chicago	2-0	31	Mike Smith

2011-12

76. 10/22/11	vs. Buffalo	3-0	21	Mathieu Garon
77. 10/29/11	vs. Winnipeg	1-0	28	Dwayne Roloson

2012-13

78. 4/4/13	at Carolina	5-0	45	Ben Bishop
------------	-------------	-----	----	------------

ALL-TIME SHUTOUTS AGAINST

DATE	OPPONENT	SCORE	SAVES	GOALTENDER
1992-93				
1. 12/18/92	vs. New Jersey	0-2	29	Craig Billington
2. 12/31/92	at Chicago	0-5	22	Ed Belfour
3. 1/4/93	at Vancouver	0-7	27	Kirk McLean
4. 2/11/93	vs. Minnesota	0-1	34	Jon Casey
1993-94				
5. 10/9/93	vs. Florida	0-2	35	John Vanbiesbrouck
6. 10/23/93	vs. Toronto	0-2	25	Felix Potvin
7. 11/3/93	at Montreal	0-1	37	Patrick Roy
8. 11/26/93	at Philadelphia	0-3	27	Tommy Soderstrom
9. 12/3/93	vs. Buffalo	0-3	33	Dominik Hasek
10. 11/13/94	at Chicago	0-1	20	Ed Belfour
11. 3/20/94	vs. Washington	0-3	23	Don Beaupre
12. 4/12/94	vs. NY Islanders	0-2	30	Ron Hextall
1994-95				
13. 3/13/95	vs. Washington	0-3	16	Jim Carey
1995-96				
14. 10/14/95	at Washington	0-2	21	Jim Carey
15. 11/1/95	at Pittsburgh	0-10	27	Ken Wregget
16. 12/14/95	at Philadelphia	0-4	18	Ron Hextall
17. 1/2/96	at Calgary	0-10	32	Trevor Kidd
18. 2/4/96	at Detroit	0-2	25	Mike Vernon
19. 3/15/96	at New Jersey	0-5	32	Martin Brodeur
20. 3/17/96	at Ottawa	0-5	30	Damian Rhodes
1996-97				
21. 11/27/96	vs. Buffalo	0-3	32	Dominik Hasek
22. 12/19/96	at Boston	0-3	34	Bill Ranford
23. 2/1/97	vs. Boston	0-3	25	Rob Tallas
24. 2/5/97	at Dallas	0-4	28	Arturs Irbē
25. 3/6/97	vs. Phoenix	0-5	30	Nikolai Khabibulin
26. 3/13/97	vs. NY Islanders	0-3	24	Tommy Salo
27. 4/4/97	at New Jersey	0-3	26	Martin Brodeur
1997-98				
28. 10/10/97	at Detroit	0-3	29	Chris Osgood
29. 10/18/97	at New Jersey	0-5	27	Mike Dunham
30. 11/28/97	at Carolina	0-2	27	Sean Burke
31. 12/5/97	at Buffalo	0-4	38	Dominik Hasek
32. 12/10/97	at Dallas	0-3	12	Ed Belfour
33. 12/14/97	at Philadelphia	0-3	20	Ron Hextall
34. 1/31/98	at Florida	0-2	27	John Vanbiesbrouck
35. 3/11/98	vs. Edmonton	0-2	20	Curtis Joseph
36. 4/1/98	at NY Islanders	0-4	25	Wade Flaherty
37. 4/6/98	vs. NY Islanders	0-3	26	Wade Flaherty
38. 4/18/98	at NY Islanders	0-4	25	Wade Flaherty
1998-99				
39. 10/14/98	vs. NY Islanders	0-2	22	Tommy Salo
40. 12/23/98	at Buffalo	0-2	38	Dominik Hasek
41. 2/2/99	vs. Toronto	0-3	23	Curtis Joseph
42. 3/13/99	at Florida	0-1	24	Sean Burke
43. 3/17/99	vs. Pittsburgh	0-2	16	Jean-Sebastien Aubin
44. 3/24/99	vs. Nashville	0-3	27	Mike Dunham
45. 4/1/99	at St. Louis	0-3	27	Grant Fuhr
1999-00				
46. 10/9/99	at New Jersey	0-1	14	Martin Brodeur
47. 12/18/99	at Philadelphia	0-4	29	Brian Boucher
48. 1/22/00	at NY Islanders	0-2	28	Kevin Weekes
49. 2/8/00	vs. San Jose	0-8	23	Steve Shields
50. 3/21/00	at Boston	0-4	16	Robbie Tallas
(40 min., W), John Grahame (20 min.)				
2000-01				
51. 10/27/00	vs. Ottawa	0-6	24	Jani Hurme
52. 12/8/00	vs. Colorado	0-2	24	David Aebischer
53. 1/12/01	vs. Philadelphia	0-3	21	Roman Cechmanek
54. 1/20/01	at Ottawa	0-3	18	Jani Hurme
55. 2/24/01	at Philadelphia	0-0	36	Roman Cechmanek
56. 3/4/01	at New Jersey	0-6	15	Martin Brodeur
57. 3/22/01	vs. Atlanta	0-2	29	Milan Hnilicka



BE THE THUNDER™

2001-02									
58.	10/7/01	vs. Florida	0-5	28	Roberto Luongo				
59.	11/6/01	at NY Islanders	0-3	29	Chris Osgood				
60.	12/1/01	at Philadelphia	0-1	15	Roman Cechmanek				
61.	12/2/01	at NY Rangers	0-1	20	Mike Richter				
62.	12/2/01	at Minnesota	0-2	36	Dwayne Roloson				
63.	1/4/02	at Chicago	0-2	17	Jocelyn Thibault				
2002-03									
64.	12/23/02	at Washington	0-3	40	Olaf Kolzig				
65.	1/14/03	at Ottawa	0-7	17	Patrick Lalime				
2003-04									
66.	11/6/03	vs. Los Angeles	0-1	30	Roman Cechmanek				
67.	11/11/03	at Florida	0-4	26	Roberto Luongo				
68.	11/23/03	at Carolina	0-0	21	Kevin Weekes				
69.	11/25/03	vs. NY Rangers	0-0	36	Jussi Markkanen				
70.	12/18/03	at Toronto	0-3	21	Ed Belfour				
71.	12/28/03	vs. Anaheim	0-2	31	J.S. Giguere				
72.	1/2/04	vs. Columbus	0-2	37	Marc Denis				
73.	3/21/04	at NY Islanders	0-3	29	Rick DiPietro				
2004-05									
Did Not Play									
2005-06									
74.	10/7/05	at Florida	0-2	27	Roberto Luongo				
75.	3/6/06	vs. Ottawa	0-4	31	Ray Emery				
2006-07									
76.	10/9/06	vs. Atlanta	0-1	34	Kari Lehtonen				
77.	1/26/07	vs. New Jersey	0-2	28	Martin Brodeur				
78.	2/9/07	at NY Rangers	0-5	29	Henrik Lundqvist				
2007-08									
79.	11/1/07	at NY Islanders	0-4	28	Rick DiPietro				
80.	1/15/08	vs. Colorado	0-3	32	Jose Theodore				
81.	2/21/08	at NY Islanders	0-1	32	Rick DiPietro				
82.	3/4/08	vs. Pittsburgh	0-2	35	Marc-Andre Fleury				
83.	3/31/08	vs. Atlanta	0-2	36	Kari Lehtonen				
2008-09									
84.	10/18/08	vs. Minnesota	0-1 (SO)	32	Niklas Backstrom				
85.	10/25/08	vs. San Jose	0-3	22	Brian Boucher				
86.	11/12/08	at Florida	0-4	24	Craig Anderson				
87.	12/13/08	at Ottawa	0-2	24	Martin Gerber				
88.	3/29/09	vs. Ottawa	0-3	20	Brian Elliott				
2009-10									
89.	11/30/03	vs. Colorado	0-3	33	Craig Anderson				
90.	12/7/09	vs. Washington	0-3	26	Semyon Varlamov				
91.	12/13/09	at Chicago	0-4	18	Antti Niemi				
92.	12/17/09	at Detroit	0-3	30	Jimmy Howard				
93.	4/2/10	vs. NY Rangers	0-5	30	Henrik Lundqvist				
2010-11									
94.	10/16/10	at Florida	0-6	29	Tomas Vokoun				
95.	11/4/10	at Los Angeles	0-1	24	Jonathan Quick				
96.	11/26/10	at Washington	0-6	17	Semyon Varlamov				
2011-12									
97.	11/12/11	at St. Louis	0-3	19	Brian Elliott				
98.	2/14/12	vs. Ottawa	0-4	28	Craig Anderson				
2012-13									
99.	3/14/13	vs. NY Islanders	0-2	18	Evgeni Nabokov				
100.	4/25/13	at Boston	0-2	30	Tuukka Rask				

ALL-TIME PENALTY SHOTS FOR

DATE	OPPONENT	SCORE	PLAYER	GOALTENDER	RESULT
1992-93					
1. 10/22/92	vs. Toronto	L, 2-5	Brian Bradley	Felix Potvin	Failed
2. 12/15/92	at Los Angeles	W, 3-2	Mikael Andersson	Robb Stauber	Goal
3. 2/25/93	vs. Chicago	L, 1-5	Steve Maltais	Ed Belfour	Failed
1995-96					
4. 4/3/96	vs. Hartford	W, 4-2	Brian Bradley	Sean Burke	Failed
1996-97					
5. 1/11/97	vs. NY Islanders	T, 4-4	Rob Zamuner	Tommy Salo	Goal
1997-98					
6. 10/9/97	at Chicago	W, 4-1	Rob Zamuner	Chris Terreri	Failed
7. 12/3/97	vs. Phoenix	W, 2-1	Dino Ciccarelli	Nikolai Khabibulin	Failed
1998-99					
8. 11/24/98	vs. Boston	L, 1-4	Daymond Langkow	Rob Talas	Failed
1999-00					
9. 10/15/99	vs. Anaheim	L, 2-3	Stan Drulia	Guy Hebert	Failed
10. 1/7/00	at Edmonton	L, 1-5	Mike Sillinger	Tommy Salo	Failed
11. 1/13/00	vs. NY Islanders	W, 4-2	Dan Kesa	Roberto Luongo	Failed
2000-01					
12. 2/1/01	vs. Buffalo	W, 4-2	Mike Johnson	Martin Biron	Failed
2001-02					
13. 10/30/01	at Toronto	L, 2-3	Vincent Lecavalier	Curtis Joseph	Failed
14. 1/12/02	vs. Ottawa	L, 1-2	Martin St. Louis	Jani Hurne	Failed
15. 2/26/02	vs. Detroit	L, 3-4	Dan Boyle	Domink Hasek	Failed
2002-03					
16. 2/19/03	vs. Atlanta	W, 2-0	Vincent Lecavalier	Milan Hniliak	Failed
17. 3/24/03	at San Jose	W, 4-1	Martin St. Louis	Evgeni Nabokov	Failed
2003-04					
18. 12/2/04	at Pittsburgh	W, 6-2	Dan Boyle	Marc-Andre Fleury	Failed
19. 4/3/04	vs. Atlanta	L, 1-2	Vincent Lecavalier	Kari Lehtonen	Failed
2004-05					
Did Not Play					

2005-06									
20.	10/20/05	at Atlanta	W, 6-0	Ruslan Fedotenko	Michael Gartner	Failed			
21.	1/2/06	at NY Islanders	W, 2-1	Vincent Lecavalier	Garth Snow	Failed			
2006-07									
22.	11/1/06	vs. Atlanta	W, 5-3	Martin St. Louis	Kari Lehtonen	Failed			
23.	11/22/06	at Florida	W, 6-4	Vincent Lecavalier	Alex Auld	Failed			
2007-08									
24.	10/29/07	at NY Rangers	L, 1-3	Vincent Lecavalier	Henrik Lundqvist	Goal			
25.	11/6/07	at Carolina	W, 5-1	Vincent Lecavalier	Cam Ward	Goal			
26.	3/9/08	at Columbus	L, 3-5	Vincent Lecavalier	Pascal Leclaire	Goal			
2008-09									
27.	11/23/08	vs. New Jersey	L, 3-7	Ryan Malone	Scott Clemmensen	Failed			
28.	12/2/08	at Philadelphia	L, 3-4 (OT)	Ryan Malone	Martin Biron	Goal			
29.	11/9/08	at Washington	L, 4-7	Adam Hall	Brent Johnson	Failed			
30.	1/15/09	vs. Philadelphia	W, 4-1	Vincent Lecavalier	Martin Biron	Goal			
31.	1/27/09	vs. Montreal	W, 5-3	Mark Recchi	Carey Price	Failed			
32.	1/20/09	vs. Philadelphia	L, 1-6	Martin St. Louis	Antero Niittymaki	Failed			
33.	2/20/09	vs. Atlanta	L, 3-1	Steven Stamkos	Kari Lehtonen	Failed			
2009-10									
34.	10/29/09	vs. Ottawa	W, 5-2	Martin St. Louis	Brian Elliott	Failed			
35.	12/1/09	vs. Pittsburgh	W, 3-1	Vincent Lecavalier	Marc-Andre Fleury	Failed			
36.	1/14/10	vs. Florida	L, 2-3	Martin St. Louis	Tomas Vokoun	Failed			
37.	3/6/10	vs. Atlanta	W, 6-2	Teddy Purcell	Johan Hedberg	Goal			
2010-11									
38.	10/27/10	vs. Pittsburgh	W, 5-3	Sean Bergenheim	Marc-Andre Fleury	Failed			
39.	12/18/10	vs. Buffalo	W, 3-1	Vincent Lecavalier	Ryan Miller	Failed			
40.	12/20/10	vs. Carolina	W, 5-1	Sean Bergenheim	Justin Peters	Failed			
41.	12/30/10	vs. Montreal	W, 4-1	Steven Stamkos	Carey Price	Goal			
42.	1/5/11	at Florida	L, 1-8	Steven Stamkos	Marc-Andre Fleury	Failed			
43.	1/21/11	at Pittsburgh	W, 2-1	Vincent Lecavalier	Tomas Vokoun	Failed			
44.	4/8/11	vs. Florida	W, 4-2	Vincent Lecavalier	Scott Clemmensen	Goal			
2011-12									
None Taken									
2012-13									
45.	4/27/13	vs. Florida	L, 3-5	Benoit Pouliot	Jacob Markstrom	Failed			

ALL-TIME PENALTY SHOTS AGAINST

DATE	OPPONENT	SCORE	PLAYER	GOALTENDER	RESULT	
1992-93						
1.	11/7/92	at NY Islanders	W, 6-5	Pierre Turgeon	Pat Jablonski	Goal
2.	12/31/92	at Chicago	L, 0-5	Bryan Marchment	Pat Jablonski	Failed
3.	3/9/93	vs. Winnipeg	L, 2-4	Teemu Selanne	Wendell Young	Goal
1995-96						
4.	1/3/96	at Edmonton	W, 5-0	Doug Weight	Daren Pappa	Failed
5.	1/13/96	vs. Ottawa	W, 4-1	Radek Bonk	Daren Pappa	Failed
1997-98						
6.	10/24/97	at NY Rangers	L, 3-4	Mike Keane	Corey Schwab	Goal
7.	12/17/97	vs. Boston	W, 2-0	Steve Heinze	Corey Schwab	Failed
8.	1/14/98	vs. NY Islanders	L, 1-7	Robert Reichel	Zac Bierk	Goal
9.	3/31/98	at Florida	L, 0-2	Tom Fitzgerald	Mark Fitzpatrick	Failed
1998-99						
10.	1/10/99	at NY Rangers	L, 2-5	John MacLean	Bill Ranford	Goal
1999-00						
11.	12/2/99	at Phoenix	L, 1-3	Jeremy Roenick	Dan Cloutier	Goal
2000-01						
12.	1/4/01	at Ottawa	L, 3-8	Marian Hossa	Dan Cloutier	Failed
13.	1/20/01	at Ottawa	L, 0-3	Daniel Alfredsson	Dan Cloutier	Failed
14.	3/23/01	vs. Montreal	L, 2-6	Martin Rucinsky	Kevin Weekes	Goal
2001-02						
15.	11/10/01	vs. Pittsburgh	W, 3-2	Wayne Primeau	Nikolai Khabibulin	Goal
16.	3/22/02	vs. Montreal	T, 3-3	Richard Zednik	Nikolai Khabibulin	Failed
2002-03						
17.	1/22/03	vs. Montreal	T, 2-2	Saku Koivu	Nikolai Khabibulin	Failed
2003-04						
18.	1/19/04	vs. Colorado	L, 4-5 (OT)	Milan Hejduk	Nikolai Khabibulin	Goal
19.	1/27/04	at Pittsburgh	W, 6-2	Brian Holzing	John Grahame	Failed
2004-05						
Did Not Play						
2005-06						
20.	11/20/06	at Carolina	W, 5-2	Justin Williams	John Grahame	Goal
21.	11/23/05	at Washington	W, 4-3	Matt Pettitting	John Grahame	Goal
22.	11/25/05	vs. New Jersey	L, 2-8	Brian Gionta	Sean Burke	Failed
23.	1/17/06	at Los Angeles	W, 4-1	Sean Avery	John Grahame	Failed
24.	2/9/06	vs. Carolina	W, 5-3	Erik Cole	John Grahame	Failed
2006-07						
25.	3/3/07	at Florida	L, 2-6	Ville Peltonen	Marc Denis	Goal
2007-08						
26.	12/23/07	vs. Philadelphia	L, 2-4	Jeffrey Lupul	Karri Ramo	Goal
27.	3/4/08	vs. Pittsburgh	L, 2-2	Petr Sykora	Mike Smith	Failed
2008-09						
28.	12/8/08	at Boston	L, 3-5	P.J. Axelsson	Mike Smith	Failed
29.	4/3/09	at New Jersey	L, 4-5 (OT)	Brendan Shanahan	Karri Ramo	Failed
2009-10						
30.	10/31/09	vs. New Jersey	L, 1-2 (SO)	Jamie Langenbrunner	Antero Niittymaki	Failed
31.	12/13/09	at Chicago	L, 0-4	Troy Brouwer	Antero Niittymaki	Failed
32.	2/14/10	at NY Rangers	L, 2-5	Sean Avery	Mike Smith	Goal
2010-11						
33.	11/27/10	vs. Philadelphia	SD, 3-4	Radek Dvorak	Dan Ellis	Goal
34.	2/15/11	vs. Philadelphia	SD, 3-4	Darroll Powe	Dwayne Roloson	Goal
2011-12						
35.	2/14/12	vs. Ottawa	L, 0-4	Kyle Turris	Mathieu Garon	Failed
2012-13						
36.	3/23/13	vs. New Jersey	W, 5-4(SO)	Tom Kostopoulos	Mathieu Garon	Goal

BEST & WORST RECORD

BEST				WORST				BEST				WORST			
GAME	PTS	RECORD	YEAR(S)	PTS	RECORD	YEAR(S)		GAME	PTS	RECORD	YEAR(S)	PTS	RECORD	YEAR(S)	
1	2	1-0-0	1992-93, 1996-97, 1997-98, 1999-2000, 2002-03, 2003-04, 2005-06, 2006-07, 2007-08, 2010-11, 2011-12, 2012-13	0	0-1-0	1993-94, 1994-95, 1998-99, 2001-02, 2008-09, 2009-10		43	55	25-13-5	2010-11	22	9-30-4	1998-99	
2	4	2-0-0	2002-03, 2003-04, 2007-08, 2010-11	0	0-2-0	1993-94, 1994-95, 2001-02, 2008-09		44	57	26-13-5	2010-11	24	10-30-4	1998-99	
3	6	3-0-0	2002-03, 2003-04, 2007-08, 2010-11	0	0-3-0	1993-94, 2001-02		45	57	26-14-5	2010-11	26	9-28-8	1997-98	
4	8	4-0-0	2003-04	1	0-3-1	1998-99		46	57	26-15-5	2010-11	26	11-30-4	1998-99	
5	10	5-0-0	2003-04	1	0-4-1	1998-99		47	59	27-15-5	2010-11	26	9-30-8	1997-98	
6	12	6-0-0	2003-04	3	1-4-1	1998-99, 2000-01		48	61	28-15-5	2010-11	26	11-32-4	1998-99	
7	13	6-0-1	2003-04	5	2-4-1	1993-94, 1997-98, 1998-99, 2000-01		49	63	29-15-5	2010-11	26	9-31-8	1997-98	
					1-3-3	2008-09		50	65	30-15-5	2010-11	26	11-33-4	1998-99	
8	15	7-0-1	2003-04	5	2-5-1	1997-98, 2000-01		51	67	31-15-5	2010-11	26	9-32-8	1997-98	
9	15	7-1-1	2003-04	5	2-6-1	1997-98, 2000-01		52	69	32-15-5	2010-11	26	11-34-4	1998-99	
10	16	7-1-2	2002-03	6	2-6-2	1997-98		53	69	32-16-5	2010-11	26	9-33-8	1997-98	
		7-1-1	2003-04		2-6-1	2000-01		54	71	33-16-5	2010-11	27	11-35-4	1998-99	
11	18	8-1-1	2003-04	6	2-7-2	1997-98		55	71	33-17-5	2010-11	27	9-36-8	1997-98	
12	19	8-1-2	2003-04	6	2-7-1	2000-01		56	73	34-17-5	2010-11	29	11-38-5	1998-99	
13	19	8-2-2	2003-04	6	2-8-2	1997-98		57	74	34-17-5	2010-11	29	9-37-9	1997-98	
14	21	9-2-2	2003-04	6	2-9-2	1997-98		58	74	34-17-5	2010-11	29	11-39-5	1998-99	
15	23	10-2-2	2003-04	6	2-10-2	1997-98		59	75	34-18-5	2010-11	31	10-37-9	1997-98	
16	25	11-2-2	2003-04	6	2-11-2	1997-98		60	77	35-18-7	2010-11	31	12-39-5	1998-99	
17	26	11-2-3	2003-04	6	2-12-2	1997-98		61	79	36-18-7	2010-11	33	13-42-5	1997-98	
18	26	11-3-1	2003-04	6	2-14-2	1997-98		62	81	37-18-7	2010-11	33	14-42-5	1998-99	
19	27	11-3-4	2003-04	6	2-15-2	1997-98		63	81	37-19-7	2010-11	35	12-41-9	1997-98	
20	27	11-4-4	2003-04	6	2-16-2	1997-98		64	82	35-17-7-5	2003-04	35	15-43-5	1998-99	
21	27	12-6-2	2002-03	8	3-16-2	1997-98		65	84	36-17-7-5	2003-04	37	16-44-5	1998-99	
		11-5-4	2003-04					66	86	37-17-7-5	2003-04	37	14-42-9	1997-98	
22	28	12-6-3	2002-03	10	4-16-2	1997-98		67	88	38-17-7-5	2003-04	37	16-44-9	1998-99	
		13-7-2	2010-11					68	90	39-17-7-5	2003-04	37	16-45-5	1998-99	
23	29	12-6-4	2003-04	11	4-16-3	1997-98		69	91	39-17-8-5	2003-04	39	17-47-5	1998-99	
24	31	13-6-4	2003-04	11	4-17-3	1997-98		70	93	40-17-8-5	2003-04	39	17-48-5	1998-99	
25	31	13-7-4	2003-04	12	4-17-4	1997-98		71	95	41-17-8-5	2003-04	39	17-49-5	1998-99	
		14-8-3	2010-11					72	95	41-18-8-5	2003-04	40	17-49-6	1998-99	
26	31	13-8-4	2003-04	14	5-17-4	1997-98		73	95	41-19-8-5	2003-04	40	17-50-6	1998-99	
		14-9-3	2010-11					74	97	42-19-8-5	2003-04	40	17-51-6	1998-99	
27	33	15-9-3	2010-11	14	5-18-4	1997-98		75	97	42-20-8-5	2003-04	42	18-51-6	1998-99	
28	33	15-10-3	2005-06, 2010-11	14	5-19-4	1997-98		76	97	42-21-8-5	2003-04	43	17-50-9	1997-98	
29	35	16-10-3	2005-06	14	5-20-4	1997-98		77	99	43-21-8-5	2003-04	43	18-51-7	1998-99	
30	37	17-10-3	2005-06	16	6-20-4	1997-98		78	101	44-21-8-5	2003-04	43	17-51-9	1997-98	
31	38	17-10-4	2010-11	16	6-21-4	1997-98		79	103	45-21-8-5	2003-04	43	17-52-9	1997-98	
32	40	18-10-4	2010-11	17	6-21-5	1997-98		80	104	45-21-8-6	2003-04	43	17-53-9	1997-98	
33	42	19-10-4	2010-11	19	7-21-5	1997-98		81	106	46-21-8-6	2003-04	43	17-54-9	1997-98	
					8-22-3	1998-99		82	106	46-22-8-6	2003-04	44	17-55-10	1997-98	
34	43	19-10-5	2010-11	19	8-23-3	1998-99		83	69	29-43-11	1993-94	53	23-53-7	1992-93	
35	45	20-10-5	2010-11	21	7-21-7	1997-98		84	71	30-43-11	1993-94	53	23-54-7	1992-93	
					9-23-3	1998-99									
36	47	21-10-5	2010-11		9-23-3	1998-99									
					9-24-3	1998-99									
37	47	21-11-5	2010-11	21	7-23-7	1997-98									
					9-25-3	1998-99									
38	49	22-11-5	2010-11	21	9-26-3	1998-99									
39	51	23-11-5	2010-11	21	9-27-3	1998-99									
40	53	24-11-5	2010-11	21	9-28-3	1998-99									
41	53	24-12-5	2010-11	21	9-29-3	1998-99									
42	55	25-12-5	2010-11	21	9-30-3	1998-99									



BE THE THUNDER™

SEASON OPENERS & CLOSERS

OPENING GAMES

SEASON	OPENER	HOME OPENER	ROAD OPENER
2012-13	Lightning 6 vs. Washington 3	Lightning 6 vs. Washington 3	Lightning 3 at NY Islanders 4
2011-12	Lightning 5 at Carolina 1	Lightning 4 vs. Florida 7	Lightning 5 at Carolina 1
2010-11	Lightning 5 vs. Atlanta 3	Lightning 5 vs. Atlanta 3	Lightning 4 at Montreal 3 (OT)
2009-10	Lightning 3 at Atlanta 6	Lightning 3 vs. New Jersey 4 (SO)	Lightning 3 at Atlanta 6
2008-09	Lightning 1 vs. NY Rangers 2*	Lightning 1 vs. NY Rangers 2*	Lightning 1 at NY Rangers 2*
2007-08	Lightning 3 vs. New Jersey 1	Lightning 3 vs. New Jersey 1	Lightning 4 at Florida 6
2006-07	Lightning 3 at Atlanta 2 (SO)	Lightning 2 vs. Boston 3	Lightning 3 at Atlanta 2 (SO)
2005-06	Lightning 5 vs. Carolina 2	Lightning 5 vs. Carolina 2	Lightning 0 at Florida 2
2004-05		Did Not Play	
2003-04	Lightning 5 vs. Boston 1	Lightning 5 vs. Boston 1	Lightning 3 at New Jersey 2
2002-03	Lightning 4 at Florida 3	Lightning 5 vs. Carolina 1	Lightning 4 at Florida 3
2001-02	Lightning 2 vs. NY Islanders 3	Lightning 2 vs. NY Islanders 3	Lightning 3 at San Jose 4
2000-01	Lightning 3 vs. NY Islanders 3 (OT)	Lightning 3 vs. NY Islanders 3 (OT)	Lightning 2 at Pittsburgh 3
1999-00	Lightning 4 vs. NY Islanders 2	Lightning 4 vs. NY Islanders 2	Lightning 0 at New Jersey 1
1998-99	Lightning 1 at Florida 4	Lightning 0 vs. NY Islanders 2	Lightning 1 at Florida 4
1997-98	Lightning 4 vs. Carolina 2	Lightning 4 vs. Carolina 2	Lightning 4 at Chicago 1
1996-97	Lightning 4 at Pittsburgh 3 (OT)	Lightning 5 vs. NY Rangers 2	Lightning 4 at Pittsburgh 3 (OT)
1995-96	Lightning 3 vs. Calgary 3 (OT)	Lightning 3 vs. Calgary 3 (OT)	Lightning 0 at Washington 2
1994-95	Lightning 3 vs. Pittsburgh 5	Lightning 3 vs. Pittsburgh 5	Lightning 2 at Florida 4
1993-94	Lightning 1 at New Jersey 2	Lightning 0 vs. Florida 2	Lightning 1 at New Jersey 2
1992-93	Lightning 7 vs. Chicago 3	Lightning 7 vs. Chicago 3	Lightning 1 at Minnesota 2
TOTALS	GP W L T OTL 20 12 6 2 0	GP W L T OTL 20 10 7 2 1	GP W L T OTL 20 7 13 0 0

* played at O2 Arena in Prague, Czech Republic

SEASON OPENER LINEUPS

2012-13

JANUARY 19, 2013

LIGHTNING 6 VS. WASHINGTON 3

TAMPA BAY TIMES FORUM - ATTEN. 19,204

2 Brewer, 3 Aulie, 4 Lecavalier, 6 Salo, 11 Pyatt, 12 Malone, 15 Lee, 16 Purcell, 18 Hall, 19 Crombeen, 25 Carle, 26 St. Louis, 44 Thompson, 47 Bergeron, 67 Pouliot, 77 Hedman, 89 Conacher, 91 Stamkos, 32 Garon, **39 Lindback**

2011-12

OCTOBER 7, 2011

LIGHTNING 5 AT CAROLINA 1

RBC CENTER - ATTEN. 18,680

2 Brewer, 4 Lecavalier, 7 Clark, 9 Downie, 12 Malone, 13 Kubina, 14 Connolly, 16 Purcell, 18 Hall, 19 Moore, 22 Shannon, 26 St. Louis, 44 Thompson, 47 Bergeron, 49 Jones, 77 Hedman, 91 Stamkos, 97 Gilroy, 30 Roloson, **32 Garon**

2010-11

OCTOBER 9, 2010

LIGHTNING 5 VS ATLANTA 3

ST. PETE TIMES FORUM - ATTEN. 19,791

4 Lecavalier, 6 Malone, 7 Clark, 8 R. Jones, 9 Downie, 10 Bergenheim, 12 Gagne, 13 Kubina, 16 Purcell, 18 Hall, 19 Moore, 26 St. Louis, 39 Lundin, 42 Tyrell, 44 Thompson, 48 Vernace, 77 Hedman, 91 Stamkos, 33 Ellis, **41 Smith**

2009-10

OCTOBER 3, 2009

LIGHTNING 3 AT ATLANTA 6

PHILIPS ARENA - ATTEN. 18,545

4 Lecavalier, 5 Ohlund, 6 Foster, 8 Walker, 9 Downie, 11 Halpern, 12 Malone, 13 Tanguay, 14 Meszaros, 16 Miller, 17 Fedoruk, 19 Veilleux, 26 St. Louis, 28 Konopka, 43 Wright, 54 Ranger, 77 Hedman, 91 Stamkos, 30 Niittymaki, **41 Smith**

2008-09

OCTOBER 4, 2008

LIGHTNING 1 VS. NY RANGERS 2

O2 ARENA (PRAGUE, CZECH REP.) - ATTEN. 17,085

4 Lecavalier, 5 Carle, 8 Recchi, 10 Roberts, 12 Malone, 14 Meszaros, 17 Vrbata, 18 Hall, 20 Prospal, 23 Howard, 26 St. Louis, 29 Niskala, 36 Jokinen, 55 O'Brien, 56 Mihalik, 76 Artyukhin, 77 Gratton, 91 Stamkos, 37 Kolzig, **41 Smith**

2007-08

OCTOBER 4, 2007

LIGHTNING 3 VS. NEW JERSEY 1

ST. PETE TIMES FORUM - ATTEN. 19,454

4 Lecavalier, 7 Duelllet, 16 Ward, 17 Hlavac, 19 Richards, 20 Prospal, 21 Darche, 26 St. Louis, 29 MacDonald, 32 Smaby, 36 Roy, 37 Lukowich, 39 Lundin, 54 Ranger, 55 O'Brien, 71 Kuba, 74 Tarnasky, 77 Gratton, 30 Denis, **40 Holmqvist**

2006-07

OCTOBER 5, 2006

LIGHTNING 3 AT ATLANTA 2 (SO)

PHILIPS ARENA - ATTEN. 17,629

3 Janik, 4 Lecavalier, 7 Richardson, 9 Perrin, 15 Alexeev, 17 Fedotenko, 19 Richards, 20 Prospal, 21 Sarich, 22 Boyle, 24 Karlsson, 26 St. Louis, 27 Taylor, 29 Afanasev, 34 Craig, 44 Pratt, 54 Ranger, 71 Kuba, **30 Denis**, 40 Holmqvist

2005-06

OCTOBER 5, 2005

LIGHTNING 5 VS. CAROLINA 2

ST. PETE TIMES FORUM - ATTEN. 22,120

2 Helbling, 4 Lecavalier, 5 Sydor, 8 Cibak, 11 Dingman, 13 Kubina, 17 Fedotenko, 18 DiMaio, 19 Richards, 20 Prospal, 21 Sarich, 22 Boyle, 25 Andreychuk, 26 St. Louis, 27 Taylor, 29 Afanasev, 33 Modin, 44 Pratt, **47 Grahame**, 1 Burke

2004-05

Did Not Play

2003-04

OCTOBER 10, 2003

LIGHTNING 5 VS. BOSTON 1

ST. PETE TIMES FORUM - ATTEN. 20,454

4 Lecavalier, 5 Cullimore, 7 Clymer, 8 Cibak, 11 Dingman, 13 Kubina, 17 Fedotenko, 19 Richards, 21 Sarich, 22 Boyle, 25 Andreychuk, 26 St. Louis, 27 Taylor, 29 Afanasev, 33 Modin, **35 Khabibulin**, 37 Lukowich, 44 Pratt, 47 Grahame, 61 Stillman

2002-03

OCTOBER 10, 2002

LIGHTNING 4 AT FLORIDA 3

OFFICE DEPOT CENTER - ATTEN. 18,013

2 Neckar, 4 Lecavalier, 5 Cullimore, 7 Clymer, 11 Dingman, 13 Kubina, 16 Svitov, 17 Fedotenko, 18 Olvestad, 19 Richards, 20 Prospal, 21 Sarich, 22 Boyle, 25 Andreychuk, 26 St. Louis, 27 Taylor, 28 Keefe, 30 Hodson, **35 Khabibulin**, 37 Lukowich

2001-02
OCTOBER 5, 2001 **LIGHTNING 2 VS. NY ISLANDERS 3**
ST. PETE TIMES FORUM - ATTEN. 20,174
2 Neckar, 5 Cullimore, 7 Clymer, 9 Holzinger, 11 Kudroc, 13 Kubina, 14 Metropolit, 16 Ylonen, 19 Richards, 20 Prospal, 21 Sarich, 25 Andreychuk, 26 St. Louis, 27 Taylor, 30 Zyuzin, 33 Modin, 36 Barnaby, 41 Olvestad, **35 Khabibulin**, 80 Weekes

2000-01
OCTOBER 6, 2000 **LIGHTNING 3 VS. NY ISLANDERS 3 (OT)**
ST. PETE TIMES FORUM - ATTEN. 20,686
2 Mara, 4 Lecavalier, 6 Muir, 8 Warriner, 9 Holzinger, 10 M. Johnson, 13 Kubina, 17 R. Johnson, 19 Richards, 20 Drulia, 21 Sarich, 22 Primeau, 23 Svoboda, 26 St. Louis, 27 Martins, 30 Zyuzin, 33 Modin, 36 Kharitonov, **39 Cloutier**, 80 Weekes

1999-00
OCTOBER 2, 1999 **LIGHTNING 4 VS. NY ISLANDERS 2**
ST. PETE TIMES FORUM - ATTEN. 19,758
2 Houlder, 3 Gusev, 4 Lecavalier, 8 Nylander, 11 Burr, 13 Kubina, 16 Tucker, 17 Guolla, 20 Drulia, 21 Johansson, 23 Svoboda, 25 Kesa, 26 Silling, 30 Zyuzin, 33 Modin, 44 Richer, 56 Herbers, 77 Gratton, 39 Cloutier, **93 Puppa**

1998-99
OCTOBER 9, 1998 **LIGHTNING 1 AT FLORIDA 4**
NATIONAL CAR RENTAL CENTER - ATTEN. 19,200
3 Kubina, 4 Cross, 5 Cullimore, 7 Zamuner, 8 Lecavalier, 10 McCarthy, 12 Cullen, 14 Dykhuis, 15 Ysebaert, 16 D. Tucker, 17 Clark, 20 Renberg, 21 Janney, 23 Sykora, 33 Hogue, 34 Andersson, 39 Ciccone, 44 Richer, **30 Ranford**, 93 Puppa

1997-98
OCTOBER 1, 1997 **LIGHTNING 4 VS. CAROLINA 2**
ST. PETE TIMES FORUM - ATTEN. 17,808
4 Cross, 5 Ulanov, 6 Norton, 7 Zamuner, 8 Huscroft, 9 Toms, 14 Dykhuis, 15 Ysebaert, 19 Bradley, 20 Renberg, 21 Vukota, 22 Ciccarelli, 24 Wiener, 28 Poulin, 29 Selivanov, 34 Andersson, 44 Hamrlík, 79 Vojtek, 32 Schwab, **93 Puppa**

CLOSING GAMES

SEASON	CLOSER	HOME CLOSER	ROAD CLOSER
2012-13	Lightning 3 vs. Florida 5	Lightning 3 vs. Florida 5	Lightning 0 at Boston 2
2011-12	Lightning 4 at Winnipeg 3 (OT)	Lightning 4 vs. Washington 2	Lightning 4 at Winnipeg 3 (OT)
2010-11	Lightning 6 at Carolina 2	Lightning 4 vs. Florida 2	Lightning 6 at Carolina 2
2009-10	Lightning 3 at Florida 1	Lightning 4 vs. Florida 3 (SO)	Lightning 3 at Florida 1
2008-09	Lightning 2 at Atlanta 6	Lightning 2 vs. Washington 4	Lightning 2 at Atlanta 6
2007-08	Lightning 1 at Atlanta 4	Lightning 0 vs. Atlanta 2	Lightning 1 at Atlanta 4
2006-07	Lightning 2 at Atlanta 3 (SO)	Lightning 2 vs. Florida 7	Lightning 2 at Atlanta 3 (SO)
2005-06	Lightning 1 vs. Washington 4	Lightning 1 vs. Washington 4	Lightning 4 at Carolina 5 (SO)
2004-05	Did Not Play		
2003-04	Lightning 1 vs. Atlanta 2	Lightning 1 vs. Atlanta 2	Lightning 7 at Toronto 2
2002-03	Lightning 2 at Atlanta 6	Lightning 1 vs. Philadelphia 4	Lightning 2 at Atlanta 6
2001-02	Lightning 3 at Florida 2 (OT)	Lightning 1 vs. NY Islanders 3	Lightning 3 at Florida 2 (OT)
2000-01	Lightning 1 at Washington 2	Lightning 3 vs. NY Rangers 4 (OT)	Lightning 1 at Washington 2
1999-00	Lightning 2 at Ottawa 5	Lightning 5 vs. Boston 4	Lightning 2 at Florida 6
1998-99	Lightning 2 at Florida 2 (OT)	Lightning 2 vs. Carolina 2 (T)	Lightning 2 at Florida 6
1997-98	Lightning 2 vs. Florida 2	Lightning 2 vs. Florida 2	Lightning 0 at NY Islanders 4
1996-97	Lightning 1 at Hartford 2	Lightning 4 vs. Pittsburgh 3	Lightning 1 at Hartford 2
1995-96	Lightning 1 vs. Philadelphia 3	Lightning 1 vs. Philadelphia 3	Lightning 3 at NY Rangers 2
1994-95	Lightning 3 vs. Ottawa 4	Lightning 3 vs. Ottawa 4	Lightning 1 at Quebec 4
1993-94	Lightning 5 vs. Quebec 2	Lightning 5 vs. Quebec 2	Lightning 4 at Hartford 6
1992-93	Lightning 5 at St. Louis 6	Lightning 2 vs. Chicago 4	Lightning 5 at St. Louis 6
TOTALS	GP W L T OTL 20 5 13 1 1	GP W L T OTL 20 6 11 1 2	GP W L T OTL 20 6 12 0 2

1996-97
OCTOBER 5, 1996 **LIGHTNING 4 AT PITTSBURGH 3 (OT)**
CIVIC ARENA - ATTEN. 17,204
2 Houlder, 4 Cross, 7 Zamuner, 11 Burr, 12 Cullen, 19 Bradley, 20 Poeschek, 22 Ciccarelli, 23 Bellows, 24 Wiener, 26 Wells, 27 Shaw, 28 Poulin, 29 Selivanov, 34 Andersson, 44 Hamrlík, 77 Gratton, 92 Gavey, 32 Schwab, **93 Puppa**

1995-96
OCTOBER 7, 1995 **LIGHTNING 3 VS. CALGARY 3**
THUNDERDOME - ATTEN. 22,735
3 Charron, 4 Cross, 7 Zamuner, 11 Burr, 12 Cullen, 14 J. Tucker, 15 Ysebaert, 18 Langkow, 19 Bradley, 20 Poeschek, 22 Gavey 23, Bellows, 28 Finn, 29 Selivanov, 34 Andersson, 39 Ciccone, 44 Hamrlík, 77 Gratton, 85 Klima, 30 Bergeron, **93 Puppa**

1994-95
JANUARY 20, 1995 **LIGHTNING 3 VS. PITTSBURGH 5**
THUNDERDOME - ATTEN. 26,387
3 Charron, 4 Cross, 7 Zamuner, 14 J. Tucker, 18 Savard, 19 Bradley, 20 Poeschek, 22 Chambers, 24 Cole, 25 Bergevin, 27 Cummins, 28 Bureau, 29 Selivanov, 34 Andersson, 39 Ciccone, 44 Hamrlík, 77 Gratton, 85 Klima, 30 Bergeron, **93 Puppa**

1993-94
OCTOBER 6, 1993 **LIGHTNING 1 AT NEW JERSEY 2**
MEADOWLANDS ARENA - ATTEN. 12,946
2 Beers, 6 Dufresne, 7 Zamuner, 9 Savard, 10 Creighton, 11 McDougall, 14 J. Tucker, 17 Gallant, 18 DiMaio, 20 Poeschek, 22 Chambers, 24 Cole, 25 Bergevin, 29 Reekie, 34 Andersson, 77 Gratton, 85 Klima, 35 Jablonski, **93 Puppa**

1992-93
OCTOBER 7, 1992 **LIGHTNING 7 VS. CHICAGO 3**
EXPO HALL - ATTEN. 10,425
3 Crossman, 5 Ramage, 7 Zamuner, 8 Hodge, 9 Semenov, 10 Creighton, 14 J. Tucker, 16 Kontos, 17 McRae, 18 DiMaio, 19, Bradley, 23 Hartman, 25 Bergevin, 27 Drulia, 29 Reekie, 32 Tagliani, 34 Andersson, 44 Hamrlík, **1 Young**, 35 Jablonski

BOLD - indicates starting goaltender.



SEASON CLOSING LINEUPS

2012-13

APRIL 27, 2013

TAMPA BAY TIMES FORUM - ATTEN. 19,204

2 Brewer, 3 Aulie, 4 Lecavalier, 6 Salo, 11 Pyatt, 12 Malone, 16 Purcell, 17 Killorn, 19 Crombeen, 25 Carle, 26 St. Louis, 28 M. Roy, 42 Tyrell, 44 Thompson, 67 Pouliot, 76 Labrie, 77 Hedman, 91 Stamkos, 32 Garon, **39 Lindback**

LIGHTNING 3 VS. FLORIDA 5

2011-12

APRIL 7 LIGHTNING 4 AT WINNIPEG 3 (OT)

MTS CENTRE - ATTEN. 15,004

2 Brewer, 3 Aulie, 4 Lecavalier, 7 Clark, 11 Pyatt, 12 Malone, 14 Connolly, 15 Lee, 16 Purcell, 18 Hall, 19, Brown, 23 Commodore, 26 St. Louis, 29 Mikkelsen, 34 Wyman, 44 Thompson, 77 Hedman, 91 Stamkos, **30 Roloson**, 35 Caron

2010-11

APRIL 9, 2011

RBC CENTER - ATTEN. 17,805

2 Brewer, 4 Lecavalier, 5 Ohlund, 7 Clark, 9 Downie, 10 Bergenheim, 12 Gagne, 13 Kubina, 16 Purcell, 18 Hall, 19 Moore, 26 St. Louis, 32 Smaby, 39 Lundin, 42 Tyrell, 44 Thompson, 47 Bergeron, 91 Stamkos, 35 Roloson, **41 Smith**

LIGHTNING 6 AT CAROLINA 2

2009-10

APRIL 11, 2010

BANKATLANTIC CENTER - ATTEN. 15,884

4 Lecavalier, 5 Ohlund, 6 Foster, 8 Walker, 9 Downie, 12 Malone, 13 Tangway, 14 Meszaros, 16 Purcell, 19 Veilleux, 26 St. Louis, 27 Bochenski, 28 Konopka, 39 Lundin, 44 Thompson, 55 Lashoff, 58 Jackson, 91 Stamkos, 30 Niittymaki, **41 Smith**

LIGHTNING 3 AT FLORIDA 1

2008-09

APRIL 11, 2009

PHILIPS ARENA - ATTEN. 17,122

6 Melicher, 7 Welch, 11 Halpern, 18 Hall, 20 Prospal, 24 Pettinger, 26 St. Louis, 27 Bochenski, 28 Konopka, 32 Smaby, 33 Koci, 38 Szczechura, 44 Karsums, 51 Quick, 55 Lashoff, 56 Mihalik, 76 Artyukhin, 91 Stamkos, **30 McKenna**, 31 Ramo

LIGHTNING 2 AT ATLANTA 6

2007-08

APRIL 5, 2008

PHILIPS ARENA - ATTEN. 18,732

2 Picard, 3 Janik, 7 Ouellet, 10 Jokinen, 11 Halpern, 16 Ward, 21 Darche, 22 Boyle, 24 Karlsson, 26 St. Louis, 29 MacDonald, 32 Smaby, 37 Lukowich, 39 Lundin, 42 Lessard, 61 Stewart, 71 Kuba, 74 Tarnasky, 31 Ramo, **41 Smith**

LIGHTNING 1 AT ATLANTA 4

2006-07

APRIL 7, 2007

PHILIPS ARENA - ATTEN. 18,756

4 Lecavalier, 9 Perrin, 16 Ward, 17 Fedotenko, 19 Richards, 20 Prospal, 21 Sarich, 22 Boyle, 26 St. Louis, 27 Taylor, 36 Roy, 44 Pratt, 49 Jones, 54 Ranger, 55 O'Brien, 61 Stewart, 71 Kuba, 74 Tarnasky, 31 Ramo, **40 Holmqvist**

LIGHTNING 2 VS. ATLANTA 3 (SO)

2005-06

APRIL 18, 2006

ST. PETE TIMES FORUM - ATTEN. 20,154

2 Helbling, 4 Lecavalier, 5 Sydor, 8 Cibak, 11 Dingman, 17 Fedotenko, 18 DiMaio, 19 Richards, 21 Sarich, 22 Boyle, 26 St. Louis, 27 Taylor, 29 Afanasev, 33 Modin, 34 Craig, 44 Pratt, 54 Ranger, 76 Artyukhin, **47 Grahame**, 1 Burke

LIGHTNING 1 VS. WASHINGTON 4

2004-05

Did Not Play

2003-04

APRIL 3, 2004

ST. PETE TIMES FORUM - ATTEN. 20,244

4 Lecavalier, 5 Cullimore, 8 Cibak, 9 Perrin, 11 Dingman, 13 Kubina, 17 Fedotenko, 19 Richards, 21 Sarich, 22 Boyle, 25 Andreychuk, 26 St. Louis, 27 Taylor, 33 Modin, 36 Roy, 37 Lukowich, 55 Sydor, 61 Stillman, **35 Khabibulin**, 47 Grahame

LIGHTNING 1 VS. ATLANTA 2

2002-03

APRIL 6, 2003

PHILIPS ARENA - ATTEN. 18,033

3 Bergevin, 4 Lecavalier, 5 Cullimore, 7 Clymer, 11 Dingman, 13 Kubina, 15 Alexeev, 16 Svitov, 17 Fedotenko, 18 Olvestad, 19 Richards, 20 Prospal, 21 Sarich, 23 Laakkonen, 26 St. Louis, 27 Taylor, 33 Modin, 35 Khabibulin, 44 Pratt, **47 Grahame**

LIGHTNING 2 AT ATLANTA 6

2001-02

APRIL 14, 2002

NATIONAL CAR RENTAL CENTER - ATTEN. 18,219

2 Neckar, 4 Lecavalier, 5 Cullimore, 7 Clymer, 11 Dingman, 13 Kubina, 15 Alexeev, 19 Richards, 20 Prospal, 21 Sarich, 22 Boyle, 24 Willis, 25 Andreychuk, 28 Keefe, 33 Modin, 41 Olvestad, 44 Pratt, 46 Cibak, 31 Kochan, **35 Khabibulin**

LIGHTNING 3 AT FLORIDA 2 (OT)

2000-01

APRIL 8, 2001

MCI CENTER - ATTEN. 18,672

2 Neckar, 4 Lecavalier, 5 Cullimore, 6 Aucoin, 7 Clymer, 10 Emmons, 13 Kubina, 14 Kharitonov, 17 R. Johnson, 19 Richards, 21 Sarich, 26 St. Louis, 28 Ekman, 30 Yuzin, 34 Dwyer, 36 Barnaby, 37 Afanasev, 73 Elch, **31 Fiherty**, 35 Khabibulin

LIGHTNING 1 AT WASHINGTON 2

1999-00

APRIL 9, 2000

COREL CENTER - ATTEN. 18,022

2 Mara, 5 Gardiner, 6 Muir, 7 Clymer, 8 Warriner, 9 Holzeinger, 10 M. Johnson, 15 Svejckovsky, 17 R. Johnson, 19 Richards, 21 Sarich, 22 Orulika, 23 Primeau, 25 Hay, 28 Ekman, 33 Modin, 43 Freadrich, 46 Skopintsev, **35 Kochan**, 39 Cloutier

LIGHTNING 2 AT OTTAWA 5

1998-99

APRIL 17, 1999

NATIONAL CAR RENTAL CENTER - ATTEN. 19,079

3 Gusev, 4 Cross, 5 Cullimore, 7 Zamuner, 8 Lecavalier, 11 Kelly, 13 Kubina, 14 Petrovicky, 16 Tucker, 21 Daigle, 22 Mara, 26 Sillinger, 27 Forbes, 44 Richer, 49 Wilkie, 55, Bannister, 64 Bonsignore, 77 Gratton, 32 Schwab, **35 Wilkinson**

LIGHTNING 2 AT FLORIDA 6

1997-98

APRIL 18, 1998

ST. PETE TIMES FORUM - ATTEN. 14,261

3 Kubina, 4 Cross, 6 Wilkie, 7 Zamuner, 10 McCarthy, 14 Dykhuis, 15 Ysebaert, 16 Tucker, 17 Peterson, 18 Langkow, 20 Renberg, 21 Hull, 33 Racine, 34 Andersson, 36 DeBrusk, 39 Ciccone, 62 Nazarov, 64 Bonsignore, 1 Bierk, **30 Fitzpatrick**

LIGHTNING 2 VS. FLORIDA 2

1996-97

APRIL 13, 1997

HARTFORD CIVIC CENTER - ATTEN. 14,660

2 Houlder, 4 Cross, 5 Ulanov, 6 Norton, 7 Zamuner, 8 Huscroft, 9 Toms, 11 Burr, 15 Ysebaert, 18 Langkow, 20 Poeschek, 22 Ciccarelli, 24 Wiemer, 28 Poulin, 29 Selivanov, 44 Hamrlik, 74 Myhres, 77 Gratton, **31 Tabaracci**, 32 Schwab

LIGHTNING 1 AT HARTFORD 2

1995-96

APRIL 14, 1996

THUNDERDOME - ATTEN. 23, 697

2 Houlder, 4 Cross, 5 Ulanov, 7 Zamuner, 11 Burr, 12 Cullen, 14 Tucker, 15 Ysebaert, 20 Poeschek, 22 Gavey, 23 Bellows, 27 Shaw, 28 Poulin, 29 Selivanov, 34 Andersson, 44 Hamrlik, 77 Gratton, 95 Petit, **1 Reese**, 35 Wilkinson

LIGHTNING 1 VS. PHILADELPHIA 3

1994-95

MAY 3, 1995

THUNDERDOME - ATTEN. 21,689

3 Charron, 4 Cross, 6 Plavsic, 7 Zamuner, 9 Wiemer, 14 Tucker, 15 Ysebaert, 19 Bradley, 25 Bergevin, 27 Semak, 28 Bureau, 29 Selivanov, 33 Myhres, 34 Andersson, 39 Ciccone, 44 Hamrlik, 77 Gratton, 95 Klima, **30 Bergeron**, 93 Pupp

LIGHTNING 3 VS. OTTAWA 4

1993-94

APRIL 14, 1994

THUNDERDOME - ATTEN. 21,094

7 Zamuner, 9 Savard, 10 Creighton, 14 Tucker, 15 Elynuik, 17 Gallant, 19 Bradley, 20 Poeschek, 22 Chambers, 23 Joseph, 24 Cole, 25 Bergevin, 28 Bureau, 34 Andersson, 39 Ciccone, 44 Hamrlik, 77 Gratton, 85 Klima, 1 Young, **93 Pupp**

LIGHTNING 5 VS. QUEBEC 2

1992-93

APRIL 15, 1993

ST. LOUIS ARENA - ATTEN. 17,816

2 Beers, 7 Zamuner, 10 Creighton, 11 Kasper, 14 Tucker, 17 Lafreniere, 19 Bradley, 20 Gilhen, 21 Bergland, 22 Chambers, 24 Cole, 25 Bergevin, 26, Hervey, 27 Drulika, 34 Andersson, 37 Maltais, 40 LiPuma, 44 Hamrlik, 30 Bergeron, **35 Jablonski**

LIGHTNING 5 AT ST LOUIS 6

BOLD - indicates starting goaltender.

2011-2012 STATS

2011-2012 INDIVIDUAL SCORING
(38-36-8, 84 pts., 3rd Southeast Division)

PLAYERS

POS	#	PLAYER	GP	G	A	P	+/-	PIM	PP	SH	GW	OT	S	S%	TOI/G
C	91	Steven Stamkos	82	60	37	97	7	66	12	0	12	5	303	19.8	22:01
R	26	Martin St. Louis	77	25	49	74	-3	16	4	0	3	1	185	13.5	22:37
R	16	Teddy Purcell	81	24	41	65	9	16	8	0	3	1	152	15.8	16:07
C	4	Vincent Lecavalier	64	22	27	49	-2	50	5	0	5	1	182	12.1	18:55
L	12	Ryan Malone	68	20	28	48	-11	82	5	1	2	1	144	13.9	17:41
D	47	Marc-Andre Bergeron	43	4	20	24	6	20	1	0	0	0	80	5	19:21
D	77	Victor Hedman	61	5	18	23	-9	65	0	0	0	0	82	6.1	23:05
D	2	Eric Brewer	82	1	20	21	-5	49	0	0	0	0	83	1.2	23:16
C	11	Tom Pyatt	74	12	7	19	-19	8	1	0	1	0	95	12.6	14:47
D	15	Brian Lee	55	1	15	16	-8	35	0	0	0	0	32	3.1	15:32
C	44	Nate Thompson	68	9	6	15	-23	21	0	0	1	0	85	10.6	14:49
R	14	Brett Connolly	68	4	11	15	-9	30	1	0	2	1	94	4.3	11:28
D	7	Brett Clark	82	2	13	15	-26	20	0	0	0	0	61	3.3	18:22
D	27	Bruno Gervais	50	6	7	13	-4	8	1	0	0	0	57	10.5	14:16
R	22	Ryan Shannon	45	4	8	12	-11	10	1	0	0	0	46	8.7	12:01
R	34	JT Wyman	40	2	9	11	1	8	0	0	1	0	31	6.5	10:32
R	20	Tim Wallace	49	3	6	9	-3	16	0	0	1	0	26	11.5	8:35
R	18	Adam Hall	57	2	5	7	-11	17	0	0	1	0	63	3.2	11:51
C	24	Trevor Smith	16	2	3	5	2	4	0	0	0	0	17	11.8	12:27
C	42	Dana Tyrell	26	0	5	5	-5	6	0	0	0	0	23	0	10:30
D	29	Brendan Mikkelsen	41	1	2	3	-4	13	0	0	0	0	45	2.2	14:24
D	3	Keith Aulie	36	0	3	3	-7	29	0	0	0	0	18	0	13:26
L	76	Pierre-Cedric Labrie	14	0	2	2	-2	15	0	0	0	0	5	0	5:54
D	23	Mike Commodore	30	0	2	2	7	38	0	0	0	0	23	0	12:36
L	59	Mike Angelidis	6	1	0	1	-1	5	0	0	0	0	8	12.5	6:29
R	19	J.T. Brown	5	0	1	1	2	0	0	0	0	0	13	0	13:51
C	21	Mattias Ritola	5	0	0	0	-2	6	0	0	0	0	14	0	10:50
D	43	Evan Oberg	3	0	0	0	2	0	0	0	0	0	3	0	9:50
R	21	Brandon Segal	10	0	0	0	-2	4	0	0	0	0	8	0	6:35

GOALTENDERS

#	PLAYER	GP	TOI	GAA	W	L	OTL	SA	GA	SV	SV%	SO	G	A	PIM
32	Mathieu Garon	48	2,483:45	2.85	23	16	4	1191	118	1073	0.901	1	0	2	0
35	Sebastien Caron	3	134:40	3.11	1	1	0	57	7	50	0.877	0	0	0	0
40	Dustin Tokarski	5	243:35	3.44	1	3	1	116	14	102	0.879	0	0	1	2
30	Dwayne Roloson	40	2,098:31	3.66	13	16	3	1126	128	998	0.886	1	0	0	6

TRADED PLAYERS

POS	#	PLAYER	GP	G	A	P	+/-	PIM	PP	SH	GW	OT	S	S%	TOI/G
R	9	Steve Downie	55	12	16	28	-15	121	2	0	1	0	99	12.1	15:30
D	97	Matt Gilroy	53	2	15	17	2	16	0	0	0	0	60	3.3	17:36
C	49	Blair Jones	22	2	2	4	-3	10	0	0	0	0	21	9.5	8:26
D	13	Pavel Kubina	52	3	6	11	1	59	0	0	1	0	56	5.4	19:54
C	19	Dominic Moore	56	4	15	19	-10	48	0	1	1	0	74	5.4	16:16

2011-2012 GAME-BY-GAME RESULTS

#	OPPONENT	RESULT	RECORD	SCORERS	W GOAL	PP	PK	SF-SA	W-L GOALTENDER	ATTEND.
1	10/7 @ CAR	W, 5-1	1-0-0	St. Louis, Lecavalier (p), Downie (p), Hall, Malone	Lecavalier	2-6	5-5	34-33	Roloson-Ward	18,680+
2	10/8 @ BOS	L, 4-1	1-1-0	St. Louis	Paille	0-5	5-5	26-42	Thomas-Garon	17,565+
3	10/10 @ WSH	L, 6-5**	1-1-1	Purcell (p), Gervais, Moore, Thompson, Clark	Hendricks (x)	0-4	7-7	28-43	Vokoun-Roloson	18,506+
4	10/13 @ NYI	L, 5-1	1-2-1	Stamkos	Moulson	0-3	4-4	35-34	Montoya-Roloson	9,759
5	10/15 @ FLA	L, 3-2**	1-2-2	Bergeron, Bergeron	Goc (x)	0-2	4-6	30-38	Theodore-Garon	18,352+
6	10/17 vs. FLA	L, 7-4	1-3-2	Purcell (p), Hedman, Lecavalier, Stamkos	Versteeg	1-3	4-9	39-33	Theodore-Roloson	19,204+
7	10/20 vs. NYI	W, 4-1	2-3-2	Malone (p), Lecavalier, Stamkos, Clark	Lecavalier	1-3	2-2	30-17	Garon-Montoya	18,181
8	10/22 vs. BUF	W, 3-0	3-3-2	Kubina, St. Louis, Hedman	Kubina	0-1	3-3	26-21	Garon-Miller	19,204+
9	10/25 @ BUF	W, 4-3	4-3-2	Lecavalier, Thompson, Stamkos, Malone	Malone	0-3	3-3	23-39	Garon-Miller	18,690+
10	10/27 @ NSH	L, 5-3	4-4-2	Stamkos, Purcell (p), Stamkos	Spaling	1-2	3-3	32-27	Rinne-Garon	16,619
11	10/29 vs. WPG	W, 1-0	5-4-2	Lecavalier (p)	Lecavalier	1-4	2-2	27-28	Roloson-Pavelec	19,204+
12	11/1 @ CAR	L, 4-2	5-5-2	Purcell, Connolly	Skinner	0-2	1-2	30-31	Ward-Roloson	13,374
13	11/4 vs. CHI	W, 5-4*	6-5-2	Stamkos, Connolly, Stamkos, Stamkos (p), Lecavalier (y)	Lecavalier	1-1	1-2	32-32	Roloson-Emery	19,204+
14	11/6 @ FLA	W, 4-3**	7-5-2	Malone (p), Stamkos, Purcell	Moore (x)	1-3	1-2	37-41	Roloson-Theodore	15,066
15	11/9 vs. PHI	W, 2-1*	8-5-2	Bergeron (p), Connolly (y)	Connolly	1-7	4-5	24-15	Roloson-Bryzgalov	19,204
16	11/12 @ STL	L, 3-0	8-6-2		Russell	0-5	3-3	19-24	Elliott-Garon	19,150+
17	11/14 @ WPG	L, 5-2	8-7-2	St. Louis, Stamkos	Flood	0-6	1-2	32-39	Pavelec-Roloson	15,004+
18	11/17 vs. PIT	W, 4-1	9-7-2	Lecavalier, Connolly (p), Downie (p), Lecavalier	Connolly	2-6	7-7	18-34	Roloson-Fleury	18,509
19	11/19 vs. NJD	L, 4-2	9-8-2	St. Louis, Shannon	Clarkson	0-6	6-8	23-24	Brodeur-Roloson	18,894
20	11/22 vs. TOR	L, 7-1	9-9-2	Lecavalier (p)	Connolly	1-5	2-4	28-26	Gustavsson-Roloson	19,204+
21	11/25 @ FLA	W, 2-1*	10-9-2	Lecavalier, Stamkos (p, y)	Stamkos	1-2	4-4	31-24	Garon-Theodore	17,380+



BE THE THUNDER™

#	OPPONENT	RESULT	RECORD	SCORERS	W GOAL	PP	PK	SF-SA	W-L GOALTENDER	ATTEND.
22	11/26 vs. FLA	W, 5-1	11-9-2	St. Louis, Pyatt, Stankos, Malone, Stankos	Pyatt	0-2	6-6	34-25	Garon-Markstrom	17,841
23	11/28 @ MIN	L, 3-1	11-10-2	Stankos	Bouchard	0-2	2-2	33-24	Backstrom-Garon	16,828
24	11/30 @ DET	L, 4-2	11-11-2	St. Louis (p), Stankos	Holmstrom	1-4	4-5	23-35	Howard-Roloson	20,066*
25	12/3 vs. NYR	L, 4-2	11-12-2	Downie, Pyatt	Stepan	0-1	2-2	26-36	Lundqvist-Garon	19,204*
26	12/5 @ OTT	L, 4-2	11-13-2	Gervais, St. Louis	Foligno	0-3	3-3	33-31	Anderson-Roloson	18,742
27	12/6 @ NYI	L, 5-1	11-14-2	St. Louis	Martin	0-3	3-5	24-34	Montoya-Garon	9,486
28	12/8 @ NVR	W, 3-2**	12-14-2	Malone, Moore (s)	Moore (x)	0-4	5-6	31-30	Garon-Lundqvist	18,200*
29	12/10 @ PHI	L, 5-2	12-15-2	Shannon, Lecavalier (p)	Simmonds	1-4	3-5	19-32	Bryzgalov-Garon	19,772*
30	12/12 vs. NJD	L, 5-4	12-16-2	Downie, Jones, Stankos (p), Stankos	Henrique	1-5	2-3	36-22	Hedberg-Garon	17,341
31	12/15 vs. CGY	W, 5-4*	13-16-2	Purcell (p), Pyatt, Malone, Thompson, Stankos (y)	Stankos	1-1	2-3	34-27	Garon-Kiprusoff	17,241
32	12/17 @ CLB	W, 3-2	14-16-2	Bergeron, Brewer, Stankos	Stankos	0-3	4-5	28-28	Garon-Mason	16,108
33	12/21 @ SIS	L, 7-2	14-17-2	Moore, St. Louis	Desjardins	0-5	2-4	24-43	Niemi-Garon	17,562*
34	12/23 @ COL	L, 2-1*	14-17-3	Kubina	Duchene	0-3	3-3	30-29	Giguere-Garon	16,165
35	12/27 vs. PHI	W, 5-1	15-17-3	Gervais, Stankos, Downie, Stankos (p), Lecavalier	Stankos	1-4	4-4	16-32	Garon-Bryzgalov	19,204*
36	12/29 vs. MTL	W, 4-3	16-17-3	Stankos, Wyman, Bergeron, Lecavalier	Lecavalier	0-3	2-3	22-34	Garon-Price	19,204*
37	12/31 vs. CAR	W, 5-2	17-17-3	Stankos, Stankos, Stankos (p), Purcell, Downie	Stankos	1-3	2-4	32-26	Garon-Ward	19,204*
38	1/3 @ TOR	L, 7-3	17-18-3	Lecavalier, Stankos, Kubina	Boyce	0-5	4-6	24-42	Gustavsson-Garon	19,425*
39	1/5 @ OTT	L, 4-1	17-19-3	Stankos	Turris	0-3	2-2	36-24	Anderson-Roloson	19,944*
40	1/7 @ MTL	L, 3-1	17-20-3	Lecavalier	Pacioretty	0-1	1-2	24-28	Price-Garon	21,273*
41	1/10 vs. VAN	L, 5-4**	17-19-4	Stankos, Lecavalier, Downie, Malone	Raymond (x)	0-3	4-4	31-28	Schneider-Roloson	17,630
42	1/12 vs. CAR	L, 5-2	17-21-4	Thompson, Purcell	Harrison	0-2	1-1	36-32	Ward-Garon	16,553
43	1/13 @ WSH	L, 4-3	17-22-4	Pyatt, Stankos (p), Lecavalier	Brouwer	1-5	2-4	31-20	Vokoun-Roloson	18,506*
44	1/15 vs. PIT	L, 6-3	17-23-4	Gilroy, Malone (p), Purcell	Malkin	1-1	3-5	20-44	Feury-Garon	19,204*
45	1/17 vs. BOS	W, 5-3	18-23-4	Lecavalier, Pyatt, Malone, Moore, Stankos	Moore	0-4	3-3	31-29	Garon-Thomas	19,204*
46	1/20 @ DAL	W, 2-1	19-23-4	Purcell, Purcell	Purcell	0-3	4-4	22-28	Garon-Lehtonen	14,836
47	1/21 @ PHX	W, 4-3	20-23-4	Stankos, Purcell, St. Louis, Downie	Downie	0-2	3-4	21-36	Roloson-Smith	12,714
48	1/24 vs. CLB	W, 4-2	21-23-4	Angellidis, Lecavalier (p), St. Louis, Thompson	St. Louis	1-4	2-2	31-24	Garon-Sanford	16,859
49	1/31 vs. WSH	W, 4-3*	22-23-4	Purcell, St. Louis, Thompson, Stankos (y)	Stankos	0-1	3-3	31-30	Garon-Vokoun	17,754
50	2/2 vs. WPG	L, 2-1*	22-23-5	Hedman	Wellwood	0-2	2-2	31-24	Pavelec-Garon	16,923
51	2/4 vs. FLA	W, 6-3	23-23-5	Thompson, Lecavalier, St. Louis, Stankos, St. Louis, St. Louis (p)	Stankos	1-3	3-3	34-20	Garon-Clemmensen	19,204*
52	2/7 vs. LAK	L, 3-1	23-24-5	Stankos	Clifford	0-3	2-2	25-20	Quick-Roloson	16,489
53	2/9 @ NYR	L, 4-3*	23-24-6	Stankos, Lecavalier, Gervais (p)	Richards	1-2	2-3	17-31	Biron-Garon	18,200*
54	2/11 @ BUF	W, 2-1	24-24-6	Downie, Stankos	Stankos	0-3	1-1	28-27	Garon-Miller	18,690*
55	2/12 @ PIT	L, 4-2	24-25-6	Downie, Downie	Letang	0-2	3-4	23-41	Johnson-Garon	18,506*
56	2/14 vs. OTT	L, 4-0	24-26-6	Karlsson	0-2	1-2	28-27	Anderson-Garon		17,488
57	2/16 vs. SIS	W, 6-5*	25-26-6	Stankos, Purcell (p), Downie, Stankos, St. Louis, St. Louis (y)	St. Louis	1-1	2-3	25-50	Roloson-Niemi	16,819
58	2/18 vs. WSH	W, 2-1	26-26-6	Pyatt, Stankos	Stankos	0-5	2-2	23-24	Garon-Vokoun	19,204*
59	2/21 vs. ANA	W, 3-2	27-26-6	Stankos (p), Stankos, Purcell	Purcell	1-2	2-2	16-30	Garon-Hiller	18,309
60	2/23 @ WPG	L, 4-3	27-27-6	Stankos (p), Purcell, St. Louis (p)	Byfuglien	2-5	1-3	25-34	Pavelec-Garon	15,004*
61	2/25 @ PIT	L, 8-1	27-28-6	Purcell (p)	Cooke	1-6	0-2	35-34	Feury-Roloson	18,596*
62	2/26 @ NJD	W, 4-3	28-28-6	St. Louis, St. Louis (p), Gilroy, St. Louis	St. Louis	1-3	3-4	16-22	Garon-Brodeur	15,981
63	2/28 vs. MTL	W, 2-1	29-28-6	Stankos, Hall	Hall	0-3	3-3	22-24	Garon-Price	18,878
64	3/2 vs. NYR	W, 4-3*	30-28-6	Pyatt, Purcell, Stankos, Malone (y)	Malone	0-4	1-2	31-19	Garon-Lundqvist	19,204*
65	3/3 @ CAR	W, 4-3*	31-28-6	Wallace, Stankos, Purcell (p), Stankos (p, y)	Stankos	2-4	2-2	23-28	Garon-Ward	17,116
66	3/6 vs. OTT	L, 7-3	31-29-6	Shannon, Wallace, Stankos (p)	Karlsson	1-3	1-3	28-35	Bishop-Roloson	18,967
67	3/8 @ WSH	L, 3-2*	31-29-7	Malone (p), Purcell (p)	Ovechkin	2-3	2-2	26-32	Vokoun-Tokarski	18,506*
68	3/10 vs. CAR	L, 4-2	31-30-7	Malone, Thompson	Skinner	0-2	0-1	38-26	Ward-Tokarski	18,554
69	3/13 vs. BOS	W, 6-1	32-30-7	Pyatt, Thompson, Shannon (p), Hedman, Stankos, Stankos	Thompson	1-3	3-3	17-34	Tokarski-Turco	19,204*
70	3/15 vs. TOR	L, 3-1	32-31-7	St. Louis	Crabb	0-5	5-6	35-28	Reimer-Tokarski	19,204*
71	3/17 vs. STL	L, 3-1	32-32-7	Mikkelsen	Schwartz	0-3	1-2	23-21	Halak-Roloson	18,777
72	3/19 vs. BUF	L, 7-3	32-33-7	Gervais, Smith, Malone	Tropp	0-2	2-4	27-38	Miller-Tokarski	17,212
73	3/22 vs. EDM	W, 3-2**	33-33-7	Pyatt (p), Pyatt	Purcell (x)	1-4	1-1	21-36	Roloson-Khabibulin	17,893
74	3/24 vs. NYI	W, 4-3	34-33-7	Stankos, Stankos, Pyatt, Wallace	Wallace	0-3	2-3	26-37	Roloson-Montoya	19,204*
75	3/26 @ PHI	W, 5-3	35-33-7	Malone (s), Stankos (p), St. Louis, Wyman, Pyatt	Wyman	1-3	5-6	15-38	Roloson-Bryzgalov	19,590*
76	3/27 @ BOS	L, 5-2	35-34-7	Stankos, Stankos (p)	Pouliot	1-4	5-5	18-38	Thomas-Roloson	17,565*
77	3/29 @ NJD	L, 6-4	35-35-7	Malone, Malone, Malone, Smith	Ponikarovsky	0-3	3-4	20-38	Brodeur-Roloson	15,380
78	3/31 vs. WPG	W, 3-2*	36-35-7	Malone, Malone (p), Stankos (y)	Stankos	1-8	3-3	39-28	Caron-Pavelec	19,204*
79	4/2 vs. WSH	W, 4-2	37-35-7	Purcell (p), Hedman, Stankos, Stankos	Stankos	1-4	2-2	27-33	Roloson-Neuvirth	19,204*
80	4/4 @ MTL	L, 5-2	37-36-7	Lecavalier, Gervais	Cole	0-3	3-4	16-25	Budaj-Caron	21,273*
81	4/5 @ TOR	L, 3-2*	37-36-8	St. Louis, Stankos	Phaneuf (y)	0-0	2-2	37-31	Scrivens-Roloson	19,369*
82	4/7 @ WPG	W, 4-3*	38-36-8	Purcell, Purcell, Stankos, Purcell (y)	Purcell	0-3	2-2	25-31	Roloson-Pavelec	15,004*

* Overtime
 ** Shootout
 + Sellout
 (p) Power Play Goal
 (s) (x) Shorthanded Goal
 Shootout Game-Winner
 (y) Overtime Game-Winner
 (EV-PS) Successful Penalty Shot

2010-2011 STATS

2010-2011 INDIVIDUAL SCORING
(46-25-11, 103 pts., 2nd Southeast Division)

PLAYERS

POS	#	PLAYER	GP	G	A	P	+/-	PIM	PP	SH	GW	OT	S	S%	TOI/6
R	26	Martin St. Louis	82	31	68	99	0	12	4	0	7	1	254	12.2	20:58
C	91	Steven Stamkos	82	45	46	91	3	74	17	0	8	1	272	16.5	20:11
C	4	Vincent Lecavalier	65	25	29	54	-5	43	12	0	5	2	210	11.9	18:27
R	16	Teddy Purcell	81	17	34	51	5	10	3	0	1	0	196	8.7	14:06
L	12	Simon Gagne	63	17	23	40	-12	20	7	0	3	1	154	11.0	16:53
L	6	Ryan Malone	54	14	24	38	-3	51	9	0	1	1	149	9.4	16:01
C	19	Dominic Moore	77	18	14	32	-12	52	6	0	3	0	175	10.3	15:35
R	9	Steve Downie	57	10	22	32	8	171	2	0	1	0	83	12.0	14:31
D	7	Brett Clark	82	9	22	31	2	14	6	0	1	0	87	10.3	18:52
L	10	Sean Bergenheim	80	14	15	29	0	56	2	0	1	0	182	7.7	13:58
D	77	Victor Hedman	79	3	23	26	3	70	0	0	0	0	101	3.0	21:00
C	44	Nate Thompson	79	10	15	25	-6	29	0	1	2	1	123	8.1	15:05
R	13	Pavel Kubina	79	4	19	23	2	62	1	0	2	0	78	5.1	19:13
R	18	Adam Hall	82	7	11	18	-12	32	0	0	1	0	167	4.2	14:50
C	42	Dana Tyrell	78	6	9	15	-5	12	0	0	1	0	73	8.2	12:03
D	8	Randy Jones	61	1	12	13	-4	15	0	0	0	0	52	1.9	17:03
D	39	Mike Lundin	69	1	11	12	-3	12	0	0	0	0	55	1.8	20:24
C	21	Mattias Ritola	31	4	4	8	-5	11	0	0	2	0	42	9.5	10:03
D	47	Marc-Andre Bergeron	23	2	6	8	-10	8	0	0	1	1	37	5.4	14:19
D	5	Mattias Ohlund	72	0	5	5	-7	70	0	0	0	0	39	0.0	18:43
C	49	Blair Jones	18	1	2	3	-2	2	0	0	0	0	20	5.0	8:00
L	24	Johan Harju	10	1	2	3	-2	2	0	0	0	0	14	7.1	8:28
D	2	Eric Brewer	22	1	1	2	5	24	0	0	0	0	24	4.2	21:34
D	48	Michael Vernace	10	0	1	1	-2	2	0	0	0	0	6	0.0	8:42
D	28	Mathieu Roy	4	0	0	0	-2	2	0	0	0	0	1	0.0	4:43
D	32	Matt Smaby	32	0	0	0	2	17	0	0	0	0	9	0.0	6:59
C	43	James Wright	1	0	0	0	-2	0	0	0	0	0	0	0.0	4:36
C	34	Marc-Andre Pouliot	3	0	0	0	-2	0	0	0	0	0	2	0.0	10:46

GOALTENDERS

#	PLAYER	GP	TOI	GAA	W	L	OTL	SA	GA	SV	SV%	SO	G	A	PIM
35	Dwayne Roloson	34	1,992:35	2.56	18	12	4	967	85	882	.912	4	0	1	6
41	Mike Smith	22	1,202:29	2.90	13	6	1	576	58	518	.899	1	0	1	2
30	Cedrick Desjardins	2	120:19	1.00	2	0	0	63	2	61	.968	0	0	0	0

TRADED GOALTENDERS

#	PLAYER	GP	TOI	GAA	W	L	OTL	SA	GA	SV	SV%	SO	G	A	PIM
33	Dan Ellis	31	1,678:42	2.93	13	7	6	741	82	659	.889	2	0	1	0

2010-2011 GAME-BY-GAME RESULTS

#	OPPONENT	RESULT	RECORD	SCORERS	W GOAL	PP	PK	SF - SA	W - L GOALTENDER	ATTEND.
1	10/9 vs. ATL	W, 5-3	1-0-0	Downie (p), Moore, Lecavalier (p), Stamkos, Stamkos	Stamkos	2-5	5-6	36-30	41-50	19,791+
2	10/13 @ MTL	W, 4-3*	2-0-0	Clark (p), St. Louis, Stamkos (p), Malone (y)	Malone	2-6	3-3	48-27	41-31	21,273
3	10/14 @ PHI	W, 3-2	3-0-0	Stamkos, Moore, Kubina	Kubina	0-6	4-4	24-26	33-33	19,592
4	10/16 @ FLA	L, 0-6	3-1-0	-----	Stillman	0-2	3-4	29-38	29-33	17,040
5	10/18 vs. DAL	W, 5-4	4-1-0	Downie (p), Stamkos (p), Bergenheim, Moore (p), Moore (p)	Moore	4-5	5-5	44-19	41-32	13,277
6	10/21 vs. NYI	L, 2-3*	4-1-1	Bergenheim, St. Louis	Moulson	0-4	4-5	30-25	39-33	13,333
7	10/22 @ ATL	W, 5-2	5-1-1	Clark (p), Lecavalier, Stamkos (p), Stamkos, Stamkos	Stamkos	2-6	7-8	33-30	41-50	9,138
8	10/24 vs. NSH	L, 3-4	5-2-1	Bergenheim, St. Louis, Hall	Wilson	0-4	1-1	45-26	33-39	14,454
9	10/27 vs. PIT	W, 5-3	6-2-1	Tyrell, Purcell, Lecavalier (p), St. Louis, St. Louis	St. Louis	1-7	5-5	31-31	33-29	17,266
10	10/30 @ PHX	W, 3-0	7-2-1	Ritola, Hall, Stamkos	Ritola	0-1	2-2	23-23	33-30	8,171
11	11/3 @ ANA	L, 2-3*	7-2-2	B. Jones, Stamkos (p)	Getzlaf	1-4	4-5	34-30	1-33	13,034
12	11/4 @ LAK	L, 0-1	7-3-2	-----	Williams	0-3	4-4	24-26	32-41	18,118
13	11/6 @ SJS	L, 2-5	7-4-2	St. Louis, Stamkos (p)	Heatley	1-4	6-7	35-39	30-41	17,562
14	11/9 vs. TOR	W, 4-0	8-4-2	Stamkos (p), Thompson, Stamkos, Moore	Stamkos	1-2	5-5	25-28	33-35	16,791
15	11/11 @ WAS	L, 3-6	8-5-2	Purcell, Malone (p), Stamkos	Semin	1-4	0-1	41-26	30-33	18,398
16	11/12 @ PIT	L, 1-5	8-6-2	Stamkos (p)	Goligoski	1-8	4-4	16-20	29-41	18,275
17	11/14 vs. MIN	L, 1-4	8-7-2	St. Louis (p)	Madden	1-3	1-3	38-18	32-33	14,868
18	11/17 @ NYI	W, 4-2	9-7-2	Stamkos (p), Clark (p), St. Louis, Thompson	St. Louis	2-4	4-4	40-36	33-30	8,025
19	11/18 @ PHI	W, 8-7	10-7-2	Stamkos (p), Hall, Malone (p), Clark, Stamkos, Downie, Stamkos (p), Thompson	Thompson	3-9	4-4	33-32	41-33	19,672
20	11/20 @ BUF	W, 2-1	11-7-2	Purcell, Hall	Hall	0-3	2-2	22-30	41-40	17,833
21	11/22 vs. BOS	W, 3-1	12-7-2	Tyrell, Stamkos, Purcell	Stamkos	0-3	2-2	36-27	41-40	16,241
22	11/24 vs. NYI	W, 5-3	13-7-2	Malone (p), Malone (p), Stamkos, Clark (p), Hedman	Clark	3-6	3-4	34-20	41-30	17,806
23	11/26 @ WAS	L, 0-6	13-8-2	-----	Carlson	0-5	2-4	17-29	1-41	18,398



BE THE THUNDER™

#	OPPONENT	RESULT	RECORD	SCORERS	W GOAL	PP	PK	SF-SA	W-L GOALTENDER	ATTEND.
24	11/27 vs. FLA	L, 3-4**	13-8-3	Purcell (p), Tyrell, Bergenheim	Weiss	1-7	4-4	37-27	29-33	15,854
25	11/30 @ TOR	W, 4-3*	14-8-3	Malone (p), St. Louis, St. Louis, Gagne (y)	Gagne	1-5	3-4	39-25	33-50	19,063
26	12/2 @ BOS	L, 1-8	14-9-3	Hedman	Seidenberg	0-1	3-4	38-32	30-41	17,565
27	12/4 vs. COL	W, 6-5	15-9-3	Thompson, St. Louis, Ritola, Gagne (p), Malone (p), Bergenheim	Bergenheim	2-6	3-4	39-24	33-31	18,212
28	12/7 @ CGY	L, 2-4	15-10-3	Harju, Malone	Bourque	0-2	3-4	24-19	34-33	19,289
29	12/10 @ EDM	L, 3-4**	15-10-4	Jones, Malone (p), Stamkos	Eberle	1-5	1-3	41-23	35-33	16,839
30	12/11 @ VAN	W, 5-4*	16-10-4	Thompson, Clark (p), Stamkos, Purcell, Stamkos (p, y)	Stamkos	2-3	2-4	23-27	33-35	18,860
31	12/15 vs. ATL	W, 2-1**	17-10-4	Bergenheim, Hedman (x)	Hedman	0-2	5-5	31-28	41-31	14,441
32	12/18 vs. BUF	W, 3-1	18-10-4	Gagne (p), Stamkos, St. Louis	Stamkos	1-4	5-5	37-23	41-30	17,141
33	12/20 vs. CAR	W, 5-1	19-10-4	Moore, St. Louis, Clark, Stamkos (p), Bergenheim (p)	St. Louis	2-3	4-5	34-22	33-60	17,210
34	12/22 @ NYI	L, 1-2*	19-10-5	Malone (p)	Tavares	1-6	2-2	35-28	30-33	7,324
35	12/23 @ NYR	W, 4-3**	20-10-5	St. Louis, Stamkos, Lecavalier, Malone (x)	Malone	0-1	1-1	24-37	33-30	18,200
36	12/26 @ ATL	W, 3-2*	21-10-5	Stamkos, Lecavalier, Lecavalier (p, y)	Lecavalier	1-6	2-2	34-28	33-31	14,610
37	12/28 vs. BOS	L, 3-4	21-11-5	Stamkos (p), Lecavalier, St. Louis	Recci	1-5	4-6	34-29	30-33	20,204*
38	12/30 vs. MTL	W, 4-1	22-11-5	St. Louis (p), Kubina, Stamkos (EV-PS), Stamkos	Kubina	1-6	5-5	23-28	30-31	20,191*
39	1/1 vs. NYR	W, 2-1*	23-11-5	Tyrell, Thompson (y)	Thompson	0-3	2-2	33-35	30-30	18,242
40	1/4 @ WAS	W, 1-0*	24-11-5	St. Louis (y)	St. Louis	0-3	3-3	38-34	35-1	18,398
41	1/5 @ PIT	L, 1-8	24-12-5	Hall	Canter	0-2	2-4	32-41	29-35	18,261
42	1/8 @ OTT	W, 2-1	25-12-5	Hall, St. Louis	St. Louis	0-5	3-3	27-32	35-30	19,698
43	1/9 @ NJD	L, 3-6	25-13-5	Purcell, Malone (p), Moore	Zubrus	1-4	3-4	36-26	30-33	16,197
44	1/12 vs. WSH	W, 3-0	26-13-5	Moore, Bergenheim, Gagne	Moore	0-6	2-2	38-23	35-1	18,135
45	1/14 vs. NJD	L, 2-5	26-14-5	Stamkos (p), St. Louis	Elias	1-3	1-1	32-25	30-35	18,736
46	1/15 @ CAR	L, 4-6	26-15-5	Stamkos, Lecavalier, Gagne, Gagne	Staal	0-5	2-6	34-31	30-35	18,880
47	1/18 vs. CBJ	W, 3-2**	27-15-5	Stamkos, Stamkos (p), Malone (x)	Malone	1-4	4-4	22-30	35-32	13,291
48	1/20 @ ATL	W, 3-2**	28-15-5	Stamkos, Stamkos, Moore (x)	Moore	0-2	1-2	31-29	35-31	12,314
49	1/21 @ FLA	W, 2-1**	29-15-5	Downie, Moore (x)	Moore	0-1	7-7	21-30	33-29	17,328
50	1/23 vs. ATL	W, 7-1	30-15-5	Thompson (s), Tyrell, Stamkos, St. Louis, Gagne, Kubina, Gagne (p)	Tyrell	1-2	2-2	39-22	35-31	13,916
51	1/25 vs. TOR	W, 2-0	31-15-5	Gagne, Purcell (p)	Gagne	1-5	2-2	31-26	35-34	14,335
52	2/1 vs. PHI	W, 4-0	32-15-5	Purcell, Purcell, Downie, Stamkos	Purcell	0-2	4-4	22-38	35-35	16,835
53	2/4 vs. WSH	L, 2-5	32-16-5	Purcell, Clark (p)	Ovechkin	1-4	3-4	25-36	1-35	20,216*
54	2/6 vs. STL	W, 4-3*	33-16-5	Stamkos, Moore, Downie, Lecavalier (p, y)	Lecavalier	1-5	3-4	40-32	33-29	14,896
55	2/8 vs. BUF	L, 4-7	33-17-5	Bergenheim, Lecavalier, Bergenheim, Lecavalier (p)	Vanek	1-5	4-5	34-28	30-35	14,444
56	2/12 @ CAR	W, 4-3*	34-17-5	Downie, Lecavalier (p), Bergenheim, Bergeron (y)	Bergeron	1-5	6-7	41-34	35-30	19,910*
57	2/15 vs. PHI	L, 3-4**	34-17-6	Moore, Lecavalier (p), Purcell	Timonen	1-4	2-3	27-29	33-35	16,950
58	2/17 vs. DET	L, 2-6	34-18-6	Hedman, Downie	Kronwall	0-5	1-3	40-31	35-35	20,849*
59	2/19 vs. FLA	L, 2-3**	34-18-7	Bergeron, Bergenheim	Santorelli	0-6	1-3	36-26	30-33	18,710
60	2/23 vs. PHX	W, 8-3	35-18-7	Purcell, St. Louis, St. Louis (p), Stamkos (p), Lecavalier (p), Purcell, Purcell, Hall	Stamkos	3-4	2-2	39-28	35-1	15,104
61	2/25 vs. NJD	W, 2-1	36-18-7	St. Louis, Gagne	Gagne	0-2	1-1	30-20	35-1	19,563
62	2/27 @ NYR	W, 2-1	37-18-7	St. Louis, Lecavalier (p)	Lecavalier	1-6	4-4	19-23	35-30	18,200
63	3/2 @ NJD	L, 1-2	37-19-7	Moore (p)	Kovalchuk	1-2	2-2	16-27	30-35	12,857
64	3/3 @ BOS	L, 1-2	37-20-7	Brewer	Lucic	0-4	3-3	28-28	30-41	17,565
65	3/5 vs. MTL	L, 2-4	37-21-7	Moore (p), Lecavalier	Pacioretty	1-6	1-3	45-23	31-35	20,274*
66	3/7 vs. WSH	L, 1-2**	37-21-8	Bergenheim (p)	Ovechkin	1-4	3-3	28-30	70-35	16,835
67	3/9 vs. CHI	W, 4-3**	38-21-8	Stamkos, St. Louis, Purcell, St. Louis (x)	St. Louis	0-2	1-1	30-31	35-30	19,912*
68	3/11 vs. OTT	L, 1-2	38-22-8	St. Louis (p)	Butler	1-5	5-6	35-22	31-35	18,777
69	3/12 @ FLA	L, 3-4*	38-22-9	Stamkos (p), Lecavalier (p), Gagne (p)	Garrison	3-8	4-4	38-27	30-41	16,607
70	3/14 @ TOR	W, 6-2	39-22-9	Thompson, Ritola, Ritola, Lecavalier, Moore, Lundin	Ritola	0-0	3-3	36-32	35-34	19,410
71	3/17 @ MTL	L, 2-3**	39-22-10	Purcell (p), Gagne (p)	Cammalleri	2-5	3-3	37-29	31-35	21,273
72	3/19 @ OTT	L, 2-3*	39-22-11	Lecavalier, Tyrell	Spezza	0-3	2-2	37-34	31-35	18,813
73	3/22 vs. NYI	L, 2-5	39-23-11	Thompson, Moore (p)	Martin	1-7	2-3	38-28	35-35	17,400
74	3/25 vs. CAR	L, 3-4	39-24-11	Gagne (p), Lecavalier, Gagne (p)	Staal	2-5	4-6	21-39	30-35	16,656
75	3/26 @ CAR	W, 4-2	40-24-11	St. Louis, Gagne, Moore (p), Gagne	Moore	1-2	2-3	35-32	41-35	17,264
76	3/29 vs. OTT	W, 5-2	41-24-11	St. Louis, Moore, St. Louis, Moore, Stamkos	St. Louis	0-4	2-2	31-33	35-31	16,626
77	3/31 vs. PIT	W, 2-1	42-24-11	Downie, St. Louis	St. Louis	0-4	5-5	24-37	35-29	20,126*
78	4/2 @ MIN	W, 3-1	43-24-11	Malone, Downie, Bergenheim	Downie	0-4	4-4	23-30	35-32	18,591
79	4/3 @ CHI	W, 2-0	44-24-11	Lecavalier (p), Thompson	Lecavalier	1-5	2-2	15-31	41-50	21,587
80	4/5 @ BUF	L, 2-4	44-25-11	Malone, Lecavalier	Connolly	0-2	2-3	25-24	1-35	18,690
81	4/8 vs. FLA	W, 4-2	45-25-11	Lecavalier (p), Malone, Lecavalier (EV-PS), Kubina (p)	Lecavalier	2-4	5-5	33-25	35-30	20,444*
82	4/9 @ CAR	W, 6-2	46-25-11	Moore, Lecavalier, Stamkos, Clark, Gagne, St. Louis	Stamkos	0-1	6-7	35-44	41-30	17,805
*	Overtime		+	Sellout	(s)			(y)	Overtime Game-Winner	
**	Shootout		(p)	Power Play Goal	(x)			(EV-PS)	Successful Penalty Shot	

2009-2010 STATS

2009-2010 INDIVIDUAL SCORING
(34-36-12, 80 pts., 4th Southeast Division)

PLAYERS

POS	#	PLAYER	GP	G	A	P	+/-	PIM	PP	SH	GW	OT	S	S%	TOI/6
C	91	Steven Stamkos	82	51	44	95	-2	38	24	1	5	1	297	17.2	20:33
R	26	Martin St. Louis	82	29	65	94	-8	12	7	1	7	2	242	12.0	21:48
C	4	Vincent Lecavalier	82	24	46	70	-16	63	5	0	3	0	295	8.1	19:47
L	12	Ryan Malone	69	21	26	47	-8	68	7	0	7	1	172	12.2	18:45
R	9	Steve Downie	79	22	24	46	14	208	7	0	1	0	116	19.0	14:42
D	6	Kurtis Foster	71	8	34	42	-5	48	3	0	1	0	165	4.8	17:11
L	13	Alex Tanguay	80	10	27	37	-2	32	3	0	2	0	91	11.0	15:47
D	77	Victor Hedman	74	4	16	20	-3	79	0	0	0	0	90	4.4	20:50
D	14	Andrej Meszaros	81	6	11	17	-14	50	2	0	1	1	145	4.1	20:10
R	27	Brandon Bochenski	28	4	9	13	-1	2	1	0	0	0	43	9.3	12:16
D	39	Mike Lundin	49	3	10	13	-4	18	0	0	0	0	42	7.1	21:56
D	5	Mattias Ohlund	67	0	13	13	-8	59	0	0	0	0	71	0.0	22:47
L	19	Stephane Veilleux	77	3	6	9	-14	48	0	0	0	0	94	3.2	12:19
R	16	Teddy Purcell	19	3	6	9	-8	6	1	0	0	0	46	6.5	16:05
C	38	Paul Szczechura	52	5	2	7	-15	18	1	0	1	0	83	6.0	13:05
L	17	Todd Fedoruk	50	3	3	6	-12	54	0	0	0	0	22	13.6	7:31
C	28	Zenon Konopka	74	2	3	5	-11	265	0	0	1	0	41	4.9	8:08
D	8	Matt Walker	66	2	3	5	-11	90	0	0	0	0	54	3.7	16:09
C	43	James Wright	48	2	3	5	-9	18	0	0	0	0	25	8.0	11:38
C	44	Nate Thompson	32	1	3	4	-3	17	0	0	0	0	44	2.3	13:57
D	21	David Hale	39	0	4	4	-2	25	0	0	0	0	25	0.0	14:03
D	54	Paul Ranger	8	1	1	2	-2	6	0	0	0	0	11	9.1	20:19
D	32	Matt Smaby	33	0	2	2	-4	27	0	0	0	0	17	0.0	13:28
R	37	Mark Parrish	16	0	2	2	-5	4	0	0	0	0	10	0.0	15:10
C	49	Blair Jones	14	0	0	0	-5	10	0	0	0	0	26	0.0	12:50
D	56	Vladimir Mihalik	4	0	0	0	-4	2	0	0	0	0	1	0.0	11:32
D	58	Scott Jackson	1	0	0	0	0	0	0	0	0	0	0	0.0	13:44

TRADED PLAYERS

POS	#	PLAYER	GP	G	A	P	+/-	PIM	PP	SH	GW	OT	S	S%	TOI/6
C	11	Jeff Halpern	55	9	8	17	-13	27	2	0	1	0	65	13.8	15:38
D	2	Lukas Krajicek	23	0	1	1	-4	21	0	0	0	0	17	0.0	17:31
L	16	Drew Miller	14	0	0	0	-3	2	0	0	0	0	10	0.0	12:13

GOALTENDERS

#	PLAYER	GP	TOI	GAA	W	L	OTL	SA	GA	SV	SV%	SO	G	A	PIM
30	Antero Niittymaki	49	2657:11	2.87	21	18	5	1388	127	1261	.909	1	0	1	0
42	Mike Smith	42	2272:33	3.09	13	18	7	1165	117	1048	.900	2	0	0	14
40	Dustin Tokarski	2	44:21	4.09	0	0	0	16	3	13	.813	0	0	0	0

2009-2010 GAME-BY-GAME RESULTS

#	OPPONENT	RESULT	RECORD	SCORERS	W GOAL	PP	PK	SF - SA	W - L GOALTENDER	ATTEND.
1	10/3 @ ATL	L, 3-6	0-1-0	St. Louis, St. Louis (p), Meszaros	Peverley	1-3	2-3	39-28	31-41	18,5454
2	10/6 @ CAR	L, 1-2**	0-1-1	Malone (p)	Samsonov	1-8	4-5	30-28	30-41	16,186
3	10/8 vs. NJD	L, 3-4**	0-1-2	Stamkos, Stamkos (p), Fedoruk	Parise	1-4	1-2	44-34	30-41	17,454
4	10/10 vs. CAR	W, 5-2	1-1-2	Ranger, Malone, Malone, Downie (p), Malone	Malone	1-6	3-5	39-26	30-30	14,212
5	10/12 vs. FLA	W, 3-2	2-1-2	Stamkos (p), St. Louis (p), Malone	Malone	2-6	4-5	31-33	30-29	14,126
6	10/15 @ OTT	L, 1-7	2-2-2	Malone	Michalek	0-6	5-6	17-35	33-41	17,732
7	10/17 @ PIT	L, 1-4	2-3-2	Stamkos (p)	Gonchar	1-7	6-7	23-33	29-30	17,132
8	10/22 vs. SJS	W, 5-2	3-3-2	Wright, Malone, Stamkos, Meszaros, Stamkos	Malone	0-1	2-3	25-34	41-20	13,343
9	10/24 vs. BUF	L, 2-3**	3-3-3	Lecavalier, Stamkos	Myers	0-2	3-3	26-32	30-41	15,804
10	10/29 vs. OTT	W, 5-2	4-3-3	Stamkos (p), Fedoruk, Malone, Stamkos (p), Tanguay	Malone	2-6	3-3	27-23	41-30	13,213
11	10/31 vs. NJD	L, 1-2**	4-3-4	Stamkos	Clarkson	0-3	4-4	19-38	30-30	12,154
12	11/2 @ PHI	L, 2-6	4-4-4	Stamkos, Halpern	Carter	0-2	2-4	28-31	29-41	18,667
13	11/3 @ TOR	W, 2-1*	5-4-4	Lecavalier, Malone (y)	Malone	0-4	7-8	32-41	30-50	19,301
14	11/5 @ OTT	L, 2-3*	5-4-5	Tanguay (p), Stamkos (p)	Spezza	2-7	4-6	20-29	33-30	17,511
15	11/7 @ MTL	W, 3-1	6-4-5	Malone (p), Tanguay, Wright	Tanguay	1-3	0-1	21-37	30-31	21,273
16	11/12 vs. MIN	W, 4-3**	7-4-5	Stamkos (s), Downie, Malone (p), Lecavalier (x)	Lecavalier	1-4	3-4	22-34	30-32	14,530
17	11/14 vs. LAK	L, 1-2**	7-4-6	Malone	Kopitar	0-5	3-4	29-30	32-30	16,612
18	11/16 @ PHX	W, 4-1	8-4-6	Lecavalier, Tanguay (p), St. Louis, Lecavalier	Tanguay	1-6	2-2	19-31	41-1	9,503
19	11/19 @ ANA	L, 3-4*	8-4-7	Halpern, Stamkos, Malone (p)	Niedermayer	1-4	4-7	24-27	1-41	14,555
20	11/21 @ CAR	L, 1-3	8-5-7	St. Louis (p)	Jokinen	1-4	4-5	21-27	34-41	13,224
21	11/22 @ ATL	W, 4-3*	9-5-7	Veilleux, Malone, Foster (p), Stamkos (y)	Stamkos	1-5	3-3	40-31	30-31	13,342
22	11/25 vs. TOR	L, 3-4	9-6-7	Meszaros (p), Lecavalier, Malone	Stajan	1-3	3-3	31-35	50-30	15,333
23	11/27 vs. NYR	W, 5-1	10-6-7	Stamkos, Foster (p), Downie (p), Szczechura, Foster	Foster	2-2	2-2	31-27	41-30	17,608



BE THE THUNDER™

#	OPPONENT	RESULT	RECORD	SCORERS	W GOAL	PP	PK	SF-SA	W-L GOALTENDER	ATTEND.
24	11/28 @ DAL	L, 3-4*	10-6-8	Szczechura, Stankos (p), Halpern	Wandell	1-3	3-6	28-38	31-41	17,334
25	11/30 vs. COL	L, 0-3	10-7-8	-----	Duchene	0-7	4-5	33-29	41-30	12,214
26	12/2 @ BOS	L, 1-4	10-8-8	Halpern	Bergeron	0-6	2-3	40-39	30-41	16,553
27	12/4 @ NJD	L, 2-3	10-9-8	Lecavalier, Downie (p)	Langenbrunner	1-4	2-4	24-19	30-30	15,336
28	12/5 vs. NYI	W, 4-0	11-9-8	Malone, Downie (p), Halpern (p), Hedman	Malone	2-3	6-6	25-30	41-30	13,577
29	12/7 vs. WSH	L, 0-3	11-10-8	-----	Ovechkin	0-3	4-5	26-34	1-41	12,400
30	12/9 vs. EDM	L, 2-3	11-11-8	St. Louis, Hedman	Stortini	0-4	4-4	34-32	38-41	13,477
31	12/11 @ COL	L, 1-2**	11-11-9	Downie	Wolski	0-1	3-3	22-34	41-30	12,188
32	12/13 @ CHI	L, 0-4	11-12-9	-----	Kane	0-5	7-7	18-29	31-30	21,081
33	12/15 @ NSH	L, 4-7	11-13-9	Stankos, Lecavalier (p), Foster (p), Lecavalier	Jones	2-4	2-2	34-27	35-41	15,084
34	12/17 @ DET	L, 0-3	11-14-9	-----	Miller	0-5	2-2	30-22	35-41	19,474
35	12/18 @ STL	W, 6-3	12-14-9	St. Louis, Stankos, Foster Halpern, Halpern, Stankos	Stankos	0-4	3-5	24-26	30-50	19,150
36	12/21 vs. NYI	W, 4-2	13-14-9	Stankos, Lecavalier, Malone (p), Malone (p)	Malone	2-4	5-6	28-38	41-30	10,864
37	12/23 vs. PHI	L, 2-5	13-15-9	Konopka, Hedman	Betts	0-3	2-3	33-36	49-41	16,177
38	12/26 vs. ATL	W, 4-3	14-15-9	Downie, Lundin, Tanguay, Malone	Tanguay	0-1	3-3	34-27	41-31	15,437
39	12/28 vs. BOS	W, 2-1	15-15-9	Tanguay, St. Louis (p)	St. Louis	1-5	3-3	39-32	41-30	16,926
40	12/30 vs. MTL	L, 1-2**	15-15-10	Foster	Plekanec	0-2	3-3	35-35	31-41	18,441+
41	1/2 vs. PIT	W, 3-1	16-15-10	St. Louis, Konopka, Downie	Konopka	0-4	4-4	37-26	41-29	20,109+
42	1/6 @ BUF	L, 3-5	16-16-10	St. Louis, Hedman, Lecavalier	Stafford	0-3	2-3	39-35	30-41	18,690
43	1/8 @ NJD	W, 4-2	17-16-10	Downie (p), Bochenski (p), Stankos, Stankos	Stankos	2-5	4-4	14-35	41-30	15,129
44	1/9 @ PHI	L, 1-4	17-17-10	St. Louis	Hartnell	0-5	4-5	18-31	49-30	19,678
45	1/12 vs. WSH	W, 7-4	18-17-10	Lecavalier, Stankos (p), Stankos (p), Veilleux, St. Louis (p), Foster, Halpern (p)	St. Louis	4-7	2-4	36-36	30-60	13,891
46	1/14 vs. FLA	L, 2-3	18-18-10	Halpern, Downie	Olesz	0-1	2-2	30-29	29-30	13,516
47	1/16 @ FLA	L, 2-5	18-19-10	Tanguay, Meszaros (p)	Allen	1-4	1-3	49-23	29-30	15,971
48	1/18 @ CAR	W, 3-2	19-19-10	Malone, Lecavalier (p), Downie	Downie	1-2	4-4	32-22	30-30	16,031
49	1/19 @ NYR	L, 2-8	19-20-10	Lecavalier, Tanguay (p)	Drury	1-5	2-4	23-31	30-30	18,200
50	1/21 vs. TOR	W, 3-2*	20-20-10	Stankos, Malone (p), St. Louis (p, y)	St. Louis	2-7	4-6	32-22	30-50	13,691
51	1/23 vs. ATL	W, 2-1**	21-20-10	Stankos (p), Halpern (x)	Halpern	1-4	6-6	26-38	30-1	16,212
52	1/27 vs. MTL	W, 3-0	22-20-10	St. Louis, Lecavalier, Stankos (p)	St. Louis	1-3	3-3	30-33	30-31	14,404
53	1/29 vs. ANA	L, 1-2**	22-20-11	St. Louis	Wisniewski	0-2	1-2	31-32	1-30	15,230
54	1/31 @ WSH	L, 2-3	22-21-11	St. Louis, Stankos (p)	Ovechkin	1-2	2-3	27-31	60-41	18,277
55	2/2 @ ATL	W, 2-1	23-21-11	Veilleux, St. Louis	St. Louis	0-3	3-3	24-27	30-31	11,390
56	2/4 vs. NYI	W, 5-2	24-21-11	Stankos (p), St. Louis, Lecavalier, Stankos, Tanguay	Lecavalier	1-3	4-4	31-36	30-30	13,891
57	2/6 vs. CGY	W, 2-1*	25-21-11	Stankos, Meszaros (y)	Meszáros	0-5	3-4	23-26	30-34	15,859
58	2/9 vs. VAN	W, 3-1	26-21-11	Stankos (p), St. Louis (s), St. Louis	St. Louis	1-5	4-5	19-40	30-1	14,226
59	2/11 vs. BOS	L, 4-5	26-22-11	St. Louis, St. Louis (p), Downie, Downie	Lucic	1-5	2-3	35-36	40-41	15,826
60	2/13 @ NYI	L, 4-5	26-23-11	Stankos, Lundin, Thompson, Downie	Park	0-5	4-4	42-33	43-30	12,337
61	2/14 @ NYR	L, 2-5	26-24-11	Stankos (p), Downie,	Christensen	1-3	4-4	29-23	30-41	18,200
62	3/2 vs. PHI	L, 2-7	26-25-11	Stankos, Stankos	Gagne	0-7	6-9	38-34	49-30	17,812
63	3/4 @ WSH	L, 4-5	26-26-11	Downie (p), Lecavalier (p), Lecavalier, Stankos	S. Walker	2-5	3-3	29-34	1-41	18,277
64	3/6 vs. ATL	W, 6-2	27-26-11	St. Louis, Stankos (p), Szczechura, Purcell (EV-PS), Lecavalier, Stankos	Szczechura	1-4	5-5	30-31	30-1	19,926
65	3/9 @ MTL	L, 3-5	27-27-11	Stankos (p), Walker, St. Louis	Darche	1-4	1-2	31-28	41-30	21,273
66	3/11 @ TOR	L, 3-4*	27-27-12	Stankos (p), Foster, Downie	Kessel	1-2	2-2	33-38	35-41	19,110
67	3/12 @ WSH	W, 3-2	28-27-12	Bochenski, Walker, Lecavalier	Lecavalier	0-1	2-4	27-30	30-1	18,277
68	3/14 vs. PIT	L, 1-2	28-28-12	Lecavalier	Gonchar	0-3	4-5	22-39	29-30	20,230+
69	3/16 vs. PHX	L, 1-2	28-29-12	Fedoruk	Lombardi	0-4	3-3	28-28	30-30	14,517
70	3/18 vs. BUF	L, 2-6	28-30-12	Downie, Lecavalier (p)	Pominville	1-4	6-7	25-28	30-30	16,868
71	3/20 vs. WSH	L, 1-3	28-31-12	Lecavalier	Ovechkin	0-5	4-4	34-28	60-30	19,844
72	3/21 @ FLA	L, 2-5	28-32-12	Downie, Stankos (p)	Stillman	1-2	4-5	31-40	30-41	14,831
73	3/23 vs. CAR	W, 3-2*	29-32-12	St. Louis, Downie (p), St. Louis (y)	St. Louis	1-3	1-1	27-29	30-34	13,009
74	3/25 @ BOS	W, 5-3	30-32-12	Stankos, St. Louis, Szczechura, Stankos (p), Szczechura (p)	Stankos	2-3	3-3	18-50	30-40	17,565
75	3/27 @ BUF	L, 1-7	30-33-12	Downie	Roy	0-2	1-4	23-26	40-30	18,690
76	3/30 @ CBJ	L, 2-3	30-34-12	Lundin, Lecavalier (p)	Nash	1-4	5-6	18-25	1-30	15,760
77	3/31 @ PIT	W, 2-0	31-34-12	Stankos (p), Downie	Stankos	1-4	4-4	17-27	41-29	17,132
78	4/2 vs. NYR	L, 0-5	31-35-12	-----	Prust	0-4	2-3	30-22	30-41	17,909
79	4/6 vs. CAR	L, 5-8	31-36-12	Stankos, Bochenski, Purcell, Meszaros, Bochenski	Staal	0-3	3-4	37-41	30-41	12,454
80	4/8 vs. OTT	W, 4-3**	32-36-12	St. Louis, Purcell (p), Stankos (p), Purcell (x)	Purcell	2-4	6-9	29-38	41-30	15,876
81	4/10 vs. FLA	W, 4-3**	33-36-12	Stankos (p), Stankos (p), St. Louis	Stankos	2-5	5-6	37-32	30-30	17,050
82	4/11 @ FLA	W, 3-1	34-36-12	Tanguay, Lecavalier, Stankos	Lecavalier	0-5	2-2	31-31	41-30	15,884
82	4/9 @ CAR	W, 6-2	46-25-11	Moore, Lecavalier, Stankos, Clark, Gagne, St. Louis	Stankos	0-1	6-7	35-44	41-30	17,805

* Overtime
 ** Shootout
 + Sellout
 (p) Power Play Goal
 (s) (x) Shorthanded Goal
 (y) Shootout Game-Winner
 (y) Overtime Game-Winner
 (EV-PS) Successful Penalty Shot

2008-2009 STATS

2008-2009 INDIVIDUAL SCORING
(24-40-18, 66 pts., 5th Southeast Division)

PLAYERS

POS	#	PLAYER	GP	G	A	P	+/-	PIM	PP	SH	GW	OT	S	S%	TOI/6
R	26	Martin St. Louis	82	30	40	80	4	14	7	2	3	1	262	11.5	21:17
C	4	Vincent Lecavalier	77	29	38	67	-9	54	10	1	6	1	291	10	20:15
C	91	Steven Stamkos	79	23	23	46	-13	39	9	0	1	0	181	12.7	14:56
L	12	Ryan Malone	70	26	19	45	4	98	7	0	3	0	124	21	17:45
C	20	Vaclav Prospal	82	19	26	45	-20	52	7	0	2	0	194	9.8	17:40
D	2	Lukas Krajicek	71	2	17	19	-8	48	0	0	0	0	66	3	19:37
C	11	Jeff Halpern	52	7	9	16	-13	32	1	1	1	0	60	11.7	12:01
R	76	Evgeny Artyukhin	73	6	10	16	1	151	1	0	0	0	100	6	10:40
D	21	Cory Murphy	32	5	11	16	-4	14	4	0	0	0	55	9.1	17:57
D	14	Andrej Meszaros	52	2	14	16	-4	36	1	0	1	0	87	2.3	24:10
L	24	Matt Pettinger	59	8	7	15	-14	24	2	0	1	0	82	9.8	12:18
D	54	Paul Ranger	42	2	11	13	-5	56	0	0	0	0	29	2.9	24:30
R	18	Adam Hall	74	5	5	10	-9	29	1	0	0	0	90	5.6	11:11
C	38	Paul Szczechura	31	4	5	9	-1	12	1	0	0	0	51	7.8	13:33
D	6	Josef Melichar	39	0	9	9	0	37	0	0	0	0	19	0	13:46
D	55	Matt Lashoff	28	0	8	8	-6	20	0	0	0	0	25	0	17:40
L	10	Gary Roberts	30	4	3	7	-11	27	2	0	1	0	32	12.5	11:38
R	9	Steve Downie	29	3	3	6	-2	65	0	0	1	0	26	11.5	8:25
R	17	Radim Vrbata	18	3	3	6	-1	8	1	0	0	0	41	7.3	14:13
C	34	Ryan Craig	54	2	4	6	-7	60	0	0	0	0	64	3.1	10:16
R	44	Martins Karsums	24	1	5	6	-8	6	0	0	0	0	28	3.6	11:11
D	22	Marek Malik	42	0	5	5	-3	36	0	0	0	0	22	0	19:09
D	32	Matt Smaby	43	0	4	4	-11	50	0	0	0	0	28	0	19:05
D	29	Janne Niskala	6	1	2	3	0	6	1	0	0	0	10	10	13:42
D	50	Richard Petiot	11	0	3	3	5	21	0	0	0	0	10	0	20:36
D	56	Vladimir Mihalik	11	0	3	3	-3	6	0	0	0	0	7	0	13:23
D	7	Noah Welch	40	1	1	2	-9	25	0	0	0	0	22	4.5	10:56
L	33	David Koci	37	1	1	2	1	141	0	0	0	0	13	7.7	5:57
D	39	Mike Lundin	25	0	2	2	-4	4	0	0	0	0	8	0	16:38
C	28	Zenon Konopka	7	0	1	1	-1	29	0	0	0	0	6	0	7:00
R	27	Brandon Bochenski	7	0	1	1	-3	2	0	0	0	0	11	0	10:47
L	52	Radek Smolenak	6	0	1	1	1	10	0	0	0	0	14	0	8:20
D	51	Kevin Quick	6	0	1	1	0	0	0	0	0	0	7	0	13:23
D	3	Ty Wishgart	5	0	1	1	0	0	0	0	0	0	2	0	10:07
R	53	Brandon Segal	2	0	0	0	0	0	0	0	0	0	2	0	13:47
R	16	Jason Ward	1	0	0	0	0	2	0	0	0	0	1	0	9:31
R	71	Geoff Kinrade	1	0	0	0	-1	0	0	0	0	0	1	0	17:32

TRADED PLAYERS

POS	#	PLAYER	GP	G	A	P	+/-	PIM	PP	SH	GW	OT	S	S%	TOI/6
D	5	Matt Carle	12	1	1	2	1	6	0	0	0	0	13	7.7	21:57
D	44	Steve Eminger	50	4	19	23	-4	36	2	0	0	0	63	6.3	23:33
C	77	Chris Gratton	18	0	2	2	-3	10	0	0	0	0	16	0.0	10:47
D	6	Andrew Hutchinson	2	0	0	0	-5	0	0	0	0	0	2	0.0	14:43
L	36	Jussi Jokinen	46	6	10	16	-8	16	2	0	0	0	64	9.4	15:38
D	55	Shane O'Brien	1	0	0	0	-1	0	0	0	0	0	0	0.0	14:04
R	8	Mark Recchi	62	13	32	45	-15	20	2	0	1	0	97	13.4	16:53

GOALTENDERS

#	PLAYER	GP	TOI	GAA	W	L	OTL	SA	GA	SV	SV%	SO	G	A	PIM
41	Mike Smith	41	2471:21	2.62	14	18	9	1282	198	1174	.916	2	0	1	23
30	Mike McKenna	15	775:51	3.56	4	8	1	406	46	360	.887	1	0	1	0
31	Karri Ramo	24	1311:54	3.66	4	10	7	756	80	676	.894	0	0	1	2
35	Riku Helenius	1	6:52	0	0	0	0	2	0	2	1	0	0	0	0

TRADED GOALTENDERS

#	PLAYER	GP	TOI	GAA	W	L	OTL	SA	GA	SV	SV%	SO	G	A	PIM
37	Ollie Kolzig	8	410:03	3.66	2	4	1	245	25	220	.898	0	0	0	0

2008-2009 GAME-BY-GAME RESULTS

#	OPPONENT	RESULT	RECORD	SCORERS	W GOAL	PP	PK	SF-SA	W-L GOALTENDER	ATTEND.
1	10/4 vs. NYR	1,1-2	0-1-0	St. Louis	17	0-4	6-7	21-41	30-41	17,085
2	10/5 @ NYR	1,1-2	0-2-0	Hall	19	1-4	5-5	19-39	30-37	17,085
3	10/11 vs. CAR	1,3-4*	0-2-1	Recchi, Niskala (p), Lecavalier (p)	12	2-7	7-9	29-46	49-41	18,552
4	10/16 vs. NYI	1,3-4*	0-2-2	Lecavalier, Prospal (p), Malone	7	1-7	8-0	36-36	35-37	14,420
5	10/18 vs. MIN	1,0-1**	0-2-3	-----	20	0-3	6-6	32-21	32-41	15,191
6	10/21 vs. ATL	W,3-2*	1-2-3	Recchi, Prospal, Lecavalier (p)	4	1-5	3-3	38-33	41-32	13,922
7	10/25 vs. SJS	1,0-3	1-3-3	-----	11	0-2	5-6	45-22	33-41	16,831
8	10/28 @ TOR	W,3-2	2-3-3	Jokinen, Lecavalier, Lecavalier (p)	4	1-5	4-6	25-39	41-35	19,348
9	10/30 @ BUF	W,5-2	3-3-3	Stamkos (p), Jokinen, Malone, Ranger, Stamkos	12	1-3	4-5	40-31	37-30	18,690
10	11/01 vs. OTT	W,3-2**	4-3-3	Lecavalier, Carle, Artyukhin (x)	76	0-4	2-3	34-31	41-31	16,104



BE THE THUNDER™

#	OPPONENT	RESULT	RECORD	SCORERS	W GOAL	PP	PK	SF-SA	W-L GOALTENDER	ATTEND.
11	11/05 @ NJD	L, 3-4**	4-3-4	Jokinen, Jokinen (p), St. Louis (p)	15	2-3	1-2	27-38	1-41	11,619
12	11/06 @ NYR	L, 2-5	4-4-4	St. Louis, Malone (p)	23	1-3	5-8	38-35	30-41	18,200
13	11/08 @ PHI	W, 2-1	5-4-4	Jokinen, Prospal	20	0-5	4-5	22-36	41-43	19,412
14	11/10 @ WSH	L, 2-4	5-5-4	Roberts (p), Roberts (p)	16	2-5	3-3	36-30	1-37	17,932
15	11/12 @ FLA	L, 0-4	5-6-4	-----	24	0-5	4-6	24-31	31-41	12,104
16	11/13 vs. DET	L, 3-4	5-7-4	Recchi, Jokinen (p), Pettinger	40	1-4	3-5	18-39	30-37	20,544+
17	11/16 @ CAR	L, 2-3**	5-7-5	St. Louis, Lecavalier (p)	15	1-5	5-5	28-30	30-41	13,781
18	11/18 vs. FLA	L, 3-4**	5-7-6	Vrbata, Artyukhin, Eminger	16	0-2	3-5	52-36	29-41	16,176
19	11/21 vs. NSH	W, 4-1	6-7-6	Lecavalier (p), Lecavalier, Recchi, Prospal	4	1-6	7-7	24-35	41-39	16,444
20	11/23 vs. NJD	L, 3-7	6-8-6	Vrbata, St. Louis, Malone (EV-PS)	14	0-4	2-2	29-45	35-37	14,222
21	11/26 vs. NYR	L, 2-3**	6-8-7	Malone (p), Recchi	91	1-6	5-6	29-35	30-41	16,991
22	11/28 @ MIN	L, 2-4	6-9-7	Vrbata (p), Malone	9	1-5	3-3	37-33	32-41	18,568
23	11/29 @ COL	L, 3-4	6-10-7	Lecavalier, Malone (p), Stamkos (p)	54	2-6	3-4	20-31	1-41	18,007
24	12/02 @ PHI	L, 3-4*	6-10-8	Recchi (p), Prospal (p), Downie	18	2-6	2-5	38-32	43-41	19,227
25	12/04 vs. BOS	L, 1-3	6-11-8	St. Louis	46	0-3	1-1	31-26	30-41	15,598
26	12/06 vs. BUF	L, 3-4	6-12-8	St. Louis, Ranger, Prospal	27	0-6	6-6	23-27	30-41	17,154
27	12/08 @ BOS	L, 3-5	6-13-8	Hall, Lecavalier, Szczechura	33	0-4	4-6	29-24	30-41	16,973
28	12/10 @ BUF	L, 2-4	6-14-8	St. Louis, Recchi	9	0-4	4-6	28-37	30-41	18,431
29	12/11 @ MTL	W, 3-1	7-14-8	St. Louis, Lecavalier, St. Louis (s)	4	0-4	5-6	22-32	37-41	21,273
30	12/13 @ OTT	L, 0-2	7-15-8	-----	43	0-5	7-8	24-33	29-41	18,446
31	12/18 vs. COL	L, 1-2**	7-15-9	Halpern	25	0-1	5-5	38-35	1-41	16,333
32	12/20 @ ATL	L, 3-4	7-16-9	St. Louis (p), Hall, St. Louis (p)	42	2-6	3-4	39-30	32-41	14,395
33	12/23 @ PIT	W, 2-0	8-16-9	Pettinger, Szczechura (p)	24	1-3	3-3	29-15	41-29	17,064
34	12/26 @ FLA	W, 4-3**	9-16-9	Eminger, Recchi, Artyukhin, Malone (x)	12	0-5	4-5	35-28	41-31	16,961
35	12/27 vs. FLA	W, 6-4	10-16-9	Stamkos, Artyukhin (p)	12	1-6	6-8	42-29	41-29	18,226
36	12/30 vs. MTL	L, 1-2**	10-16-10	Prospal (p)	40	1-5	6-6	22-30	31-41	20,454+
37	01/01 @ WSH	L, 4-7	10-17-10	Lecavalier, Malone, Hall (s), Lecavalier	17	0-3	2-2	27-35	1-41	18,277
38	01/03 vs. CAR	L, 2-3	10-18-10	Craig, Lecavalier	25	0-2	3-3	19-28	30-41	15,873
39	01/04 @ ATL	W, 4-1	11-18-10	Eminger (p), St. Louis, Prospal (p), Halpern	26	2-4	2-2	35-28	41-32	10,750
40	01/08 @ PHX	L, 2-3	11-19-10	Meszáros, Halpern (p)	91	1-2	2-3	24-27	30-41	13,736
41	01/09 @ ANA	W, 4-3	12-19-10	St. Louis (s), Prospal, Malone (p), Malone	12	1-3	3-4	19-32	31-41	17,174
42	01/12 @ LAK	W, 3-1	13-19-10	Artyukhin, Recchi, Lecavalier	8	0-4	4-4	22-30	41-31	16,511
43	01/13 @ SJS	L, 1-7	13-20-10	Stamkos	19	0-2	5-8	25-42	20-31	17,496
44	01/15 vs. PHI	W, 4-1	14-20-10	St. Louis, Meszaros (p), Craig, Lecavalier (EV-PS)	14	1-4	2-3	44-32	41-43	15,804
45	01/17 vs. FLA	L, 3-4	14-21-10	Lecavalier, Prospal (p), Malone	4	1-4	0-2	33-21	29-41	17,217
46	01/19 vs. DAL	W, 4-2	15-21-10	Lecavalier (s), Stamkos, Lecavalier (p), Prospal	4	1-2	6-7	20-25	41-35	13,991
47	01/21 vs. BUF	W, 5-3	16-21-10	Eminger (p), Downie, Krajicek, Halpern, Murphy (p)	11	2-4	3-5	26-34	41-30	15,611
48	01/27 vs. MTL	W, 5-3	17-21-10	Malone, Lecavalier (p), Prospal, Downie, St. Louis (p)	9	2-7	4-4	24-34	41-31	15,512
49	01/29 @ CAR	L, 2-3	17-22-10	Recchi, Malone	12	0-3	5-5	29-31	41-30	16,405
50	01/30 vs. PHI	L, 1-6	17-23-10	Prospal (p)	6	1-9	4-5	42-32	30-41	18,120
51	02/03 @ NYI	L, 1-3	17-24-10	Lecavalier (p)	2	1-6	5-6	30-27	34-31	9,808
52	02/04 @ PIT	L, 3-4*	17-24-11	Malone, St. Louis, Lecavalier	71	0-3	6-7	24-35	29-30	16,977
53	02/07 vs. NYI	W, 1-0	18-24-11	Roberts	10	0-4	4-4	28-28	30-34	14,810
54	02/10 vs. ATL	L, 1-3	18-25-11	Downie	13	0-5	3-3	41-32	32-30	13,490
55	02/12 vs. TOR	W, 6-4	19-25-11	Malone, Malone, Recchi (p), St. Louis (p), Stamkos (p)	91	3-4	1-2	31-25	30-31	16,526
56	02/14 vs. WSH	L, 1-5	19-26-11	Malone	8	0-3	3-4	32-32	30-30	17,249
57	02/17 vs. CHI	L, 3-5	19-27-11	Stamkos, Stamkos (p), Stamkos (p)	36	2-6	3-5	23-49	38-31	15,431
58	02/19 vs. NJD	L, 2-3**	19-27-12	Malone, Malone	26	0-4	2-4	41-40	1-31	14,408
59	02/20 @ CAR	L, 1-4	19-28-12	Prospal	36	0-3	2-6	13-41	30-30	17,711
60	02/20 vs. BOS	W, 4-3	20-28-12	Halpern, Hall, Recchi, Prospal (p)	20	1-6	3-4	18-43	31-35	18,454
61	02/24 @ EDM	L, 3-5	20-29-12	Murphy (p), Stamkos, Murphy	44	1-3	6-6	29-45	35-31	16,839
62	02/27 @ VAN	L, 1-2	20-30-12	Stamkos	18	0-1	4-5	21-25	1-31	18,830
63	03/01 @ CGY	W, 8-6	21-30-12	Artyukhin, St. Louis, Lecavalier, Stamkos, Prospal (p), Malone (p), Lecavalier (p), St. Louis	4	3-5	0-3	32-39	30-1	19,289
64	03/03 vs. PIT	L, 1-3	21-31-12	Prospal	14	0-1	2-3	33-33	29-31	19,908+
65	03/06 vs. STL	L, 3-4*	21-31-13	St. Louis (p), Pettinger, Stamkos	22	1-3	4-5	23-36	50-31	13,831
66	03/07 vs. FLA	L, 3-9	21-32-13	St. Louis, Lecavalier, Malone	77	0-4	3-5	25-37	30-31	15,692
67	03/11 @ OTT	L, 2-3*	21-32-14	Murphy (p), Hall (p)	12	2-5	5-6	24-27	30-31	19,231
68	03/12 @ TOR	W, 4-1	22-32-14	Pettinger, St. Louis, Malone (p), Szczechura	26	1-4	3-3	30-21	31-29	19,209
69	03/14 @ FLA	W, 4-3**	23-32-14	Murphy (p), St. Louis, Halpern, Stamkos (x)	91	1-4	2-3	27-37	31-29	17,734
70	03/17 vs. TOR	L, 3-4**	23-32-15	Lecavalier (p), Stamkos (p), Pettinger	29	2-6	5-5	22-39	31-31	18,793
71	03/19 vs. WSH	L, 2-5	23-33-15	Stamkos (p), St. Louis	35	1-4	3-4	28-30	40-30	16,541
72	03/21 vs. ATL	L, 3-4**	23-33-16	Stamkos, Stamkos (p), Prospal (p)	13	2-5	4-6	29-36	1-31	15,391
73	03/24 vs. CBJ	W, 2-1*	24-33-16	Malone (p), St. Louis	26	1-1	3-3	17-34	30-1	14,454
74	03/26 @ MTL	L, 2-3*	24-33-17	Koci, Krajicek	11	0-1	7-8	19-36	31-31	21,273
75	03/27 @ WSH	L, 3-5	24-34-17	St. Louis, Stamkos, Prospal	2	0-4	6-9	36-39	60-30	18,277
76	03/29 vs. OTT	L, 0-3	24-35-17	-----	15	0-4	3-5	20-29	30-31	16,427
77	03/31 @ BOS	L, 1-3	24-36-17	Stamkos	33	0-5	4-6	25-39	35-30	16,996
78	04/03 @ NJD	L, 3-4*	24-36-18	Artyukhin, Stamkos (p), Malone	9	1-2	2-3	22-39	30-31	17,625
79	04/04 @ NYI	L, 1-3	24-37-18	Pettinger (p)	24	1-3	3-5	30-21	34-30	12,809
80	04/07 vs. PIT	L, 4-6	24-38-18	Halpern (s), St. Louis, Szczechura, Halpern	26	0-7	3-5	37-31	29-31	19,538
81	04/09 vs. WSH	L, 2-4	24-39-18	Stamkos, Pettinger	39	0-5	4-5	24-33	60-31	18,891
82	04/11 vs. ATL	L, 2-6	24-40-18	Pettinger (p), Stamkos	17	1-5	5-7	35-26	32-30	17,122

* Overtime
 ** Shootout
 + Sellout
 (p) Power Play Goal
 (s) Shorthanded Goal
 (x) Shootout Game-Winner
 (y) Overtime Game-Winner
 (EV-PS) Successful Penalty Shot

2007-2008 STATS

2007-2008 INDIVIDUAL SCORING
(31-42-9, 71 pts., 5th Southeast Division)

PLAYERS

POS	#	PLAYER	GP	G	A	P	+/-	PIM	PP	SH	GW	OT	S	%	TOI/6
C	4	Vincent Lecavalier	81	40	52	92	-17	89	10	1	7	0	318	12.6	22:57
R	26	Martin St. Louis	82	25	58	83	-23	26	10	2	5	0	241	10.4	24:17
C	11	Jeff Halpern	83	20	22	42	0	54	4	1	2	0	132	15.2	16:46
L	10	Jussi Jokinen	72	16	26	42	-14	18	6	0	2	0	131	12.2	14:27
R	7	Michel Ouellet	64	17	19	36	11	12	5	0	0	0	132	12.9	13:37
D	54	Paul Ranger	72	10	21	31	-13	56	0	1	0	0	105	9.5	25:13
D	71	Filip Kuba	75	6	25	31	-8	40	2	0	0	0	113	5.3	24:57
D	22	Dan Boyle	37	4	21	25	-29	57	2	0	1	1	74	5.4	27:24
L	21	Mathieu Darche	73	7	15	22	-14	20	1	1	0	0	120	5.8	14:25
C	77	Chris Gratton	60	10	11	21	-7	77	1	0	1	0	92	10.9	12:42
D	55	Shane O'Brien	77	4	17	21	-2	154	0	0	1	0	69	5.8	21:13
R	16	Jason Ward	79	8	6	14	-18	42	1	1	0	0	85	9.4	12:32
C	29	Craig MacDonald	65	2	9	11	-10	16	0	0	0	0	84	2.4	10:52
C	74	Nick Tarnasky	80	6	4	10	-15	78	1	0	1	0	91	6.6	8:14
R	36	Andre Roy	63	4	3	7	-1	108	0	0	0	0	38	10.5	5:27
D	37	Brad Lukowich	59	1	6	7	-15	20	0	0	0	0	28	3.6	16:36
D	2	Alexandre Picard	24	3	3	6	-12	10	1	0	1	0	24	12.5	20:25
D	39	Mike Lundin	81	0	6	6	3	16	0	0	0	0	33	0	13:47
C	24	Andreas Karlsson	58	2	2	4	-7	10	0	0	1	0	31	6.5	9:39
D	3	Doug Janik	61	1	3	4	-3	45	0	0	0	0	23	4.3	9:19
R	42	Junior Lessard	21	1	1	2	-6	11	0	0	0	0	21	4.8	9:52
C	34	Ryan Craig	7	1	1	2	-1	0	1	0	0	0	8	12.5	13:03
R	56	Kyle Wanvig	7	1	0	1	-1	7	0	0	1	0	10	10	10:09
D	32	Matt Smaby	14	0	0	0	-6	12	0	0	0	0	7	0	12:08
L	61	Karl Stewart	9	0	0	0	-2	2	0	0	0	0	2	0	4:06
D	38	Jay Leach	2	0	0	0	-1	0	0	0	0	0	0	0	4:37
C	49	Blair Jones	4	0	0	0	0	0	0	0	0	0	1	0	1:55

TRADED PLAYERS

POS	#	PLAYER	GP	G	A	P	+/-	PIM	PP	SH	GW	S	%	TOI/6
L	17	Jan Hlavac	62	9	13	22	-10	32	0	0	0	123	7.3	14:45
D	2	Dan Jancevski	2	0	0	0	-1	2	0	0	0	0	0.0	2:22
L	20	Vaclav Prospal	62	29	28	57	-7	39	9	0	4	175	16.6	19:59
C	19	Brad Richards	62	18	33	51	-25	15	9	1	4	228	7.9	24:16

GOALTENDERS

#	PLAYER	GP	TOI	GAA	W	L	OTL	SA	GA	SV	SV%	SO	G	A	PIM
41	Mike Smith	34	1,945:41	2.59	15	19	0	848	84	764	0.901	3	0	1	12
31	Karri Ramo	22	1,268:43	3.03	7	11	3	632	64	568	0.899	0	0	1	4
30	Marc Denis	10	414:56	4.05	1	5	0	199	28	171	0.859	0	0	0	2

TRADED GOALTENDERS

#	PLAYER	GP	TOI	GAA	W	L	OTL	SA	GA	SV	SV%	SO	G	A	PIM
40	Johan Holmqvist	45	2469:14	3.01	20	16	6	1129	124	1005	.890	2	0	1	0

2007-2008 GAME-BY-GAME RESULTS

#	OPPONENT	RESULT	RECORD	SCORERS	W GOAL	PP	PK	SF-SA	W-L GOALTENDER	ATTEND.
1	10/4 vs. NJ	W, 3-1	1-0-0	Lecavalier, Lecavalier, Prospal	4	0-3	4-5	24-27	40-30	19,454
2	10/6 vs. ATL	W, 5-2	2-0-0	Prospal, Prospal(p), Richards (s), Lecavalier, Richards (p)	19	2-6	3-4	34-15	40-1	19,220
3	10/10 vs. FLA	W, 2-1	3-0-0	Gratton, Gratton(p)	77	1-5	5-5	23-31	40-31	18,540
4	10/13 @ FLA	L, 4-6	3-1-0	Roy, Prospal (p), Prospal, Hlavac	15	1-8	5-8	44-28	29-30	15,801
5	10/18 @ BOS	L, 1-4	3-2-0	Richards	16	0-2	0-0	36-24	30-40	16,363
6	10/20 vs. ATL	W, 6-2	4-2-0	Prospal, Gratton, Lecavalier, St. Louis(p), Darche, Prospal(p)	4	2-5	2-2	30-20	40-1	19,420
7	10/24 @ WSH	L, 3-5	4-3-0	Ward, Ranger(s), St. Louis	17	0-3	4-4	29-29	37-30	10,226
8	10/25 vs. PHI	W, 5-2	5-3-0	Ward, Richards(p), Prospal(p), Ouellet, Richards	20	2-4	5-5	26-23	40-30	18,616
9	10/27 vs. BUF	L, 3-4*	5-3-1	Prospal, Ouellet, Lecavalier(p)	26	1-4	2-3	34-26	30-40	19,804*
10	10/29 @ NYR	L, 1-3	5-4-1	Lecavalier	14	0-4	5-7	22-35	30-40	18,200
11	10/31 @ NJ	L, 1-6	5-5-1	Lecavalier(p)	20	1-3	3-4	22-30	30-40	13,218
12	11/1 @ NYI	L, 0-4	5-6-1	-----	13	0-3	4-4	28-32	39-30	11,008
13	11/3 vs. ATL	L, 4-6	5-7-1	O'Brien, O'Brien, Ouellet(p), Richards(p)	9	2-4	2-3	34-22	33-40	19,155
14	11/5 @ FLA	L, 3-4	5-8-1	St. Louis(p), Lukowich, Ouellet	10	1-3	3-5	27-30	29-40	10,149



BE THE THUNDER™

#	OPPONENT	RESULT	RECORD	SCORERS	W GOAL	PP	PK	SF-SA	W-L GOALTENDER	ATTEND.
15	11/7 vs. FLA	W, 3-1	6-8-1	Hlavac, St. Louis, Lecavalier	26	0-6	2-2	34-23	40-29	16,526
16	11/8 @ CAR	W, 5-1	7-8-1	Lecavalier, O'Brien, Kuba, O'Brien, Prospal(p)	55	1-4	3-3	31-41	40-30	14,017
17	11/10 @ WSH	W, 5-2	8-8-1	Kuba(p), Prospal, St. Louis, Craig(p), Ranger	26	2-4	2-2	34-25	40-37	14,617
18	11/14 vs. CAR	W, 6-1	9-8-1	Ranger, Lecavalier, St. Louis, Lecavalier, Prospal, Lecavalier(s)	4	0-4	5-6	28-29	40-47	17,444
19	11/16 vs. WSH	W, 5-2	10-8-1	Lecavalier(p), Hlavac, Richards(p), Ranger, St. Louis	19	2-4	4-4	24-30	40-1	19,526
20	11/19 @ ATL	L, 3-4*	10-8-2	Hlavac, Lecavalier, St. Louis	12	0-3	4-6	20-24	1-40	13,419
21	11/21 vs. NYR	L, 1-2	10-9-2	Ouellet	28	0-4	2-2	33-29	30-40	20,110*
22	11/23 @ CAR	L, 3-4	10-10-2	Ranger, Prospal, Lecavalier	2	0-2	4-4	28-22	30-40	18,033
23	11/24 vs. NJ	L, 2-3	10-11-2	Lecavalier, Ward(p)	23	1-4	3-4	36-21	30-40	19,077
24	11/28 @ CHI	L, 1-5	10-12-2	Tarnasky(p)	52	1-4	5-6	22-17	39-40	11,122
25	11/29 @ DET	L, 2-4	10-13-2	Richards, Darche	82	0-3	1-2	23-39	30-30	17,001
26	12/1 vs. BOS	W, 4-1	11-13-2	Lecavalier, Lecavalier(p), Darche, St. Louis	4	1-3	3-4	28-29	40-30	18,444
27	12/4 vs. OTT	W, 4-3**	12-13-2	Darche, Gratton, Kuba, Prospal(x)	20	0-5	4-5	28-29	40-1	17,540
28	12/6 vs. CAR	W, 2-4	13-13-2	Lecavalier(p), St. Louis(p)	26	2-5	5-5	32-24	40-30	16,674
29	12/8 vs. NYI	L, 2-3*	13-13-3	Richards(p), Richards(p)	18	2-7	7-8	34-33	39-40	18,319
30	12/10 @ TOR	L, 1-6	13-14-3	Ouellet	13	0-5	1-3	27-29	35-40	19,454
31	12/11 @ MTL	W, 3-2**	14-14-3	Lecavalier(p), Roy, Richards(x)	19	1-5	2-3	31-30	30-31	21,273
32	12/13 vs. CGY	L, 6-9	14-15-3	Lecavalier, Roy, St. Louis(s), Prospal, St. Louis(p), Richards(p)	12	2-5	2-4	31-32	34-30	19,026
33	12/15 vs. WSH	L, 2-3	14-16-3	Ranger, Lecavalier	2	0-4	4-5	25-32	1-40	18,367
34	12/18 @ ATL	L, 2-6	14-17-3	Ward(s), Prospal(p)	13	1-4	1-1	34-24	32-40	14,060
35	12/20 vs. TOR	W, 2-1	15-17-3	Ward, Lecavalier	4	0-3	3-3	21-32	31-35	19,131
36	12/22 vs. CAR	L, 1-4	15-18-3	St. Louis	13	0-2	3-3	30-37	30-31	18,765
37	12/26 @ WSH	L, 2-3	15-19-3	Lecavalier, Lecavalier	10	0-1	4-4	20-32	37-31	15,035
38	12/27 vs. MTL	L, 2-5	15-20-3	Prospal, Hlavac	27	0-1	4-5	30-29	39-40	20,294*
39	12/29 vs. PHI	L, 2-4	15-21-3	Lecavalier(p), Prospal	13	1-5	4-5	33-22	43-31	20,124*
40	1/1 @ TOR	L, 3-4**	15-21-4	Karlsson, St. Louis, Ranger	19	0-5	2-2	33-29	30-31	19,347
41	1/3 @ MTL	L, 3-6	15-22-4	Lecavalier, St. Louis(p), Prospal	46	1-5	4-6	33-30	39-31	21,273
42	1/5 @ OTT	L, 3-4*	15-22-5	St. Louis, Lecavalier, Hlavac	12	0-0	2-2	19-27	1-40	20,108
43	1/8 @ NYR	W, 5-3	16-22-5	Janik, Gratton, Gratton, Prospal, St. Louis	20	0-2	4-6	26-34	31-30	18,200
44	1/10 vs. PIT	L, 1-4	16-23-5	Ranger	11	0-4	1-2	36-29	35-31	20,426*
45	1/12 @ FLA	W, 5-3	17-23-5	Tarnasky, Hlavac, Tarnasky, Richards(p), Richards	19	1-3	1-1	25-30	40-29	16,578
46	1/15 vs. COL	L, 0-3	17-24-5	-----	6	0-2	1-3	32-25	60-31	17,222
47	1/18 @ PIT	W, 3-0	18-24-5	Wanvig, Gratton, Roy	46	0-4	4-4	34-27	40-35	17,132
48	1/19 @ OTT	W, 2-0	19-24-5	St. Louis(p), Lecavalier	26	1-2	4-4	26-25	40-1	20,091
49	1/22 vs. EDM	W, 4-3	20-24-5	Richards, MacDonald, St. Louis(s), Lecavalier(p)	4	1-4	2-3	22-28	40-35	16,799
50	1/24 vs. OTT	L, 4-8	20-25-5	Boyle, Tarnasky, MacDonald, Boyle	20	0-3	1-2	25-26	29-31	16,346
51	1/29 vs. BUF	L, 2-4	20-26-5	Richards(p), Prospal(p)	21	2-4	3-3	25-26	30-40	18,920
52	1/31 vs. VAN	W, 4-3	21-26-5	Prospal(p), Gratton, Lecavalier, Richards	19	1-2	3-4	27-26	31-1	17,019
53	2/2 vs. FLA	L, 2-3	21-27-5	Gratton, Prospal	20	0-4	4-5	46-32	29-31	19,977*
54	2/5 @ STL	W, 5-4	22-27-5	Ranger, St. Louis(p), Ward, Ranger, Tarnasky	74	1-1	1-2	24-25	40-34	17,150
55	2/7 @ NSH	W, 2-1*	23-27-5	Richards, Prospal	20	0-1	2-2	25-19	40-39	13,959
56	2/9 @ ATL	L, 1-2*	23-27-6	Lecavalier	77	0-1	2-2	28-32	32-40	18,879
57	2/12 vs. MTL	W, 3-2	24-27-6	Ouellet, Prospal, Prospal	20	0-2	2-3	36-21	31-39	17,420
58	2/14 @ PHI	W, 5-3	25-27-6	Prospal, Boyle(p), Hlavac, St. Louis, Ward	26	1-5	1-1	28-30	40-43	19,336
59	2/16 vs. WSH	L, 2-3	25-28-6	Prospal, Hlavac	28	0-1	3-4	41-35	37-40	20,454*
60	2/20 @ BUF	L, 3-4*	25-28-7	Gratton, Richards, Prospal	26	0-2	5-6	25-46	30-40	18,690
61	2/21 @ NYI	L, 0-1	25-29-7	-----	81	0-3	4-4	32-28	39-31	12,382
62	2/23 vs. BOS	L, 3-5	25-30-7	Darche(s), Ouellet, Prospal(p)	27	1-7	4-6	28-28	29-40	20,519*
63	2/27 vs. MIN	L, 2-3	25-31-7	Ouellet(p), Halpern	12	1-7	0-2	33-27	32-41	17,211
64	2/29 vs. TOR	W, 3-2*	26-31-7	Ouellet(p), Picard(p), Boyle(p)	22	3-4	2-2	27-25	41-35	20,641*
65	3/1 @ CAR	L, 1-5	26-32-7	Halpern	77	0-1	5-6	23-33	30-41	16,831
66	3/4 vs. PIT	L, 0-2	26-33-7	-----	25	0-1	3-3	35-23	29-41	19,206
67	3/6 @ PHI	L, 2-3	26-34-7	Jokinen, Ouellet	17	0-2	5-5	20-25	43-41	19,217
68	3/7 @ NJ	L, 1-2*	26-34-8	Ouellet(p)	26	1-3	5-5	22-33	30-31	15,670
69	3/9 @ CBJ	L, 3-5	26-35-8	Halpern, St. Louis, Lecavalier	25	0-7	3-4	27-25	31-41	14,796
70	3/11 vs. NYI	W, 8-4	27-35-8	Ouellet(p), Lecavalier(p), Halpern, Tarnasky, Lecavalier, Lecavalier, Ouellet, Ward	4	2-5	3-4	44-24	31-39	19,111
71	3/13 @ BOS	W, 3-1	28-35-8	Halpern(p), Karlsson, Lecavalier	24	1-1	3-3	26-36	41-30	13,373
72	3/15 vs. NYR	W, 3-0	29-35-8	Picard, St. Louis(p), Ouellet	2	1-5	3-3	30-20	41-30	20,926*
73	3/19 @ BUF	L, 4-7	29-36-8	Halpern, St. Louis(p), Lecavalier, Lecavalier	26	1-2	3-3	19-32	30-31	18,690
74	3/20 @ PIT	L, 2-4	29-37-8	Lecavalier(p), Kuba(p)	11	2-5	2-2	21-23	29-41	17,044
75	3/22 @ FLA	L, 2-4	29-38-8	Lessard, Darche	12	0-5	2-4	37-26	29-41	18,502
76	3/25 vs. FLA	W, 3-1	30-38-8	Ouellet, Halpern, Kuba	11	0-1	3-3	26-35	31-29	16,110
77	3/27 vs. WSH	L, 3-4*	30-38-9	Halpern(p), Picard, Ouellet	43	1-2	3-3	26-32	38-31	17,777
78	3/29 vs. CAR	W, 2-1	31-38-9	Jokinen(p), Halpern	11	1-6	7-7	21-39	31-30	19,311
79	3/31 vs. ATL	L, 0-2	31-39-9	-----	17	0-6	2-2	36-24	32-41	17,441
80	4/2 @ CAR	L, 2-6	31-40-9	St. Louis(p), Halpern(p)	59	2-6	4-6	25-32	30-41	17,644
81	4/3 @ WSH	L, 1-4	31-41-9	Kuba	8	0-4	6-7	19-40	38-31	18,277
82	4/5 @ ATL	L, 1-4	31-42-9	Darche(p)	19	1-2	3-3	31-24	32-41	18,732

* Overtime + Sellout (s) Shorthanded Goal (y) Overtime Game-Winner
 ** Shootout (p) Power Play Goal (x) Shootout Game-Winner (EV-PS) Successful Penalty Shot

2006-2007 STATS

2006-2007 INDIVIDUAL SCORING
(44-33-5, 93 pts., 2nd Southeast Division, Conf. Quarterfinals)

PLAYERS

POS	#	PLAYER	GP	G	A	PTS	+/-	PIM	PP	SH	GW	OT	S	%	TOI/G
C	4	Vincent Lecavalier	82	52	56	108	2	44	16	5		7	1	339	15.3
R	26	Martin St. Louis	82	43	59	102	7	28	14	5	7	2	273	15.8	
C	19	Brad Richards	82	25	45	70	-19	23	12	1	3	0	272	9.2	
D	22	Dan Boyle	82	20	43	63	-5	62	10	1		4	1	203	9.9
C	20	Vaclav Prospal	82	14	41	55	-24	36	2	0	1	0	219	6.4	
D	71	Filip Kuba	81	15	22	37	-9	36	5	1	2	1	106	14.2	
C	9	Eric Perrin	82	13	23	36	-7	30	2	1	0	0	151	8.6	
L	17	Ruslan Fedotenko	80	12	20	32	-3	52	2	0	1	0	154	7.8	
D	54	Paul Ranger	72	4	24	28	5	42	0	0	2	0	90	4.4	
C	34	Ryan Craig	72	14	13	27	-11	55	4	0	2	0	130	10.8	
R	16	Jason Ward	70	8	11	19	-15	40	0	1	1	0	108	7.4	
D	55	Shane O'Brien	80	2	14	16	-3	176	1	0	2	0	72	2.8	
D	21	Cory Sarich	82	0	15	15	-6	70	0	0	0	0	64	0	
C	3	Doug Janik	75	2	9	11	-11	53	0	0	0	0	49	4.1	
D	74	Nick Tarnasky	77	5	4	9	-6	80	0	0	1	0	41	12.2	
C	24	Andreas Karlsson	53	3	6	9	-4	12	0	0	1	0	25	12	
D	44	Nolan Pratt	81	1	7	8	0	44	0	0	0	0	30	3.3	
C	27	Tim Taylor	71	1	5	6	-5	16	0	0	1	0	59	1.7	
L	61	Karl Stewart	47	2	3	5	-5	47	0	1	0	0	21	9.5	
C	49	Blair Jones	20	1	2	3	0	2	0	0	0	0	6	16.7	
R	36	Andre Roy	56	1	2	3	-4	128	0	0	0	0	15	6.7	
D	7	Luke Richardson	27	0	3	3	3	16	0	0	0	0	3	0	
R	56	Kyle Wanvig	4	0	0	0	0	0	0	0	0	0	0	0	

TRADED PLAYERS

POS	#	PLAYER	GP	G	A	P	+/-	PIM	PP	SH	GW	S	S%	TOI/G
L	29	Omitri Afanasev	33	3	3	6	-6	8	0	0	0	0	31	9.7

GOALTENDERS

#	GOALTENDER	GP	TOI	GAA	W	L	OT	EN	SO	GA	SVS	SV%
40	Johan Holmqvist	48	2548	2.85	27	15	3	4	1	121	1013	0.893
30	Marc Denis	44	2353	3.19	17	18	2	5	1	125	943	0.883
31	Karri Ramo	2	70	3.43	0	0	0	0	0	4	19	0.826

2006-2007 GAME-BY-GAME RESULTS

#	OPPONENT	RESULT	RECORD	SCORERS	PP	PK	SF-SA	W-L GOALTENDER	ATTEND.
1	10/5 @ ATL	W, 3-2**	1-0-0	Craig(p), Craig, Lecavalier (x)	1-7	5-7	26-11	30-32	17,629
2	10/7 vs. BOS	L, 2-3	1-1-0	Fedotenko, Craig	0-6	3-3	31-25	54-30	21,234+
3	10/9 vs. ATL	L, 0-1	1-2-0	-----	0-6	3-3	34-19	32-30	19,817+
4	10/13 @ FLA	L, 2-3	1-3-0	Lecavalier, Craig	0-7	4-5	23-27	35-40	15,208
5	10/14 vs. FLA	W, 4-1	2-3-0	Lecavalier(p), St. Louis(p), Fedotenko, Afanasev	2-6	5-6	36-24	30-20	19,926+
6	10/16 vs. CAR	L, 1-5	2-4-0	Alexeev	0-3	4-7	35-23	30-30	19,815+
7	10/19 vs. PHI	W, 4-1	3-4-0	Craig, Fedotenko, Prospal, Alexeev	0-4	4-4	36-35	30-30	19,920+
8	10/21 @ WSH	W, 6-4	4-4-0	Lecavalier(s), St. Louis, Alexeev, Karlsson, Alexeev(p), Richards	1-7	1-3	35-33	30-37	13,327
9	10/26 vs. CAR	W, 5-1	5-4-0	Fedotenko, St. Louis(p), St. Louis, St. Louis, Lecavalier(p)	2-5	3-3	27-24	30-30	19,826+
10	10/28 @ CAR	L, 4-6	5-5-0	Prospal, Fedotenko, Lecavalier(p), St. Louis	1-6	4-6	23-29	30-40	18,639
11	10/29 vs. SJS	L, 2-4	5-6-0	Lecavalier(p), St. Louis(p)	2-7	1-3	20-29	20-30	19,904+
12	11/1 vs. TOR	L, 2-4	5-7-0	Richards, Lecavalier	0-4	5-6	25-29	1-30	19,977+
13	11/2 @ PHI	W, 5-2	6-7-0	St. Louis, St. Louis, Taylor, Lecavalier, Perrin(s)	0-6	4-4	29-32	40-30	18,633
14	11/4 @ BOS	L, 5-8*	6-7-1	Fedotenko(p), Richards(p), Alexeev, St. Louis, Afanasev	2-7	6-9	28-33	30-30	14,169
15	11/6 @ NYI	W, 5-1	7-7-1	Karlsson, St. Louis(p), Kuba(p), Kuba(p), Perrin	3-5	3-3	27-26	40-1	9,693
16	11/8 @ PIT	W, 4-3*	8-7-1	Afanasev, Richards(p), Perrin, Lecavalier	1-5	3-4	31-20	40-29	14,483
17	11/11 vs. ATL	L, 1-3	9-7-1	Craig(p), Boyle(p), Richards, Lecavalier, Alexeev(p)	3-11	4-5	36-30	40-32	20,034+
18	11/15 vs. MTL	L, 1-3	9-8-1	Prospal	0-5	5-8	30-28	39-30	19,920+
19	11/17 vs. NYI	W, 3-2**	10-8-1	Alexeev, Richards(p), Afanasev(x)	1-3	0-0	38-31	40-39	19,913+
20	11/19 @ NYR	L, 1-4	10-9-1	Perrin(p)	1-5	2-4	28-34	30-40	18,200
21	11/20 @ BUF	L, 2-7	10-10-1	St. Louis, St. Louis	0-7	3-5	26-29	30-30	18,690
22	11/22 @ FLA	W, 6-4	11-10-1	Perrin, Richards(p), Craig, Boyle, Craig, Richards	1-5	3-5	34-35	40-35	14,516
23	11/24 vs. ATL	W, 3-2*	12-10-1	Boyle(p), Boyle(p), St. Louis	2-5	2-2	33-25	40-32	19,922+



#	OPPONENT	RESULT	RECORD	SCORERS	PP	PK	SF-SA	W-L GOALTENDER	ATTEND.
24	11/26 vs. OTT	W, 3-1	13-10-1	Kuba, Richards, St. Louis(p)	1-4	2-2	18-23	40-1	19,819+
25	11/28 vs. WSH	L, 2-5	13-11-1	Tarnasky, Lecavalier	0-7	3-3	50-20	37-40	18,874
26	11/30 @ BOS	L, 3-4**	13-11-2	Perrin, St. Louis(s), Lecavalier	0-6	2-2	34-25	30-30	11,150
27	12/2 @ OTT	L, 2-5	13-12-2	Perrin, Lecavalier	0-5	4-5	36-25	1-40	18,618
28	12/5 vs. BUF	L, 1-4	13-13-2	Lecavalier	0-5	3-3	30-25	30-30	20,025+
29	12/7 vs. ATL	W, 8-0	14-13-2	Lecavalier, Lecavalier(p), Lecavalier, Alexeev, Richards(p), Boyle, St. Louis(s), Fedotenko	2-8	4-4	38-21	30-32	17,704
30	12/9 vs. ANA	L, 3-4	14-14-2	Perrin, Fedotenko, Richards	0-5	1-2	27-25	35-30	18,719
31	12/12 @ TOR	L, 4-5	14-15-2	Alexeev, Lecavalier(p), Richards, St. Louis(p)	2-5	2-4	26-25	1-40	19,462
32	12/14 @ MTL	L, 2-4	14-16-2	Richards(p), St. Louis	1-6	2-2	43-20	39-30	21,273
33	12/16 vs. CAR	L, 2-3	14-17-2	Craig, St. Louis(p)	1-6	3-4	32-27	30-30	18,634
34	12/19 @ WSH	W, 5-4	15-17-2	Kuba(p), St. Louis, Lecavalier(p), St. Louis(p), Alexeev	3-5	3-5	35-24	30-37	10,417
35	12/21 @ OTT	W, 4-2	16-17-2	St. Louis, Fedotenko, Ranger, Lecavalier	0-7	2-3	30-18	30-1	18,603
36	12/23 vs. NYR	W, 4-3	17-17-2	Boyle(p), Boyle, Lecavalier(p), Boyle	2-6	3-4	26-28	40-30	20,122+
37	12/26 @ ATL	L, 1-2	17-18-2	St. Louis(s)	0-3	5-5	25-29	32-40	16,356
38	12/28 vs. PHI	L, 3-4	17-19-2	St. Louis(p), Kuba(p), Fedotenko	2-6	1-2	45-26	42-40	21,171+
39	12/30 vs. MTL	W, 3-1	18-19-2	Richards(p), Prospal, Kuba(p)	2-5	2-2	41-13	40-39	21,120+
40	1/2 @ MTL	L, 2-5	18-20-2	Janik, Kuba	0-3	2-3	23-27	39-40	21,273
41	1/4 @ MIN	W, 3-2	19-20-2	St. Louis(s), Boyle, Lecavalier(p)	1-3	4-4	24-31	30-35	18,568
42	1/5 @ COL	L, 2-4	19-21-2	Prospal, Lecavalier(p)	1-3	1-2	28-32	31-30	18,007
43	1/7 @ PIT	W, 3-2**	20-21-2	Craig(p), Tarnasky, St. Louis(x)	1-4	3-4	29-22	40-29	17,132
44	1/9 vs. PIT	W, 3-2	21-21-2	Lecavalier, St. Louis(p), Karlsson	1-4	4-4	24-31	40-29	19,226
45	1/11 vs. WSH	W, 5-4	22-21-2	Craig, Lecavalier, Prospal, Lecavalier, St. Louis	-2	1-2	25-22	40-37	18,804
46	1/13 @ BUF	W, 3-2	23-21-2	Lecavalier(p), Boyle, Richards	1-2	6-6	23-34	30-30	18,690
47	1/15 @ NYI	W, 4-3	24-21-2	Prospal(p), Richards(p), St. Louis, Lecavalier	2-5	2-4	24-36	40-39	15,426
48	1/16 vs. TOR	L, 2-4	24-22-2	Lecavalier(s), Boyle	0-4	3-4	23-28	1-30	19,830+
49	1/18 @ NJ	W, 3-2**	25-22-2	Richards, Richards(p), Ricahrds(x)	1-4	3-4	28-28	40-30	12,698
50	1/20 @ CAR	W, 6-5**	26-22-2	Prospal, Lecavalier, Ranger, St. Louis, Kuba, Prospal(x)	0-1	2-3	29-35	30-30	18,196
51	1/26 vs. NJ	L, 0-2	26-23-2	-----	0-2	4-4	28-25	30-40	21,404+
52	1/30 @ PHI	W, 4-3**	27-23-2	St. Louis(p), Fedotenko(p), Lecavalier, Lecavalier(x)	2-6	5-5	33-32	40-42	19,313
53	2/1 @ CAR	W, 4-0	28-23-2	Craig(p), Janik, Lecavalier, St. Louis(p)	2-2	5-5	20-31	40-47	16,635
54	2/3 vs. NYR	W, 3-2	29-23-2	Ranger, Richards(p), Lecavalier(p)	2-8	2-3	41-26	40-30	21,354+
55	2/6 vs. IAK	W, 3-2**	30-23-2	Lecavalier(p), Jones, Richards(x)	1-3	1-1	29-31	40-1	18,273
56	2/9 @ NYR	L, 0-5	30-24-2	-----	0-3	2-2	29-24	30-40	18,200
57	2/11 @ NJ	W, 4-1	31-24-2	Prospal, Tarnasky, Lecavalier, Boyle(p)	1-3	3-4	27-22	40-30	18,022
58	2/13 vs. PHX	W, 3-3	32-24-2	Lecavalier, St. Louis, Lecavalier, Richards(p), Perrin	1-3	2-2	27-26	40-32	18,019
59	2/15 vs. WSH	W, 3-2**	33-24-2	Lecavalier(p), Lecavalier(s), St. Louis(x)	1-3	3-4	29-38	30-1	18,744
60	2/17 @ FLA	L, 4-5*	33-24-3	St. Louis, Perrin, St. Louis, Boyle(p)	1-2	3-5	20-30	20-40	17,813
61	2/20 vs. FLA	W, 3-2**	34-24-3	Craig, St. Louis(s), St. Louis(x)	1-8	2-2	36-30	30-20	19,319
62	2/22 @ ATL	W, 5-4*	35-24-3	Richards, Perrin, Lecavalier(p), Roy, St. Louis	1-5	2-3	29-28	30-1	16,032
63	2/23 vs. BOS	L, 2-6	35-25-3	Boyle(p), Kuba	1-4	4-5	26-23	30-40	21,201+
64	2/25 vs. PIT	W, 5-1	36-25-3	St. Louis(p), Ranger, Kuba, Richards, Lecavalier(s)	1-2	3-4	24-18	40-41	21,119+
65	2/27 vs. DAL	L, 1-2*	36-26-4	Richards(s)	0-2	3-4	20-28	35-40	19,255
66	3/1 @ WSH	W, 5-4**	37-25-4	Prospal, Fedotenko, Lecavalier(s), St. Louis, Tarnasky(x)	0-6	5-6	29-27	40-1	10,462
67	3/3 @ FLA	L, 2-6	37-26-4	Pratt, Prospal	0-5	3-4	33-36	20-30	17,299
68	3/6 @ VAN	L, 1-5	37-27-4	Lecavalier(p)	1-5	4-5	17-28	1-40	18,630
69	3/7 @ EDM	W, 3-1	38-27-4	Prospal(p), Lecavalier, Lecavalier	1-2	2-2	25-30	30-30	18,639
70	3/10 @ CGY	W, 3-2*	39-27-4	Tarnasky, Lecavalier, Boyle(p)	1-3	4-4	30-27	30-34	19,289
71	3/13 @ TOR	L, 2-3	39-28-4	Richards(p), Boyle(s)	1-2	2-2	21-28	1-30	19,530
72	3/16 vs. BUF	L, 2-3	39-29-4	Lecavalier, Lecavalier	0-5	3-3	37-20	30-30	21,264+
73	3/18 @ WSH	L, 1-7	39-30-4	Kuba	0-3	1-2	31-29	37-40	14,274
74	3/20 vs. NYI	W, 4-3*	40-30-4	Perrin(p), Lecavalier, Ward, Kuba	1-6	2-2	40-24	40-39	19,916+
75	3/22 vs. NJ	W, 3-1	41-30-4	Ward, St. Louis, St. Louis	0-4	2-3	32-35	30-30	20,326+
76	3/24 vs. OTT	L, 2-7	41-31-4	Boyle(p), Boyle	1-2	2-3	23-28	1-30	20,342+
77	3/27 vs. FLA	L, 2-5	41-32-4	Richards, Kubaf(s)	0-3	3-4	29-26	20-30	18,856
78	3/30 @ CAR	W, 4-2	42-32-4	St. Louis, Prospal, Kuba, Lecavalier	0-7	4-4	29-28	40-30	18,639
79	3/31 vs. WSH	W, 5-2	43-32-4	Lecavalier, Craig, Boyle(p), St. Louis(s), Ward	1-1	2-2	29-25	40-37	20,064+
80	4/3 vs. CAR	W, 3-2	44-32-4	Perrin, Lecavalier, Boyle	0-2	2-3	30-25	40-30	20,224+
81	4/6 vs. FLA	L, 2-7	44-33-4	Ward, Tarnasky	0-0	1-2	22-32	20-40	21,002+
82	4/7 @ ATL	L, 2-3**	44-33-5	Prospal, Kuba	0-5	3-4	36-43	32-40	18,756

* Overtime Shootout + Sellout (p) Power Play Goal (s) Shorthanded Goal (x) Shootout Game-Winner (y) Overtime Game-Winner (EV-PS) Successful Penalty Shot

2005-2006 STATS

2005-2006 INDIVIDUAL SCORING
(43-33-6, 92 pts., 2nd Southeast Division, Conf. Quarterfinals)

PLAYERS

POS	#	PLAYER	GP	G	A	PTS	+/-	PIM	PP	SH	GW	OT	S	%
C	19	Brad Richards	82	23	68	91	0	32	7	4	0	0	282	8.2
L	20	Vaclav Prospal	81	25	55	80	-3	50	10	0	3	1	236	10.6
C	4	Vincent Lecavalier	80	35	40	75	0	90	13	2	7	1	309	11.3
RW	26	Martin St. Louis	80	31	30	61	-3	38	9	3	7	1	221	14.0
L	33	Fredrik Modin	77	31	23	54	5	56	12	1	4	0	221	14.0
D	22	Dan Boyle	79	15	38	53	-8	38	6	0	4	1	153	9.8
R	17	Ruslan Fedotenko	80	26	15	41	-4	44	4	0	6	1	164	15.9
D	13	Pavel Kubina	76	5	33	38	-12	96	4	0	3	1	155	3.2
C	34	Ryan Craig	48	15	13	28	-4	6	6	0	0	0	81	18.5
D	5	Darryl Sydor	80	4	19	23	-18	30	1	0	0	0	64	6.3
L	25	Dave Andreychuk	42	6	12	18	-13	16	4	1	1	0	81	7.4
D	54	Paul Ranger	76	1	17	18	5	58	0	0	1	0	73	1.4
R	76	Evgeny Artyukhin	72	4	13	17	-4	90	1	0	0	0	79	5.1
R	18	Rob DiMaio	61	4	13	17	-7	30	2	0	1	0	72	5.6
L	29	Dmitry Afanasev	68	9	6	15	-7	16	1	0	0	0	78	11.5
D	21	Cory Sarich	82	1	14	15	-2	79	0	0	0	0	88	1.1
C	27	Tim Taylor	82	7	6	13	-12	22	0	0	0	0	109	6.4
D	44	Nolan Pratt	82	0	9	9	7	60	0	0	0	0	26	0.0
C	8	Martin Cibak	65	2	6	8	9	22	0	0	0	0	50	4.0
R	14	Norman Milley	14	2	1	3	-2	4	1	0	0	0	12	16.7
R	46	Darren Reid	7	0	1	1	-2	0	0	0	0	0	3	0.0
D	2	Timo Helbling	9	0	1	1	-3	6	0	0	0	0	2	0.0
L	11	Chris Dingman	34	0	1	1	-10	22	0	0	0	0	24	0.0
G	1	Sean Burke	35	0	1	1	0	10	0	0	0	0	0	0.0
G	47	John Grahame	57	0	1	1	0	14	0	0	0	0	0	0.0
C	74	Nick Tarnasky	12	0	1	1	-3	4	0	0	0	0	9	0.0
R	16	Jim Campbell	1	0	0	0	0	2	0	0	0	0	0	0.0
D	38	Doug O'Brien	5	0	0	0	0	2	0	0	0	0	2	0.0

GOALTENDERS

#	GOALTENDER	GP	MIN	AVG	W	L	OT	EN	SO	GA	SVS	SV%
50	Gerald Coleman	2	43	2.79	0	0	1	0	0	2	17	.882
1	Sean Burke	35	1713	2.80	14	10	4	2	2	80	764	.895
47	John Grahame	57	3152	3.06	29	22	1	8	5	161	1450	.889

TRADED GOALTENDERS

#	GOALTENDER	GP	MIN	AVG	W	L	OT	EN	SO	GA	SVS	SV%
40	Brian Eklund	1	58	3.10	0	1	0	0	0	3	19	.842

2005-2006 GAME-BY-GAME RESULTS

#	OPPONENT	RESULT	RECORD	SCORERS	PP	PK	SF-SA	W-L GOALTENDER	ATTEND.
1	10/5 vs. CAR	W, 5-2	1-0-0	Prospal, Richards (p), Boyle, Lecavalier, Taylor	1-6	3-3	30-26	47-29	22,120+
2	10/7 @ FLA	L, 0-2	1-1-0	-----	0-3	5-5	27-31	1-47	18,512
3	10/8 vs. FLA	W, 2-1	2-1-0	Modin, St. Louis (p)	1-10	9-10	34-29	47-1	20,933+
4	10/10 vs. BOS	L, 2-4	2-2-0	Modin, Boyle	0-6	6-7	28-24	1-47	20,032+
5	10/13 vs. BUF	L, 3-4 **	2-2-1	Richards, Lecavalier, Prospal	0-2	9-9	35-33	30-47	20,184+
6	10/15 @ PIT	W, 3-1	3-2-1	Prospal, Fedotenko (p), Lecavalier	1-7	2-2	30-21	1-29	17,132
7	10/16 @ WSH	L, 2-3 **	3-2-2	Lecavalier (p), Prospal	1-8	5-5	28-14	1-37	10,002
8	10/20 @ WTL	W, 6-0	4-2-2	St. Louis (p), Modin, Fedotenko, Modin (p), Prospal, Lecavalier	2-10	3-3	36-15	47-35	12,913
9	10/21 vs. OTT	L, 1-4	4-3-2	Afanasev	0-7	5-5	24-29	39-47	20,494+
10	10/26 @ NJ	W, 6-3	5-3-2	St. Louis, Modin, Prospal (p), Andreychuk, Andreychuk (p), Lecavalier	2-8	5-5	39-23	47-30	11,484
11	10/28 vs. WSH	W, 4-2	6-3-2	Boyle, St. Louis, Lecavalier (p), Prospal	1-8	5-5	28-14	1-37	20,722+
12	10/29 @ ATL	W, 3-2	7-3-2	Modin, Richards, Modin (p)	1-5	4-5	23-31	47-31	14,737
13	11/1 vs. ATL	L, 4-6	7-4-2	Richards, Richards (s), Lecavalier, Prospal	0-2	0-4	33-29	31-47	19,820+
14	11/3 @ OTT	L, 2-4	7-5-2	Richards (p), Lecavalier	2-7	2-2	33-31	39-47	18,604
15	11/5 @ TOR	L, 3-5	7-6-2	Artyukhin, Boyle (p), Lecavalier (p)	2-7	6-8	36-26	20-47	19,290
16	11/8 @ MTL	L, 2-3	7-7-2	Taylor, Prospal	0-8	5-7	34-19	60-40	21,273
17	11/10 vs. NYR	L, 2-5	7-8-2	St. Louis, Boyle (p)	1-7	6-7	25-20	30-47	21,124+
18	11/11 @ ATL	L, 2-5	7-9-2	Prospal, Fedotenko	0-4	5-8	36-27	33-47	14,017
19	11/14 vs. PHI	W, 5-2	8-9-2	Prospal, Boyle (p), Prospal (p), Cibak, Prospal	2-6	2-4	33-24	47-42	20,020+
20	11/15 @ WSH	L, 3-4 **	8-9-3	Modin, Fedotenko, Modin	0-4	4-5	35-40	1-1	11,515
21	11/17 vs. NYI	W, 3-2	9-9-3	Fedotenko, Richards, St. Louis	0-5	5-5	31-36	47-39	20,119+
22	11/20 @ CAR	W, 5-2	10-9-3	Richards, Lecavalier (p), Fedotenko, St. Louis, Modin (p)	2-4	4-4	29-22	47-30	12,423



#	OPPONENT	RESULT	RECORD	SCORERS	PP	PK	SF-SA	W-L GOALTENDER	ATTEND.
23	11/22 @ PHI	W, 4-2	11-9-3	Cibak, Richards, Boyle, Taylor	0-2	3-4	25-32	1-42	19,567
24	11/23 @ WSH	W, 4-3 **	12-9-3	Boyle, DiMaio, Boyle, Prospal (x)	0-7	3-4	42-20	47-37	12,038
25	11/25 vs. NJ	L, 2-8	12-10-3	Modin, St. Louis	0-2	2-3	26-26	30-1	21,812*
26	11/27 vs. PIT	W, 4-1	13-10-3	Richards, DiMaio (p), Modin (p), Modin (p)	3-9	2-2	36-21	47-41	20,218*
27	11/30 vs. TOR	W, 2-1	14-10-3	St. Louis, Kubina (p)	1-6	5-5	24-21	47-20	19,847*
28	12/2 vs. CHI	W, 3-2 **	15-10-3	St. Louis (p), Lecavalier, Richards (x)	1-6	4-4	27-36	47-31	20,526*
29	12/8 vs. STL	W, 5-4	16-10-3	Modin (p), Fedotenko, Taylor, St. Louis, Fedotenko	1-4	4-5	33-22	47-40	19,812*
30	12/10 vs. NSH	W, 4-3	17-10-3	Andreychuk (p), St. Louis, Sydor, Lecavalier (p)	2-9	5-6	29-16	47-30	19,905*
31	12/14 @ ANA	L, 2-4	17-11-3	Richards (p), Prospal	1-7	5-7	24-33	35-47	12,286
32	12/15 @ PHX	W, 3-1	18-11-3	Modin, Lecavalier (s), Fedotenko (p)	1-7	4-4	28-27	1-31	14,067
33	12/17 vs. DET	L, 3-6	18-12-3	DiMaio (p), Andreychuk (p), Craig	2-8	4-5	31-29	30-47	21,204*
34	12/20 @ CAR	L, 4-6	18-13-3	Modin (p), Prospal, Craig (p), St. Louis	2-6	6-9	24-30	29-1	12,188
35	12/22 @ NYR	L, 2-4	18-14-3	Fedotenko, Richards (p)	1-7	2-5	32-36	30-47	18,200
36	12/23 vs. BUF	L, 1-4	18-15-3	Prospal	0-7	4-5	31-31	30-47	21,120*
37	12/26 vs. CAR	W, 5-4 *	19-15-3	Modin, Andreychuk (s), Andreychuk (p), Taylor, Boyle	1-6	2-4	41-30	47-29	20,662*
38	12/28 vs. MTL	L, 3-4	19-16-3	Lecavalier, Craig, Kubina	0-5	4-6	44-24	60-47	21,934*
39	12/30 vs. BOS	L, 1-2	19-17-3	DiMaio	0-5	4-4	32-24	33-1	21,524*
40	1/2 @ NYI	W, 2-1	20-17-3	Lecavalier, St. Louis (s) 0-8	0-8	7-8	43-36	1-30	10,912
41	1/3 @ NYR	W, 1-0 *	21-17-3	Prospal	0-3	6-6	20-36	47-30	18,200
42	1/5 @ BUF	L, 1-3	21-18-3	St. Louis	0-4	5-7	22-31	31-1	18,032
43	1/7 @ BOS	L, 3-6	21-19-3	Modin, Artyukhin, Lecavalier	0-5	1-1	32-34	1-47	17,565
44	1/13 vs. CBJ	W, 4-2	22-19-3	Taylor, Fedotenko, St. Louis, Lecavalier	0-6	2-3	39-24	1-30	20,425*
45	1/16 @ SJL	L, 1-3	22-20-3	Richards	0-2	3-3	22-25	35-1	17,107
46	1/17 @ IAK	W, 4-1	23-20-3	St. Louis (p), Lecavalier (p), Fedotenko, Milley	2-6	5-5	25-23	47-35	17,017
47	1/20 @ DAL	W, 6-3	24-20-3	Richards (s), Sydor, Fedotenko, Kubina (p), Craig, Afanasev	1-5	2-2	22-28	1-35	18,532
48	1/21 @ ATL	W, 2-0	25-20-3	Modin (p), Lecavalier (p)	2-5	4-4	24-20	47-32	18,704
49	1/24 vs. FLA	L, 2-3 *	25-20-4	Richards, Craig	0-6	3-3	50-26	1-1	19,900*
50	1/26 vs. NJ	W, 1-0 *	26-20-4	Fedotenko	0-2	5-5	33-20	47-30	20,224*
51	1/28 @ PHI	W, 6-0	27-20-4	Boyle, Modin (p), Modin (p), Modin, Prospal (p), Craig	3-9	4-4	30-38	1-30	19,789
52	1/29 @ WSH	L, 1-2	27-21-4	Lecavalier	0-7	2-2	35-24	37-47	15,041
53	1/31 vs. TOR	W, 3-2 **	28-21-4	Richards, Craig (p), Lecavalier (x)	1-5	3-4	37-27	1-20	20,634*
54	2/4 vs. WSH	W, 5-0	29-21-4	Fedotenko, Craig, Richards (s), Richards (p), Milley (p)	2-7	5-5	37-29	47-1	21,219*
55	2/6 @ NYI	W, 3-2 *	30-21-4	Modin, St. Louis, Lecavalier	0-5	3-3	24-30	1-39	10,471
56	2/7 @ NJ	L, 4-7	30-22-4	Artyukhin (p), Sydor, Lecavalier (p), Lecavalier (s)	2-5	6-9	35-30	30-1	10,191
57	2/9 vs. CAR	W, 5-3	31-22-4	Artyukhin, Modin (s), Prospal (p), Modin, Fedotenko	1-3	4-5	24-36	47-29	20,824*
58	2/11 @ BOS	W, 6-5	32-22-4	Fedotenko, Prospal (p), Afanasev, Afanasev, Craig, Prospal (p)	2-9	3-3	36-26	47-30	16,507
59	2/28 vs. FLA	L, 2-8	32-23-4	Lecavalier (p), Craig (p)	2-8	5-8	34-22	1-47	19,805*
60	3/4 vs. MTL	L, 2-6	32-24-4	Fedotenko, Lecavalier (p)	1-8	3-4	29-22	39-47	20,212*
61	3/6 vs. OTT	L, 0-4	32-25-4	-----	0-3	2-2	31-34	1-1	19,855*
62	3/7 @ PIT	W, 5-4 **	33-25-4	Boyle, Afanasev, Modin, Boyle (p), Richards (x)	1-6	5-7	34-27	47-29	15,048
63	3/9 @ BUF	L, 5-8	33-26-4	Richards (p), Fedotenko (p), Lecavalier, Prospal (p), St. Louis	3-7	3-4	40-23	30-1	17,934
64	3/11 @ TOR	L, 1-5	33-27-4	Fedotenko	0-7	5-7	30-30	32-1	19,431
65	3/13 @ MTL	W, 2-1	34-27-4	Lecavalier, St. Louis (s)	1-3	6-7	24-32	1-39	21,273
66	3/14 @ OTT	L, 3-4	34-28-4	Lecavalier, Lecavalier (p), Afanasev	0-8	2-4	26-31	1-47	19,810
67	3/17 vs. PHI	W, 6-3	35-28-4	Craig (p), Prospal (p), Craig, Modin (p), Lecavalier, Richards (s)	3-8	6-7	25-31	47-42	20,834*
68	3/19 vs. NYI	W, 5-2	36-28-4	Kubina (p), Lecavalier, Fedotenko, St. Louis, Modin (p)	2-7	1-1	37-32	47-39	19,870*
69	3/20 @ FLA	L, 5-6 *	36-29-5	Fedotenko, St. Louis (p), St. Louis, Craig, Richards	1-5	2-3	34-38	1-50	13,071
70	3/23 vs. WSH	W, 4-3 *	37-28-5	Boyle (p), Fedotenko, Craig (p), Kubina (p)	3-5	6-7	37-30	47-37	19,917*
71	3/25 vs. NYR	W, 4-3 **	38-28-5	St. Louis, Modin, Sarich, Richards (x)	0-5	1-3	34-23	47-30	21,319*
72	3/27 @ CAR	L, 1-2	38-29-5	St. Louis (p)	1-6	4-5	24-29	29-47	15,149
73	3/30 vs. ATL	W, 4-3	39-29-5	Afanasev, Afanasev (p), Taylor, Ranger	1-5	1-1	33-22	47-32	20,154*
74	4/1 @ FLA	L, 2-4	39-30-5	St. Louis (p), Sydor (p)	2-7	2-3	44-35	1-47	18,109
75	4/3 vs. ATL	W, 4-1	40-30-5	Modin, Lecavalier, Lecavalier (p), Fedotenko	1-5	5-5	30-30	1-1	19,802*
76	4/6 vs. FLA	W, 3-2 **	41-30-5	Craig (p), St. Louis (p), Richards (x)	2-5	3-4	29-31	1-1	19,901*
77	4/8 vs. PIT	W, 1-0	42-30-5	Lecavalier	0-6	3-3	25-25	1-29	20,844*
78	4/9 @ FLA	L, 3-6	42-31-5	Prospal (p), Boyle (p), St. Louis	2-5	2-3	32-48	29-47	13,046
79	4/11 vs. ATL	L, 2-6	42-32-5	Afanasev, St. Louis (p)	1-5	3-4	34-24	1-1	19,829*
80	4/14 @ CAR	L, 4-5 **	42-32-6	Prospal (p), Fedotenko, St. Louis (s), Richards	1-6	4-7	35-21	29-1	18,730
81	4/15 vs. CAR	W, 3-2 *	43-32-6	Richards (p), Modin, St. Louis	1-5	7-7	32-27	47-29	21,033*
82	4/18 vs. WSH	L, 1-4	43-33-6	Fedotenko (p)	1-8	3-4	43-28	1-47	20,154*

* Overtime Shootout + Sellout (p) (s) Short-handed Goal (x) Shootout Game-Winner (y) Overtime Game-Winner (EV-PS) Successful Penalty Shot

2003-2004 STATS

2003-2004 INDIVIDUAL SCORING
(46-22-8-6, 106 pts., 1st Southeast Division, Won Stanley Cup)

PLAYERS

POS	#	PLAYER	GP	G	A	PTS	+/-	PIM	PP	SH	GW	GT	OT	S	%
RW	26	Martin St. Louis	82	38	56	94	35	24	8	8	7	0	1	212	17.9
LW	61	Cory Stillman	81	25	55	80	18	36	11	1	6	0	0	178	14
C	19	Brad Richards	82	26	53	79	14	12	5	1	6	0	0	244	10.7
C	4	Vincent Lecavalier	81	32	34	66	23	52	5	2	6	0	0	242	13.2
LW	33	Fredrik Modin	82	29	28	57	31	32	5	1	2	1	0	208	14.1
LW	25	Dave Andreychuk	82	21	18	39	-9	42	10	0	5	1	1	165	12.7
LW	17	Ruslan Fedotenko	77	17	22	39	14	30	0	0	3	0	0	116	14.7
D	22	Dan Boyle	78	9	30	39	23	60	3	0	2	0	0	137	6.6
D	13	Pavel Kubina	81	17	18	35	9	85	8	1	4	0	1	153	11.1
C	27	Tim Taylor	82	7	15	22	-5	25	0	0	1	0	0	95	7.4
D	55	Darryl Sydor (TOT) (TB)	80	3	19	22	-16	32	1	0	0	0	0	122	2.5
		(CBJ)	31	1	6	7	3	6	0	0	0	0	0	42	2.4
			49	2	13	15	-19	26	1	0	0	0	0	80	2.5
D	37	Brad Lukowich	79	5	14	19	29	24	0	0	1	0	0	86	5.8
D	21	Cory Sarich	82	3	16	19	5	89	0	1	1	0	0	93	3.2
LW	29	Dmitry Afanasev	71	6	10	16	-4	12	0	0	1	0	0	98	6.1
RW	7	Ben Clymer	66	2	8	10	5	50	0	0	0	0	0	96	2.1
C	8	Martin Cibak	63	2	7	9	-1	30	0	0	0	0	0	44	4.5
D	5	Jassen Cullimore	79	2	5	7	8	58	0	0	1	0	1	78	2.6
LW	11	Chris Dingman	74	1	5	6	-9	140	0	0	0	0	0	65	1.5
RW	24	Shane Willis	12	0	6	6	1	2	0	0	0	0	0	27	0
D	44	Nolan Pratt	58	1	3	4	11	42	0	0	0	0	0	35	2.9
RW	36	Andre Roy	33	1	1	2	-5	78	0	0	0	1	0	24	4.2
D	38	Darren Rumble	5	0	0	0	-2	2	0	0	0	0	0	5	0
C	9	Eric Perrin	4	0	0	0	-1	0	0	0	0	0	0	3	0

TRADED PLAYERS

POS	#	PLAYER	GP	G	A	PTS	+/-	PIM	PP	SH	GW	GT	OT	S	%
C	16	Alexander Svitov	11	0	3	3	0	4	0	0	0	0	0	16	0

GOALTENDERS

#	GOALTENDER	GP	MIN	AVG	W	L	OT	EN	SO	GA	SVS	SV%
35	Nikolai Khabibulin	55	3273:46	2.33	28	19	7	4	3	127	1287	.910
47	John Grahame	29	1688:13	2.06	18	9	1	3	1	58	606	.913

2003-2004 GAME-BY-GAME RESULTS

#	OPPONENT	RESULT	RECORD	SCORERS	PP	PK	SF-SA	W-L GOALTENDER	ATTEND.
1	10/10 vs. BOS	W, 5-1	1-0-0-0	Stillman (p), Afanasev, Stillman (p), Richards (p), Taylor	3-7	3-3	25-30	35-29	20,454+
2	10/16 vs. PHX	W, 5-1	2-0-0-0	Lukowich, St. Louis (p), Cullimore, Kubina, Modin	1-8	3-4	31-21	35-33	12,784
3	10/18 @ NJ	W, 3-2	3-0-0-0	Cibak, Lecavalier (p), St. Louis	1-4	2-3	23-31	35-30	15,590
4	10/21 vs. ATL	W, 3-2*	4-0-0-0	Stillman (p), Stillman (p), Kubina (s, gw)	2-6	7-7	23-37	35-31	14,822
5	10/23 @ CBJ	W, 1-0	5-0-0-0	Lecavalier	0-2	4-4	28-20	47-30	16,542
6	10/25 vs. MIN	W, 3-2	6-0-0-0	Richards, Lecavalier (p), Stillman (s, gw)	1-6	5-7	29-21	35-35	16,223
7	10/30 vs. SJ	T, 2-2*	6-0-1-0	Kubina (p), Andreychuk (p)	2-8	7-7	35-27	20-35	17,609
8	11/1 vs. CAR	W, 4-3	7-0-1-0	St. Louis, Lecavalier, Lecavalier, Stillman	0-3	4-4	28-36	35-80	16,616
9	11/4 vs. WSH	L, 1-5	7-1-1-0	St. Louis	0-6	3-5	42-23	37-35	14,312
10	11/6 vs. LA	L, 0-1*	7-1-1-1	-----	0-2	0-0	30-20	32-47	14,287
11	11/8 vs. PIT	W, 9-0	8-1-1-1	Lukowich, Modin, Lecavalier(s), Stillman, Lecavalier, Kubina (p), Lecavalier, Fedotenko, Fedotenko	1-8	4-4	42-15	35-31	18,262
12	11/9 @ CAR	T, 1-1*	8-1-2-1	Stillman (p)	1-1	2-2	26-39	1-47	9,821
13	11/11 @ FLA	L, 0-4	8-2-2-1	-----	0-5	2-3	26-29	1-35	13,214
14	11/14 @ WSH	W, 5-2	9-2-2-1	Lecavalier, Modin, Modin, Stillman (p), St. Louis (s)	1-4	5-5	21-22	47-37	14,536
15	11/20 vs. NYI	W, 3-2	10-2-2-1	Modin, Richards, Stillman	0-5	4-4	32-28	35-39	14,898
16	11/22 vs. BUF	W, 2-1	11-2-2-1	Kubina, Kubina (p, gw)	1-3	2-2	23-26	47-35	20,112+
17	11/23 @ CAR	T, 0-0*	11-2-3-1	-----	0-4	6-6	21-37	80-35	10,391
18	11/25 vs. NYR	L, 0-2	11-3-3-1	-----	0-6	2-3	36-26	30-35	16,034
19	11/28 vs. STL	T, 2-2*	11-3-4-1	Modin, Boyle (p)	1-6	2-3	27-24	1-35	18,787
20	11/29 @ ATL	L, 1-2	11-4-4-1	Boyle	0-6	3-4	28-20	31-47	16,487
21	12/2 @ MTL	L, 2-3	11-5-4-1	Taylor, Lecavalier	0-3	2-3	26-25	60-35	19,858
22	12/4 vs. OTT	L, 1-4	11-6-4-1	Andreychuk (p)	1-7	4-5	30-26	31-47	15,221



BE THE THUNDER™

#	OPPONENT	RESULT	RECORD	SCORERS	PP	PK	SF-SA	W-L GOALTENDER	ATTEND.
23	12/6 @ BUF	W, 3-1	12-6-4-1	Afananasev, Andreychuk, Modin	0-4	5-5	29-38	35-43	15,883
24	12/7 @ NYR	W, 3-2	13-6-4-1	Andreychuk, St. Louis (p), Sarich	1-3	2-2	24-31	47-30	18,200
25	12/9 @ NYI	L, 2-5	13-7-4-1	Kubina (p), Fedotenko	1-3	5-5	31-35	30-35	10,860
26	12/11 @ OTT	L, 2-3	13-8-4-1	Andreychuk, Fedotenko	0-3	2-2	24-40	40-35	17,256
27	12/13 vs. MTL	L, 2-5	13-9-4-1	Afananasev, Andreychuk	0-5	2-3	37-22	60-47	17,228
28	12/16 @ TOR	L, 0-3	13-10-4-1	-----	0-6	4-5	21-21	20-35	19,331
29	12/18 @ PHI	W, 5-4*	14-10-4-1	Lecavalier, Richards(p), Stillman(p), St. Louis, St. Louis	2-6	2-3	24-41	35-33	19,332
30	12/20 vs. DAL	L, 1-2	14-11-4-1	St. Louis (s)	0-7	2-3	27-22	35-35	16,233
31	12/23 @ BOS	T, 1-1*	14-11-5-1	Roy	0-1	1-1	32-22	1-35	13,266
32	12/26 @ ATL	L, 1-3	14-12-5-1	Lukowich	0-4	4-4	35-24	31-35	18,545
33	12/27 vs. BOS	W, 4-2	15-12-5-1	Lecavalier (s), St. Louis (s), St. Louis (s), Richards	4-4	6-6	22-19	47-1	19,942*
34	12/29 vs. ANA	L, 0-2	15-13-5-1	-----	0-7	3-3	31-25	35-35	17,662
35	12/31 vs. FLA	T, 2-2*	15-13-6-1	Richards(p), Stillman(p)	2-2	0-1	42-32	1-35	15,234
36	1/2 vs. CBJ	L, 0-2	15-14-6-1	-----	0-1	1-1	37-15	30-47	13,609
37	1/3 vs. PHI	W, 6-1	16-14-6-1	Modin, Modin(p), Modin, Lecavalier, Clymer, Fedotenko	1-3	1-1	27-19	35-42	19,242
38	1/6 @ OTT	L, 2-5	16-15-6-1	St. Louis, Pratt	0-3	2-5	29-27	31-35	16,890
39	1/8 @ MTL	W, 4-1	17-15-6-1	Modin (s), St. Louis, Fedotenko, St. Louis	0-4	0-1	27-15	47-60	20,706
40	1/9 @ NJ	W, 4-1	18-15-6-1	St. Louis (s), Stillman, Andreychuk, Modin	0-2	4-4	37-19	47-30	19,040
41	1/11 @ NYR	W, 2-1*	19-15-6-1	Boyle, Cullimore	0-7	5-5	39-23	47-30	18,200
42	1/13 @ PIT	W, 3-1	20-15-6-1	Stillman (p), Richards, Andreychuk	1-4	1-2	31-13	47-30	10,039
43	1/15 vs. CAR	W, 5-4	21-15-6-1	Richards, St. Louis, St. Louis, St. Louis (p), Andreychuk (p)	2-5	3-5	26-24	35-1	19,909*
44	1/17 @ FLA	L, 1-2	21-16-6-1	St. Louis	0-3	0-0	51-15	1-47	19,250
45	1/19 vs. COL	L, 4-5*	21-16-6-2	Modin, Afanasev, Taylor, Fedotenko	0-3	1-1	35-24	1-35	19,212
46	1/21 @ VAN	L, 4-5*	21-16-6-3	Modin, Boyle (p), Fedotenko, Andreychuk	1-7	4-4	35-28	39-35	18,830
47	1/22 @ EDM	W, 3-2	22-16-6-3	Kubina, Lecavalier, Richards	0-2	3-3	22-28	47-35	16,839
48	1/24 @ CGY	W, 6-2	23-16-6-3	St. Louis (p), St. Louis, Richards, Taylor, St. Louis, Fedotenko	1-3	2-3	29-20	47-1	17,109
49	1/27 @ PIT	W, 6-2	24-16-6-3	Kubina (p), Kubina (p), Stillman (p), Modin, St. Louis (s), Stillman	3-6	1-2	39-22	47-29	9,391
50	1/29 vs. PIT	W, 4-1	25-16-6-3	Richards, Kubina (p), Lecavalier, St. Louis, Lukowich	1-3	4-4	32-14	35-30	15,847
51	1/31 vs. ATL	W, 5-2	26-16-6-3	Modin (p), Modin, Andreychuk, Richards, Fedotenko	1-3	3-3	38-23	47-31	20,762*
52	2/2 @ PHI	W, 2-1	27-16-6-3	Kubina (p), Fedotenko	1-2	3-3	18-19	35-35	19,048
53	2/3 @ WSH	L, 1-2	27-17-6-3	Lecavalier	0-3	1-1	39-14	39-35	13,085
54	2/5 @ NSH	W, 5-2	28-17-6-3	Richards (p), Boyle (p), Kubina, Clymer, Taylor	2-4	6-6	29-26	35-29	9,879
55	2/10 vs. TOR	T, 4-4*	28-17-7-3	St. Louis (p), Lecavalier (p), Lecavalier (p), Richards	3-4	3-5	29-29	35-37	17,222
56	2/12 vs. MTL	W, 5-3	29-17-7-3	St. Louis (p), St. Louis, Richards, Lecavalier, Richards	1-6	3-4	41-25	47-60	15,644
57	2/14 vs. FLA	W, 3-2	30-17-7-3	Lecavalier, Sarich, St. Louis (s)	0-2	4-4	36-31	47-1	18,888
58	2/17 vs. PHI	W, 5-2	31-17-7-3	Modin, St. Louis, Richards, Boyle, Stillman	0-4	2-3	36-20	35-41	17,545
59	2/19 @ BUF	L, 3-4*	31-17-7-4	Fedotenko, Stillman, Kubina	0-4	4-4	23-29	30-35	17,973
60	2/20 @ STL	L, 3-4*	31-17-7-5	Andreychuk (p), Andreychuk (p), Stillman	2-4	4-4	33-26	43-47	18,124
61	2/23 @ WSH	W, 6-3	32-17-7-5	Sydr, Lecavalier (p), Modin (p), Andreychuk (p), Fedotenko, St. Louis	3-5	0-1	35-21	35-37	16,051
62	2/25 @ ATL	W, 4-2	33-17-7-5	Lecavalier, Richards, Lecavalier, Stillman	0-5	1-2	34-25	35-31	14,667
63	2/26 vs. TOR	W, 4-3	34-17-7-5	Kubina, Richards (s), Richards (p), Lecavalier	1-5	4-6	26-22	35-32	19,909*
64	2/28 vs. WSH	W, 4-2	35-17-7-5	Modin, Modin, Stillman, St. Louis (p)	1-4	3-3	23-23	35-35	20,124*
65	3/1 @ COL	W, 3-0	36-17-7-5	Richards, Lecavalier, St. Louis	0-3	1-1	29-16	35-1	18,007
66	3/3 @ CHI	W, 5-3	37-17-7-5	Lecavalier, Modin, Sarich (p), Fedotenko, Richards	0-2	3-4	29-30	35-30	10,702
67	3/5 vs. NJ	W, 3-2*	38-17-7-5	Afanasev, Lecavalier, Andreychuk	0-1	2-2	22-32	35-30	20,239*
68	3/6 @ FLA	W, 5-3	39-17-7-5	Afanasev, Andreychuk (p), Stillman, Boyle, Dingman	1-5	3-5	30-32	35-1	17,509
69	3/8 @ DET	T, 1-1*	39-17-8-5	Modin	0-5	2-2	38-29	34-35	20,066
70	3/10 @ CAR	W, 4-2	40-17-8-5	Andreychuk (p), Fedotenko, Boyle, Taylor	1-2	4-4	16-33	47-1	13,531
71	3/12 vs. NYR	W, 5-2	41-17-8-5	Stillman (p), St. Louis, Lecavalier, St. Louis (p), Lecavalier	2-4	2-3	37-28	35-30	20,026*
72	3/13 vs. CAR	L, 1-5	41-18-8-5	Fedotenko	0-3	6-7	21-26	80-47	20,237*
73	3/16 vs. NYI	L, 1-3	41-19-8-5	Modin	0-3	1-1	20-23	39-35	19,914*
74	3/18 vs. BUF	W, 3-1	42-19-8-5	Stillman, Taylor, St. Louis	0-5	4-4	26-26	35-35	19,946*
75	3/20 @ BOS	L, 4-5	42-20-8-5	Kubina, Andreychuk, Modin, Modin (p)	1-2	2-3	40-30	1-35	17,565
76	3/21 @ NYI	L, 0-3	42-21-8-5	-----	0-6	3-3	39-25	39-47	14,447
77	3/23 @ TOR	W, 7-2	43-21-8-5	Modin (p), Lukowich, Fedotenko, Richards, Andreychuk (p), Lecavalier, Cibak	2-5	2-3	40-29	47-20	19,452
78	3/25 vs. NJ	W, 2-1	44-21-8-5	Kubina, Richards	0-2	3-3	17-19	35-30	19,013
79	3/27 vs. WSH	W, 4-1	45-21-8-5	Lecavalier, Lecavalier, Modin, Richards	0-5	1-1	32-22	35-31	18,812
80	3/29 vs. OTT	L, 4-5*	45-21-8-6	Stillman, Boyle, Andreychuk (p), Andreychuk	1-2	2-2	28-36	31-35	19,844*
81	4/1 vs. FLA	W, 4-3	46-21-8-6	Richards, Modin, St. Louis (s), St. Louis	0-5	3-4	25-32	47-31	17,726
82	4/3 vs. ATL	L, 1-2	46-22-8-6	St. Louis	0-3	5-5	30-23	32-35	20,244*

* Overtime + Sellout (s) Shorthanded Goal (y) Overtime Game-Winner
 ** Shootout (p) Power Play Goal (x) Shootout Game-Winner (EV-PS) Successful Penalty Shot

2002-2003 STATS

2002-2003 INDIVIDUAL SCORING
(36-25-16-5, 93 pts., 1st Southeast Division, Conf. Semi-Finals)

PLAYERS

PLAYER	GP	G	A	PTS	+/-	PIM	PP	SH	GW	GT	S	%
Vaclav Prospal	80	22	57	79	9	53	90	0	4	0	134	16.42
Vincent Lecavalier	80	33	45	78	0	39	11	2	3	1	275	12
Brad Richards	80	17	57	74	3	24	4	0	2	0	277	6.14
Martin St. Louis	82	33	37	70	10	32	12	3	5	3	201	16.42
Dan Boyle	77	13	40	53	9	44	8	0	1	1	136	9.56
Fredrik Modin	76	17	23	40	7	43	2	1	4	1	179	9.5
Dave Andreychuk	72	20	14	34	-12	34	15	0	3	2	170	11.76
Ruslcn Fedotenko	76	19	13	32	-7	44	6	0	6	0	113	16.81
Pavel Kubina	75	3	19	22	-7	78	0	0	0	0	139	2.16
Ben Clymer	65	6	12	18	-2	57	1	0	1	0	103	5.83
Andre Roy	62	10	7	17	0	119	0	0	2	0	85	11.76
Brad Lukowich	70	1	14	15	4	46	0	0	0	0	52	1.92
Cory Sarich	82	5	9	14	-3	63	0	0	2	0	79	6.33
Tim Taylor	82	4	8	12	-13	38	0	0	1	0	95	4.21
Alexander Svitov	63	4	4	8	-4	58	1	0	0	0	69	5.8
Janne Laukkanen (TOT)	19	2	6	8	-2	8	0	0	0	0	12	16.67
(TB)	2	1	0	1	1	0	0	0	0	0	2	50.00
(PIT)	17	1	6	7	-3	8	0	0	0	0	10	10.00
Nolan Pratt	67	1	7	8	-6	35	0	0	0	0	38	2.63
Marc Bergevin (TOT)	70	2	5	7	-11	36	0	0	0	0	27	7.41
(TB)	1	0	0	0	-2	0	0	0	0	0	0	0
(PIT)	69	2	5	7	-9	36	0	0	0	0	27	7.40
Sheldon Keefe	37	2	5	7	-1	24	0	0	0	0	51	3.92
Nikita Alexeev	37	4	2	6	-6	8	1	0	1	1	52	7.69
Stan Neckar	70	1	4	5	-6	43	0	0	1	0	38	2.63
Jassen Cullimore	28	1	3	4	3	31	0	0	0	0	23	4.35
Chris Dingman	51	2	1	3	-11	91	0	0	0	0	41	4.88
Jimmie Olvestad	37	0	3	3	-2	16	0	0	0	0	30	0
Nikolai Khabibulin	65	0	3	3	0	8	0	0	0	0	0	0
John Grahame (TOT)	40	0	2	2	0	11	0	0	0	0	0	0
(TB)	17	0	2	2	0	11	0	0	0	0	0	0
(BOS)	23	0	0	0	0	0	0	0	0	0	0	0
Evgeny Konstantinov	1	0	0	0	0	2	0	0	0	0	0	0
Kevin Hodson	7	0	0	0	0	2	0	0	0	0	0	0
Darren Rumble	19	0	0	0	-2	6	0	0	0	0	10	0

TRADED PLAYERS

PLAYER	GP	G	A	PTS	+/-	PIM	PP	SH	GW	GT	S	%
Brian Holzinger (TB)	5	0	1	1	1	2	0	0	0	0	3	0
Kevin Hodson (TB)	7	0	0	0	0	2	0	0	0	0	0	0

GOALTENDERS

GOALTENDER	GP	MIN	AVG	W	L	T	EN	SO	GA	SVS	SV%
Nikolai Khabibulin	65	3787	2.47	30	22	11	5	4	156	1604	.911
John Grahame	17	914	2.23	6	5	4	1	2	34	390	.920
Evgeny Konstantinov	1	20	3.00	0	0	0	0	0	1	5	.833

TRADED GOALTENDERS

GOALTENDER	GP	MIN	AVG	W	L	T	EN	SO	GA	SVS	SV%
Kevin Hodson (TB)	7	283	2.54	0	3	1	1	0	12	101	.881

2002-03 GAME-BY-GAME RESULTS

#	OPPONENT	RESULT	RECORD	SCORERS	PP	PK	SF-SA	W-L GOALTENDER	ATTEND.
1	10/10 @ FLA	W, 4-3*	1-0-0-0	Richards (p), Lukowich, Lecavalier, Prospal (gw)	1-6	5-7	32-25	35-1	18,013
2	10/12 vs. CAR	W, 5-1	2-0-0-0	St. Louis (p), Fedotenko (gw), Andreychuk (p), Cullimore, Fedotenko (p)	3-11	9-10	24-22	35-1	19,814*
3	10/18 vs. ATL	W, 8-5	3-0-0-0	Boyle, Lecavalier, Lecavalier, Prospal (p), Taylor, Fedotenko (gw), St. Louis (s), Taylor	1-7	4-6	31-26	35-33	14,974
4	10/19 @ PIT	T, 3-3*	3-0-1-0	Clymer, St. Louis, Boyle (p-gt)	1-9	5-6	41-29	35-1	16,106
5	10/21 @ NYR	W, 4-2	4-0-1-0	Clymer (p), St. Louis (p), Prospal (p-gw), St. Louis	3-8	2-3	29-20	35-31	17,258
6	10/23 @ CBJ	T, 2-2*	4-0-2-0	St. Louis, Andreychuk (p-gt)	1-6	7-8	27-26	35-30	17,306
7	10/25 vs. WSH	W, 3-2	5-0-2-0	Dingman, Andreychuk (p), Modin (gw)	1-9	5-5	37-27	35-37	17,442
8	10/26 @ NJ	L, 1-5	5-1-2-0	Dingman	0-4	1-2	21-30	30-30	13,080
9	10/28 @ FLA	W, 6-1	6-1-2-0	Andreychuk, Prospal (gw), Fedotenko (p), Clymer, Lecavalier, Modin	1-7	4-5	38-23	35-1	13,244
10	10/30 vs. NYR	W, 3-0	7-1-2-0	Taylor (gw), Modin, Lecavalier	0-6	6-6	22-24	35-35	17,512
11	11/1 @ WSH	L, 2-3	7-2-2-0	St. Louis, Lecavalier	0-5	7-8	18-28	35-35	15,791
12	11/2 @ PIT	L, 3-5	7-3-2-0	Prospal, St. Louis, St. Louis	0-4	2-5	29-25	1-35	17,108
13	11/5 @ TOR	L, 3-4	7-4-2-0	Keefe, Roy, Richards	0-3	2-2	37-32	20-35	18,981
14	11/8 vs. PIT	W, 4-1	8-4-2-0	Lecavalier (p), Lecavalier (gw), Modin, Lecavalier	1-7	5-5	22-16	35-1	18,741
15	11/9 vs. CHI	L, 2-3*	8-4-2-1	St. Louis (p), Prospal (p)	2-13	3-3	39-18	41-35	18,802
16	11/11 vs. PHX	W, 4-2	9-4-2-1	Modin (p), Roy, Neckar (gw), Andreychuk (p)	2-7	4-5	26-36	35-33	14,433
17	11/15 vs. SJ	W, 4-2	10-4-2-1	Andreychuk (p), Svitov, Fedotenko (gw), St. Louis	1-7	6-7	27-29	35-20	15,744



BE THE THUNDER™

#	OPPONENT	RESULT	RECORD	SCORERS	PP	PK	SF-SA	W-L GLTOR GOALTENDER	ATTEND.
18	11/17 @ CAR	W, 2-1*	11-4-2-1	Kubina, Sarich (gw)	0-6	5-6	31-36	35-80	13,970
19	11/19 vs. PHI	L, 2-3	11-5-2-1	Lecavalier (p), Keefe	1-7	2-2	19-32	32-35	17,154
20	11/21 vs. NYI	L, 2-7	11-6-2-1	Clymer, Roy	0-5	6-7	34-38	30-35	15,022
21	11/23 @ NY	W, 3-1	12-6-2-1	Roy, Andreychuk (p-gw), Andreychuk	1-1	1-1	23-33	35-35	14,636
22	11/27 @ BUF	T, 1-1*	12-6-3-1	Modin (gt)	0-7	2-2	24-23	30-43	11,420
23	11/29 vs. VAN	L, 3-5	12-7-3-1	Richards (p), St. Louis (p), St. Louis	2-4	1-3	35-33	1-35	16,875
24	12/1 @ NYR	L, 3-4	12-8-3-1	Fedotenko (p), Roy, St. Louis (p)	2-4	1-2	26-29	31-35	18,200
25	12/3 @ TOR	L, 3-4*	12-9-3-1	St. Louis, Modin, Lecavalier	0-3	3-3	28-48	20-35	19,206
26	12/5 vs. EDM	W, 3-2	13-8-3-2	Lecavalier (p), Kubina, Fedotenko (gw)	1-2	4-5	21-27	35-35	13,454
27	12/7 @ BOS	L, 2-3*	13-8-3-3	Richards, Boyle (p)	1-4	3-3	22-34	47-35	14,303
28	12/8 @ CHI	L, 1-3	13-9-3-3	St. Louis (p)	1-5	4-4	21-38	41-35	11,847
29	12/10 @ MIN	L, 3-5	13-10-3-3	Boyle, Boyle (p), Svitov (p)	2-5	2-3	35-24	35-35	18,064
30	12/12 @ MTL	W, 3-2	14-10-3-3	Boyle (p), Richards, St. Louis (gw)	1-5	6-6	34-20	35-31	19,588
31	12/14 vs. NYI	W, 4-3	15-10-3-3	Sarich, Lecavalier, Lecavalier (s), Prospal (gw)	0-4	3-4	24-27	35-30	15,912
32	12/18 @ CAR	T, 1-1*	15-10-4-3	Richards	0-2	5-6	22-28	35-1	15,236
33	12/19 vs. TOR	L, 1-2	15-11-4-3	Richards	0-5	3-3	30-19	20-30	14,987
34	12/21 vs. NSH	T, 2-2*	15-11-5-3	Lecavalier (p), Boyle	1-5	3-3	40-26	35-29	15,248
35	12/23 @ WSH	L, 0-3	15-12-5-3	-----	0-6	4-4	40-25	37-35	13,875
36	12/27 vs. BOS	W, 5-2	16-12-5-3	Andreychuk, Modin (p), St. Louis (gw), Modin, Prospal	1-5	1-2	26-34	35-47	20,819+
37	12/29 vs. NYR	W, 5-3	17-12-5-3	St. Louis (p), Fedotenko (p), Andreychuk (p), Modin (gw), Andreychuk (p)	4-13	5-7	43-31	35-30	17,837
38	12/31 vs. OTT	L, 3-6	17-13-5-3	Lecavalier, Richards, Fedotenko	0-2	2-3	26-30	40-30	14,452
39	1/2 @ CGY	L, 1-4	17-14-5-3	St. Louis (p)	1-5	2-5	26-32	1-35	14,881
40	1/4 @ STL	L, 1-5	17-15-5-3	Roy	0-6	2-3	27-22	35-35	19,829
41	1/7 vs. DET	W, 1-0	18-15-5-3	Richards (gw)	0-1	1-1	32-30	35-31	19,941+
42	1/9 vs. ATL	L, 2-3*	18-15-5-4	Lecavalier (p), Andreychuk (p)	2-4	6-6	32-39	34-35	12,622
43	1/11 vs. NY	T, 3-3*	18-15-6-4	Kubina, Sarich, St. Louis (p-gt)	1-4	2-3	25-32	35-30	15,842
44	1/14 @ OTT	L, 0-7	18-16-6-4	-----	0-2	2-3	17-----	40-35	18,500
45	1/17 vs. PIT	L, 2-3	18-17-6-4	Roy, Lecavalier (p)	1-7	3-3	31-21	31-47	18,202
46	1/18 @ PHI	L, 2-3	18-18-6-4	Prospal, Lecavalier	0-2	5-7	14-24	42-35	19,536
47	1/20 vs. OTT	W, 6-2	19-18-6-4	Prospal, Modin, Alexeev (gw), St. Louis, Richards, Lecavalier	0-3	7-7	30-24	47-40	12,022
48	1/22 vs. ATL	T, 2-2*	19-18-7-4	Fedotenko (p), Andreychuk (p-gt)	2-4	1-2	36-28	35-60	15,343
49	1/24 @ MTL	W, 4-1	20-18-7-4	Lecavalier, Roy (gw), Roy, St. Louis (s)	0-5	3-4	22-26	47-31	18,532
50	1/25 @ NSH	L, 2-3	20-19-7-4	Fedotenko, Prospal (p)	1-4	5-5	24-21	29-35	14,560
51	1/28 @ PHI	W, 3-0	21-19-7-4	Fedotenko (gw), St. Louis, Modin (s)	0-3	3-3	22-34	47-32	19,126
52	1/30 vs. CAR	W, 3-1	22-19-7-4	St. Louis (p), St. Louis (gw), St. Louis	1-7	2-2	31-25	47-80	13,541
53	2/4 vs. WSH	L, 1-5	22-20-7-4	Modin	0-7	3-6	28-23	37-47	13,141
54	2/6 vs. TOR	L, 2-3*	22-20-7-5	Fedotenko, Andreychuk (p)	1-8	2-2	36-24	37-35	16,204
55	2/8 @ FLA	T, 4-4*	22-20-8-5	Pratt, Andreychuk, Richards, Svitov	0-2	3-5	24-26	35-1	14,522
56	2/11 @ NYI	L, 2-6	22-21-8-5	Boyle (p), Modin	1-8	2-4	42-33	30-35	14,039
57	2/14 @ ATL	T, 2-2*	22-21-9-5	Prospal (p), Alexeev (gt)	1-3	4-4	30-35	47-31	17,033
58	2/15 vs. BOS	W, 5-2	23-21-9-5	Alexeev (p), Lecavalier, Boyle (p-gw), Clymer, Boyle	2-7	3-3	34-32	35-31	19,934+
59	2/17 vs. WSH	W, 3-1	24-21-9-5	Boyle (p), Modin (gw), Prospal	1-5	1-1	30-15	35-37	13,954
60	2/19 vs. ATL	W, 2-0	25-21-9-5	St. Louis (gw), Richards	0-1	3-3	36-27	47-33	13,562
61	2/21 @ CAR	T, 2-2*	25-21-10-5	Prospal, Prospal (p)	1-4	2-2	36-25	35-80	16,732
62	2/23 vs. BUF	L, 1-4	25-22-10-5	Richards (p)	1-4	1-2	31-25	43-47	16,654
63	2/25 vs. ANA	W, 2-0	26-22-10-5	Andreychuk (gw), Alexeev	0-4	1-1	26-24	35-29	15,834
64	2/27 vs. FLA	W, 3-1	27-22-10-5	Richards (p), Lecavalier (gw), Prospal	1-2	2-2	33-36	35-1	14,192
65	3/1 @ OTT	W, 2-1	28-22-10-5	St. Louis (p), Lecavalier (gw)	1-2	2-2	26-31	35-40	18,033
66	3/4 @ NYI	W, 3-1	29-22-10-5	Richards, St. Louis (s-gw), Lecavalier	0-2	4-4	27-26	35-30	15,384
67	3/5 @ DET	L, 2-3	29-23-10-5	Boyle (p), Prospal (p)	2-7	4-5	35-22	31-47	20,058
68	3/7 vs. COL	W, 4-3	30-23-10-5	Boyle, Fedotenko (p), Andreychuk (p), Modin (gw)	2-4	3-3	35-25	35-1	20,254+
69	3/9 vs. BUF	T, 1-1*	30-23-11-5	Lecavalier (p)	1-4	1-2	28-27	35-35	19,907+
70	3/12 vs. LA	W, 4-2	31-23-11-5	Sarich, Prospal, Fedotenko (gw), Lecavalier	0-5	2-2	27-28	35-1	17,138
71	3/14 @ BUF	W, 4-2	32-23-11-5	Prospal, Andreychuk (p), Richards (gw), Prospal	1-4	3-3	33-28	47-35	13,876
72	3/15 @ MTL	W, 2-1	33-23-11-5	Svitov, Clymer (gw)	0-2	3-3	24-24	35-60	21,273
73	3/17 vs. MIN	T, 3-3*	33-23-12-5	Taylor, Fedotenko, St. Louis (p)	1-1	2-3	32-20	47-30	18,196
74	3/20 @ LA	T, 2-2*	33-23-13-5	Prospal (p), St. Louis (gt)	1-2	4-4	26-39	47-1	17,569
75	3/22 @ PHX	W, 4-0	34-23-13-5	Andreychuk (p-gw), Lecavalier (p), Lecavalier (s), Lecavalier (p)	3-5	3-3	24-21	35-33	13,347
76	3/24 @ SJ	W, 4-1	35-23-13-5	Andreychuk (p), Roy (gw), Lecavalier (p), Fedotenko	2-3	1-1	42-35	35-20	17,101
77	3/27 vs. NY	T, 2-2*	35-23-14-5	Richards, Lecavalier (p-gt)	1-4	2-3	34-30	35-30	18,116
78	3/29 vs. FLA	T, 1-1*	35-23-15-5	St. Louis (gt)	0-4	6-7	40-30	35-1	19,420
79	3/31 @ BOS	T, 2-2*	35-23-16-5	Fedotenko, Modin	0-2	3-3	17-35	47-31	16,856
80	4/2 vs. MTL	W, 2-1	36-23-16-5	Prospal (p), Sarich (gw)	1-4	0-0	31-27	35-30	15,754
81	4/4 vs. PHI	L, 1-4	36-24-16-5	Fedotenko	0-5	2-3	28-27	32-35	19,553
82	4/6 @ ATL	L, 2-6	36-25-16-5	Laukkanen, Lecavalier	0-0	2-4	21-41	31-47	18,033
83	3/25 vs. NY	W, 2-1	44-21-8-5	Kubina, Richards	0-2	3-3	17-19	35-30	19,013
84	3/27 vs. WSH	W, 4-1	45-21-8-5	Lecavalier, Lecavalier, Modin, Richards	0-5	1-1	32-22	35-31	18,812
85	3/29 vs. OTT	L, 4-5*	45-21-8-6	Stillman, Boyle, Andreychuk (p), Andreychuk	1-2	2-2	28-36	31-35	19,844+
86	4/1 vs. FLA	W, 4-3	46-21-8-6	Richards, Modin, St. Louis (s), St. Louis	0-5	3-4	25-32	47-31	17,726
87	4/3 vs. ATL	L, 1-2	46-22-8-6	St. Louis	0-3	5-5	30-23	32-35	20,244+

* Overtime
 ** Shootout
 + (s) Short-handed Goal
 (x) Shootout Goal-Winner
 (y) Overtime Game-Winner
 (EV-PS) Successful Penalty Shot

2001-2002 STATS

2001-2002 INDIVIDUAL SCORING
(27-40-11-4, 69 pts., 3rd Southeast Division)

PLAYERS

PLAYER	GP	G	A	PTS	+/-	PIM	PP	SH	GW	GT	S	%
Brad Richards	82	20	42	62	-18	13	5	0	0	1	251	7.97
Vaclav Prospal	81	18	37	55	-11	38	7	0	2	0	166	10.84
Dave Andreychuk	82	21	17	38	-12	109	9	1	5	0	161	13.04
Vincent Lecavalier	76	20	17	37	-18	61	5	0	3	1	164	12.20
Martin St. Louis	53	16	19	35	4	20	6	1	2	2	105	15.24
Ben Clymer	81	14	20	34	-10	36	4	0	2	0	151	9.27
Pavel Kubina	82	11	23	34	-22	106	5	2	3	0	189	5.82
Fredrik Modin	54	14	17	31	0	27	2	0	4	1	141	9.93
Dan Boyle (TOT)	66	8	18	26	-16	39	3	0	1	1	99	8.08
(TB)	41	5	15	20	-15	27	2	0	1	1	68	7.4
(FLA)	25	3	3	6	-1	12	1	0	0	0	31	9.7
Shane Willis (TOT)	80	11	13	24	-8	30	2	0	0	1	155	7.10
(TB)	21	4	3	7	0	6	0	0	0	0	29	13.8
(CAR)	59	7	10	17	-8	24	2	0	0	1	126	5.6
Andre Roy (TOT)	65	7	9	16	-2	211	0	0	0	0	66	10.61
(TB)	9	1	1	2	-5	63	0	0	0	0	6	16.7
(OTT)	56	6	8	14	3	148	0	0	0	0	60	10.0
Jimmie Olvestad	74	3	11	14	3	24	0	0	0	0	99	3.03
Sheldon Keefe	39	6	7	13	-11	16	0	0	1	2	52	11.54
Jassen Cullimore	78	4	9	13	-1	58	0	0	1	0	84	4.76
Cory Sarich	72	0	11	11	-4	105	0	0	0	0	55	0.00
Tim Taylor	48	4	4	8	-2	25	0	1	0	0	50	8.00
Nikita Alexeev	44	4	4	8	-9	8	1	0	1	0	47	8.51
Stan Neckar	77	1	7	8	-18	24	0	1	0	0	38	2.63
Martin Cibak	26	1	5	6	-6	8	0	0	0	0	22	4.55
Chris Dingman (TOT)	44	0	5	5	-10	103	0	0	0	0	41	0.00
(TB)	14	0	4	4	-8	26	0	0	0	0	24	0.00
(CAR)	30	0	1	1	-2	77	0	0	0	0	17	0.00
Grant Ledyard	53	1	3	4	-5	12	0	0	0	0	27	3.70
Brian Holzinger	23	1	2	3	-4	4	0	0	0	0	20	5.00
Nolan Pratt	46	0	3	3	-4	51	0	0	0	0	38	0.00
Gordie Dwyer	26	0	2	2	-4	60	0	0	0	0	6	0.00
Josef Boumedienne (TOT)	4	1	0	1	-2	6	0	0	0	0	1	100.0
(TB)	3	0	0	0	-1	4	0	0	0	0	0	0.00
(NJ)	1	1	0	1	-1	2	0	0	0	0	1	100.0
Martin Biron	36	0	0	0	-16	12	0	0	0	0	35	0.00
Sascha Goc (TOT)	11	0	0	0	-2	0	0	0	0	0	4	0.00
(TB)	9	0	0	0	0	0	0	0	0	0	2	0.00
(NJ)	2	0	0	0	-2	0	0	0	0	0	2	0.00
Dmitry Afanasev	5	0	0	0	-1	0	0	0	0	0	1	0.00
Ryan Tobler	4	0	0	0	-2	5	0	0	0	0	1	0.00
Gaetan Royer	3	0	0	0	-1	2	0	0	0	0	0	0.00
Kristian Kudroc	2	0	0	0	0	0	0	0	0	0	0	0.00

TRADED PLAYERS

PLAYER	GP	G	A	PTS	+/-	PIM	PP	SH	GW	GT	S	%
Matthew Barnaby (TB)	29	0	0	0	-7	70	0	0	0	0	13	0.00
Zdeno Cigar (TB)	27	6	6	12	-12	10	0	0	2	0	44	13.6
Glen Metropolit (TB)	2	0	0	0	-2	0	0	0	0	0	1	0.00
Juha Ylonen (TB)	65	3	10	13	-10	8	0	0	0	0	75	4.0
Andrei Yuzizin (TB)	9	0	2	2	-6	6	0	0	0	0	14	0.00

GOALTENDERS

GOALTENDER	GP	MIN	AVG	W	L	T	EN	SO	GA	SVS	SV%
Nikolai Khabibulin	70	3896	2.36	24	32	10	7	7	153	1761	.920
Dieter Kochan	5	237	4.05	0	3	1	0	0	16	113	.876

TRADED GOALTENDERS

GOALTENDER	GP	MIN	AVG	W	L	T	EN	SO	GA	SVS	SV%
Kevin Weekes (TB)	19	830	2.89	3	9	0	3	2	40	430	.915

2001-2002 GAME-BY-GAME RESULTS

#	OPPONENT	RESULT	RECORD	SCORERS	GOALTENDER(S)	PP	PK	SF-SA	ATTEND.
1	10/05 vs. NYI	L, 2-3	00-01-00-00	Olvestad, Richards (p)	Khabibulin	1-7	3-4	25-34	20,174+
2	10/07 vs. FLA	L, 0-5	00-02-00-00	-----	Khabibulin	0-4	2-4	28-37	12,858
3	10/11 @ SJ	L, 3-4	00-03-00-00	Richards, St. Louis (p), Modin	Khabibulin	1-3	4-6	27-38	16,591
4	10/13 @ LA	W, 1-0	01-03-00-00	Prospal (p)	Weekes	0-6	6-6	19-31	17,114
5	10/14 @ ANA	W, 3-2	02-03-00-00	Modin (p), Clymer, Andreychuk (p-gw)	Khabibulin	2-5	3-4	27-35	9,579
6	10/16 @ COL	L, 1-2	02-04-00-00	Prospal	Khabibulin	0-5	3-3	20-25	18,007
7	10/20 vs. NYR	W, 5-2	03-04-00-00	Clymer (p), Modin, Andreychuk (gw), Clymer, St. Louis (p)	Khabibulin	2-7	5-5	36-35	19,056
8	10/23 vs. WSH	T, 1-1*	03-04-01-00	St. Louis (p-gt)	Khabibulin	1-5	2-2	24-21	13,119
9	10/25 vs. LA	W, 3-0	04-04-01-00	Modin (gw), St. Louis, Neckar (s)	Khabibulin	0-6	5-5	18-28	12,957
10	10/27 @ ATL	L, 3-4	04-05-01-00	Clymer (p), Prospal (p), Prospal (p)	Khabibulin(3-11), Weekes (1-14)	2-6	2-2	32-25	14,569
11	10/30 @ TOR	L, 2-3	04-06-01-00	Richards, St. Louis	Khabibulin	0-7	3-3	22-35	19,061
12	11/02 @ BUF	L, 1-4	04-07-01-00	St. Louis (p)	Weekes	1-3	3-5	27-34	16,104



BE THE THUNDER™

#	OPPONENT	RESULT	RECORD	SCORERS	GOALTENDER(S)	PP	PK	SF-SA	ATTEND.
13	11/03 @ PIT	L, 1-2*	04-07-01-01	Lecavalier	Khabibulin	0-4	6-6	30-30	17,148
14	11/06 @ NYI	L, 0-3	04-08-01-01	-----	Khabibulin	0-5	6-7	29-22	10,316
15	11/08 vs. PHI	L, 1-2	04-09-01-01	Kubina	Khabibulin (2-35), Weekes (0-0)	0-2	2-2	23-35	17,217
16	11/10 vs. PIT	W, 3-2*	05-09-01-01	Lecavalier, Ylonen, Prospal (p-gw)	Khabibulin	1-7	4-5	34-31	18,812
17	11/15 vs. TOR	L, 2-3	05-10-01-01	Lecavalier, Taylor	Khabibulin	0-2	1-1	20-22	14,842
18	11/17 vs. CAR	W, 2-0	06-10-01-01	Clymer (gw), Taylor	Khabibulin	0-2	4-4	24-26	19,750*
19	11/20 vs. ANA	W, 3-2	07-10-01-01	Ylonen, Prospal (p), Clymer (p-gw)	Khabibulin	2-6	2-3	21-29	15,012
20	11/21 @ WSH	L, 2-3	07-11-01-01	Cullimore, Holzinger	Weekes (3-48), Khabibulin (0-0)	0-1	2-2	25-48	16,020
21	11/23 vs. NJ	W, 2-0	08-11-01-01	Modin (gw), Prospal	Khabibulin	1-9	3-3	22-29	17,572
22	11/25 @ CAR	W, 4-0	09-11-01-01	Kubina (s-gw), Taylor (s), Modin, Richards	Khabibulin	0-2	9-9	28-41	13,561
23	11/27 @ BOS	L, 3-6	09-12-01-01	Clymer (p), Andreychuk (p), St. Louis	Khabibulin (4-24) Weekes (1-5)	2-2	2-2	25-30	12,117
24	11/29 vs. ATL	W, 5-2	10-12-01-01	Kubina (p), Richards, Cullimore (gw), Andreychuk, Prospal	Khabibulin	1-3	2-3	38-41	11,421
25	12/01 @ PHI	L, 0-2	10-13-01-01	-----	Weekes	0-4	5-5	15-42	19,476
26	12/02 @ NYR	L, 0-1	10-14-01-01	-----	Khabibulin	0-3	4-4	20-27	17,866
27	12/04 @ NJ	T, 1-1*	10-14-02-01	Modin	Khabibulin	0-2	1-2	11-42	12,002
28	12/06 vs. CBJ	W, 1-0	11-14-02-01	Modin (gw)	Khabibulin	0-3	1-1	24-27	12,209
29	12/08 @ OTT	L, 2-5	11-15-02-01	Richards, Lecavalier (p)	Weekes	1-4	4-6	27-44	15,277
30	12/10 @ VAN	T, 1-1*	11-15-03-01	Richards (gt)	Khabibulin	0-2	1-1	35-28	15,370
31	12/12 @ CGY	W, 3-1	12-15-03-01	Richards (p), Andreychuk (gw), Taylor	Khabibulin	1-3	2-2	21-29	13,913
32	12/14 @ EDM	L, 1-2	12-16-03-01	Keefe	Khabibulin	0-3	2-2	23-35	16,272
33	12/17 @ MTL	W, 4-3	13-16-03-01	Lecavalier, St. Louis, Clymer, St. Louis	Khabibulin	0-0	2-2	31-22	19,743
34	12/21 vs. STL	W, 4-3*	14-16-03-01	Lecavalier (p), Modin, Modin, Lecavalier (gw)	Khabibulin	1-2	3-4	18-40	15,223
35	12/26 @ NSH	W, 1-0	15-16-03-01	Modin (gw)	Weekes	0-1	2-2	22-31	13,840
36	12/27 vs. CAR	L, 2-3	15-17-03-01	Ylonen, Modin	Khabibulin	0-4	2-2	32-28	16,413
37	12/29 vs. BOS	L, 4-5*	15-17-03-02	Richards (p), Prospal (p), St. Louis (p), Cullimore	Khabibulin	3-5	1-1	28-39	20,354*
38	12/31 vs. TOR	L, 1-4	15-18-03-02	St. Louis	Weekes	0-2	2-3	17-38	16,721
39	01/02 @ MIN	L, 0-2	15-19-03-02	-----	Khabibulin	0-4	2-2	36-20	18,568
40	01/04 @ CHI	L, 0-2	15-20-03-02	-----	Khabibulin	0-4	3-4	17-29	16,608
41	01/08 @ PHX	W, 3-0	16-20-03-02	Ciger (gw), St. Louis (s), Andreychuk (p)	Khabibulin	1-3	3-3	24-33	10,570
42	01/08 vs. DAL	L, 1-2	16-21-03-02	Andreychuk	Khabibulin	0-4	4-4	35-28	12,874
43	01/12 vs. OTT	L, 1-2	16-22-03-02	Richards	Khabibulin	0-2	0-1	34-25	13,712
44	01/13 @ ATL	T, 2-2*	16-22-04-02	Andreychuk, Modin (p-gt)	Khabibulin	1-2	1-1	39-24	10,839
45	01/15 @ NJ	W, 5-4*	17-22-04-02	Ciger, St. Louis (p), Ciger, Lecavalier (p), Ciger (gw)	Weekes (3-19), Khabibulin (1-21)	2-4	1-2	17-40	11,731
46	01/18 vs. CHI	T, 2-2*	17-22-05-02	St. Louis, St. Louis (gt)	Khabibulin	0-3	0-1	32-36	17,895
47	01/19 vs. MTL	L, 1-5	17-23-05-02	Ciger	Khabibulin (3-7), Weekes (2-21)	0-3	3-3	25-28	15,264
48	01/21 @ NJ	W, 3-2	18-23-05-02	Lecavalier, Clymer, St. Louis (gw)	Khabibulin	0-3	4-4	17-33	13,134
49	01/23 @ PIT	L, 1-5	18-24-05-02	Clymer	Khabibulin (3-11), Weekes (2-16)	0-5	1-4	27-27	15,127
50	01/25 @ BUF	L, 1-4	18-25-05-02	Modin	Khabibulin	0-6	6-6	22-33	18,690
51	01/26 @ NYI	L, 2-6	18-26-05-02	Ledyard, Lecavalier	Weekes	0-4	2-2	25-25	16,294
52	01/28 @ NYR	W, 1-0	19-26-05-02	Lecavalier (gw)	Khabibulin	0-1	1-1	21-42	18,200
53	01/30 vs. CAR	L, 1-3	19-27-05-02	Kubina (p)	Khabibulin	1-3	2-3	19-40	13,234
54	02/04 vs. OTT	T, 4-4*	19-27-06-02	Lecavalier, Prospal, Kubina, Richards	Khabibulin	0-2	3-4	31-33	12,358
55	02/06 @ FLA	W, 3-2	20-27-06-02	Andreychuk (p), Clymer, Alexeev (gw)	Weekes	1-2	2-3	21-39	13,684
56	02/07 vs. FLA	L, 1-3	20-28-06-02	Lecavalier	Khabibulin	0-2	2-2	37-26	14,911
57	02/09 vs. WSH	L, 2-4	20-29-06-02	Prospal, Andreychuk	Khabibulin (3-12), Weekes (0-8)	0-1	0-0	21-22	16,675
58	02/11 @ WSH	L, 1-3	20-30-06-02	Ciger	Weekes (2-19), Khabibulin (1-12)	0-2	3-3	20-31	16,094
59	02/26 vs. DET	L, 3-4*	20-30-06-03	Prospal, Andreychuk (p), Olvestad	Weekes	1-7	3-5	37-36	20,914*
60	03/01 vs. SJ	W, 4-2	21-30-06-03	Richards, Kubina (p), Kubina (gw), Richards	Khabibulin	1-2	1-1	30-27	15,013
61	03/02 vs. FLA	W, 3-2	22-30-06-03	Richards (p), Olvestad, Boyle (p-gw)	Khabibulin	2-3	5-5	31-26	16,684
62	03/06 vs. EDM	L, 2-3	22-31-06-03	Andreychuk (p), Prospal (p)	Khabibulin	2-8	3-3	37-39	13,256
63	03/08 vs. PHI	L, 2-4	22-32-06-03	Boyle (p), Richards	Khabibulin	1-2	1-2	22-28	20,554*
64	03/10 vs. NSH	W, 4-1	23-32-06-03	Alexeev, Keefe (gw), Richards (p), Clymer, Boyle	Khabibulin	1-3	2-2	34-21	12,025
65	03/12 @ ATL	T, 4-4*	23-32-07-03	Cibak, Andreychuk (p), Clymer, Boyle (gt)	Khabibulin	1-6	3-3	42-26	14,618
66	03/14 vs. CGY	W, 3-2	24-32-07-03	Richards, Andreychuk, Kubina (p-gw)	Khabibulin	1-4	3-3	24-32	13,473
67	03/17 vs. BUF	T, 2-2*	24-32-08-03	Andreychuk (p), Keefe (gt)	Khabibulin	1-5	6-6	24-24	15,714
68	03/18 @ PHI	T, 3-3*	24-32-09-03	Cullimore, Alexeev, Keefe (gt)	Kochan	0-1	1-2	25-41	19,405
69	03/20 vs. ATL	W, 4-2	25-32-09-03	Keefe, Andreychuk, Andreychuk (gw), Kubina (s)	Khabibulin	0-9	3-3	37-21	11,673
70	03/22 vs. MTL	T, 3-3*	25-32-10-03	Roy, Richards, Alexeev (p)	Khabibulin	1-6	2-2	40-26	16,912
71	03/24 vs. BOS	L, 3-4*	25-32-10-04	Lecavalier, Prospal, Prospal	Khabibulin	0-7	4-4	30-24	18,009
72	03/26 @ TOR	L, 2-7	25-33-10-04	Willis, Prospal	Khabibulin (4-21), Kochan (3-7)	0-4	2-2	26-28	19,304
73	03/28 @ MTL	L, 1-2	25-34-10-04	Prospal (p)	Khabibulin	1-3	1-1	33-24	20,235
74	03/30 @ OTT	L, 1-3	25-35-10-04	Keefe	Kochan	0-4	4-5	17-36	17,859
75	04/01 vs. NYR	L, 4-6	25-36-10-04	Kubina, Lecavalier, Andreychuk (s), Prospal	Khabibulin	0-3	2-2	30-21	15,211
76	04/03 @ WSH	L, 1-4	25-37-10-04	Richards	Kochan (3-19), Khabibulin (0-6)	0-6	3-3	20-26	18,025
77	04/04 vs. PIT	W, 4-2	26-37-10-04	Andreychuk, Lecavalier, Andreychuk (gw), Clymer	Khabibulin	0-2	5-6	32-31	15,454
78	04/07 vs. BUF	L, 3-5	26-38-10-04	Willis, Kubina (p), Lecavalier (p)	Khabibulin	2-4	4-6	28-24	16,274
79	04/09 @ BOS	T, 2-2*	26-38-11-04	Lecavalier, Lecavalier (gt)	Khabibulin	0-4	4-4	24-38	13,946
80	04/10 @ CAR	L, 2-4	26-39-11-04	Richards, Willis	Kochan	0-3	2-4	30-26	18,210
81	04/12 vs. NYI	L, 1-3	26-40-11-04	Boyle	Khabibulin	0-6	5-7	25-20	19,899*
82	04/14 @ FLA	W, 3-2*	27-40-11-04	Andreychuk (p), Willis, Lecavalier (p-gw)	Khabibulin	2-3	5-6	33-30	18,219

* Overtime
 ** Shootout

+ Sellout
 (p) Power Play Goal

(s) Shorthanded Goal
 (x) Shootout Game-Winner

(y) Overtime Game-Winner
 (EV-PS) Successful Penalty Shot

2000-2001 STATS

2000-2001 INDIVIDUAL SCORING
(24-47-6-5, 59 pts., 5th Southeast Division)

PLAYERS

PLAYER	GP	G	A	PTS	+/-	PIM	PP	SH	GW	GT	S	%
Brad Richards*	82	21	41	62	-10	14	7	0	3	0	179	11.7
Fredrik Modin	76	32	24	56	-1	44	8	0	4	0	217	14.7
Vincent Lecavalier	68	23	28	51	-26	66	7	0	3	0	165	13.9
Martin St. Louis	78	18	22	40	-4	12	3	3	4	0	141	12.8
Brian Holzinger	70	11	25	36	-9	64	3	0	2	0	87	12.6
Pavel Kubina	70	11	19	30	-14	103	6	1	1	0	128	8.6
Adrian Kucin (TOT)	73	4	24	28	5	45	2	0	0	0	159	2.5
(TB)	28	1	11	12	-8	25	1	0	0	0	60	1.7
(VAN)	47	3	13	16	13	20	1	0	0	0	99	3.0
Alexander Kharitonov*	66	7	15	22	-9	8	0	0	0	0	103	6.8
Todd Warriner	64	10	11	21	-13	46	3	2	1	1	99	10.1
Ryan Johnson	80	7	14	21	-20	44	1	0	0	0	71	9.9
Nils Ekman	43	9	11	20	-15	40	2	1	1	0	72	12.5
Andrei Zyuzin	64	4	16	20	-8	76	2	1	1	1	92	4.3
Matthew Barnaby (TOT)	76	5	8	13	-10	265	1	0	0	0	67	7.5
(TB)	29	4	4	8	-3	97	1	0	0	0	29	13.8
(PIT)	47	1	4	5	-7	168	0	0	0	0	38	2.6
Cory Sarich	73	1	8	9	-25	106	0	0	1	0	66	1.5
Jassen Cullimore	74	1	6	7	-6	80	0	0	0	0	56	1.8
Ben Clymer	23	5	1	6	-7	21	3	0	0	0	25	20
Stan Orlula	34	2	4	6	-11	18	1	0	0	0	20	10
Stan Neckar (TOT)	69	2	4	6	-3	71	0	0	1	0	26	7.7
(TB)	16	0	2	2	-1	8	0	0	0	0	10	0.0
(PHX)	53	2	2	4	-2	63	0	0	1	0	16	12.5
Kristian Kudroc*	22	2	2	4	0	36	0	0	1	0	12	16.7
Sheldon Keefe*	49	4	0	4	-13	38	0	0	0	0	32	12.5
John Emmons (TOT)	53	2	2	4	-5	42	0	0	0	0	37	5.4
(TB)	12	1	1	2	0	22	0	0	0	0	9	11.1
(OTT)	41	1	1	2	-5	20	0	0	0	0	28	3.6
Petr Svoboda	19	1	3	4	-4	41	0	0	0	0	16	6.2
Dmitry Afanasev*	9	1	1	2	1	4	0	0	0	0	8	12.5
Kaspars Fetashenko*	15	1	1	2	-4	4	0	0	0	0	4	25
Sergey Gusev	16	1	0	1	-3	10	0	0	0	0	13	7.7
Kyle Freadrich*	13	0	1	1	-1	36	0	0	0	0	3	0.0
Gordie Dwyer*	28	0	1	1	-7	96	0	0	0	0	12	0.0
Kevin Weekes	61	0	1	1	0	4	0	0	0	0	0	0.0
Evgeny Konstantinov*	1	0	0	0	0	0	0	0	0	0	0	0.0
Marek Posmyk*	1	0	0	0	-1	0	0	0	0	0	0	0.0
Nikolai Khabibulin	2	0	0	0	0	0	0	0	0	0	0	0.0
Thomas Ziegler*	5	0	0	0	-2	0	0	0	0	0	2	0.0
Matt Elich	8	0	0	0	-5	0	0	0	0	0	7	0.0
Dieter Kochan*	10	0	0	0	0	0	0	0	0	0	0	0.0
Wade Flaherty (TOT)	22	0	0	0	0	2	0	0	0	0	0	0.0
(TB)	2	0	0	0	0	0	0	0	0	0	0	0.0
(NYI)	20	0	0	0	0	2	0	0	0	0	0	0.0

TRADED PLAYERS

PLAYER	GP	G	A	PTS	+/-	PIM	PP	SH	GW	GT	S	%
Mike Johnson (TB)	64	11	27	38	-10	38	3	1	0	1	107	10.3
Paul Mara (TB)	46	6	10	16	-17	40	2	0	1	0	58	10.3
Wayne Primeau (TB)	47	2	13	15	-17	77	0	0	0	0	47	4.3
Maxim Galanov (TB)	25	0	5	5	-5	8	0	0	0	0	10	0.0
Grant Ledyard (TB)	14	2	2	4	-5	12	0	0	0	0	12	16.7
Craig Millar (TB)	16	1	1	2	-8	10	0	0	1	0	10	10.0
Bryan Muir (TB)	10	0	3	3	-7	15	0	0	0	0	14	0.0
Steve Martins (TB)	20	1	1	2	-9	13	0	0	0	0	18	5.6
Dan Cloutier (TB)	24	0	0	0	0	4	0	0	0	0	0	0.0

GOALTENDERS

GOALTENDER	GP	MIN	AVG	W	L	T	EN	SO	GA	SVS	SV%
Evgeny Konstantinov*	1	0	0	0	0	0	0	0	0	0	--
Nikolai Khabibulin	2	123	2.93	1	1	0	0	0	6	69	.913
Kevin Weekes	61	3378	3.14	20	33	3	8	4	177	1742	.898
Wade Flaherty (TOT)	22	1135	3.38	6	12	0	3	1	64	525	.878
(TB)	2	118	4.07	0	2	0	0	0	8	55	.855
(NYI)	20	1017	3.30	6	10	0	3	1	56	470	.881
Dieter Kochan *	10	314	3.44	0	3	0	1	0	18	138	.870

TRADED GOALTENDERS

GOALTENDER	GP	MIN	AVG	W	L	T	EN	SO	GA	SVS	SV%
Dan Cloutier (TB)	24	1005	3.52	3	13	3	3	1	59	541	.891

2000-2001 GAME-BY-GAME RESULTS

#	OPPONENT	RESULT	RECORD	SCORERS	GOALTENDER(S)	PP	PK	SF-SA	ATTEND.
1	10/6 vs. NYI	T, 3-3*	0-0-1-0	Kubina (p), M. Johnson, Svoboda	Cloutier	1-9	8-8	24-36	20,686*
2	10/8 vs. VAN	L, 4-5	0-1-1-0	Martins, Modin (p), Mara, Richards	Cloutier	1-4	7-7	16-41	12,322
3	10/13 @ PIT	L, 2-3	0-2-1-0	Lecavalier (p), Holzinger	Weekes	1-3	6-6	25-26	14,927
4	10/15 vs. ATL	W, 5-2	1-2-1-0	Modin (p), Lecavalier (p), Holzinger (gw), Warriner (p), Kubina (p)	Weekes	4-12	5-5	31-22	12,373
5	10/18 @ MIN	L, 5-6	1-3-1-0	Lecavalier, Richards (p), Warriner (s), Kharitonov, Modin	Weekes (5-34), Cloutier (0-0)	1-7	5-7	24-35	18,064
6	10/21 @ NJ	L, 2-7	1-4-1-0	Modin, Kubina (p)	Cloutier (7-32), Weekes (0-12)	1-6	3-6	15-44	15,097



BE THE THUNDER™

#	OPPONENT	RESULT	RECORD	SCORERS	GOALTENDER(S)	PP	PK	SF-SA	ATTEND.
7	10/22 @ NYR	W, 4-2	2-41-0	Modin, M. Johnson (p), Modin (gw), Modin	Weekes	1-9	7-8	22-34	18,200
8	10/25 @ DET	L, 1-5	2-51-0	Kharitonov	Weekes	0-4	2-4	26-41	19,995
9	10/27 vs. OTT	L, 0-6	2-61-0	-----	Weekes (4-17), Kochan (2-13)	0-6	3-4	24-35	15,813
10	10/31 @ CAR	L, 5-6*	2-61-1	Lecavalier, Lecavalier, Modin (p), Richards,	Weekes (6-32), Holzinger Kochan (0-0)	1-5	4-6	25-32	7,016
11	11/1 @ NYR	L, 1-6	2-71-1	R. Johnson	Weekes (8-28), Kochan (0-8)	0-3	3-5	32-36	18,200
12	11/3 vs. NYI	W, 4-3*	3-71-1	Kubina (p), Drulia, M. Johnson (s), Millar (gw)	Weekes (3-34), Kochan (0-1)	1-6	6-8	33-35	12,294
13	11/5 vs. WSH	W, 5-2	4-71-1	Primeau, M. Johnson, Mara (p-gw), Mara, Keefe	Weekes	1-8	3-4	26-26	14,582
14	11/10 vs. MTL	W, 3-1	5-71-1	Lecavalier, Modin (gw), Drulia (p-r)	Weekes	1-6	7-8	17-27	13,313
15	11/11 vs. CGY	L, 3-4	5-81-1	M. Johnson (p), Lecavalier, Modin (p)	Weekes (4-40), Kochan (0-0)	2-5	3-4	32-40	13,088
16	11/14 @ MTL	W, 1-0	6-81-1	Lecavalier (p-gw)	Weekes	1-7	8-8	23-34	19,052
17	11/17 @ TOR	T, 2-2*	6-8-21	M. Johnson, Warriner (gt)	Weekes	0-4	6-6	21-36	13,145
18	11/20 @ DAL	L, 2-6	6-9-21	Kubina (p), Richards (p)	Weekes (5-20), Cloutier (1-5)	2-8	3-4	20-25	17,001
19	11/22 vs. ATL	W, 8-2	7-9-21	Richards, Keefe, Lecavalier (gw), Richards (p), St. Louis (s), Gusev, Kubina, Modin	Cloutier	1-6	4-4	33-27	12,637
20	11/24 vs. FLA	W, 2-1	8-9-21	M. Johnson, Sarich (gw)	Weekes	0-3	4-4	22-21	19,424
21	11/25 @ FLA	L, 1-2*	8-9-22	St. Louis	Cloutier	0-5	5-5	22-27	15,612
22	11/27 @ NYI	L, 4-7	8-10-2-2	Lecavalier, Modin (p) Richards, St. Louis	Weekes (4-18), Cloutier (3-20)	1-7	5-6	23-38	7,807
23	11/29 @ WSH	L, 1-4	8-11-2-2	Lecavalier (p)	Weekes	1-5	3-5	14-45	11,504
24	12/1 @ ATL	L, 3-5	8-12-2-2	Mara (p), Holzinger, Richards (p)	Weekes	2-6	2-3	30-37	14,599
25	12/2 vs. DET	W, 3-0	9-12-2-2	Cloutier	Cloutier	1-7	6-6	32-26	20,718*
26	12/6 @ PHI	L, 3-6	9-13-2-2	Kubina, Lecavalier, Modin	Cloutier	0-3	1-2	23-40	18,585
27	12/8 vs. COL	L, 0-2	9-14-2-2	-----	Kochan (2-29), Konstantinov (0-0)	0-2	2-4	24-29	19,826*
28	12/11 @ DAL	T, 2-2*	9-14-3-2	Kharitonov, M. Johnson (p-gt)	Kochan (2-33), Cloutier (0-0)	1-4	4-5	26-33	18,007
29	12/14 @ PHX	L, 2-3	9-15-3-2	Modin, M. Johnson	Weekes (3-35), Cloutier (0-0)	0-6	3-4	22-35	11,944
30	12/16 @ LA	W, 4-3	10-15-3-2	Modin, Modin, Richards, St. Louis (gw)	Weekes	0-3	4-5	24-41	15,576
31	12/17 @ ANA	L, 1-3	10-16-3-2	Richards	Cloutier	0-6	1-2	26-27	11,207
32	12/21 vs. PIT	T, 1-1*	10-16-4-2	Ashtashenko	Weekes	0-4	3-3	32-39	14,444
33	12/23 vs. NJ	L, 1-5	10-17-4-2	R. Johnson	Weekes (4-13), Cloutier (1-13)	0-4	3-5	29-26	15,184
34	12/26 vs. CAR	W, 3-2	11-17-4-2	Modin (p), Keefe, Richards (gw)	Weekes	1-6	4-5	22-22	12,128
35	12/28 vs. PHI	W, 4-3	12-17-4-2	St. Louis, St. Louis, Modin, Modin (gw)	Weekes	0-4	6-6	18-35	20,142*
36	12/30 vs. BOS	T, 1-1*	12-17-5-2	Zyuzin (p-gt)	Cloutier	1-6	5-5	23-34	16,823
37	12/31 vs. TOR	L, 2-3	12-18-5-2	Richards (p), R. Johnson	Weekes (3-34), Cloutier (0-1)	1-3	0-1	24-35	16,105
38	1/3 @ CAR	L, 2-3	12-19-5-2	Mara, Lecavalier	Cloutier (3-8), Weekes (0-12)	0-7	5-6	38-20	7,517
39	1/4 @ OTT	L, 3-8	12-20-5-2	Holzinger, Kharitonov, R. Johnson (p)	Weekes (4-21), Cloutier (4-23)	1-6	2-3	25-44	17,026
40	1/7 @ CHI	L, 4-7	12-21-5-2	Holzinger, Holzinger, Primeau, Kharitonov	Weekes (2-18), Cloutier (4-24)	0-3	3-4	20-43	12,424
41	1/10 @ TOR	W, 3-1	13-21-5-2	R. Johnson, Holzinger (gw), Modin (e)	Cloutier	1-4	4-4	24-28	19,129
42	1/12 vs. PHI	L, 0-3	13-22-5-2	-----	Cloutier	0-3	4-5	21-34	19,303
43	1/14 vs. DAL	L, 2-3	13-23-5-2	Richards, Modin	Cloutier	0-2	4-5	24-19	12,774
44	1/16 @ BUF	L, 1-3	13-24-5-2	Keefe	Weekes	0-4	6-6	41-31	16,309
45	1/18 @ MTL	L, 1-3	13-25-5-2	Ekman	Weekes	0-4	2-2	13-30	19,793
46	1/20 @ OTT	L, 0-3	13-26-5-2	-----	Cloutier	0-5	10-10	18-42	18,211
47	1/21 @ CBJ	L, 1-3	13-27-5-2	Zyuzin (s)	Weekes	0-5	4-5	27-30	17,652
48	1/23 vs. WSH	L, 2-5	13-28-5-2	Ekman, St. Louis (s)	Weekes	0-3	2-3	29-33	11,854
49	1/25 vs. OTT	L, 2-5	13-29-5-2	Richards (p), Kharitonov	Weekes	1-3	3-3	15-38	13,389
50	1/27 @ FLA	L, 2-3*	13-29-5-3	Modin, Holzinger	Weekes	0-3	3-3	21-30	14,612
51	1/29 @ CAR	L, 2-5	13-30-5-3	Modin (p), Modin	Cloutier	1-4	2-4	16-35	8,030
52	1/30 vs. FLA	W, 4-3	14-30-5-3	St. Louis, Kubina (p), Warriner (p), Warriner (gw)	Weekes	2-7	6-8	26-26	11,152
53	2/1 vs. BUF	W, 4-2	15-30-5-3	Richards, St. Louis (s), Kudroc (gw), M. Johnson	Weekes	0-3	3-4	19-25	12,810
54	2/6 vs. MIN	L, 2-4	15-31-5-3	Mara, Richards	Weekes	0-5	4-4	33-21	11,122
55	2/8 @ STL	L, 1-4	15-32-5-3	Warriner	Weekes	0-7	2-3	27-36	19,785
56	2/10 @ BOS	L, 2-6	15-33-5-3	Modin, Barnaby (p)	Weekes (4-17), Kochan (2-6)	1-7	5-8	20-23	17,585
57	2/13 vs. PHX	L, 2-5	15-34-5-3	Ledyard, St. Louis	Kochan	0-5	2-4	24-27	10,843
58	2/15 vs. BOS	L, 3-6	15-35-5-3	Lecavalier (p), Modin, Ekman	Kochan	1-8	2-4	29-17	13,621
59	2/17 vs. NYI	L, 4-5	15-36-5-3	Barnaby, Modin, Ekman, Modin	Weekes	1-6	1-1	33-27	20,154*
60	2/18 @ NSH	L, 2-3	15-37-5-3	St. Louis, Ekman	Weekes	0-5	5-6	16-34	15,260
61	2/20 vs. STL	W, 3-2	16-37-5-3	Warriner, Warriner, Kubina (gw)	Weekes	0-9	5-6	20-30	13,442
62	2/24 @ PHI	T, 0-0*	16-37-6-3	-----	Weekes	0-9	5-5	36-27	19,676
63	2/25 @ BUF	L, 4-5	16-38-6-3	R. Johnson, Cullimore, Ekman (s), Warriner (s)	Weekes	0-4	7-10	26-37	18,890
64	3/1 @ BOS	L, 1-3	16-39-6-3	Lecavalier	Weekes	0-4	4-5	19-30	14,711
65	3/3 @ NYI	W, 6-0	17-39-6-3	Zyuzin (gw), Barnaby, Emmons, Zyuzin (p), Lecavalier (p), Ekman (p)	Weekes	3-9	11-11	26-25	12,542
66	3/4 @ NJ	L, 0-6	17-40-6-3	-----	Flaherty	0-5	3-5	15-30	13,378
67	3/6 vs. SJ	W, 2-1*	18-40-6-3	Kharitonov, Richards (gw)	Weekes	0-13	8-8	30-18	11,243
68	3/8 @ CAR	W, 1-0	19-40-6-3	St. Louis (gw)	Weekes	0-4	4-4	15-20	10,856
69	3/10 vs. CBJ	W, 4-1	20-40-6-3	Holzinger (p), St. Louis (p-gw), St. Louis (p), Ledyard	Weekes	3-7	7-7	33-22	17,111
70	3/13 vs. EDM	L, 4-5*	20-40-6-4	Richards (p), Richards, Clymer, Holzinger (p)	Weekes	2-5	4-5	21-30	14,596
71	3/15 vs. TOR	W, 3-2	21-40-6-4	Afanasev, St. Louis, Modin (gw)	Weekes	0-5	6-6	23-28	15,587
72	3/17 vs. PIT	W, 5-1	22-40-6-4	Lecavalier, St. Louis (s-gw), Kubina (s), St. Louis (p), Lecavalier	Weekes	1-4	8-8	20-26	20,835*
73	3/21 @ ATL	W, 4-3	23-40-6-4	Lecavalier (p), R. Johnson, Modin (p), Richards (gw)	Weekes	2-4	3-4	32-34	13,554
74	3/22 vs. ATL	L, 0-2	23-41-6-4	-----	Weekes	0-7	6-6	28-30	12,741
75	3/24 vs. WSH	L, 2-3	23-42-6-4	Clymer (p), Modin	Weekes	1-3	6-7	22-40	16,212
76	3/27 vs. MTL	L, 1-7	23-43-6-4	Modin	Weekes	0-1	1-3	26-35	14,676
77	3/29 vs. NYI	L, 2-6	23-44-6-4	Clymer (p), Ekman	Weekes	1-2	3-4	31-24	11,542
78	3/30 @ FLA	W, 4-2	24-44-6-4	Richards, Barnaby, Ekman (gw), Clymer (e)	Khabibulin	0-3	5-5	27-34	15,937
79	4/1 vs. BUF	L, 2-4	24-45-6-4	Emmons, Kubina	Weekes	0-4	4-6	22-25	15,214
80	4/4 @ PIT	L, 2-4	24-46-6-4	Lecavalier, Kudroc	Weekes	0-4	4-6	25-37	17,148
81	4/5 vs. NYR	L, 3-4*	24-46-6-5	St. Louis, Clymer (p), Lecavalier	Khabibulin	1-4	3-3	28-35	18,454
82	4/8 @ WSH	L, 1-2	24-47-6-5	Aucoin (p)	Flaherty	1-3	5-5	24-25	18,672

* Overtime
** Shootout

+ Sellout
(p) Power Play Goal

(s) Shorthanded Goal
(x) Shootout Game-Winner

(y) Overtime Game-Winner
(EV-PS) Successful Penalty Shot

1999-2000 STATS

1999-2000 INDIVIDUAL SCORING
(19-47-9-7, 54 pts., 4th Southeast Division)

PLAYERS

PLAYER	GP	G	A	PTS	+/-	PIM	PP	SH	GW	GT	S
Vincent Lecavalier	80	25	42	67	43	25-	6	0	3	1	166
Fredrik Modin	80	22	26	48	18	26-	3	0	5	0	167
Mike Johnson (TOT)	80	21	26	47	27	6	6	1	3	0	132
(TB)	28	10	12	4	2	2-	4	0	0	0	43
(TOR)	52	11	14	25	23	8	2	1	3	0	89
Stan Drulia	68	11	22	33	24	18-	1	2	1	1	94
Brian Holzinger (TOT)	73	10	20	30	51	3-	1	2	2	0	104
(TB)	14	3	3	6	21	7-	1	1	0	0	23
(BUF)	59	7	17	24	30	4	0	1	2	0	81
Todd Warriner (TOT)	73	14	14	28	36	8-	3	1	0	0	133
(TB)	55	11	13	24	34	14-	3	1	0	0	100
(TOR)	18	3	1	4	2	6	0	0	0	0	33
Pavel Kubina	69	8	18	26	83	19-	6	0	3	0	128
Petr Svoboda	70	2	23	25	170	11-	2	0	0	0	93
Paul Mara*	54	7	11	18	73	27-	4	0	1	0	78
Ryan Johnson* (TOT)	80	4	14	18	16	8-	0	0	0	0	49
(TB)	14	0	2	2	9-	0	0	0	0	0	5
(FLA)	66	4	12	16	14	1	0	0	0	0	44
Robert Petrukevich	43	7	10	17	14	2	1	0	0	0	50
Wayne Primeau (TOT)	58	7	10	17	63	12-	2	0	1	0	75
(TB)	17	2	3	5	25	4-	0	0	0	0	35
(BUF)	41	5	7	12	38	8-	2	0	1	0	40
Don Kees	50	4	10	21	14	0	0	1	1	0	55
Jaroslav Svejkskovsky (TOT)	52	6	7	13	30	14-	1	0	0	0	60
(TB)	29	5	5	10	28	7-	0	0	0	0	42
(WSH)	23	1	2	3	2	7-	1	0	0	0	18
Steve Martins (TOT)	59	6	7	13	37	12-	0	1	1	0	85
(TB)	5	5	7	17	37	11-	0	0	1	0	62
(OTT)	2	1	0	1	0	1-	0	0	0	0	3
Bruce Gardiner (TOT)	51	3	9	12	41	20-	0	0	0	0	48
(TB)	41	3	6	9	37	21-	0	0	0	0	30
(OTT)	10	0	3	3	4	1	0	0	0	0	18
Andrei Guzin	34	2	9	11	33	11-	0	0	0	0	47
Ben Clymer*	60	2	6	8	87	26-	2	0	0	0	98
Bryan Muir (TOT)	41	3	4	7	45	9-	0	1	0	0	51
(TB)	30	1	1	2	32	8-	0	0	0	0	32
(CHI)	11	2	3	5	13	1-	0	1	0	0	19
Greg Searich* (TOT)	59	0	6	6	77	6-	0	0	0	0	69
(TB)	17	0	2	2	42	8-	0	0	0	0	20
(BUF)	42	0	4	4	35	2	0	0	0	0	49
Sergey Gusev	28	2	3	5	6	9-	1	0	0	0	23
Nils Ekman*	2	28	2	4	36	8-	1	0	0	0	42
Pavel Torguev (TOT)	14	0	4	6	6	1	0	0	0	0	18
(TB)	5	0	2	2	2	1	0	0	0	0	6
(CGY)	9	0	2	2	4	0	0	0	0	0	12
Marek Posomyk*	18	1	2	3	20	1	0	0	0	0	22
Matt Eish*	8	1	1	2	0	1	0	0	0	0	5
Dwayne Hay* (TOT)	19	1	1	2	4	2-	0	0	0	0	14
(TB)	13	1	1	2	2	0	0	0	0	0	11
(FLA)	6	0	0	0	2	2-	0	0	0	0	3
Jessen Collimore	46	1	1	2	66	12-	0	0	0	0	23
Shawn Burr	4	0	2	0	2	0	0	0	0	0	6
Reid Simpson	26	1	0	2	103	3-	0	0	0	0	13
Dale Rominski*	3	0	1	1	2	1	0	0	0	0	0
Kaspars Astashenko*	8	0	1	1	4	2-	0	0	0	0	3
Zac Bieri*	12	0	1	1	0	0	0	0	0	0	0
Gordie Beyer*	4	0	1	1	135	6-	0	0	0	0	7
Andrei Skopintsev	4	0	0	0	6	4-	0	0	0	0	0
Daren Puppa	5	0	0	0	2	0	0	0	0	0	0
Dieter Kochan*	5	0	0	0	0	0	0	0	0	0	0
Kyle Freadrich	10	0	0	0	39	1-	0	0	0	0	0
Rich Parent	14	0	0	0	2	0	0	0	0	0	0
Kevin Hodson	24	0	0	0	2	0	0	0	0	0	0
Dan Cloutier	52	0	0	0	29	0	0	0	0	0	0

TRADED PLAYERS

PLAYER	GP	G	A	PTS	+/-	PIM	PP	SH	GW	GT	S
Mike Sillinger (TB)	67	19	25	44	86	29-	6	3	1	0	126
Chris Gratton (TB)	58	14	27	41	121	24-	4	0	1	1	168
Darcy Tucker (TB)	50	14	20	34	108	15-	1	0	2	0	98
Steve Guolla (TB)	46	6	10	16	11	2	2	0	0	1	52
Stephane Richer (TB)	20	0	5	12	4	2	1	0	0	0	47
Andreas Johansson (TB)	12	2	3	5	8	1	0	0	0	0	11
Michael Nylander (TB)	11	1	2	3	4	3-	1	0	0	0	10
Bill Roulider (TB)	14	1	2	3	2	3-	1	0	0	0	21
Chris McElgin (TB)	10	0	1	2	10	5-	0	0	0	0	5
Ian Herberts (TB)	37	0	0	0	45	12-	0	0	0	0	11
Colin Forbes (TB)	8	0	0	0	18	4-	0	0	0	0	3
Jeff Shevailer (TB)	5	0	0	0	2	1-	0	0	0	0	2
Vlacheslav Butsayev (TB)	2	0	0	0	0	2-	0	0	0	0	1

GOALTENDERS

GOALTENDER	GP	MIN	AVG	W	L	T	EN	SO	GA	SVS	SV%
Dan Cloutier	52	2492	3.49	9	30	3	3	0	145	1258	.885
Zac Bieri*	12	509	3.85	4	4	1	0	0	31	308	.899
Kevin Hodson	789	24	3.87	2	7	4	3	0	47	327	.856
Rich Parent	14	698	3.70	2	7	1	1	0	43	353	.878
Dieter Kochan*	5	238	4.29	1	4	0	1	0	17	111	.847
Daren Puppa	5	249	4.58	1	2	0	0	0	19	129	.853

1999-2000 GAME-BY-GAME RESULTS

#	OPPONENT	RESULT	RECORD	SCORERS	GOALTENDER(S)	PP	PK	SF-SA	ATTEND.
1	10/2 vs NYI	W, 4-2	1-0-0-0	Nylander (p), Guolla, Modin (gw), Sillinger	Puppa	1-6	3-3	29-34	19,758*
2	10/7 vs LA	L, 2-5	1-1-0-0	Drulia, Sillinger	Puppa	0-5	4-6	28-28	10,614
3	10/9 @ N.J.	L, 0-1	1-2-0-0	-----	Puppa (1-32), Hodson (0-0)	0-4	2-2	14-32	13,982
4	10/15 vs ANA	L, 2-3	1-3-0-0	Richer, Richer	Cloutier (3-29), Cloutier (0-0)	0-0	2-2	16-29	11,616
5	10/16 vs ATL	T, 4-4*	1-3-1-0	Richer (p), Lecavalier, Sillinger (p), Gratton (p-gt)	Cloutier (4-14), Hodson (0-9)	3-7	3-5	35-23	11,565



BE THE THUNDER™

#	OPPONENT	RESULT	RECORD	SCORERS	GOALTENDER(S)	PP	PK	SF-SA	ATTEND.
6	10/19 vs VAN	L, 5-6*	1-3-1-1	Houlder (p), Tucker, Gratton, Gusev (p), Richer	Puppa (4-19), Cloutier (2-9)	2-5	2-3	41-28	16,548
7	10/23 vs CGY	W, 2-1	2-3-1-1	Richer, Kesa (gw)	Cloutier	0-6	5-5	25-36	13,102
8	10/27 @ BUF	L, 3-4	2-4-1-1	Gratton, Drulia, Lecavalier (p)	Cloutier	1-3	4-4	18-27	14,494
9	10/28 @ BOS	L, 3-7	2-5-1-1	Johansson, Lecavalier, Drulia	Puppa (5-19), Hodson (2-18)	0-1	2-6	25-37	14,760
10	10/30 @ DAL	W, 2-1	3-5-1-1	Lecavalier, Modin (gw)	Cloutier	0-3	2-3	31-23	17,001
11	11/3 @ ATL	L, 1-4	3-6-1-1	Lecavalier (p)	Cloutier (3-8), Hodson (1-12)	1-9	9-10	26-20	17,351
12	11/6 @ PIT	W, 7-4	4-6-1-1	Richer, Sillinger, Martins, Gusev, Lecavalier (p-gw), Modin, Drulia (s-e)	Cloutier	1-1	4-5	24-37	13,898
13	11/7 vs DET	W, 3-2	5-6-1-1	Modin, Gratton (p), Tucker (gw)	Hodson	1-5	4-4	27-33	19,758*
14	11/9 @ WSH	L, 1-2	5-7-1-1	Petrovicky	Cloutier (2-38), Hodson (0-0)	0-7	5-5	29-38	10,021
15	11/12 vs BUF	W, 4-2	6-7-1-1	Martins (s), Sillinger (p), Kubina (gw), Tucker	Cloutier	1-5	3-3	28-30	14,035
16	11/13 @ CAR	L, 2-4	6-8-1-1	Guolla, Sillinger	Cloutier (2-2), Cloutier (2-19)	0-3	2-4	21-21	10,288
17	11/17 @ ATL	L, 4-5	6-9-1-1	Modin, Gardiner, Clymer (p), Johansson	Hodson (5-31), Hodson (0-0)	1-7	6-7	24-31	17,355
18	11/18 vs PIT	W, 2-1	7-9-1-1	Petrovicky, Kubina (gw)	Hodson	0-3	6-6	18-27	15,756
19	11/20 @ PHI	L, 1-4	7-10-1-1	Zyuzin	Hodson	0-3	4-5	18-26	19,617
20	11/22 vs PHI	W, 4-1	8-10-1-1	Drulia, Lecavalier (p-gw), Svoboda (p), Gratton (e)	Bierk	2-6	4-5	17-31	13,912
21	11/24 vs NYR	L, 3-6	8-11-1-1	Gratton, Clymer (p), Modin (p)	Cloutier	2-6	4-5	27-31	14,020
22	11/26 vs CAR	T, 3-3*	8-11-2-1	Lecavalier (p), Cullimore, Zyuzin	Hodson	1-2	1-3	30-21	14,344
23	11/28 vs BUF	L, 2-3*	8-11-2-2	Petrovicky, Svoboda (p)	Cloutier	1-9	4-4	25-27	13,131
24	12/1 @ ANA	W, 4-2	9-11-2-2	Kesa, Kesa, Tucker (gw), Tucker (e)	Cloutier	0-4	2-2	33-35	12,047
25	12/2 @ PHO	L, 1-3	9-12-2-2	Simpson	Cloutier (3-36), Hodson (0-0)	0-2	4-4	18-36	13,522
26	12/4 @ LA	T, 3-3*	9-12-3-2	Warriner, Gratton (p), Drulia (gt)	Cloutier (3-37), Hodson (0-0)	1-4	3-4	31-37	17,407
27	12/6 @ SJ	T, 3-3*	9-12-4-2	Tucker, Sillinger, Petrovicky	Cloutier	0-4	8-8	27-31	16,103
28	12/10 vs CAR	W, 3-2	10-12-4-2	Lecavalier, Drulia, Gratton (gw)	Cloutier	0-3	4-5	22-30	12,974
29	12/14 vs WSH	T, 4-4*	10-12-5-2	Sillinger (s), Lecavalier, Sillinger, Guolla (gt)	Cloutier (3-8), Hodson (1-15)	0-3	1-2	32-23	12,144
30	12/18 @ PHI	L, 0-4	10-13-5-2	-----	Cloutier (1-5), Hodson (1-15)	0-6	3-4	29-29	19,559
31	12/19 @ NYR	L, 4-5*	10-13-5-3	Sillinger (s), Mara (p), Modin, Guolla (p)	Cloutier	2-6	3-5	37-29	18,200
32	12/21 vs TOR	L, 2-4	10-14-5-3	Tucker, Richer	Cloutier	0-3	3-4	32-34	17,247
33	12/23 @ PIT	L, 3-4	10-15-5-3	Tucker, Tucker, Mara	Cloutier	0-3	5-6	37-22	16,043
34	12/26 @ ATL	L, 3-6	10-16-5-3	Guolla, Gratton, Kubina	Hodson	1-5	4-4	24-26	18,545
35	12/27 vs FLA	L, 1-6	10-17-5-3	Kesa (s)	Cloutier	0-4	4-6	21-31	16,802
36	1/1 @ FLA	L, 5-7	10-18-5-3	Lecavalier, Modin, Guolla, Lecavalier, Gratton	Hodson (6-28), Cloutier (0-0)	0-3	3-4	28-29	17,802
37	1/5 @ VAN	T, 3-3*	10-18-6-3	Modin, Kubina (p), Muir	Cloutier	1-5	8-8	27-38	12,752
38	1/7 @ EDM	L, 1-5	10-19-6-3	Modin	Cloutier (4-31), Hodson (1-6)	0-3	1-2	28-37	14,212
39	1/8 @ CGY	L, 2-3*	10-19-6-4	Sillinger, Gratton	Cloutier	0-2	3-4	17-38	14,564
40	1/11 vs NJ	L, 5-6	10-20-6-4	Petrovicky, Gardiner, Sillinger (p), Warriner, Mara	Cloutier	1-4	3-5	26-31	13,136
41	1/13 vs NYR	W, 4-2	11-20-6-4	Petrovicky, Lecavalier (p), Sillinger (p-gw), Tucker (e)	Cloutier	2-6	5-5	31-31	14,421
42	1/15 vs FLA	L, 2-5	11-21-6-4	Modin (p), Sillinger (s)	Parent	1-1	3-5	27-26	14,619
43	1/17 vs WSH	L, 3-6	11-22-6-4	Tucker (p), McAlpine, Martins	Parent	1-4	4-6	21-29	8,323
44	1/20 vs BOS	L, 2-4	11-23-6-4	Svejkovsky, Svejkovsky	Hodson	0-3	2-2	28-30	11,418
45	1/22 @ NYI	L, 0-2	11-24-6-4	-----	Hodson (2-16), Parent (0-0)	0-5	3-4	28-16	8,399
46	1/24 @ WSH	L, 2-6	11-25-6-4	Tucker, Modin	Cloutier	0-2	1-2	26-33	11,994
47	1/25 @ BUF	L, 1-7	11-26-6-4	Tucker	Cloutier (2-24), Hodson (0-0)	0-3	5-5	22-24	17,429
48	1/28 vs EDM	L, 3-2	11-27-6-4	Kubina (p), Sillinger (p), Gratton	Cloutier (4-26), Hodson (3-12)	2-7	4-6	33-38	12,395
49	1/29 vs ATL	W, 2-1	12-27-6-4	Modin, Modin (gw)	Cloutier	0-6	6-7	29-27	13,261
50	2/1 vs TOR	L, 3-5	12-28-6-4	Sillinger, Kubina (p), Gratton	Cloutier (4-21), Hodson (0-1)	1-6	5-5	24-23	10,073
51	2/3 vs MTL	L, 1-2*	12-28-6-5	Tucker	Cloutier	0-5	6-6	17-23	9,516
52	2/8 vs SJ	L, 0-8	12-29-6-5	-----	Hodson	0-3	4-7	23-23	11,225
53	2/10 @ NYI	L, 4-5*	12-29-6-6	Drulia (s), Mara (p), Lecavalier, Modin	Parent	1-7	4-6	27-42	6,808
54	2/12 vs CAR	L, 2-5	12-30-6-6	Ekman (p), Mara (p)	Cloutier (3-16), Parent (2-19)	2-3	4-5	23-35	13,097
55	2/15 vs NYR	T, 2-2*	12-30-7-6	Warriner, Lecavalier (gt)	Cloutier	0-6	4-6	32-28	12,483
56	2/17 @ OTT	L, 2-6	12-31-7-6	Lecavalier, Modin	Cloutier (4-23), Parent (2-20)	0-3	5-7	19-43	16,294
57	2/19 @ CAR	L, 2-4	12-32-7-6	Lecavalier, Modin (p)	Parent (4-24), Cloutier (0-1)	1-6	5-6	30-25	14,896
58	2/21 vs PIT	W, 2-1	13-32-7-6	Gardiner, Kubina (p-gw)	Cloutier	1-4	3-3	32-22	16,081
59	2/24 vs OTT	W, 5-4	14-32-7-6	M. Johnson, Sillinger, M. Johnson (p), Ekman, Martins (gw)	Bierk	1-3	3-3	20-37	13,343
60	2/26 @ NSH	W, 3-2	15-32-7-6	M. Johnson, M. Johnson (p), Mara (gw)	Bierk	1-5	3-4	17-30	17,113
61	2/27 @ DET	L, 1-3	15-33-7-6	Sillinger (p)	Bierk (2-6), Parent (1-29)	1-4	2-2	24-35	19,583
62	3/1 vs WSH	L, 2-4	15-34-7-6	Elich, Lecavalier	Cloutier	0-4	5-6	23-26	12,813
63	3/3 @ CHI	L, 1-5	15-35-7-6	Warriner	Bierk (4-21), Cloutier (1-11)	0-5	4-4	26-32	14,984
64	3/4 @ COL	L, 1-4	15-36-7-6	Kubina (p)	Cloutier	1-6	7-7	20-23	18,007
65	3/8 vs PHI	L, 2-3*	15-36-7-7	Sillinger, Gratton (p)	Cloutier	1-4	4-6	27-39	17,004
66	3/10 vs FLA	L, 3-4	15-37-7-7	M. Johnson, Kubina (p), Petrovicky (p)	Cloutier (4-26), Bierk (0-0)	2-5	2-5	33-26	12,232
67	3/12 @ CHI	L, 1-4	15-38-7-7	Warriner	Parent	0-6	3-4	23-27	13,491
68	3/14 @ MTL	W, 4-3	16-38-7-7	Martins, Lecavalier, Modin, Modin (gw)	Cloutier (1-11), Parent (2-18)	0-0	5-5	24-29	19,891
69	3/15 @ NYR	T, 4-4*	16-38-8-7	Lecavalier, Hay, Drulia (p), Mara (p)	Parent	2-3	4-4	30-40	18,200
70	3/17 @ NJ	W, 3-1	17-38-8-7	M. Johnson, Modin (gw), Warriner (p)	Parent	1-7	2-2	22-35	14,209
71	3/19 @ WSH	L, 2-5	17-39-8-7	Warriner (p), Svejkovsky	Parent	1-6	4-5	29-26	14,937
72	3/21 @ BOS	L, 0-4	17-40-8-7	-----	Bierk	0-6	3-5	19-42	14,205
73	3/24 vs STL	L, 1-5	17-41-8-7	Primeau	Cloutier	0-9	6-8	21-25	13,528
74	3/26 vs MTL	L, 1-3	17-42-8-7	Holzinger (s)	Parent	0-4	6-7	30-19	12,775
75	3/28 vs DAL	L, 2-4	17-43-8-7	Lecavalier, Warriner (s)	Kochan (4-17), Cloutier (0-11)	0-6	7-7	30-28	11,480
76	3/30 vs OTT	W, 6-3	18-43-8-7	Posmyk, Holzinger, Svejkovsky, Lecavalier (gw), Primeau, Warriner (e)	Bierk	0-5	5-7	23-36	13,310
77	4/1 @ FLA	T, 3-3*	18-43-9-7	M. Johnson, Warriner (p), M. Johnson	Bierk	1-5	6-6	19-36	16,855
78	4/2 vs NJ	L, 1-4	18-44-9-7	Modin	Bierk	0-5	3-5	27-34	15,064
79	4/4 vs BOS	W, 5-4	19-44-9-7	Modin, Lecavalier, Lecavalier, M. Johnson (p), Drulia (gw)	Bierk (3-13), Kochan (1-31)	1-2	7-7	19-44	15,204
80	4/6 @ MTL	L, 1-5	19-45-9-7	Warriner	Kochan (4-13), Bierk (1-22)	0-4	6-7	22-35	20,905
81	4/8 @ TOR	L, 2-4	19-46-9-7	Holzinger (p), M. Johnson (p)	Kochan (4-28), Cloutier (0-0)	2-6	4-4	35-28	19,303
82	4/9 @ OTT	L, 2-5	19-47-9-7	Drulia, Svejkovsky	Kochan	0-5	2-3	19-23	18,022

* Overtime
 ** Shootout

+ Sellout
 (p) Power Play Goal

(s) Shorthanded Goal
 (x) Shootout Game-Winner

(y) Overtime Game-Winner
 (EV-PS) Successful Penalty Shot

1998-1999 STATS

1998-1999 INDIVIDUAL SCORING
(19-54-3, 47 pts., 4th Southeast Division)

PLAYERS

PLAYER	GP	G	A	PTS	PIM	+/-	PP	SH	GW	GT	S
Darcy Tucker	82	21	22	43	176	-34	8	2	3	0	178
Chris Gratton (TOT)	78	8	26	34	143	-28	1	0	1	1	181
(TB)	52	7	19	26	102	-20	1	0	1	1	127
(PHI)	26	1	7	8	41	-8	0	0	0	0	54
Stephane Richer	64	12	21	33	22	-10	3	2	1	0	139
Vincent Lecavalier*	82	13	15	28	23	-19	2	0	2	1	125
Petr Svoboda (TOT)	59	5	18	23	81	1	1	1	1	0	83
(TB)	34	1	16	17	53	-4	0	0	0	0	46
(PHI)	25	4	2	8	28	5	1	1	1	0	37
Pavel Kubina*	68	9	12	21	80	-33	3	1	1	1	119
Colin Forbes (TOT)	80	12	8	20	61	-5	0	1	4	0	117
(TB)	14	3	1	4	10	-5	0	1	0	0	25
(PHI)	66	9	7	16	51	0	0	0	4	0	92
Rob Zamuner	58	8	11	19	24	-15	1	1	2	0	89
Cory Cross	67	2	16	18	92	-25	0	0	0	0	96
Alexandre Daigle (TOT)	63	9	8	17	4	-13	4	0	1	2	82
(TB)	32	6	12	2	-12	3	0	0	0	2	56
(PHI)	31	3	2	5	2	-1	1	0	1	0	26
Josien Collimore	78	5	12	17	61	-22	1	1	1	0	73
Michael Nylander (TOT)	33	4	10	14	8	-9	1	0	0	0	33
(TB)	24	2	7	9	6	-10	0	0	0	0	26
(CIV)	9	2	3	5	2	1	1	0	0	0	7
Mike Sillinger (TOT)	79	0	13	5	-36	-29	0	2	0	0	82
(TB)	54	8	2	10	28	-20	0	2	0	0	69
(PHI)	25	0	3	3	8	-9	0	0	0	0	23
Sergey Gusev* (TOT)	6	1	7	8	16	-3	0	0	1	0	46
(TB)	14	0	3	3	10	-8	0	0	0	0	16
(OAL)	22	1	4	5	6	5	0	0	1	0	30
David Wilkie	46	1	7	8	69	-19	0	0	0	0	35
Robert Petrovicky	28	3	4	7	6	-8	0	0	0	0	32
Mike McBain	37	0	6	6	14	-11	0	0	0	0	22
Kjell Samuelsson	46	1	4	5	38	-6	0	0	0	0	22
Steve Kelly	34	1	3	4	27	-15	0	0	1	0	15
Corey Schwab	40	0	4	4	4	0	0	0	0	0	0
Michal Sykora	10	1	2	3	0	-7	0	0	1	0	24
Drew Bannister	21	1	2	3	24	-4	0	0	0	0	29
Josien Collimore	23	0	3	3	8	-4	0	0	0	0	12
Paul Mara*	1	1	0	2	0	-3	1	0	0	0	1
Andrei Skopintsev	19	1	1	2	10	1	0	0	0	0	17
Karel Betik*	3	0	2	2	-3	0	0	0	0	0	2
Corey Spring	8	0	1	1	2	0	0	0	0	0	6
Paul Tiesebert	10	0	1	2	-5	0	0	0	0	0	10
Daren Puppa	13	0	1	0	0	0	0	0	0	0	0
Zac Bierk*	1	0	0	0	0	0	0	0	0	0	0
Xavier Delisle*	2	0	0	0	0	0	0	0	0	0	1
John Cullen	4	0	0	0	2	-2	0	0	0	0	3
Derek Wilkinson*	5	0	0	0	0	0	0	0	0	0	0
Mario Larocque*	0	0	0	0	16	-4	0	0	0	0	3
Kevin Hodson (TOT)	9	0	0	0	0	0	0	0	0	0	0
(TB)	5	0	0	0	0	0	0	0	0	0	0
(DET)	4	0	0	0	0	0	0	0	0	0	0

TRADED PLAYERS

PLAYER	GP	G	A	PTS	+/-	PIM	PP	SH	GW	GT	S
Wendel Clark (TB)	65	28	14	42	35	-25	11	0	2	1	171
Bennet Hogue (TB)	62	11	14	25	50	-12	2	0	3	0	101
Craig Janney (TB)	38	4	18	22	10	-13	2	0	0	0	36
Alexander Selivanov (TB)	43	6	13	19	18	-8	1	0	0	0	120
Mikael Renberg (TB)	20	4	8	12	4	-2	2	0	0	0	42
Sandy McCarthy (TB)	67	5	7	12	135	-22	1	0	0	0	88
Daymond Langkow (TB)	22	4	6	10	15	0	0	0	1	0	40
Michael Andersson (TB)	40	2	3	5	4	-8	0	0	0	0	40
Brent Peterson (TB)	20	2	1	3	0	-2	0	0	0	0	16
Karl Dykhuis (TB)	33	2	1	3	8	-21	0	0	0	0	27
Enrico Ciccone (TB)	16	1	1	2	24	-1	0	0	0	0	9
Andrei Nazarov (TB)	26	2	0	2	43	-5	0	0	0	0	18
Sami Helenius* (TB)	4	1	0	1	15	-3	0	1	0	0	3
Bill Ranford (TB)	32	0	0	0	2	0	0	0	0	0	0

GOALTENDERS

GOALTENDER	GP	MIN	AVG	W	L	T	EN	SO	GA	SVS	SV%
Zac Bierk*	1	59	2.03	0	1	0	0	0	2	21	.905
Kevin Hodson (TOT)	9	413	2.91	2	3	1	0	0	20	197	.898
(TB)	5	238	2.77	2	1	1	0	0	11	118	.907
(DET)	4	175	3.09	0	2	0	0	0	9	79	.886
Daren Puppa	13	691	2.87	5	6	1	1	2	33	350	.906
Derek Wilkinson*	5	253	3.08	1	3	0	0	0	13	128	.889
Corey Schwab	40	2146	3.52	8	25	3	2	0	126	1153	.891

TRADED GOALTENDERS

GOALTENDER	GP	MIN	AVG	W	L	T	EN	SO	GA	SVS	SV%
Bill Ranford (TB)	32	1568	3.90	3	18	3	2	1	102	858	.881

1998-1999 GAME-BY-GAME RESULTS

#	OPPONENT	RESULT	RECORD	SCORERS	GOALTENDER(S)	PP	PK	SF-SA	ATTEND.
1	10/9 @ FLA	L, 1-5	0-1-0	Cullimore	Ranford	0-6	3-3	29-36	19,200
2	10/10 @ CAR	T, 4-4*	0-1-1	Clark, Clark (p), Collimore, Janney (gt)	Puppa	1-5	6-9	25-34	8,195
3	10/14 vs. NYI	L, 0-2	0-2-1		Puppa	0-4	5-5	22-23	11,753
4	10/16 vs. PHI	L, 2-5	0-3-1	Clark, Richer	Puppa	0-5	3-5	26-36	13,065
5	10/18 vs. WSH	L, 1-4	0-4-1	Andersson	Ranford	0-6	4-4	32-32	7,715



BE THE THUNDER™

#	OPPONENT	RESULT	RECORD	SCORERS	GOALTENDER(S)	PP	PK	SF-SA	ATTEND.
6	10/21 vs. PIT	W, 5-0	1-4-1	Tucker (p-gw), Tucker, Selivanov, Zamuner, Clark (p)	Puppa	2-4	5-5	18-28	9,073
7	10/23 vs. LA	W, 3-2	2-4-1	Tucker (s), Renberg, Kubina (gw)	Ranford	0-6	4-4	38-39	8,708
8	10/25 vs. VAN	W, 3-2	3-4-1	Lecavalier, Clark, Cullimore (p-gw)	Puppa	1-4	5-5	26-17	8,315
9	10/28 @ ANA	L, 3-5	3-5-1	Renberg (p), Cross, Clark (p)	Puppa (4-21), Ranford (0-9)	2-9	4-5	45-31	13,915
10	10/30 @ LA	W, 3-0	4-5-1	Langkow (gw), Tucker (e), Cross (e)	Puppa	0-4	4-4	28-27	10,988
11	10/31 @ SJ	L, 1-6	4-6-1	Lecavalier	Ranford	1-8	4-5	21-31	16,371
12	11/4 @ WSH	W, 5-2	5-6-1	Clark, Nazarov, Kelly (gw), Clark (p), Langkow (e)	Puppa	1-4	3-4	18-36	12,914
13	11/6 vs. CHI	T, 2-2*	5-6-2	Lecavalier (p), Samuelsson	Ranford	1-5	2-4	24-37	11,974
14	11/8 vs. NJ	W, 3-1	6-6-2	Clark, Sykora (gw), Tucker (e)	Puppa	0-2	2-3	27-35	11,514
15	11/10 vs. NYR	L, 2-10	6-7-2	Langkow (p), Ciccone	Ranford	1-3	4-6	29-30	11,604
16	11/13 @ COL	L, 1-8	6-8-2	Tucker (s)	Puppa (4-22), Ranford (4-23)	0-3	3-7	18-45	16,061
17	11/14 @ PHX	L, 1-4	6-9-2	Tucker	Puppa	0-4	6-6	21-39	16,210
18	11/19 vs. PIT	L, 1-5	6-10-2	Janney	Ranford (5-26), Puppa (0-9)	0-2	4-4	23-35	10,456
19	11/21 @ PIT	L, 2-5	6-11-2	Selivanov, Langkow	Puppa	0-1	5-7	21-22	15,118
20	11/24 vs. BOS	L, 1-4	6-12-2	Peterson	Ranford	0-4	3-4	16-33	9,924
21	11/27 vs. FLA	L, 1-2	6-13-2	Richer (p)	Ranford	1-6	3-3	24-28	11,473
22	11/29 vs. BUF	L, 3-6	6-14-2	Peterson, Tucker (p), Clark	Schwab (2-14), Ranford (4-19)	1-3	3-3	33-33	9,351
23	12/3 @ CGY	L, 1-4	6-15-2	Clark (p)	Schwab	1-4	4-5	30-24	15,203
24	12/4 @ EDM	W, 2-1	7-15-2	Renberg (p), Clark (gw)	Schwab	1-2	5-5	23-35	15,303
25	12/6 @ CHI	L, 5-7	7-16-2	McCarthy, Nazarov, Renberg, Tucker, Clark	Schwab	0-3	2-3	36-30	14,144
26	12/8 vs. OTT	L, 2-4	7-17-2	Hogue (p), Lecavalier	Schwab	1-4	8-8	19-44	10,587
27	12/11 vs. CGY	L, 1-2	7-18-2	Selivanov	Bierk	0-3	0-1	25-21	11,614
28	12/12 @ NYI	W, 2-1*	8-18-2	Dykhuus, Hogue (gw)	Schwab	0-3	3-3	26-35	10,888
29	12/15 @ PIT	L, 2-3*	8-19-2	Janney (p), Clark	Schwab	1-2	3-3	20-32	11,755
30	12/18 vs. EDM	L, 1-4	8-20-2	Dykhuus	Schwab	0-2	6-6	23-38	10,289
31	12/20 @ PHI	T, 2-2*	8-20-3	McCarthy, Clark (gt)	Ranford	0-2	4-5	30-32	19,582
32	12/21 @ BOS	L, 2-3	8-21-3	Janney (p), Lecavalier	Ranford	1-4	5-6	26-34	14,228
33	12/23 @ BUF	L, 0-2	8-22-3	-----	Ranford	0-7	4-5	38-22	17,149
34	12/26 vs. FLA	L, 1-3	8-23-3	Selivanov	Ranford	0-5	2-3	24-35	17,983
35	12/29 vs. NYI	W, 3-0	9-23-3	Lecavalier (gw), McCarthy (p), Selivanov (p)	Ranford	2-4	4-4	17-35	12,349
36	12/30 @ CAR	L, 3-4	9-24-3	Clark (p), Clark (p), Clark	Ranford	2-4	8-9	27-38	7,898
37	1/4 @ TOR	L, 4-5*	9-25-3	Tucker, Lecavalier, Selivanov, Andersson	Ranford	0-2	4-4	29-37	15,726
38	1/7 @ MTL	L, 1-4	9-26-3	Bannister	Ranford	0-4	4-6	20-33	20,532
39	1/8 @ OTT	L, 1-5	9-27-3	Sillinger	Schwab	0-2	5-7	20-35	16,174
40	1/10 @ NYR	L, 2-5	9-28-3	Richer (s), Kubina (p)	Ranford	1-8	4-6	24-27	18,200
41	1/12 vs. TOR	L, 3-4	9-29-3	Clark, McCarthy, Hogue (p)	Ranford	1-4	3-5	24-29	10,224
42	1/15 @ NJ	L, 1-3	9-30-3	Tucker (p)	Schwab	1-3	2-5	20-33	16,037
43	1/16 @ BOS	T, 2-2*	9-30-4	Kubina, Gratton (gt)	Ranford	0-6	4-4	39-28	17,565
44	1/19 vs. BUF	W, 2-1	10-30-4	Wilkie, Zamuner (gw)	Schwab	0-6	3-3	32-15	10,136
45	1/21 @ NSH	W, 3-2	11-30-4	Sillinger (s), Zamuner, Tucker (p-gw)	Ranford	1-4	5-5	26-36	15,252
46	1/26 vs. MTL	L, 1-2	11-31-4	Hogue	Schwab	0-2	3-3	29-29	9,108
47	1/29 vs. DAL	L, 1-4	11-32-4	Clark (p)	Ranford (0-6), Schwab (4-26)	1-5	5-5	32-32	11,928
48	1/30 @ PHI	L, 2-6	11-33-4	Sillinger, Helenius (s)	Schwab	0-4	5-7	21-44	19,853
49	2/2 vs. TOR	L, 0-3	11-34-4	-----	Schwab	0-3	3-5	23-29	9,097
50	2/3 @ WSH	L, 1-10	11-35-4	Sillinger	Schwab (5-26), Ranford (5-20)	0-3	4-6	22-46	11,201
51	2/5 vs. ANA	L, 3-5	11-36-4	Skopintsev, Lecavalier, Kubina (p)	Ranford	1-4	2-4	31-33	10,872
52	2/10 vs. STL	L, 4-5	11-37-4	Gratton, Hogue, Tucker, Tucker (p)	Schwab	1-3	2-2	22-38	9,347
53	2/13 vs. SJ	L, 1-3	11-38-4	Cullimore	Ranford	0-5	5-6	31-36	11,196
54	2/15 @ NYI	T, 3-3*	11-38-5	Tucker, Nylander, Lecavalier (gt)	Schwab	0-1	5-5	23-31	10,163
55	2/17 @ NJ	L, 1-7	11-39-5	Hogue	Schwab (3-16), Ranford (4-21)	0-2	3-4	25-37	12,232
56	2/19 vs. PHX	W, 4-2	12-39-5	Clark (p), Gratton, Hogue (gw), Hogue (e)	Wilkinson	1-2	5-5	25-38	11,057
57	2/20 vs. CAR	L, 2-3	12-40-5	Daigle (p), Kubina	Schwab	1-5	6-6	30-30	10,464
58	2/22 vs. NJ	L, 2-3	12-41-5	Lecavalier, Lecavalier	Wilkinson	0-2	3-4	28-28	8,802
59	2/26 vs. PHI	W, 4-1	13-41-5	Richer, Richer (gw), Kubina (p), McCarthy	Schwab	1-5	4-5	20-37	17,273
60	3/2 vs. WSH	L, 2-8	13-42-5	Daigle (p), Daigle	Wilkinson (3-10), Schwab (5-16)	1-5	3-4	26-26	8,035
61	3/4 vs. COL	W, 2-1	14-42-5	Hogue, Hogue (gw)	Schwab	0-5	2-3	26-18	10,491
62	3/6 @ MTL	W, 6-1	15-42-5	Kubina (s), Clark (gw), Clark, Richer, Clark (p), Svoboda	Schwab	1-2	5-5	26-30	21,273
63	3/8 @ OTT	L, 3-9	15-43-5	Hogue, Sillinger, Zamuner	Schwab (7-31), Ranford (2-7)	0-1	3-6	19-38	17,838
64	3/9 @ TOR	L, 1-6	15-44-5	Petrovicky	Ranford (4-18), Schwab (2-23)	0-2	2-2	40-41	18,800
65	3/11 @ BUF	W, 5-2	16-44-5	Petrovicky, Clark, Tucker (p-gw), Richer, Sillinger	Schwab	1-4	6-6	21-37	18,595
66	3/13, @ FLA	L, 0-1	16-45-5	-----	Schwab (1-32), Ranford (0-1)	0-4	6-6	24-33	19,250
67	3/17 vs. PIT	L, 0-2	16-46-5	-----	Schwab	0-4	6-6	16-18	12,703
68	3/19 vs. DET	L, 3-5	16-47-5	Clark (p), Clark, Clark	Schwab	1-3	3-4	39-34	20,184*
69	3/22 vs. NYR	W, 6-3	17-47-5	Sillinger, Forbes, Nylander, Gratton (p-gw), Forbes (s), Petrovicky	Schwab	1-3	3-4	27-30	13,558
70	3/24 vs. NSH	L, 0-3	17-48-5	-----	Schwab	0-4	3-3	27-24	11,985
71	3/26 @ DET	L, 1-6	17-49-5	Daigle	Schwab (4-20), Hodson (2-20)	0-2	3-4	24-40	19,983
72	3/28 @ CAR	T, 3-3*	17-49-6	Richer, Gratton, Daigle (p-gt)	Hodson	1-2	3-3	34-33	10,010
73	3/31 @ DAL	L, 4-6	17-50-6	Richer, Tucker, Tucker, Richer (s)	Schwab	0-2	2-2	27-39	16,928
74	4/1 @ STL	L, 0-3	17-51-6	-----	Hodson	0-4	2-2	27-24	16,862
75	4/3 vs. WSH	W, 4-3	18-51-6	Tucker (p), Cullimore (s), Richer (p), Zamuner (gw)	Hodson	2-3	3-4	25-34	13,766
76	4/5 vs. OTT	T, 4-4*	18-51-7	Lecavalier, Tucker (p), Zamuner (s), Daigle (gt)	Schwab	1-4	4-6	24-39	11,326
77	4/8 vs. BOS	W, 3-0	19-51-7	Lecavalier (gw), Forbes, Gratton (e)	Hodson (0-7), Schwab (0-20)	0-4	9-9	21-27	13,358
78	4/10 @ BUF	L, 2-3	19-52-7	Gratton, Kubina	Schwab	0-4	6-8	21-33	17,075
79	4/12 @ NYR	L, 1-2	19-53-7	Sillinger (s)	Schwab	0-3	4-5	25-28	18,200
80	4/13 vs. MTL	T, 2-2*	19-53-8	Tucker, Kubina (gt)	Wilkinson	0-5	5-5	22-27	14,024
81	4/16 vs. CAR	T, 2-2*	19-53-9	Richer (p), Zamuner	Schwab	1-3	3-4	32-26	15,277
82	4/17 @ FLA	L, 2-6	19-54-9	Mara (p), Zamuner (p)	Wilkinson (3-26), Schwab (3-9)	2-5	2-2	29-35	19,079

* Overtime + Sellout (s) Shorthanded Goal (y) Overtime Game-Winner
** Shootout (p) Power Play Goal (x) Shootout Game-Winner (EV-PS) Successful Penalty Shot

1997-1998 STATS

1997-1998 INDIVIDUAL SCORING
(17-55-10, 44 pts., 7th Atlantic Division)

PLAYERS
PLAYER

	GP	G	A	PTS	PIM	+/-	PP	SH	GW	GT	S
Paul Ysebaert	82	13	27	40	32	-43	2	1	0	1	145
Mikael Renberg	68	16	22	38	34	-37	6	3	0	1	175
Alex Selivanov	70	16	19	35	85	-38	4	0	3	1	206
Stephane Richer (TOT)	40	14	15	29	41	-6	5	0	2	0	95
(T8)	26	9	11	20	36	7	3	0	2	0	71
(MTL)	14	5	4	9	5	1	2	0	0	0	24
Rob Zamuner	77	14	12	26	41	-31	0	3	4	1	126
Raymond Langkow	68	8	14	22	62	-9	2	0	1	0	156
Darry Tucker (TOT)	74	7	11	20	146	-14	1	1	0	0	63
(T8)	35	6	8	14	89	-8	1	1	0	0	44
(MTL)	39	1	5	6	57	-6	0	0	0	0	19
Sandy McCarthy (TOT)	66	8	10	18	241	-19	1	0	1	0	84
(T8)	14	0	5	71	5	-1	0	0	0	0	26
(CNY)	52	8	5	19	170	-18	1	0	1	0	68
Mikael Andersson	72	6	11	17	28	-4	0	1	1	0	105
Karl Dykhuis	78	5	9	14	110	-8	0	1	0	0	91
Jason Bonsignore*	35	2	8	10	22	-11	0	0	0	0	29
Cory Cross	74	3	6	8	17	-24	0	1	0	0	72
Jody Hall (TOT)	49	4	4	8	8	3	0	1	2	0	51
(T8)	28	2	4	6	4	2	0	0	2	0	28
(FLA)	21	2	0	2	4	1	0	1	0	0	23
Yves Racine	60	0	8	8	41	-23	0	0	0	0	76
Brian Bradley	14	2	5	7	6	-9	2	0	0	0	24
David Wilkie (TOT)	34	2	5	7	21	-22	0	0	1	0	48
(T8)	29	1	5	6	17	-21	0	0	0	0	46
(MTL)	5	1	0	1	4	-1	0	0	1	0	2
Vladimir Vujtek	30	2	4	6	16	-2	0	0	1	0	44
Brent Peterson*	19	0	5	2	2	-2	0	0	0	0	15
Steve Kelly* (TOT)	43	2	3	5	23	-13	1	0	0	0	22
(T8)	24	2	1	3	15	-9	1	0	0	0	17
(EDM)	19	0	2	2	8	-4	0	0	0	0	5
Andrei Nazarov (TOT)	54	2	2	4	170	-13	0	0	0	0	50
(T8)	14	1	1	2	58	-9	0	0	0	0	19
(SJ)	40	1	1	2	112	-4	0	0	0	0	31
Enrico Ciccone (TOT)	39	0	4	4	175	-2	0	0	0	0	22
(T8)	12	0	0	0	45	-3	0	0	0	0	7
(CAR)	14	0	3	3	63	3	0	0	0	0	8
(VAN)	13	0	1	1	47	-2	0	0	0	0	7
Pavel Kubina*	10	1	2	3	22	-1	0	0	0	0	8
Jassen Cullimore (TOT)	28	1	2	3	26	-4	1	0	0	0	18
(T8)	25	1	2	3	22	-4	1	0	0	0	17
(MTL)	3	0	0	0	4	0	0	0	0	0	1
Louie DeBrusk	54	1	2	3	166	-2	0	0	0	0	14
Paul Brousseau	11	0	2	2	27	0	0	0	0	0	6
David Shaw	14	0	2	2	12	-2	0	0	0	0	12
Corey Spring	8	1	0	1	10	-1	0	0	0	0	12
Mike McBain*	27	0	1	1	8	-10	0	0	0	0	17
Mark Fitzpatrick	46	0	1	1	16	0	0	0	0	0	0
Troy Mallette	3	0	0	0	7	0	0	0	0	0	0
Derek Wilkinson*	8	0	0	0	0	0	0	0	0	0	0
Alan Egeland	8	0	0	0	9	0	0	0	0	0	4
Zac Bierk*	13	0	0	0	0	0	0	0	0	0	0
Corey Schwab	16	0	0	0	2	0	0	0	0	0	0
Daren Puppa	26	0	0	0	6	0	0	0	0	0	0

TRADED PLAYERS

PLAYER	GP	G	A	PTS	+/-	PIM	PP	SH	GW	GT	S
Dino Ciccarelli (T8)	34	11	6	17	42	-14	3	0	2	1	104
Roman Hamrik (T8)	37	3	12	15	22	-18	1	0	0	0	86
Jamie Huscroft (T8)	44	0	3	3	122	-4	0	0	0	0	21
Bryan Marchment (T8)	22	2	4	6	43	-3	0	0	0	0	20
Jeff Norton (T8)	37	4	6	10	26	-25	4	0	0	1	41
Patrick Poulin (T8)	44	2	7	9	19	-3	0	0	0	0	49
Jeff Tome (T8)	13	1	2	3	7	-6	0	0	0	0	14
Igor Ulanov (T8)	45	2	7	9	85	-5	1	0	0	0	32
Mick Vukota (T8)	42	1	0	1	116	0	0	0	0	0	15
Jason Wiemer (T8)	67	8	9	17	132	-9	2	0	0	0	106

GOALTENDERS

GOALTENDER	GP	MIN	AVG	W	L	T	EN	SO	GA	SVS	SV%
Daren Puppa	26	1456	2.72	5	14	6	6	0	66	660	.900
Corey Schwab	16	821	2.92	2	9	1	2	1	40	370	.892
Mark Fitzpatrick	34	1938	3.16	7	24	1	5	1	102	975	.895
Derek Wilkinson*	8	311	3.28	2	4	1	0	0	17	146	.885
Zac Bierk*	13	433	4.16	1	4	1	0	0	30	210	.857

1997-1998 GAME-BY-GAME RESULTS

#	OPPONENT	RESULT	RECORD	SCORERS	GOALTENDER(S)	PP	PK	SF-SA	ATTEND.
1	10/1 vs. CAR	W, 4-2	1-0-0	Ciccarelli (p), Renberg (p), Ciccarelli (p-gw), Renberg	Puppa	2-10	8-9	27-29	17,808
2	10/3 vs. NJ	L, 3-4	1-1-0	Zamuner (s), Wiemer (s), Wiemer	Puppa	0-5	3-4	21-27	15,007
3	10/5 vs. BUF	T, 1-1*	1-1-1	Selivanov	Puppa	0-3	4-4	31-30	12,198
4	10/9 @ CHI	W, 4-1	2-1-1	Bradley (p), Langkow (gw), Ulanov, Zamuner (e)	Puppa	1-6	4-4	25-25	18,035
5	10/10 @ DET	L, 0-3	2-2-1	-----	Schwab	0-3	2-3	29-36	19,983
6	10/15 @ FLA	L, 1-2	2-3-1	Dykhuis	Puppa	0-3	6-7	26-27	14,703
7	10/17 vs. PIT	L, 1-4	2-4-1	Norton (p)	Puppa	1-5	4-6	22-27	16,224
8	10/18 @ NJ	L, 0-5	2-5-1	-----	Schwab	0-4	3-5	27-29	17,103
9	10/21 @ PHI	L, 1-7	2-6-1	Ciccarelli	Puppa (3-6), Schwab (4-23)	0-5	5-8	18-29	19,346
10	10/23 @ BOS	T, 2-2*	2-6-2	Vujtek, Zamuner	Schwab	0-5	5-5	27-26	12,470



BE THE THUNDER™

#	OPPONENT	RESULT	RECORD	SCORERS	GOALTENDER(S)	PP	PK	SF-SA	ATTEND.
11	10/24 @ NYR	L, 3-4	2-7-2	Selivanov, Poulin, Wiemer	Schwab	0-4	5-5	27-31	18,200
12	10/26 vs. LA	L, 1-3	2-8-2	Ysebaert	Puppa	0-5	3-4	31-23	13,044
13	10/29 vs. OTT	L, 2-5	2-9-2	Ysebaert (s), Ysebaert	Puppa	0-7	3-5	25-31	10,776
14	11/5 @ ANA	L, 2-5	2-10-2	Renberg, Norton (p)	Puppa	1-3	5-5	34-20	17,067
15	11/6 @ LA	L, 2-5	2-11-2	Renberg, Bradley (p)	Schwab	1-4	4-5	20-20	10,761
16	11/8 @ SJ	L, 1-3	2-12-2	Wiemer (p)	Puppa	1-7	6-6	37-25	17,191
17	11/11 @ PHX	L, 2-5	2-13-2	Hamrik, Langkow (p)	Puppa	1-6	4-4	23-28	14,524
18	11/14 vs. NYI	L, 1-4	2-14-2	Selivanov (p)	Schwab	1-4	1-3	34-18	17,284
19	11/16 @ PHI	L, 2-3	2-15-2	Renberg, Selivanov (p)	Puppa	1-6	3-3	21-27	19,433
20	11/17 @ MTL	L, 1-4	2-16-2	Toms	Schwab	0-4	2-3	26-27	20,049
21	11/19 vs. NYR	W, 6-3	3-16-2	Wiemer (p), Renberg, Poulin, Zamuner (gw), Zamuner, Zamuner (e)	Puppa	1-6	4-7	31-24	15,135
22	11/22 vs. CGY	W, 4-3	4-16-2	Selivanov (p), Dykhuis (s), Zamuner, Zamuner (gw)	Puppa	1-4	3-3	21-23	15,176
23	11/26 vs. COL	T, 3-3*	4-16-3	Norton (p), DeBrusk, Selivanov (gt)	Puppa	1-6	4-6	30-38	15,520
24	11/28 @ CAR	L, 0-2	4-17-3	-----	Schwab	0-4	3-3	27-17	8,107
25	11/29 vs. PHI	T, 3-3*	4-17-4	Vukota, Hamrik (p), Zamuner (gt)	Puppa	1-2	1-6	26-35	16,246
26	12/3 vs. BUF	W, 2-1	5-17-4	Ysebaert, Ciccarelli (gw)	Puppa	0-1	3-3	19-27	16,196
27	12/5 @ PHX	L, 0-4	5-18-4	-----	Puppa (4-14), Schwab (0-4)	0-2	5-5	38-18	12,293
28	12/6 @ NJ	L, 2-4	5-19-4	Hamrik, Dykhuis	Schwab	0-2	3-4	22-40	17,138
29	12/10 @ DAL	L, 0-3	5-20-4	-----	Puppa	0-3	4-5	12-27	16,108
30	12/13 @ OTT	W, 3-1	6-20-4	Ulanov (p), Zamuner (gw),	Schwab	1-3	4-4	22-23	14,290
31	12/14 @ PHI	L, 0-3	6-21-4	-----	Puppa	0-4	1-6	20-31	19,412
32	12/16 @ PIT	T, 1-1*	6-21-5	Zamuner (s)	Puppa	0-1	1-2	36-20	15,415
33	12/17 vs. BOS	W, 2-0	7-21-5	Vujtek (gw), Ciccarelli (e)	Schwab	0-4	4-4	16-31	13,154
34	12/20 vs. NYR	T, 2-2*	7-21-6	Langkow, Selivanov	Puppa	0-4	3-4	30-39	15,288
35	12/22 vs. STL	T, 2-2*	7-21-7	Ciccarelli, Ciccarelli (gt)	Schwab (1-7), Puppa (1-15)	0-2	2-2	30-20	13,831
36	12/23 @ NYR	L, 1-4	7-22-7	Langkow	Puppa	0-4	3-4	30-33	18,200
37	12/27 vs. BOS	L, 1-3	7-23-7	Zamuner	Puppa (0-6), Schwab (3-16)	0-1	4-5	25-22	17,190
38	12/29 vs. SJ	W, 2-1	8-23-7	Andersson, Ciccarelli (p-gw)	Wilkinson	1-4	6-6	20-30	12,826
39	12/31 vs. NYR	W, 2-0	9-23-7	Zamuner (gw), Dykhuis	Schwab (0-14), Wilkinson (0-9)	0-4	4-4	24-23	13,343
40	1/2 vs. FLA	T, 2-2*	9-23-8	Selivanov, Norton (p-gt)	Wilkinson	1-3	4-5	28-27	12,642
41	1/3 vs. ANA	L, 1-4	9-24-8	Ysebaert	Wilkinson (2-12), Bierk (2-25)	0-4	4-4	25-37	14,221
42	1/7 vs. TOR	L, 2-5	9-25-8	Ciccarelli (p), Ciccarelli Bierk (2-11)	Wilkinson (3-16),	1-5	2-5	36-27	11,310
43	1/9 @ NJ	L, 1-4	9-26-8	Ciccarelli	Bierk (4-20), Wilkinson (0-7)	0-5	3-4	18-27	19,040
44	1/11 vs. PHI	L, 2-5	9-27-8	Andersson (s), Kelly (p)	Wilkinson	1-7	5-7	37-34	13,355
45	1/12 vs. MTL	L, 3-6	9-28-8	Ysebaert, Langkow, Renberg	Wilkinson (5-14), Bierk (1-17)	1-6	5-6	25-31	10,205
46	1/14 vs. NYI	L, 1-7	9-29-8	Renberg	Bierk	0-5	2-3	22-34	10,906
47	1/21 vs. WSH	L, 2-3*	9-30-8	Fitzpatrick, Wiemer	Fitzpatrick	0-4	4-4	26-30	12,175
48	1/23 @ BUF	L, 1-4	9-31-8	Marchment	Fitzpatrick	0-3	5-5	36-36	14,012
49	1/24 @ TOR	L, 2-5	9-32-8	Langkow, Andersson	Fitzpatrick	1-3	2-4	17-32	15,726
50	1/26 @ OTT	L, 1-2	9-33-8	Richer	Fitzpatrick	0-2	2-3	27-32	13,804
51	1/28 vs. CAR	L, 2-3	9-34-8	Marchment, Kelly	Fitzpatrick	0-1	3-3	30-35	10,815
52	1/31 @ FLA	L, 0-2	9-35-8	-----	Fitzpatrick	0-6	4-4	27-33	14,703
53	2/2 vs. BUF	L, 3-7	9-36-8	Zamuner, Cross (s), Peterson	Fitzpatrick (6-22), Bierk (1-10)	0-6	4-4	38-32	10,137
54	2/4 @ CAR	T, 3-3*	9-36-9	Peterson, Renberg (s), Tucker	Fitzpatrick	0-3	5-6	24-44	8,304
55	2/5 vs. DET	L, 4-5 9-37-9		Cross, Ysebaert, Bosnigore, Renberg	Fitzpatrick	0-4	1-4	28-31	16,257
56	2/7 @ WSH	W, 4-3	10-37-9	Tucker, Ysebaert, Wiemer, Richer (gw)	Fitzpatrick	0-4	4-5	22-34	19,740
57	2/25 @ WSH	W, 4-3	11-37-9	Selivanov, Tucker, Ysebaert (s), Selivanov (gw)	Fitzpatrick	1-6	8-9	18-33	12,137
58	2/26 vs. NJ	L, 1-4	11-38-9	Langkow	Fitzpatrick	0-5	5-7	22-34	12,163
59	2/28 vs. WSH	W, 5-2	12-38-9	Wilkie, Ysebaert, Hull (gw), Cross, Ysebaert (e)	Fitzpatrick	0-5	8-9	22-37	12,238
60	3/3 @ CGY	L, 1-2	12-39-9	Tucker	Fitzpatrick	0-6	1-6	26-23	15,831
61	3/4 @ EDM	L, 2-4	12-40-9	Richer (p), Richer (p)	Fitzpatrick	2-4	5-7	28-24	14,640
62	3/7 @ VAN	L, 2-5	12-41-9	Tucker, Ysebaert (p)	Fitzpatrick	1-4	5-5	30-25	15,370
63	3/9 @ COL	W, 2-1	13-41-9	Richer (p), Richer (gw)	Fitzpatrick	1-5	7-7	21-19	16,061
64	3/11 vs. EDM	L, 0-2	13-42-9	-----	Fitzpatrick	0-4	6-7	20-32	15,319
65	3/14 vs. CHI	W, 1-0	14-42-9	Selivanov (gw)	Fitzpatrick	0-3	8-8	21-37	14,834
66	3/16 @ BOS	L, 3-4*	14-43-9	Renberg (p), Selivanov, Spring	Fitzpatrick	1-3	4-5	22-27	13,705
67	3/18 vs. VAN	W, 4-2	15-43-9	Richer, Tuceker (p), Hull (gw), Richer	Fitzpatrick	1-3	3-3	23-35	13,842
68	3/21 vs. FLA	W, 5-1	16-43-9	Cullimore (p), Selivanov (p-gw), Renberg (p), Renberg (p), Renberg (s)	Fitzpatrick	4-9	8-9	30-36	13,870
69	3/25 vs. MTL	L, 1-2*	16-44-9	Richer	Fitzpatrick	0-1	5-5	21-35	15,003
70	3/26 @ STL	L, 2-3	16-45-9	Andersson, Renberg	Fitzpatrick	0-4	5-6	19-23	20,502
71	3/28 @ MTL	L, 2-8	16-46-9	Selivanov, Ysebaert	Fitzpatrick (6-23), Bierk (2-6)	0-6	5-6	18-29	21,273
72	3/30 @ NYR	W, 3-1	17-46-9	Bosnigore, Andersson (gw), Andersson	Bierk	0-6	6-6	20-24	18,200
73	4/1 @ NYI	L, 0-4	17-47-9	-----	Bierk	0-5	5-6	25-28	9,362
74	4/2 @ WSH	L, 1-4	17-48-9	Nazarov	Fitzpatrick	0-2	2-2	25-28	10,224
75	4/4 vs. PIT	L, 1-4	17-49-9	Peterson	Fitzpatrick (4-21), Bierk (0-6)	0-7	4-7	21-27	14,908
76	4/6 vs. NYI	L, 0-3	17-50-9	-----	Fitzpatrick	0-3	4-4	26-25	14,617
77	4/8 vs. PHI	L, 1-6	17-51-9	Dykhuis	Fitzpatrick	0-3	6-9	16-37	14,280
78	4/11 vs. DAL	L, 1-5	17-52-9	Peterson	Fitzpatrick (4-22), Bierk (1-5)	0-4	1-3	25-27	12,538
79	4/13 vs. OTT	L, 2-3	17-53-9	Peterson, Kubina	Fitzpatrick	0-4	4-5	29-24	12,387
80	4/15 @ PIT	L, 1-5	17-54-9	Renberg	Fitzpatrick	0-3	1-1	18-30	13,901
81	4/16 @ NYI	L, 0-4	17-55-9	-----	Bierk (4-17), Fitzpatrick (0-7)	0-2	2-3	25-24	12,625
82	4/18 vs. FLA	T, 2-2*	17-55-10	Langkow, Renberg (s-gt)	Fitzpatrick (1-14), Bierk (1-7)	1-6	4-5	35-21	14,261

* Overtime
** Shootout

+ Sellout
(p) Power Play Goal

(s) Shorthanded Goal
(x) Shootout Game-Winner

(y) Overtime Game-Winner
(EV-PS) Successful Penalty Shot

1996-1997 STATS

1996-1997 INDIVIDUAL SCORING
(32-40-10, 74 pts., 6th Atlantic Division)

PLAYERS

PLAYER	GP	G	A	PTS	PIM	+/-	PP	SH	GW	GT	S
Chris Gratton	82	30	32	62	201	-28	9	0	4	0	230
Dino Ciccarelli	77	35	25	60	116	-11	12	0	6	0	229
John Cullen	70	18	37	55	95	-14	5	0	2	1	116
Rob Zamuner	82	17	33	50	56	3	0	4	3	0	216
Roman Hamrlik	79	12	28	40	57	-29	6	0	0	1	238
Shawn Burr	74	14	21	35	106	5	1	0	3	0	128
Alex Selivanov	69	15	18	33	61	-3	3	0	4	0	187
Daymond Langkow*	79	15	13	28	35	1	3	1	1	1	170
Patrick Poulin	73	12	14	26	56	-16	2	3	1	0	124
Bill Houlder	79	4	21	25	30	16	0	0	2	0	116
Brian Bradley	35	7	17	24	16	2	1	2	1	0	93
Mikael Andersson	70	5	14	19	8	1	0	3	1	0	102
Jeff Norton (TOT)	75	2	16	18	58	-7	0	0	0	0	81
(TB)	13	0	5	5	16	0	0	0	0	0	13
(EDM)	62	2	11	13	42	-7	0	0	0	0	68
Paul Ysebaert	39	5	12	17	4	1	2	0	0	0	91
Jason Wiemer	63	9	5	14	134	-13	2	0	0	0	103
David Shaw	57	1	10	11	72	1	0	0	0	0	59
Jeff Toms*	34	2	8	10	10	2	0	0	1	0	53
Cory Cross	72	4	5	9	95	6	0	0	2	0	75
Igor Ulanov	59	1	7	8	108	2	0	0	0	1	56
Rudy Poeschek	60	0	6	6	120	-3	0	0	0	0	30
Jamie Huscroft (TOT)	52	0	5	5	151	-2	0	0	0	0	40
(TB)	13	0	1	1	34	-4	0	0	0	0	7
(CGV)	39	0	4	4	117	2	0	0	0	0	33
Brantt Myhres*	47	3	1	4	136	1	0	0	1	0	13
Brent Peterson*	17	2	0	2	4	-4	0	0	0	0	11
Corey Schwab*	31	0	1	1	10	0	0	0	0	0	0
Rick Tabaracci (TOT)	62	0	1	1	12	0	0	0	0	0	0
(TB)	55	0	1	1	12	0	0	0	0	0	0
(CGV)	7	0	0	0	0	0	0	0	0	0	0
Allan Egeland	4	0	0	0	5	-3	0	0	0	0	1
Derek Wilkinson*	5	0	0	0	0	0	0	0	0	0	0
Daren Poppa	6	0	0	0	2	0	0	0	0	0	0
Paul Brousseau*	6	0	0	0	0	-4	0	0	0	0	3
Jay Wells	21	0	0	0	13	-3	0	0	0	0	16

TRADED PLAYERS

PLAYER	GP	G	A	PTS	+/-	PIM	PP	SH	GW	GT	S
Drew Bannister (TB)	64	4	13	17	44	-21	1	0	0	0	57
Brian Bellows (TB)	7	1	2	3	0	-4	0	0	0	0	17
Aaron Gavey (TB)	16	1	2	3	12	-1	0	0	0	0	8
Craig Wolanin (TB)	15	0	0	0	8	-9	0	0	0	0	12

GOALTENDERS

GOALTENDER	GP	MIN	AVG	W	L	T	EN	SO	GA	SVS	SV%
Daren Poppa	6	325	2.58	1	1	2	1	0	14	150	.907
Rick Tabaracci (TOT)	62	3373	2.70	22	29	6	5	5	152	1570	.903
(TB)	55	3012	2.75	20	25	6	5	4	138	1415	.902
(CGV)	7	361	2.33	2	4	0	0	1	14	155	.910
Corey Schwab*	31	1462	3.04	11	12	1	2	2	74	719	.897
Derek Wilkinson*	5	169	4.26	0	2	1	1	0	12	72	.830

1996-1997 GAME-BY-GAME RESULTS

#	OPPONENT	RESULT	RECORD	SCORERS	GOALTENDER(S)	PP	PK	SF-SA	ATTEND.
1	10/5 @ PIT	W, 4-3*	1-0-0	Zamuner, Ciccarelli, Cullen, Burr (gw)	Poppa	0-5	1-1	43-24	17,204
2	10/11 @ WSH	L, 2-6	1-1-0	Gavey, Bradley	Schwab (5-30), Wilkinson (1-1)	0-7	5-7	23-31	11,796
3	10/12 @ TOR	W, 7-4	2-1-0	Burr, Selivanov, Gratton, Gratton, Bradley (gw), Cullen, Gratton (e)	Schwab	0-4	3-3	38-33	15,726
4	10/15 @ BUF	W, 4-0	3-1-0	Ciccarelli (p-gw), Ciccarelli, Bannister, Wiemer	Schwab	1-5	6-6	30-22	13,371
5	10/20 vs. NYR	W, 5-2	4-1-0	Bradley, Ciccarelli, Selivanov (gw), Hamrlik (p), Gratton (e)	Schwab	1-4	3-4	34-26	20,543*
6	10/22 @ NYI	W, 6-3	5-1-0	Selivanov, Poulin, Cullen, Ciccarelli (p-gw), Bradley (p) Bradley (s-e)	Schwab	2-3	2-3	29-16	7,081
7	10/24 vs. OTT	L, 2-5	5-2-0	Burr, Cullen	Schwab	0-5	6-6	34-28	16,286
8	10/26 vs. NJ	L, 1-4	5-3-0	Burr	Schwab	0-1	3-3	31-30	16,297
9	10/29 vs. CHI	T, 2-2*	5-3-1	Ciccarelli (p), Ciccarelli	Schwab	1-5	5-5	35-40	15,200
10	10/31 vs. PHI	L, 3-4	5-4-1	Bradley, Ciccarelli, Bellows	Schwab	0-4	5-5	28-23	14,007
11	11/2 @ NJ	L, 1-2	5-5-1	Andersson	Schwab	0-4	5-7	28-26	14,491
12	11/4 @ NYR	W, 5-3	6-5-1	Wiemer (p), Ciccarelli (p), Hamrlik Selivanov (gw), Ciccarelli (e)	Schwab	2-6	5-6	38-44	18,200
13	11/6 vs. WSH	L, 1-2	6-6-1	Bannister	Schwab	0-4	3-3	17-26	14,609



BE THE THUNDER™

#	OPPONENT	RESULT	RECORD	SCORERS	GOALTENDER(S)	PP	PK	SF-SA	ATTEND.
14	11/8 vs. PIT	T, 5-5*	6-6-2	Poulin, Ciccarelli (p), Ciccarelli, Ciccarelli (p), Cullen (p-gt)	Schwab (4-13), Wilkinson (1-20)	3-9	2-5	42-33	19,875
15	11/10 @ DET	L, 2-4	6-7-2	Peterson, Poulin (s)	Wilkinson	0-5	1-4	33-23	19,983
16	11/14 @ STL	L, 3-5	6-8-2	Peterson, Gratton (p),	Schwab (4-27), Wilkinson (1-1)	1-5	2-3	25-28	14,615
17	11/16 @ NJ	L, 3-6	6-9-2	Selivanov, Gratton (p), Zamuner	Wilkinson	1-2	1-2	28-28	18,024
18	11/19 vs. LA	W, 3-0	7-9-2	Langkow (gw), Cullen, Zamuner (s)	Schwab	0-6	5-5	34-31	16,456
19	11/23 vs. PHI	L, 1-2	7-10-2	Ciccarelli	Schwab	0-3	6-7	21-34	19,886*
20	11/25 @ MTL	L, 2-4	7-11-2	Gratton, Zamuner	Tabaracci	0-6	4-5	41-30	20,685
21	11/27 vs. BUF	L, 0-3	7-12-2	-----	Tabaracci	0-5	3-3	32-20	16,360
22	11/29 vs. DAL	L, 1-2	7-13-2	Burr	Tabaracci	0-5	1-2	30-22	17,061
23	11/30 vs. HFD	L, 3-6	7-14-2	Myhres, Burr (p), Zamuner	Schwab	1-6	3-6	28-30	16,375
24	12/4 @ ANA	L, 1-3	7-15-2	Hamrik	Tabaracci	0-3	3-3	24-38	15,838
25	12/5 @ LA	W, 2-1	8-15-2	Poulin, Selivanov (p-gw)	Tabaracci	1-3	5-6	32-29	11,610
26	12/7 @ SJ	W, 4-3	9-15-2	Selivanov, Poulin (s), Zamuner, Cross (gw)	Tabaracci	1-5	1-1	28-23	17,442
27	12/12 vs. EDM	T, 2-2*	9-15-3	Zamuner, Hamrik (p-gt)	Tabaracci	1-6	0-2	44-34	13,925
28	12/14 vs. NYI	W, 4-1	10-15-3	Gratton (p), Burr (gw), Selivanov, Gratton	Tabaracci	3-6	3-3	36-18	16,230
29	12/16 @ MTL	W, 4-2	11-15-3	Cullen, Gratton, Andersson (gw), Gratton (e)	Tabaracci	0-3	4-4	41-24	20,240
30	12/18 @ BUF	L, 3-5	11-16-3	Hamrik, Ciccarelli, Bannister	Tabaracci	0-3	2-2	32-25	13,549
31	12/19 @ BOS	L, 0-3	11-17-3	-----	Tabaracci	0-4	5-5	34-25	14,636
32	12/21 @ HFD	L, 5-6*	11-18-3	Ciccarelli (p), Bradley, Cullen, Poulin (p), Langkow	Schwab (3-13), Tabaracci (3-22)	2-5	5-7	32-35	12,082
33	12/23 vs. WSH	L, 1-3	11-19-3	Langkow	Tabaracci	0-2	4-5	24-34	17,536
34	12/26 vs. FLA	T, 3-3*	11-19-4	Poulin (p), Langkow, Langkow (s)	Tabaracci	1-4	3-4	34-38	20,150*
35	12/28 vs. MTL	T, 4-4*	11-19-5	Ciccarelli (p), Selivanov, Toms, Cullen (p)	Tabaracci	2-3	4-6	34-33	18,779
36	12/31 vs. NYR	W, 4-2	12-19-5	Gratton (p), Selivanov, Cullen (p-gw), Hamrik (e)	Tabaracci	2-3	3-4	33-27	19,807*
37	1/3 vs. ANA	W, 3-2	13-19-5	Ciccarelli (p), Langkow, Gratton (gw)	Tabaracci	1-2	3-3	38-26	17,769
38	1/4 @ PIT	L, 3-7	13-20-5	Gratton, Langkow, Bannister (p)	Tabaracci (2-4), Schwab (5-20)	1-4	3-5	31-24	17,270
39	1/6 @ OTT	W, 4-3	14-20-5	Selivanov, Langkow, Burr, Houlder (gw)	Tabaracci	0-3	4-5	26-25	11,329
40	1/8 @ NYR	W, 4-3	15-20-5	Gratton (p), Zamuner, Burr, Poulin (gw)	Tabaracci	1-3	1-2	31-35	18,200
41	1/9 @ PHI	W, 3-1	16-20-5	Poulin, Ciccarelli (gw), Poulin (e)	Schwab	0-4	6-6	31-31	19,106
42	1/11 vs. NYI	T, 4-4*	16-20-6	Zamuner, Andersson, Cullen, Ulanov (gt)	Tabaracci	0-2	1-5	36-26	19,783*
43	1/13 @ CHI	W, 2-0	17-20-6	Cullen (gw), Zamuner	Tabaracci	0-3	0-5	26-27	17,820
44	1/15 @ COL	L, 2-4	17-21-6	Ysebaert, Langkow (p)	Tabaracci	1-5	4-6	29-33	16,061
45	1/21 vs. COL	W, 3-2*	18-21-6	Selivanov, Gratton, Houlder (p)	Tabaracci	0-5	2-2	42-17	18,808
46	1/25 @ FLA	L, 2-3	18-22-6	Burr, Houlder	Tabaracci (3-12), Schwab (0-6)	0-3	2-2	30-18	14,703
47	1/27 @ OTT	L, 3-5	18-23-6	Burr, Burr, Hamrik	Tabaracci	1-4	7-8	27-31	13,283
48	1/30 vs. MTL	L, 1-4	18-24-6	Cullen	Schwab	0-3	4-4	31-36	17,328
49	2/1 vs. BOS	L, 0-3	18-25-6	-----	Tabaracci	0-5	3-3	25-27	17,517
50	2/4 @ PHX	W, 2-0	19-25-6	Gratton (gw), Wiemer	Tabaracci	0-2	4-4	19-21	14,403
51	2/5 @ DAL	L, 0-4	19-26-6	-----	Tabaracci	0-0	0-1	28-31	15,568
52	2/8 vs. BUF	L, 1-3	19-27-6	Hamrik	Tabaracci	1-5	3-4	32-25	18,382
53	2/12 @ FLA	L, 2-5	19-28-6	Cross, Ciccarelli	Tabaracci	0-4	5-7	22-34	14,703
54	2/14 @ WSH	L, 4-5*	19-29-6	Ciccarelli, Cullen, Houlder, Ysebaert (p)	Puppa (4-18), Tabaracci (1-6)	1-4	3-5	25-24	18,130
55	2/15 vs. WSH	W, 4-1	20-29-6	Ciccarelli, Cross (gw), Poulin, Wiemer (p)	Tabaracci	1-5	10-10	24-39	17,656
56	2/17 vs. DET	T, 3-3*	20-29-7	Shaw, Zamuner, Langkow (gt)	Tabaracci	0-4	4-5	29-35	19,579
57	2/20 vs. PHI	W, 5-2	21-29-7	Langkow (p), Gratton, Ciccarelli (gw), Hamrik, Wiemer (e)	Tabaracci	1-6	6-7	40-30	18,401
58	2/22 vs. NJ	W, 3-1	22-29-7	Selivanov (p), Gratton (gw), Ciccarelli (e)	Tabaracci	1-3	3-3	25-26	15,002
59	2/23 vs. SJ	W, 4-3	23-29-7	Wiemer, Hamrik, Wiemer, Myhres (gw)	Tabaracci (2-11), Schwab (1-15)	0-4	5-5	33-26	15,580
60	2/25 vs. STL	W, 3-2	24-29-7	Andersson, Langkow, Ciccarelli (p-gw)	Tabaracci	1-3	3-3	29-35	16,439
61	2/27 @ BOS	L, 2-6	24-30-7	Langkow, Gratton	Tabaracci (3-13), Schwab (3-17)	0-5	3-4	33-30	14,589
62	3/1 vs. OTT	W, 2-0	25-30-7	Gratton (p-gw), Ciccarelli	Tabaracci	1-7	5-5	30-24	19,517
63	3/4 @ NYI	W, 6-3	26-30-7	Ciccarelli, Gratton, Cullen (p), Zamuner (gw), Ciccarelli, Gratton (e)	Tabaracci	1-4	4-4	28-31	10,253
64	3/6 vs. PHX	L, 0-5	26-31-7	-----	Tabaracci (4-22), Schwab (1-12)	0-3	3-5	30-34	15,335
65	3/8 vs. BOS	L, 4-6	26-32-7	Ysebaert, Ciccarelli (p), Hamrik (p), Langkow (p)	Tabaracci	3-8	5-5	34-27	16,138
66	3/9 vs. CGY	W, 2-1*	27-32-7	Hamrik (p), Zamuner (gw)	Schwab	1-5	5-5	34-45	15,636
67	3/13 vs. NYI	L, 0-3	27-33-7	-----	Schwab (3-13), Tabaracci (0-19)	0-5	4-5	24-32	17,414
68	3/15 vs. VAN	L, 2-5	27-34-7	Ciccarelli, Wiemer	Tabaracci	0-6	6-6	39-48	16,747
69	3/16 vs. TOR	L, 1-3	27-35-7	Myhres	Tabaracci	0-4	2-2	40-25	16,843
70	3/19 @ EDM	L, 1-3	27-36-7	Zamuner (s)	Tabaracci	0-4	4-5	34-25	15,089
71	3/21 @ CGY	W, 4-3*	28-36-7	Gratton (p), Selivanov, Burr, Toms (gw)	Tabaracci (3-17), Schwab (0-8)	1-5	2-3	37-25	17,278
72	3/22 @ VAN	L, 2-3	28-37-7	Gratton, Cullen	Schwab (2-6), Tabaracci (1-16)	0-2	1-4	32-22	16,740
73	3/25 vs. OTT	W, 5-0	29-37-7	Selivanov (gw), Ysebaert, Poulin (s), Cullen, Ciccarelli (p)	Tabaracci	1-4	7-7	24-28	17,873
74	3/27 @ HFD	L, 2-5	29-38-7	Cullen (p), Andersson (s)	Tabaracci	1-6	5-6	42-36	19,984*
75	3/29 @ FLA	T, 1-1*	29-38-8	Zamuner (s)	Puppa	0-2	3-3	20-29	14,703
76	4/1 @ PHI	T, 1-1*	29-38-9	Gratton	Puppa	0-5	1-6	23-33	19,681
77	4/4 @ NJ	L, 0-3	29-39-9	-----	Puppa	0-2	1-2	26-26	19,040
78	4/5 @ NYI	W, 3-2	30-39-9	Gratton (p), Ciccarelli, Burr (gw)	Tabaracci	1-4	5-5	29-18	16,297
79	4/8 vs. NJ	T, 2-2*	30-39-10	Wiemer, Cross	Tabaracci	0-5	6-6	39-36	17,768
80	4/10 vs. PIT	W, 4-3	31-39-10	Ysebaert (p), Gratton (p), Zamuner, Ciccarelli (gw) Schwab (0-17)	Puppa (3-21),	2-3	2-3	40-38	20,687*
81	4/11 @ NYR	W, 4-2	32-39-10	Ciccarelli, Langkow, Zamuner (s-gw), Gratton (e)	Tabaracci	0-2	2-3	33-27	18,200
82	4/13 @ HFD	L, 1-2	32-40-10	Ciccarelli	Tabaracci	0-2	3-3	39-23	14,660

* Overtime
 ** Shootout

+ Sellout
 (p) Power Play Goal

(s) Shorthanded Goal
 (x) Shootout Game-Winner

(y) Overtime Game-Winner
 (EV-PS) Successful Penalty Shot

1995-1996 STATS

1995-1996 INDIVIDUAL SCORING
(38-32-12, 88 pts., 6th Atlantic Division, Conf. Quarterfinals)

PLAYERS

PLAYER	GP	G	A	PTS	PIM	+/-	PP	SH	GW	GT	S
Brian Bradley	75	23	56	79	77	-11	9	0	5	0	189
Roman Hamrlik	82	16	49	65	103	-24	12	0	2	3	281
Alex Selivanov	79	31	21	52	93	3	13	0	5	2	215
Petr Klima	67	22	30	52	68	-25	8	0	3	2	164
John Cullen	76	16	34	50	85	1	8	0	3	0	152
Brian Bellows	79	23	26	49	39	-14	13	0	4	0	190
Chris Gratton	82	17	21	38	105	-13	7	0	3	0	183
Rob Zamuner	72	15	20	35	62	11	0	3	4	0	152
Paul Ysebaert	55	16	15	31	16	-19	4	1	1	0	135
Shawn Burr	81	13	15	28	119	4	1	0	2	0	122
Bill Houlder	61	5	23	28	22	1	3	0	0	1	90
Mikael Andersson	64	8	11	19	2	0	0	0	1	0	104
Jason Wiemer	66	9	9	18	81	-9	4	0	1	0	89
Patrick Poulin (TOT)	46	7	9	16	16	7	1	0	0	1	51
(TB)	8	0	1	1	0	0	0	0	0	0	11
(CHI)	38	7	8	15	16	7	1	0	0	1	40
Cory Cross	75	2	14	16	66	4	0	0	0	0	57
Aaron Gavey*	73	8	4	12	56	-6	1	1	2	0	65
Michel Petit (TOT)	54	4	8	12	135	-11	0	0	1	0	68
(TB)	45	4	7	11	108	-10	0	0	1	0	56
(LA)	9	0	1	1	27	-1	0	0	0	0	12
Igor Ulanov (TOT)	64	3	9	12	116	11	0	0	1	0	37
(TB)	11	2	1	3	24	-1	0	0	1	0	13
(CHI)	53	1	8	9	92	12	0	0	0	0	24
David Shaw	66	1	11	12	64	5	0	0	0	0	90
John Tucker	63	3	7	10	18	-8	0	1	0	0	53
Rudy Poeschek	57	1	3	4	88	-2	0	0	0	0	36
Adrien Plavsic	7	1	2	3	6	5	0	0	0	0	4
Daymond Langkow*	4	0	1	5	0	-1	0	0	0	0	4
Drew Bannister*	13	0	1	1	4	-1	0	0	0	0	10
Daren Puppa	57	0	1	1	4	0	0	0	0	0	0
Jeff Toms*	1	0	0	0	0	0	0	0	0	0	1
Derek Wilkinson*	4	0	0	0	2	0	0	0	0	0	0
Allan Egeland*	5	0	0	0	2	0	0	0	0	0	1
J.C. Bergeron	12	0	0	0	0	0	0	0	0	0	0
Chris LiPuma	21	0	0	0	13	-7	0	0	0	0	8
Jeff Reese	26	0	0	0	0	0	0	0	0	0	0

TRADED PLAYERS

PLAYER	GP	G	A	PTS	+/-	PIM	PP	SH	GW	GT	S
Eric Charron (TB)	14	0	0	0	18	-6	0	0	0	0	11
Enrico Ciccone (TB)	55	2	3	5	258	-4	0	0	0	0	48
Steven Finn (TB)	16	0	0	0	24	-6	0	0	0	0	12
Bob Halkidis (TB)	3	0	0	0	7	-1	0	0	0	0	0

GOALTENDERS

GOALTENDER	GP	MIN	AVG	W	L	T	EN	SO	GA	SVS	SV%
Daren Puppa	57	3189	2.46	29	18	9	2	5	131	1605	.918
Jeff Reese (TOT)	26	1269	3.22	9	10	1	2	1	69	634	.893
(TB)	19	994	3.26	7	7	1	2	0	54	464	.894
(HFO)	7	275	3.05	2	3	0	0	1	14	170	.919
J.C. Bergeron	12	595	4.24	2	6	2	2	0	42	250	.832
Derek Wilkinson*	4	200	4.50	0	3	0	0	0	15	105	.857

1995-1996 GAME-BY-GAME RESULTS

#	OPPONENT	RESULT	RECORD	SCORERS	GOALTENDER(S)	PP	PK	SF-SA	ATTEND.
1	10/7 vs. CGY	T, 3-3*	0-0-1	Klima (p), Gratton (p), Selivanov (p)	Puppa	3-8	5-6	32-24	22,735
2	10/12 vs. MTL	W, 3-1	1-0-1	Klima (p), Klima (gw), Cullen	Puppa	1-9	9-10	30-35	15,139
3	10/14 @ WSH	L, 0-2	1-1-1	-----	Bergeron	0-7	5-5	21-27	9,223
4	10/15 vs. OTT	L, 4-7	1-2-1	Burr, Selivanov, Klima (p), Cullen (p)	Puppa	2-6	4-7	34-32	13,488
5	10/17 @ WPG	L, 2-5	1-3-1	Ysebaert, Gratton	Bergeron (4-20), Puppa (1-1)	0-4	2-3	36-21	6,770
6	10/19 @ CHI	W, 4-1	2-3-1	Selivanov, Gratton (p-gw), Ysebaert, Gratton	Puppa	1-6	6-7	24-25	16,197
7	10/21 @ DAL	T, 3-3*	2-3-2	Gavey (s), Gratton (p), Houlder (gt)	Puppa	1-4	8-9	38-30	16,789
8	10/26 vs. NYR	T, 4-4*	2-3-3	Bellows (p), Selivanov, Bellows (p), Selivanov (p)	Puppa	3-7	7-7	32-46	19,417
9	10/28 vs. WSH	L, 2-4	2-4-3	Burr, Cross	Puppa	0-8	8-9	26-30	19,606
10	10/31 @ PHI	T, 2-2*	2-4-4	Bradley, Klima (p-gt)	Puppa	1-5	2-9	29-43	16,936
11	11/1 @ PIT	L, 0-10	2-5-4	-----	Bergeron (17-27), Puppa (0-0)	0-6	2-7	27-27	15,084
12	11/3 vs. NYI	W, 5-3	3-5-4	Burr, Ysebaert (p), Klima (p), Bellows (gw), Klima (e)	Puppa	2-2	4-6	23-25	9,073
13	11/5 @ FLA	L, 1-4	3-6-4	Selivanov	Puppa	0-4	4-4	26-33	11,252
14	11/8 @ NYR	L, 4-5	3-7-4	Bellows (p), Hamrlik (p), Selivanov (p), Zamuner	Wilkinson	3-8	5-6	27-34	18,200
15	11/10 vs. EDM	L, 3-4*	3-8-4	Bradley (p), Ysebaert (p), Bellows (p)	Wilkinson	3-6	6-6	34-37	20,361
16	11/12 vs. BUF	L, 4-6	3-9-4	Burr, Klima, Bellows, Selivanov (p)	Wilkinson	1-4	5-6	34-34	16,656



BE THE THUNDER™

#	OPPONENT	RESULT	RECORD	SCORERS	GOALTENDER(S)	PP	PK	SF-SA	ATTEND.
17	11/14 vs. BOS	W, 5-3	4-9-4	Gratton, Ysebaert, Selivanov, Burr (gw), Selivanov	Puppa	0-3	3-3	35-29	17,685
18	11/16 vs. TOR	L, 4-5*	4-10-4	Bradley, Bellows (p), Ysebaert, Gratton (p)	Puppa	2-7	7-7	37-34	15,042
19	11/18 vs. VAN	W, 5-4*	5-10-4	Hamrik (p), Bradley (p), Ysebaert (p), Selivanov (p), Klima (gw)	Puppa	4-8	3-4	31-47	15,528
20	11/22 vs. NJ	W, 3-1	6-10-4	Bradley, Klima (gw), Gratton (p)	Puppa	1-4	8-9	26-29	16,243
21	11/24 @ WSH	W, 2-1	7-10-4	Burr, Ysebaert (gw)	Puppa	0-2	4-4	27-15	15,117
22	11/25 @ NYI	W, 2-1	8-10-4	Tucker (s), Bellows (p-gw)	Puppa	1-4	6-6	38-30	11,871
23	11/27 vs. LA	W, 2-0	9-10-4	Selivanov (gw), Selivanov	Puppa	0-2	4-4	40-45	16,415
24	11/29 vs. HFD	T, 2-2*	9-10-5	Houlder, Hamrik (p-gt)	Puppa [2-12], Bergeron [0-22]	1-7	4-5	35-34	15,203
25	12/1 @ NJ	L, 1-5	9-11-5	Selivanov	Bergeron	0-4	4-5	25-27	14,289
26	12/3 vs. PIT	L, 4-5	9-12-5	Hamrik (p), Ysebaert, Selivanov, Zamuner	Bergeron	1-8	3-4	36-22	16,466
27	12/6 vs. ANA	W, 2-1	10-12-5	Hamrik (p), Selivanov (p-gw)	Bergeron	2-6	7-7	43-18	17,260
28	12/8 vs. BOS	W, 3-1	11-12-5	Klima (p), Gavey (p-gw), Ysebaert	Reese	2-5	4-4	33-25	16,285
29	12/11 @ BUF	W, 6-1	12-12-5	Burr (p), Zamuner (s-gw), Ysebaert (p), Gratton	Reese	3-7	0-9	37-22	5,442
30	12/13 @ HFD	W, 3-2	13-12-5	Bradley, Klima, Petit (gw)	Reese	0-4	7-7	30-22	7,547
31	12/14 @ PHI	L, 0-4	13-13-5	-----	Reese	0-5	6-7	18-31	17,163
32	12/16 vs. FLA	L, 2-7	13-14-5	Ysebaert (s), Ysebaert	Reese	0-3	5-8	27-37	16,241
33	12/19 vs. WPG	W, 6-3	14-14-5	Bradley (p), Cross, Gavey, Gratton (p-gw), Gavey, Cullen	Reese	2-9	5-7	43-23	16,581
34	12/21 vs. NJ	T, 2-2*	14-14-6	Ysebaert, Hamrik (gt)	Reese	0-4	5-6	36-25	18,878
35	12/23 @ BOS	L, 5-7	14-15-6	Wiemer, Selivanov (p), Zamuner, Klima, Hamrik (p)	Reese [5-22], Bergeron [1-12]	2-5	4-6	24-35	17,565
36	12/28 vs. MTL	W, 3-1	15-15-6	Cullen, Bellows (p-gw), Zamuner (e)	Reese [0-3], Bergeron [1-24]	1-4	5-5	26-27	26,415*
37	12/31 @ OTT	W, 3-0	16-15-6	Bradley (p-gw), Hamrik, Zamuner (e)	Puppa	1-5	0-6	26-18	8,522
38	1/2 @ CGY	L, 0-10	16-16-6	-----	Puppa [4-12], Bergeron [6-16]	0-6	2-5	32-28	16,893
39	1/3 @ EDM	W, 5-0	17-16-6	Cullen (p-gw), Klima, Klima, Petit, Zamuner	Puppa	1-3	5-5	39-28	9,914
40	1/6 @ VAN	L, 2-9	17-17-6	Klima, Klima (p) Bergeron [5-17]	Puppa [4-18],	1-4	4-5	26-35	17,522
41	1/8 @ MTL	T, 3-3*	17-17-7	Selivanov, Bellows (p), Selivanov (gt)	Bergeron	1-3	3-4	28-19	16,332
42	1/13 vs. OTT	W, 4-1	18-17-7	Klima, Selivanov (p-gw), Bradley, Zamuner (s)	Puppa	1-4	1-5	41-24	21,829
43	1/15 @ NYI	L, 2-3	18-18-7	Selivanov (p), Bellows (p)	Puppa	2-7	4-5	28-40	11,428
44	1/17 vs. SJ	W, 6-4	19-18-7	Selivanov (p), Gavey, Andersson, Andersson, Bradley (gw), Gavey	Puppa	1-3	4-5	31-34	18,546
45	1/22 @ MTL	W, 4-1	20-18-7	Petit, Bradley (p-gw), Petit, Andersson	Puppa	1-4	7-7	26-39	16,365
46	1/25 @ BOS	L, 3-4	20-19-7	Cullen, Shaw, Hamrik (p)	Puppa	1-2	1-2	32-31	17,382
47	1/27 @ STL	L, 1-2	20-20-7	Gratton	Puppa	0-5	5-5	24-35	18,862
48	1/31 vs. PIT	W, 4-1	21-20-7	Bradley, Cullen (gw), Cullen (p), Gratton	Puppa	1-5	4-5	37-24	24,345
49	2/3 vs. FLA	L, 3-5	21-21-7	Houlder (p), Zamuner (s), Cullen	Reese	1-5	3-6	29-24	20,828
50	2/4 @ BUF	W, 5-2	22-21-7	Wiemer (p), Cullen (p), Gratton (gw), Burr, Zamuner	Puppa	2-6	5-6	33-28.1	4,244
51	2/7 @ COL	T, 4-4*	22-21-8	Selivanov, Cullen (p), Andersson, Klima	Puppa	1-4	4-5	22-38	16,061
52	2/10 vs. DET	L, 2-3*	22-22-8	Wiemer (p), Andersson	Puppa	1-5	2-4	30-22	22,636
53	2/11 vs. NYR	L, 2-6	22-23-8	Klima, Bellows	Reese	0-5	507	30-27	22,708
54	2/13 vs. STL	L, 2-3	22-24-8	Wiemer (p), Bradley (p)	Puppa	2-4	3-3	20-39	14,656
55	2/15 vs. COL	W, 4-2	23-24-8	Klima, Bellows, Selivanov (gw), Gratton (p)	Reese	1-4	5-5	39-24	15,137
56	2/17 vs. PHI	W, 5-2	24-24-8	Bradley, Hamrik (p), Zamuner (gw), Burr, Bradley	Reese	1-5	5-5	29-26	21,007
57	2/19 vs. DAL	W, 4-2	25-24-8	Hamrik (p), Andersson, Zamuner (gw), Bradley (e)	Puppa	1-4	6-6	37-31	16,968
58	2/21 @ TOR	W, 3-2*	26-24-8	Houlder (p), Zamuner, Bellows (gw)	Puppa	1-5	4-4	47-31	15,746
59	2/23 @ NYI	W, 3-2*	27-24-8	Cullen (p), Cullen, Zamuner (gw)	Puppa	1-10	5-5	43-21	11,776
60	2/24 @ DET	L, 0-2	27-25-8	-----	Reese	0-2	4-5	25-29	19,983
61	2/28 @ LA	W, 5-1	28-25-8	Burr, Bradley (gw), Gratton, Plavsic, Ciccone	Puppa	0-1	4-4	35-32	11,405
62	3/1 @ SJ	W, 7-3	29-25-8	Bellows, Bellows (p), Wiemer (p), Wiemer (gw), Wiemer, Bellows, Tucker	Puppa	2-3	2-3	34-23	17,190
63	3/3 @ ANA	T, 2-2*	29-25-9	Houlder (p), Bradley (p)	Puppa	2-5	1-5	23-23	17,174
64	3/5 vs. CHI	W, 2-0	30-25-9	Hamrik (gw), Hamrik (p)	Puppa	1-7	4-4	30-20	19,008
65	3/7 vs. NYR	W, 5-2	31-25-9	Bellows, Bellows (p), Tucker	Reese [2-19], Wilkinson [0-7]	2-5	3-5	33-26	18,090
66	3/10 vs. WSH	W, 1-0	32-25-9	Cullen (gw)	Puppa	0-3	2-2	18-28	21,323
67	3/13 @ PHI	T, 1-1*	32-25-10	Burr	Puppa	0-6	7-8	24-43	17,380
68	3/15 @ NJ	L, 0-5	32-26-10	-----	Puppa [4-21], Reese [1-17]	0-2	0-2	32-38	18,328
69	3/17 @ OTT	L, 0-5	32-27-10	-----	Puppa [3-11], Reese [2-15]	0-6	7-9	30-26	15,102
70	3/18 @ HFD	L, 3-6	32-28-10	Bradley (p), Cullen, Wiemer	Reese	1-3	4-5	39-42	11,440
71	3/21 vs. WSH	T, 3-3*	32-28-11	Ysebaert, Selivanov, Selivanov (gt)	Puppa	0-5	4-4	22-34	17,737
72	3/23 vs. FLA	W, 4-2	33-28-11	Klima (p), Selivanov (p), Bradley (gw), Poeschek (e)	Puppa	2-4	2-3	34-22	21,035
73	3/26 vs. NJ	L, 4-6	33-29-11	Wiemer, Burr, Bradley (p), Bradley	Puppa	1-4	0-1	38-34	18,200
74	3/30 @ FLA	W, 2-1	34-29-11	Zamuner, Ulanov (gw)	Puppa	0-2	4-4	31-27	14,703
75	3/31 @ WSH	T, 1-1*	34-29-12	Hamrik (gt)	Puppa	0-3	4-4	24-24	18,130
76	4/3 vs. HFD	W, 4-2	35-29-12	Ulanov, Gavey, Andersson (gw), Hamrik (p)	Puppa	1-4	2-3	40-36	22,576
77	4/5 vs. BUF	L, 3-4	35-30-12	Bellows (p), Gratton, Andersson	Puppa	1-4	4-5	43-22	22,523
78	4/6 @ PIT	L, 1-2	35-31-12	Bellows	Puppa	0-4	3-3	40-28	17,321
79	4/8 vs. NYI	W, 4-3	36-31-12	Gratton, Selivanov, Bellows, Gavey (gw)	Puppa	0-5	3-3	29-26	20,825
80	4/10 @ FLA	W, 2-1	37-31-12	Bradley (p), Hamrik (gw)	Puppa	2-6	7-8	22-26	14,703
81	4/12 @ NYR	W, 3-2	38-31-12	Ysebaert, Selivanov (p), Selivanov (gw)	Puppa	1-4	0-4	29-24	18,200
82	4/14 vs. PHI	L, 1-3	38-32-12	Selivanov (p)	Reese	1-4	3-3	29-34	23,897

* Overtime
 ** Shootout

+ Sellout
 (p) Power Play Goal

(s) Shorthanded Goal
 (x) Shootout Game-Winner

(y) Overtime Game-Winner
 (EV-PS) Successful Penalty Shot

1994-1995 STATS

1994-1995 INDIVIDUAL SCORING
(17-28-3, 37 pts., 6th Atlantic Division)

PLAYERS

PLAYER	GP	G	A	PTS	PIM	+/-	PP	SH	GW	GT	S
Brian Bradley	46	13	27	40	42	-6	3	0	2	0	111
Paul Ysebaert (TOT)	44	12	16	28	18	3	0	0	1	0	93
(TB)	29	8	11	19	12	-1	0	0	0	0	70
(CHI)	15	4	5	9	6	4	0	0	1	0	23
Chris Gratton	46	7	20	27	89	-2	2	0	0	0	91
Petr Klima	47	13	13	26	26	-13	4	0	3	0	75
John Tucker	46	12	13	25	14	-10	2	0	1	0	81
Roman Hamrlik	48	12	11	23	86	-18	7	1	2	0	134
Alexander Semak (TOT)	41	7	11	18	25	-7	0	0	1	0	71
(TB)	22	5	5	10	12	-3	0	0	1	0	39
(NJ)	19	2	6	8	13	-4	0	0	0	0	32
Alex Selivanov*	43	10	6	16	14	-2	4	0	3	0	94
Rob Zamuner	43	9	6	15	24	-3	0	3	1	0	74
Marc Bureau	48	2	12	14	30	-8	0	1	0	1	72
Mikael Andersson	36	4	7	11	4	-3	0	0	0	0	36
Enrico Ciccone	41	2	4	6	225	3	0	0	0	0	43
Marc Bergevin	44	2	4	6	51	-6	0	1	0	0	32
Cory Cross*	43	1	5	6	41	-6	0	0	1	0	35
Bob Halkidis (TOT)	31	1	4	5	46	-10	0	0	0	0	25
(TB)	27	1	3	4	40	-12	0	0	0	0	25
(DET)	4	0	1	1	6	2	0	0	0	0	0
Jason Wiemer*	36	1	4	5	44	-2	0	0	0	0	10
Eric Charron*	45	1	4	5	26	1	0	0	0	0	33
Adrien Plavsic (TOT)	18	2	2	4	8	8	0	0	0	0	35
(TB)	15	2	1	3	4	5	0	0	0	0	24
(VAN)	3	0	1	1	4	3	0	0	0	0	11
Brantt Myhres*	15	2	0	2	81	-2	0	0	1	0	4
Rudy Poeschek	25	1	1	2	92	0	0	0	0	0	14
Ben Hankinson* (TOT)	26	0	2	2	13	-5	0	0	0	0	26
(TB)	18	0	2	2	6	1	0	0	0	0	18
(NJ)	8	0	0	0	7	-6	0	0	0	0	8
Brent Gretzky*	3	0	1	1	0	-2	0	0	0	0	1
Daren Poppa	36	0	1	1	2	0	0	0	0	0	0
Gerard Gallant	1	0	0	0	0	0	0	0	0	0	1
Chris LiPuma	1	0	0	0	0	2	0	0	0	0	1
J.C. Bergeron	17	0	0	0	2	0	0	0	0	0	0

TRADED PLAYERS

PLAYER	GP	G	A	PTS	+/-	PIM	PP	SH	GW	GT	S
Shawn Chambers (TB)	24	2	12	14	6	0	1	0	0	0	44
Danton Cole (TB)	26	3	3	6	6	-1	1	0	0	0	56
Jim Cummins (TB)	10	1	0	1	41	-3	0	0	1	0	3
Denis Savard (TB)	31	6	11	17	10	-6	1	0	1	0	56
Rich Sutter (TB)	4	0	0	0	0	0	0	0	0	0	3

GOALTENDERS

GOALTENDER	GP	MIN	AVG	W	L	T	EN	SO	GA	SVS	SV%
Daren Poppa	36	2013	2.68	14	19	2	4	1	90	946	.905
J.C. Bergeron	17	883	3.33	3	9	1	1	1	49	374	.869



1994-1995 GAME-BY-GAME RESULTS

#	OPPONENT	RESULT	RECORD	SCORERS	GOALTENDER(S)	PP	PK	SF-SA	ATTEND.
1	1/20 vs. PIT	L, 3-5	0-1-0	Selivanov, Poeschek, Bergevin (s)	Puppa	0-0	0-0	33-30	26,387*
2	1/22 vs. BUF	L, 2-5	0-2-0	Klima, Cole (p)	Bergeron	1-5	4-5	27-19	22,952
3	1/25 vs. FLA	W, 3-2	1-2-0	Tucker, Bradley (p), Hamrik (s-gw)	Puppa	1-5	2-4	29-28	20,277
4	1/26 @ FLA	L, 2-4	1-3-0	Klima, Cole	Puppa	0-2	2-3	35-22	13,147
5	1/28 @ NYI	W, 4-1	2-3-0	Tucker, Bradley (gw), Klima, Klima	Puppa	1-4	6-6	22-24	11,808
6	1/31 vs. MTL	W, 4-1	3-3-0	Zamuner, Hamrik (gw), Gratton, Tucker (e)	Puppa	0-3	4-5	30-20	15,411
7	2/2 @ NYR	T, 3-3*	3-3-1	Klima, Hamrik, Bureau (s-gt)	Puppa	0-5	3-3	28-29	18,200
8	2/4 @ PIT	L, 3-6	3-4-1	Tucker, Hamrik (p), Chambers	Bergeron	1-3	2-3	40-25	15,716
9	2/5 @ BUF	L, 1-2	3-5-1	Klima	Puppa	0-5	4-4	16-32	13,133
10	2/7 vs. NYI	W, 5-2	4-5-1	Gratton, Zamuner (s), Selivanov (gw), Bergevin, Hamrik	Puppa	0-5	6-7	16-32	16,036
11	2/10 vs. HFD	W, 4-3	5-5-1	Bradley, Andersson, Selivanov, Klima (p-gw)	Puppa	1-2	4-4	18-36	16,639
12	2/11 vs. NYR	L, 2-3	5-6-1	Klima, Andersson	Puppa	0-5	4-4	25-15	26,095*
13	2/14 vs. PHI	L, 2-5	5-7-1	Ciccone, Klima	Puppa	0-3	2-3	37-29	16,699
14	2/17 vs. OTT	L, 1-2	5-8-1	Cole	Puppa	0-6	3-3	40-25	16,131
15	2/18 vs. BOS	W, 3-1	6-8-1	Hamrik (p), Cummins (gw), Zamuner (e)	Puppa	1-4	3-4	19-25	24,875
16	2/20 vs. NYR	L, 1-3	6-9-1	Tucker	Puppa	0-2	2-2	15-18	24,224
17	2/23 @ NYI	W, 4-1	7-9-1	Zamuner, Klima (p-gw), Savard, Savard (e)	Puppa	1-3	3-4	21-28	10,773
18	2/24 @ PIT	W, 4-2	8-9-1	Bradley, Savard, Savard (gw), Bradley (p-e)	Bergeron	1-3	4-6	27-24	16,701
19	2/26 @ WSH	T, 1-1*	8-9-2	Ciccone	Puppa	0-0	3-3	17-23	12,391
20	3/1 @ QUE	L, 2-8	8-10-2	Tucker, Chambers (p)	Puppa (6-23), Bergeron (2-5)	1-6	1-3	29-28	13,131
21	3/2 @ OTT	W, 3-2*	9-10-2	Halkidis, Bradley, Bradley (gw)	Puppa	0-1	5-5	31-34	9,114
22	3/4 @ HFD	L, 2-3*	9-11-2	Tucker, Tucker	Puppa	0-2	3-3	25-29	9,151
23	3/7 vs. PHI	L, 3-4	9-12-2	Klima (p), Myhres, Ysebaert	Puppa	1-3	5-5	26-37	21,827
24	3/10 vs. NJ	L, 2-3	9-13-2	Tucker, Hamrik	Puppa	0-6	7-8	27-28	23,649
25	3/12 @ WSH	L, 1-3	9-14-2	Klima (p)	Bergeron	1-4	3-4	23-32	11,493
26	3/13 vs. WSH	L, 0-3	9-15-2	-----	Puppa	0-4	6-7	16-32	17,094
27	3/18 @ NJ	W, 2-1	10-15-2	Selivanov (p), Tucker (gw)	Puppa	1-3	5-5	32-22	17,690
28	3/19 @ BUF	W, 6-1	11-15-2	Gratton (p), Selivanov (p-gw), Savard (p), Selivanov (p), Hamrik (p), Bradley	Puppa	5-7	5-6	39-25	15,508
29	3/24 vs. BOS	L, 3-4*	11-16-2	Bureau, Selivanov, Savard	Puppa	0-3	0-1	26-30	24,464
30	3/27 vs. MTL	W, 3-2*	12-16-2	Hamrik (p), Bradley,	Puppa	1-5	3-4	31-31	15,959
31	3/29 vs. WSH	L, 2-4	12-17-2	Hamrik (p), Gratton (p)	Puppa (3-16), Bergeron (1-13)	2-6	3-5	26-29	14,926
32	3/31 vs. HFD	W, 2-0	13-17-2	Selivanov (gw), Andersson	Puppa	0-1	4-4	26-25	17,961
33	4/2 vs. FLA	L, 1-4	13-18-2	Ysebaert	Puppa	0-1	3-3	27-27	21,557
34	4/4 @ NJ	T, 1-1*	13-18-3	Semak	Bergeron	0-1	2-2	26-26	13,735
35	4/6 @ PHI	L, 4-5	13-19-3	Zamuner, Semak, Andersson, Hamrik (p)	Bergeron	1-2	2-3	22-30	17,245
36	4/8 @ BOS	L, 1-5	13-20-3	Semak	Puppa (2-8), Bergeron (3-19)	0-4	3-4	18-27	14,448
37	4/9 @ HFD	W, 3-0	14-20-3	Semak (gw), Ysebaert, Gratton (e)	Bergeron	0-2	4-4	24-23	10,725
38	4/11 vs. NYI	W, 5-2	15-20-3	Zamuner, Tucker, Zamuner (s-gw), Plavsic, Ysebaert	Bergeron	1-4	5-5	34-31	18,922
39	4/14 @ PHI	L, 2-3	15-21-3	Ysebaert, Bradley	Bergeron	0-3	3-4	20-24	17,380
40	4/16 @ FLA	L, 1-4	15-22-3	Zamuner (s)	Bergeron	0-6	4-5	25-23	13,232
41	4/18 vs. NJ	W, 3-2	16-22-3	Zamuner, Hamrik (p), Cross (gw)	Puppa	1-3	3-3	22-35	18,202
42	4/20 vs. QUE	W, 5-2	17-22-3	Selivanov, Tucker, Myhres (gw), Wiemer, Ysebaert (e)	Puppa	0-4	5-6	30-30	17,705
43	4/22 @ MTL	L, 1-3	17-23-3	Ysebaert	Puppa	0-4	2-4	32-32	17,251
44	4/24 vs. BUF	L, 1-3	17-24-3	Selivanov (p)	Puppa	1-6	5-6	24-29	18,738
45	4/26 @ NYR	L, 4-6	17-25-3	Plavsic, Bradley, Gratton, Bradley (p)	Puppa (4-34), Bergeron (1-13)	1-4	1-3	41-48	18,200
46	4/27 @ OTT	L, 1-6	17-26-3	Gratton	Puppa (3-8), Bergeron (3-14)	0-5	5-5	29-22	9,291
47	4/29 @ QUE	L, 1-4	17-27-3	Charron	Bergeron	0-4	3-4	29-21	15,399
48	5/3 vs. OTT	L, 3-4	17-28-3	Bradley, Semak, Ysebaert	Bergeron	0-3	4-4	24-29	21,689

* Overtime
 ** Shootout
 + Sellout
 (p) Power Play Goal
 (s) Shorthanded Goal
 (x) Shootout Game-Winner
 (y) Overtime Game-Winner
 (EV-PS) Successful Penalty Shot

1993-1994 STATS

1993-1994 INDIVIDUAL SCORING
(30-43-11, 71 pts., 7th Atlantic Division)

PLAYERS

PLAYER	GP	G	A	PTS	PIM	+/-	PP	SH	GW	GT	S
Brian Bradley	78	24	40	64	56	-8	6	0	2	0	180
Petr Klima	75	28	27	55	76	-15	10	0	2	0	167
Denis Savard	74	18	28	46	106	-1	2	1	2	0	181
Danton Cole	81	20	23	43	32	7	8	1	4	0	149
Chris Gratton*	84	13	29	42	123	-25	5	1	2	1	161
John Tucker	66	17	23	40	28	9	2	0	6	1	126
Shawn Chambers	66	11	23	34	23	-6	6	1	1	0	142
Chris Joseph (TOT)	76	11	20	31	136	-21	8	0	0	0	179
(TB)	66	10	19	29	108	-13	7	0	0	0	154
(EDM)	10	1	1	2	28	-8	1	0	0	0	25
Pat Elynuik (TOT)	67	13	15	28	64	-21	4	1	1	0	111
(TB)	63	12	14	26	64	-18	3	1	1	0	103
(WSH)	4	1	1	2	0	-3	1	0	0	0	8
Mikael Andersson	76	13	12	25	23	8	1	1	2	1	136
Roman Hamrik	64	3	18	21	135	-14	0	0	0	0	158
Adam Creighton	53	10	10	20	37	-7	2	0	1	0	77
Marc Bergevin	83	1	15	16	87	-5	0	0	1	0	76
Marc Bureau	75	8	7	15	30	-9	0	1	1	0	110
Gerard Gallant	51	4	9	13	74	-6	1	0	2	0	45
Rob Zamuner	59	6	6	12	42	-9	0	0	1	0	109
Rudy Poeschek	71	3	6	9	118	3	0	0	1	1	46
Bill McDougall	22	3	3	6	8	-4	1	0	0	1	26
Chris LiPuma*	27	0	4	4	77	1	0	0	0	0	20
Jason Ruff*	6	1	2	3	2	2	0	0	0	0	14
Brent Gretzky*	10	1	2	3	2	0	0	0	0	0	14
Jim Cummins* (TOT)	26	1	2	3	84	-1	0	0	0	0	20
(TB)	4	0	0	0	13	-1	0	0	0	0	3
(PHI)	22	1	2	3	71	0	0	0	0	0	17
Enrico Ciccone (TOT)	57	1	2	3	226	-4	0	0	0	0	33
(TB)	11	0	1	1	52	-2	0	0	0	0	10
(WSH)	46	1	1	2	174	-2	0	0	0	0	23
Daren Puppa	63	0	1	1	2	0	0	0	0	0	0
Jason Lafreniere	1	0	0	0	0	-1	0	0	0	0	2
J.C. Bergeron	3	0	0	0	0	0	0	0	0	0	0
Eric Charron*	4	0	0	0	2	0	0	0	0	0	1
Cory Cross*	5	0	0	0	6	-3	0	0	0	0	5
Normand Rochefort	6	0	0	0	10	-1	0	0	0	0	4
Wendell Young	9	0	0	0	4	0	0	0	0	0	0

TRADED PLAYERS

PLAYER	GP	G	A	PTS	+/-	PIM	PP	SH	GW	GT	S
Bob Beers (TB)	16	1	5	6	12	-11	1	0	0	0	35
Tim Bergland (TB)	51	6	5	11	6	-14	0	0	0	0	61
Rob DiMaio (TB)	39	8	7	15	40	-5	2	0	1	0	51
Donald Dufresne (TB)	51	2	6	8	48	-2	0	0	0	0	49
Pat Jablonski (TB)	15	0	0	0	0	0	0	0	0	0	0
Joe Reekie (TB)	73	1	11	12	127	8	0	0	0	0	88

GOALTENDERS

GOALTENDER	GP	MIN	AVG	W	L	T	EN	SO	GA	SVS	SV%
Wendell Young	9	480	2.50	2	3	1	1	1	20	211	.905
Daren Puppa	63	3653	2.71	22	33	6	4	4	165	1637	.899
J.C. Bergeron	3	134	3.13	1	1	1	0	0	7	69	.899

1993-1994 GAME-BY-GAME RESULTS

#	OPPONENT	RESULT	RECORD	SCORERS	GOALTENDER(S)	PP	PK	SF-SA	ATTEND.
1	10/6 @ NJ	L, 1-2	0-1-0	Klima (p)	Puppa	1-3	1-1	18-43	12,946
2	10/7 @ NYR	L, 4-5	0-2-0	McDougall, Savard, McDougall, Beers (p)	Jablonski	1-4	0-1	19-38	16,596
3	10/9 vs. FLA	L, 0-2	0-3-0	-----	Puppa	0-8	5-6	35-22	27,227+
4	10/14 vs. PIT	W, 3-2	1-3-0	Cole, Bradley (p), Tucker (gw)	Puppa	1-7	1-1	40-28	10,132
5	10/16 vs. OTT	W, 4-1	2-3-0	Savard (p), Tucker (gw),	Puppa	1-6	6-7	36-27	18,238
6	10/17 @ FLA	T, 3-3*	2-3-1	Bradley (p), Dufresne, McDougall (p-gt)	Puppa	2-5	4-6	29-29	13,059
7	10/20 vs. LA	L, 3-4	2-4-1	Tucker, Gratton (p), Cole	Puppa	1-8	1-3	28-22	21,536
8	10/22 vs. NYR	W, 4-1	3-4-1	Andersson, Cole (gw), Bradley (p), Gratton (s)	Puppa	1-5	5-6	29-34	18,667
9	10/23 vs. TOR	L, 0-2	3-5-1	-----	Puppa	0-4	4-4	25-26	22,880
10	10/27 vs. WPG	L, 3-4	3-6-1	Andersson, Savard, Elynuik (p)	Puppa	1-4	2-3	30-23	16,006



BE THE THUNDER™

#	OPPONENT	RESULT	RECORD	SCORERS	GOALTENDER(S)	PP	PK	SF-SA	ATTEND.
11	10/23 vs. NYI	L, 2-4	3-7-1	Tucker	Puppa	0-6	5-6	34-25	12,976
12	10/30 @ FLA	L, 1-2*	3-8-1	Bergland, Elynuik	Puppa	0-6	2-3	28-19	22,332
13	11/2 @ QUE	L, 2-8	3-9-1	Gratton (p), Gretzky	Jablonski	1-5	1-1	43-21	13,635
14	11/3 @ MTL	L, 0-1	3-10-1	-----	Puppa	0-4	3-3	37-21	16,500
15	11/6 @ BOS	T, 1-1*	3-10-2	Poeschek (gt)	Puppa	0-1	2-2	28-42	13,972
16	11/8 @ NYR	L, 3-6	3-11-2	Klima, Dufresne, Bradley	Puppa	0-5	3-4	31-38	16,618
17	11/11 vs. WSH	L, 1-4	3-12-2	Klima	Puppa	0-5	1-2	34-23	19,370
18	11/13 vs. QUE	W, 4-3	4-12-2	Tucker, Andersson, Joseph, Savard (gw)	Puppa	0-3	3-3	29-31	19,691
19	11/17 @ DAL	L, 3-4	4-13-2	Cole (s), Joseph, Bradley	Puppa	0-3	2-4	20-32	14,976
20	11/19 vs. NYR	L, 3-5	4-14-2	Zamuner, Andersson, Bureau	Puppa	0-5	2-3	31-38	19,993
21	11/20 vs. CHI	W, 4-3	5-14-2	Klima, Klima, Bradley, Tucker (gw)	Jablonski	0-4	3-4	37-24	22,066
22	11/24 vs. HFD	W, 4-1	6-14-2	Bradley, Bradley (gw), Poeschek, Elynuik	Puppa	0-2	5-5	30-29	19,374
23	11/26 @ PHI	L, 0-3	6-15-2	-----	Puppa	0-6	3-3	27-22	17,380
24	11/27 vs. PHI	L, 3-4*	6-16-2	Bradley, Klima, Cole (p)	Puppa	1-4	2-3	33-26	21,896
25	12/1 vs. BUF	L, 0-3	6-17-2	-----	Puppa	0-2	2-2	33-26	18,386
26	12/4 @ LA	W, 5-4	7-17-2	Klima (p), Klima, Andersson (p), Bureau, Cole (p-gw)	Jablonski	3-7	1-6	23-34	15,091
27	12/5 @ ANA	W, 4-2	8-17-2	Cole (p), Klima, Bureau (p-gw), Bradley (e)	Puppa	1-5	7-7	23-41	16,480
28	12/7 @ SJ	W, 3-1	9-17-2	Savard, Creighton (gw), Bradley (p)	Puppa	1-4	6-6	24-20	14,868
29	12/11 vs. PIT	L, 3-6	9-18-2	Bradley, Creighton, Bureau	Puppa	0-6	1-4	34-29	23,307
30	12/14 vs. MTL	T, 1-1*	9-18-3	Andersson (gt)	Jablonski	0-4	4-4	34-20	9,433
31	12/15 vs. OTT	W, 4-3	10-18-3	Elynuik, Klima, Chambers, Klima (gw)	Jablonski	1-6	5-6	24-17	16,155
32	12/18 vs. BOS	L, 3-5	10-19-3	Elynuik (p), Savard, Gratton (p)	Puppa	2-4	2-3	11-36	23,336
33	12/19 @ BUF	T, 3-3*	10-19-4	Gallant, Klima, Chambers	Puppa	0-4	3-4	29-27	13,721
34	12/21 @ PIT	L, 3-8	10-20-4	Bergland, Zamuner, DiMaio	Puppa (3-21), Jablonski (5-18)	0-5	3-4	34-39	15,601
35	12/23 @ STL	L, 4-7	10-21-4	Bergland, Elynuik (s), Bradley, Chambers (s)	Puppa	0-4	4-6	38-30	17,697
36	12/26 vs. FLA	L, 1-3	10-22-4	DiMaio (p)	Jablonski	1-7	2-2	37-20	10,964
37	12/28 @ QUE	W, 4-1	11-22-4	Cole, DiMaio (p-gw), Klima, Cole (e)	Puppa	1-4	2-3	20-16	14,646
38	12/30 @ OTT	W, 3-0	12-22-4	Zamuner (gw), Savard, Joseph (p)	Puppa	1-3	4-4	37-11	10,504
39	1/1 @ WSH	T, 5-5*	12-22-5	Klima (p), Bradley (p), Andersson, Hamrik, Klima	Jablonski	2-3	2-3	28-39	14,914
40	1/2 vs. ANA	L, 1-4	12-23-5	Joseph (p)	Puppa	1-5	6-6	32-19	10,871
41	1/4 @ TOR	W, 1-0	13-23-5	Elynuik (gw)	Puppa	0-5	6-6	24-28	17,526
42	1/8 vs. PHI	W, 4-2	14-23-5	Bergland, Bradley, Andersson (gw), Joseph (p)	Puppa	1-5	2-3	20-30	26,023*
43	1/10 @ NYR	W, 5-2	15-23-5	Creighton, Reekie, Bergevin (gw), Creighton (p), Klima (p)	Puppa	2-2	1-4	33-29	17,993
44	1/12 @ DET	W, 4-2	16-23-5	Chambers, Joseph (p), Tucker (gw), Savard (e)	Puppa	1-3	3-5	25-17	19,618
45	1/13 @ CHI	L, 0-1	16-24-5	-----	Puppa	0-5	4-5	20-29	17,336
46	1/16 @ WPG	W, 3-2*	17-24-5	Creighton, Andersson, Andersson (gw)	Puppa	0-2	3-3	25-28	11,858
47	1/17 vs. DET	L, 3-6	17-25-5	Zamuner, Klima (p), Hamrik	Jablonski	1-5	4-6	19-27	8,764
48	1/19 vs. NYI	W, 4-3*	18-25-5	Klima, Cole (p), Bradley (p), Gratton (gw)	Puppa	2-4	3-3	33-28	22,351
49	1/24 vs. BUF	W, 4-0	19-25-5	Cole (gt), Chambers (p),	Puppa	1-3	3-3	32-23	10,261
50	1/26 vs. FLA	T, 1-1*	19-26-5	Tucker (p-gt)	Puppa	1-5	4-4	41-23	20,101
51	1/29 vs. SJ	L, 1-2	19-26-6	Klima	Puppa	0-5	1-2	37-21	26,652*
52	2/2 vs. DET	L, 1-3	19-27-6	Tucker	Puppa	0-3	2-2	34-30	21,260
53	2/5 @ WSH	L, 3-6	19-28-6	Chambers (p), Cole, Bureau	Puppa	1-7	1-2	22-32	15,811
54	2/7 @ TOR	W, 2-1	20-28-6	Bergland, Poeschek (gw)	Jablonski	0-3	5-5	29-25	15,728
55	2/10 @ OTT	W, 6-2	21-28-6	Klima (p), Gratton, Cole (gw), Andersson (s), Gratton, Bradley	Jablonski	1-3	4-4	36-18	10,295
56	2/12 vs. VAN	L, 2-3	21-29-6	Klima (p), Joseph	Puppa	1-6	1-2	20-22	22,924
57	2/13 vs. NJ	T, 3-3*	21-29-7	Chambers (p), Chambers, Creighton	Jablonski	1-7	4-5	37-39	16,283
58	2/15 @ NYI	L, 1-2	21-30-7	Bradley	Puppa	0-4	4-4	22-24	10,156
59	2/17 vs. MTL	W, 4-3	22-30-7	Andersson, Bureau (s), Cole, Chambers (p-gw)	Puppa	1-7	6-6	30-25	21,968
60	2/19 @ NJ	L, 4-5	22-31-7	Joseph (p), Klima, Creighton, Gratton	Jablonski	1-8	3-4	36-31	19,040
61	2/20 vs. BOS	T, 2-2*	22-31-8	Bureau, Gratton (gt)	Puppa	0-5	2-2	24-23	24,153
62	2/24 @ CGY	W, 4-0	23-31-8	Savard (p-gw), Bradley, DiMaio, Gratton	Puppa	1-5	6-6	25-18	18,616
63	2/26 @ VAN	L, 1-3	23-32-8	DiMaio	Young	0-6	3-3	29-29	15,869
64	2/27 @ EDM	L, 2-3	23-33-8	Gallant, DiMaio	Puppa	0-4	2-2	35-26	11,719
65	3/1 @ WSH	W, 4-3	24-33-8	Savard, Cole, Gratton (p), Gallant (gw)	Puppa	1-2	2-3	26-40	10,271
66	3/3 vs. NJ	L, 4-5*	24-34-8	Elynuik (p), Savard, Tucker, DiMaio	Puppa	1-2	0-1	31-38	16,442
67	3/5 vs. HFD	W, 4-2	25-34-8	DiMaio, Savard, Gallant (p-gw), Cole (p)	Puppa	2-8	5-6	39-23	21,178
68	3/6 vs. PHI	L, 1-3	25-35-8	Bradley	Puppa	0-5	1-1	37-21	21,849
69	3/9 @ HFD	L, 1-4	25-36-8	Bureau	Puppa (2-10), Young (2-11)	0-5	3-4	26-21	7,757
70	3/13 @ PHI	T, 5-5*	25-36-9	Cole (p), Creighton (p), Bergland, Puppa, Bradley, Bradley	Puppa	2-7	5-6	37-21	17,269
71	3/15 vs. CGY	L, 3-7	25-37-9	Savard, Creighton, Chambers (p)	Puppa (4-9), Young (3-28)	1-5	4-5	28-37	17,498
72	3/16 vs. EDM	T, 4-4*	25-37-10	Elynuik, Savard, Zamuner, Elynuik	Young	0-5	4-5	45-33	18,274
73	3/20 vs. WSH	L, 0-3	25-38-10	-----	Puppa	0-7	3-5	32-23	8,809
74	3/22 @ NYI	L, 4-5*	25-39-10	Klima, Savard, Gratton (p), Klima (p)	Puppa	2-6	4-7	33-32	12,293
75	3/24 @ NJ	L, 1-2	25-40-10	Joseph (p)	Young	1-3	2-2	23-26	15,017
76	3/27 @ DAL	L, 2-2*	25-40-11	Elynuik, Chambers	Bergeron	0-3	4-4	25-32	20,659
77	3/30 @ BUF	W, 3-2*	26-40-11	Klima (p), Savard (s), Bradley (gw)	Puppa	1-4	5-6	24-26	12,222
78	4/1 vs. STL	W, 4-3	27-40-11	Andersson, Joseph (p), Cole (p), Gratton (gw)	Bergeron	2-6	2-3	33-19	23,257
79	4/4 @ PIT	L, 1-2	27-41-11	Elynuik	Bergeron (2-8), Young (0-14)	0-6	6-6	27-22	16,866
80	4/6 @ MTL	W, 3-1	28-41-11	Ruff, Tucker (gw), Creighton	Young	0-2	1-1	30-24	16,412
81	4/9 @ BOS	W, 3-0	29-41-11	Tucker (gw), Bradley, Hamrik	Young	0-4	7-7	33-32	14,448
82	4/10 @ HFD	L, 4-6	29-42-11	Tucker, Savard, Savard, Tucker (p)	Young	1-2	4-7	44-25	10,141
83	4/13 vs. NYI	L, 0-2	29-43-11	-----	Puppa	0-5	3-3	30-17	22,388
84	4/14 vs. QUE	W, 5-2	30-43-11	Klima (p), Tucker,	Puppa	2-5	6-6	29-33	21,094

* Overtime
 ** Shootout

+ Sellout
 (p) Power Play Goal

(s) Shorthanded Goal
 (w) Shootout Game-Winner

(y) Overtime Game-Winner
 (EV-PS) Successful Penalty Shot

1992-1993 STATS

1992-1993 INDIVIDUAL SCORING
(23-54/7, 53 pts., 6th Norris Division)

PLAYERS

PLAYER	GP	G	A	PTS	PIM	+/-	PP	SH	GW	GT	S
Brian Bradley	80	42	44	86	92	-24	16	0	6	1	205
John Tucker	78	17	39	56	69	-12	5	1	1	0	179
Chris Kontos	66	27	24	51	12	-7	12	1	3	0	136
Rob Zamuner*	84	15	28	43	74	-25	1	0	0	2	183
Adam Creighton	83	19	20	39	110	-19	7	1	0	0	168
Shawn Chambers	55	10	29	39	36	-21	5	0	1	0	152
Bob Beers	64	12	24	36	70	-25	7	0	0	0	138
Marc Bureau	63	10	21	31	111	-12	1	2	1	0	132
Mikael Andersson	77	16	11	27	14	-14	3	2	4	0	169
Danton Cole	67	12	15	27	23	-2	0	1	1	0	100
Rob DiMaio	54	9	15	24	62	0	2	0	0	0	75
Roman Hamrik*	67	6	15	21	71	-21	1	0	1	0	113
Steve Maltais	63	7	13	20	35	-20	4	0	1	0	96
Marc Bergevin	78	2	12	14	66	-16	0	0	0	0	69
Joe Reekie	42	2	11	13	69	2	0	0	0	0	53
Steve Kasper (TOT)	68	4	7	11	20	-17	0	1	0	0	32
(TB)	47	3	4	7	18	-13	0	0	0	0	23
(PHI)	21	1	3	4	2	-4	0	1	0	0	9
Ken Hodge	25	2	7	9	2	-6	0	0	1	0	32
Randy Gilhen (TOT)	44	3	4	7	14	-14	0	1	1	0	45
(TB)	11	0	2	2	6	-6	0	0	0	0	11
(NVR)	33	3	2	5	8	-8	0	1	1	0	34
Jason Lafreniere	11	3	3	6	4	-6	1	0	0	0	17
Tim Bergland	27	3	3	6	11	-5	0	0	0	0	44
Chris LiPuma*	15	0	5	5	34	1	0	0	0	0	17
Matt Hervey	17	0	4	4	38	-6	0	0	0	0	18
Jason Ruff* (TOT)	8	2	1	3	8	-1	1	0	1	0	8
(TB)	1	0	0	0	0	0	0	0	0	0	1
(STL)	7	2	1	3	8	-1	1	0	1	0	7
Stan Drulia*	24	2	1	3	10	1	0	0	1	0	22
Michel Mongeau	4	1	1	2	2	-2	0	0	0	0	2
Dave Capuano	6	1	1	2	2	-4	1	0	0	0	10
Jock Callander	8	1	1	2	2	-5	0	0	0	0	12
Keith Osborne*	11	1	1	2	8	-1	0	0	1	0	11
Shawn Rivers*	4	0	2	2	2	-2	0	0	0	0	3
Wendell Young	31	0	2	2	2	0	0	0	0	0	0
Pat Jablonski	43	0	2	2	7	0	0	0	0	0	0
Shayne Stevenson*	8	0	1	1	7	-5	0	0	0	0	4
J.C. Bergeron*	21	0	1	1	2	0	0	0	0	0	0
Dave Littman*	1	0	0	0	0	0	0	0	0	0	0
Alain Cote	2	0	0	0	0	-1	0	0	0	0	1
Herb Raglan	2	0	0	0	2	0	0	0	0	0	0
Martin Simard	7	0	0	0	11	-1	0	0	0	0	1

TRADED PLAYERS

PLAYER	GP	G	A	PTS	+/-	PIM	PP	SH	GW	GT	S
Doug Crossman (TB)	40	8	21	29	18	-4	2	0	1	-	54
Mike Hartman (TB)	58	4	4	8	154	-7	0	0	0	-	74
Basil McRae (TB)	14	2	3	5	71	-3	1	0	0	-	23
Michel Mongeau (TB)	30	1	1	2	2	-2	0	0	0	-	2
Rob Ramage (TB)	66	5	12	17	138	-21	5	0	0	-	115
Stephane J.C. Richer (TB)	3	0	0	0	0	-3	0	0	0	-	2
Anatoli Semenov (TB)	13	2	3	5	4	-5	0	0	0	-	14
Martin Simard (TB)	7	0	0	0	11	-1	0	0	0	-	1
Peter Taglianetti (TB)	61	1	8	9	150	8	0	0	0	-	60

GOALTENDERS

GOALTENDER	GP	MIN	AVG	W	L	T	EN	SO	GA	SVS	SV%
J.C. Bergeron*	21	1163	3.66	8	10	1	3	0	71	574	.876
Wendell Young	31	1581	3.66	7	19	2	2	0	97	758	.872
Pat Jablonski	43	2268	3.97	8	24	4	2	1	150	1194	.874
Dave Littman*	1	45	9.33	0	1	0	0	0	7	21	.667

1992-1993 GAME-BY-GAME RESULTS

#	OPPONENT	RESULT	RECORD	SCORERS	GOALTENDER(S)	PP	PK	SF-SA	ATTEND.
1	10/7 vs. CHI	W, 7-3	1-0-0	Kontos (p), Kontos (p), Bergevin, Semenov, Hodge (gw), Kontos, Kontos (p)	Young	3-11	8-8	24-26	10,425+
2	10/10 @ MIN	L, 1-2	1-1-0	Crossman	Young	0-4	4-4	20-35	14,322
3	10/11 @ CHI	T, 4-4*	1-1-1	Andersson, Kontos, Kontos, Bradley (gt)	Jablonski	0-5	7-10	31-44	18,472
4	10/13 @ STL	W, 2-1	2-1-1	DiMaio, Bradley (e-gw)	Jablonski	0-1	3-3	21-36	13,786
5	10/15 @ TOR	L, 3-5	2-2-1	Taglianetti, Cole, Andersson (s)	Young	0-4	7-7	26-22	15,144
6	10/16 @ BUF	L, 4-5*	2-3-1	Zamuner, Kontos, Turker (s), Creighton	Young	0-4	2-4	31-33	13,107
7	10/20 vs. EDM	W, 6-1	3-3-1	Hamrik, Cole (gw), Ramage (p), Ramage (p), Semenov, Bradley	Young	2-5	3-4	35-19	9,114
8	10/22 vs. TOR	L, 2-5	3-4-1	Bradley, Ramage (p)	Jablonski	1-5	4-5	29-30	9,344
9	10/24 vs. QUE	W, 3-2	4-4-1	Tucker, Kontos, Drulia (gw)	Young	0-8	5-6	26-22	9,528



BE THE THUNDER™

#	OPPONENT	RESULT	RECORD	SCORERS	GOALTENDER(S)	PP	PK	SF-SA	ATTEND.
10	10/27 @ QUE	L, 3-4	4-5-1	Dimaio, Hamrik (p), Bradley (p)	Young	2-4	4-7	19-30	14,635
11	10/28 @ MTL	L, 3-4	4-6-1	Bradley, Ramage (p), Kontos	Jablonski	1-3	2-4	22-27	16,436
12	10/30 vs. SJ	L, 1-2	4-7-1	Kontos	Young	0-8	5-5	25-39	8,706
13	11/1 vs. PIT	L, 4-5	4-8-1	Kontos (p), Zamuner, Beers, Ramage (p)	Young	2-4	3-5	28-30	10,425+
14	11/3 vs. STL	W, 6-4	5-8-1	Creighton (p), Cole, DiMaio, Bergevin, Kontos (p-gw), Kontos	Jablonski	2-3	1-1	42-30	8,452
15	11/6 @ WSH	L, 2-2*	5-8-2	Kontos (p), Bradley (p)	Jablonski	2-8	4-6	25-33	15,829
16	11/7 @ NYI	W, 6-5*	6-8-2	Beers (p), Beers (p), Bradley (p), Crossman, Crossman (p), Crossman (gw)	Jablonski	4-5	3-6	24-32	12,136
17	11/9 @ NYR	W, 5-1	7-8-2	Kontos, Hamrik (gw), Kontos (s), Zamuner, Andersson	Jablonski	0-1	4-5	30-33	18,200
18	11/11 vs. DET	W, 6-4	8-8-2	Bradley (p), Kontos (p), Zamuner (p), Beers, Kontos (gw), Creighton (e)	Jablonski	3-7	4-5	24-34	10,425+
19	11/13 vs. OTT	W, 1-0	9-8-2	Bradley (p-gw)	Jablonski	1-7	5-5	22-38	10,425+
20	11/14 vs. CGY	L, 3-5	9-9-2	Creighton, Bradley, Creighton (p)	Jablonski	1-6	2-2	27-32	10,425+
21	11/17 vs. WPG	L, 5-6	9-10-2	Zamuner, Kontos, Tucker (p), Bradley, Hodge	Young	1-6	2-5	40-33	8,062
22	11/19 vs. MIN	L, 1-4	9-11-2	Bradley	Young	0-6	1-2	39-35	9,278
23	11/21 @ STL	L, 2-4	9-12-2	Creighton, Bradley (p)	Jablonski	1-6	2-4	25-42	17,604
24	11/23 @ DET	L, 5-10	9-13-2	Tucker, Bradley, Cole, Crossman (p), Druvia	Young	1-5	4-8	24-40	19,504
25	11/24 @ TOR	W, 3-2	10-13-2	Maltais, Bradley (p), Maltais (gw)	Jablonski	1-4	4-6	18-18	15,841
26	11/27 @ CGY	L, 2-3*	10-14-2	DiMaio, Mongeau	Young	0-5	9-9	35-31	20,214
27	11/28 @ EDM	L, 3-4*	10-15-2	Callander, Kontos (p), Reekie	Young	1-8	4-5	32-24	14,210
28	12/5 vs. DET	L, 7-9	10-16-2	Bureau (s), Chambers (p), Beers, Bradley (p), Bradley, Bradley (p), Andersson	Jablonski	3-6	3-4	36-29	10,425+
29	12/7 vs. NYI	L, 1-6	10-17-2	Chambers	Jablonski	0-6	6-6	27-26	9,849
30	12/9 vs. NYR	L, 5-6	10-18-2	Bureau, Bradley (p), Maltais (p), Kasper, Bradley (p)	Young (4-14), Jablonski (2-20)	3-5	3-3	36-34	12,842*
31	12/11 vs. NYR	L, 4-5	10-19-2	Kontos (p), Creighton (s), Bureau, Creighton (p)	Bergeron	2-7	2-5	41-31	10,425+
32	12/12 vs. EDM	W, 3-1	11-19-2	Beers (p), Bradley (p-gw), Bradley (e)	Bergeron	2-8	5-5	23-25	10,425+
33	12/15 @ LA	W, 3-2	12-19-2	Crossman, Kontos, Andersson (gw)	Bergeron	0-5	5-6	35-27	15,753
34	12/16 @ SJ	W, 5-4*	13-19-2	Bureau (p), Tucker, Bradley, Reekie, Tucker (gw)	Bergeron	1-5	1-3	45-30	11,089
35	12/18 vs. NJ	L, 0-2	13-20-2	-----	Bergeron	0-6	6-6	29-20	10,082
36	12/20 vs. PHI	W, 4-1	14-20-2	Bradley, Bradley (gw), Crossman, Bureau	Bergeron	0-2	0-3	31-19	10,425+
37	12/22 @ BOS	L, 3-5	14-21-2	Bradley, Bureau, Bradley	Young	0-5	6-7	22-34	14,448
38	12/23 @ HFD	L, 1-3	14-22-2	Chambers (p)	Jablonski	1-4	4-6	20-22	10,740
39	12/31 @ CHI	L, 0-5	14-23-2	-----	Jablonski	0-8	6-8	22-33	17,532
40	1/2 @ EDM	L, 1-2	14-24-2	Bradley	Bergeron	0-6	5-6	30-32	14,361
41	1/4 @ VAN	L, 0-7	14-25-2	-----	Jablonski	0-7	4-4	27-40	15,578
42	1/6 @ LA	W, 6-3	15-25-2	Bradley, McRae, Maltais (p), Bradley (p-gw), Hartman, Beers (p)	Bergeron	3-5	3-5	20-36	16,005
43	1/9 @ MIN	L, 4-6	15-26-2	McRae (p), Maltais (p), Chambers, Kasper	Bergeron	2-4	5-5	18-30	13,512
44	1/11 @ TOR	L, 2-4	15-27-2	Bureau (s), Bradley	Jablonski	0-5	5-9	27-27	15,632
45	1/13 @ DET	L, 3-5	15-28-2	Tucker, Hartman, Tucker (p)	Bergeron	1-3	1-2	29-33	19,518
46	1/16 vs. STL	L, 3-5	15-29-2	Kontos (p), Hartman, Crossman	Jablonski	1-7	3-4	42-23	10,425+
47	1/17 vs. WSH	L, 3-5	15-30-2	Tucker, Cole (s), DiMaio	Bergeron	0-5	4-4	31-33	10,425+
48	1/19 vs. MIN	L, 2-4	15-31-2	Tucker, Kontos (p)	Bergeron	1-6	5-5	34-30	10,033
49	1/21 vs. TOR	L, 1-6	15-32-2	Chambers (p)	Bergeron	1-11	7-10	44-35	9,822
50	1/23 vs. SJ	W, 5-1	16-32-2	Creighton, Bureau (gw), Bureau, Beers (e), Kasper (e)	Jablonski	0-9	8-9	36-38	10,130
51	1/24 vs. MIN	L, 2-2*	16-32-3	Hartman, Zamuner (gt)	Jablonski	0-4	2-6	30-36	9,086
52	1/28 vs. STL	L, 2-4	16-33-3	Tucker, Chambers (p)	Jablonski	1-3	4-5	41-32	10,092
53	1/30 @ MIN	W, 4-3	17-33-3	DiMaio, Tucker, Zamuner, Kontos (p-gw)	Young	1-3	0-4	20-21	14,637
54	2/1 @ SJ	W, 5-4	18-33-3	Zamuner, DiMaio, DiMaio (p), Kontos, Andersson (s-gw)	Bergeron	1-2	3-5	26-24	10,890
55	2/3 @ VAN	L, 2-4	18-34-3	Hamrik, Bradley	Jablonski	0-4	4-6	25-28	14,171
56	2/9 vs. TOR	W, 3-1	19-34-3	Bergland, Bradley (p-gw), Zamuner (e)	Young	1-4	1-2	33-36	10,425+
57	2/11 vs. MIN	L, 0-1	19-35-3	-----	Young	0-6	3-4	34-24	8,748
58	2/14 vs. BOS	T, 3-3*	19-35-4	Tucker (p), Andersson, Kontos (gt)	Young	1-4	3-3	31-32	10,425+
59	2/17 @ DET	L, 1-3	19-36-4	Bradley	Young	0-2	2-3	30-25	19,713
60	2/19 @ TOR	L, 1-4	19-37-4	Tucker (p)	Young	1-5	5-6	28-24	15,720
61	2/20 vs. QUE	L, 2-5	19-38-4	Bradley, Zamuner	Jablonski	0-4	4-5	28-25	9,584
62	2/22 vs. LA	L, 2-5	19-39-4	Tucker, Beers	Young	0-6	1-2	45-28	10,425+
63	2/25 vs. CHI	L, 1-5	19-40-4	Creighton	Young	0-4	0-1	39-38	10,425+
64	2/27 @ PIT	T, 3-3*	19-40-5	Andersson, Bradley, Zamuner (gt)	Jablonski	0-4	1-2	27-23	16,154
65	3/3 vs. MTL	W, 3-1	20-40-5	Zamuner, Chambers (gw), Zamuner (e)	Young	0-3	2-2	34-33	10,425+
66	3/6 vs. CGY	W, 7-4	21-40-5	Bradley (p), Tucker (p), Creighton, Bureau (gw), Osborne, Beers (p), Cole	Young	3-6	2-4	34-30	10,146
67	3/9 vs. WPG	L, 2-4	21-41-5	Creighton, Cole	Young	0-5	2-2	28-23	10,425+
68	3/12 @ TOR	L, 2-8	21-42-5	Zamuner, Maltais (p)	Jablonski	1-2	0-1	26-27	15,720
69	3/14 @ WPG	L, 1-3	21-43-5	Cole	Jablonski	0-3	4-4	39-21	13,521
70	3/16 vs. HFD	L, 3-4*	21-44-5	Andersson, Zamuner, Bradley	Young	0-5	4-5	45-23	10,425+
71	3/18 vs. TOR	L, 2-4	21-45-5	Creighton (p), Chambers	Jablonski	1-6	2-5	33-28	10,425+
72	3/20 vs. BUF	L, 1-3	21-46-5	Capuano (p)	Young	1-2	3-6	28-28	10,425+
73	3/21 @ CHI	L, 2-3	21-47-5	Beers (p), Creighton (p)	Jablonski	2-4	5-7	20-30	17,514
74	3/23 @ NJ	L, 3-9	21-48-5	Lafreniere, Cole, Lafreniere (p)	Littman (7-21), Jablonski (2-10)	1-3	1-1	25-31	12,363
75	3/25 @ OTT	W, 3-2*	22-48-5	Andersson, Creighton, Andersson (gw)	Bergeron	0-3	4-4	24-30	10,500
76	3/27 vs. DET	L, 3-8	22-49-5	DiMaio (p), Bergland, Cole	Bergeron	1-2	0-2	34-41	10,425+
77	4/1 vs. VAN	L, 3-5	22-50-5	Tucker, Creighton (p), Creighton	Jablonski	1-6	5-5	35-43	10,425+
78	4/3 @ PHI	L, 2-6	22-51-5	Beers (p), Andersson (p)	Jablonski (3-10), Bergeron (3-19)	2-7	1-5	34-29	17,308
79	4/6 vs. STL	T, 2-2*	22-51-6	Lafreniere, Hamrik	Bergeron	0-3	2-2	42-32	10,425+
80	4/8 vs. DET	L, 1-9	22-52-6	Bradley	Bergeron	0-5	1-2	26-43	10,088
81	4/10 vs. CHI	L, 2-4	22-53-6	Bradley (p), Chambers (p)	Jablonski	2-9	5-7	29-35	10,425+
82	4/11 @ CHI	T, 3-3*	22-53-7	Cole, Cole, Bradley	Jablonski	0-2	3-5	27-36	17,401
83	4/13 @ WPG	W, 5-3	23-53-7	Andersson, Andersson, Creighton (p), Andersson (p-gw), Hamrik	Bergeron	3-5	3-4	31-33	11,878
84	4/15 @ STL	L, 5-6	23-54-7	Maltais, Bergland, Creighton, Chambers, Cole	Jablonski	0-4	3-3	31-26	17,816

*	Overtime	+	Sellout	(s)	Shorthanded Goal	(y)	Overtime Game-Winner
**	Shootout	(p)	Power Play Goal	(x)	Shootout Game-Winner	(EV-PS)	Successful Penalty Shot

ALL-TIME LIGHTNING

ALL-TIME PRESEASON RESULTS

DATE	OPPONENT	RESULTS	SITE
2012 No Games			
2011 (3-3-0)			
September 20	St. Louis	L 1-3	Scottrade Center
September 21	St. Louis	L 3-4	Amway Center (Orlando, FL)
September 23	Florida	W 5-2	St. Pete Times Forum
September 24	Florida	W 5-3	BankAtlantic Center
September 29	Montreal	W 4-0	Bell Centre
October 1	Montreal	L 1-5	Colisee Pepsi (Quebec City, PQ)
2010 (4-1-1)			
September 21	Dallas	W 4-2	American Airlines Center
September 22	Chicago	W 4-2	MTS Centre, Winnipeg, Manitoba
September 23	Edmonton	L 2-5	Rexall Place
September 25	Calgary	L 4-5 (SO)	Pengrowth Saddledome
October 1	Florida	W 2-1 (OT)	BankAtlantic Center
October 2	Florida	W 4-1	St. Pete Times Forum
2009 (4-1-2)			
September 15	Dallas	L 3-4 (SO)	American Airlines Center
September 18	Atlanta	W 2-1 (OT)	St. Pete Times Forum
September 21	Ottawa	L 1-3	Brandt Centre, Regina, Saskatchewan
September 22	Phoenix	W 2-1	Everett Events Center, Everett, Washington
September 23	Phoenix	L 3-4 (SO)	Budweiser Events Center, Loveland, Colorado
September 24	Edmonton	W 4-3 (OT)	MTS Centre, Winnipeg, Manitoba
September 27	Atlanta	W 5-1	Philips Arena
2008 (5-1-0)			
September 20	Pittsburgh	W 5-4 (SO)	Mellon Arena
September 22	Washington	L 2-3	St. Pete Times Forum
September 23	NY Rangers	W 3-2	St. Pete Times Forum
September 25	NY Rangers	W 4-2	Madison Square Garden
September 28	Eisbaren Berlin	W 4-1	O2 World Arena, Berlin, Germany
September 30	HC Slovan	W 3-2 (SO)	Samson Arena, Bratislava, Slovakia
2007 (2-2-1)			
September 18	Dallas	W 4-3 (OT)	St. Pete Times Forum
September 22	Washington	L 1-2	St. Pete Times Forum
September 24	Detroit	W 4-3	St. Pete Times Forum
September 27	Detroit	L 2-3 (SO)	Detroit, Michigan
September 29	Dallas	L 1-5	Dallas, Texas
2006 (2-1-3)			
September 20	Washington	W 3-2 (OT)	Washington, D.C.
September 22	Detroit	L 4-5 (OT)	Detroit, Michigan
September 24	Dallas	W 7-4	St. Pete Times Forum
September 26	Montreal	L 3-4 (OT)	Montreal, Quebec
September 28	Detroit	L 1-4	St. Pete Times Forum
September 30	Dallas	L 3-4 (OT)	Dallas, Texas
2005 (2-4-1)			
September 19	Detroit	W 5-3	Detroit, Michigan
September 20	Montreal	L 1-6	Montreal, Quebec
September 22	Carolina	L 2-5	Raleigh, North Carolina
September 24	Florida	W 5-0	St. Pete Times Forum
September 25	Buffalo	L 2-3 (SO)	St. Pete Times Forum
September 30	Carolina	L 2-5	St. Pete Times Forum
October 2	Florida	L 0-4	Sunrise, Florida
2004 Did Not Play			
2003 (4-3-1)			
September 18	Atlanta	L 2-1	Atlanta, Georgia
September 19	Atlanta	W 4-1	St. Pete Times Forum
September 21	Carolina	W 3-0	St. Pete Times Forum
September 25	Carolina	W 4-2	Raleigh, North Carolina
September 28	Florida	W 5-2	St. Pete Times Forum
September 30	Buffalo	L 2-2	Kitchener, Ontario
October 2	Ottawa	L 4-3	Ottawa, Ontario
October 4	Florida	L 3-2	Sunrise, Florida
2002 (5-3-1)			
September 20	Atlanta	W 8-1	Atlanta, Georgia
September 21	Columbus	L 2-1	St. Pete Times Forum
September 24	Carolina	L 3-3	Ft. Myers, Florida
September 25	Carolina	L 3-0	St. Pete Times Forum
September 27	Florida	W 5-2	Sunrise, Florida
September 28	Florida	W 5-2	St. Pete Times Forum
October 1	Atlanta	W 6-0	St. Pete Times Forum
October 4	Ottawa	L 5-1	Ottawa, Ontario
October 5	Toronto	W 3-2 (OT)	Toronto, Ontario
2001 (2-1-2)			
September 18	Ottawa	T 4-4	Halifax, Nova Scotia
September 19	Columbus	W 2-0	Syracuse, New York
September 22	Washington	W 4-3 (OT)	Houston, Texas
September 28	Florida	L 2-3	St. Pete Times Forum
September 29	Florida	L 3-3	Sunrise, Florida

DATE	OPPONENT	RESULTS	SITE
2000 (1-3-1)			
September 16	Carolina	L 4-5	Fort Myers, Florida
September 17	Carolina	W 2-1	St. Pete Times Forum
September 19	Washington	T 4-4	St. Pete Times Forum
September 21	Florida	L 1-2	Fort Myers, Florida
September 26	Florida	L 2-3	Fort Myers, Florida
1999 (5-4-0)			
September 11	Carolina	L 3-1	Fort Myers, Florida
September 12	Carolina	W 2-1	St. Pete Times Forum
September 14	NY Islanders	L 2-6	St. Pete Times Forum
September 17	Chicago	L 3-6	Chicago, Illinois
September 18	Buffalo	W 5-2	Cleveland, Ohio
September 19	Buffalo	L 1-3	Erie, Pennsylvania
September 21	Florida	W 4-2	Sunrise, Florida
September 22	NY Islanders	W 4-2	Uniondale, New York
September 24	Florida	W 3-2	St. Pete Times Forum
1998 (5-3-0)			
September 15	VEU Feldkirch	W 4-1	Feldkirch, Austria
September 18	Buffalo	W 3-1	Innsbruck, Austria
September 20	Dallas	L 1-5	Lakeland, Florida
September 23	NY Islanders	W 4-3	Fayetteville, North Carolina
September 29	Carolina	W 5-3	St. Pete Times Forum
October 2	Florida	L 2-3	Jacksonville, Florida
October 3	Florida	W 5-4	St. Pete Times Forum
October 5	Dallas	L 2-7	Dallas, Texas
1997 (2-4-1)			
September 16	Dallas	T 5-5	Lakeland, Florida
September 17	Washington	L 1-2	Lakeland, Florida
September 20	Washington	L 3-8	Washington, DC
September 23	Florida	L 2-3	Miami, Florida
September 24	Dallas	L 2-4	Dallas, Texas
September 25	Florida	W 7-2	St. Pete Times Forum
September 28	Detroit	W 3-1	Detroit, Michigan
1996 (2-1-2)			
September 16	Hartford	T 2-2	Hartford, Connecticut
September 19	Florida	W 3-1	Orlando, Florida
September 20	Florida	L 2-5	Lakeland, Florida
September 26	Ottawa	W 2-1	Ottawa, Ontario
September 29	Detroit	T 3-3	Detroit, Michigan
1995 (3-3-2)			
September 15	Atlanta (IHL)	L 3-7	Lakeland, Florida
September 16	Atlanta (IHL)	W 8-1	Atlanta, Georgia
September 19	NY Islanders	T 2-2	Windsor, Ontario
September 22	NY Islanders	L 4-5	Uniondale, New York
September 23	NY Islanders	W 5-3	Lakeland, Florida
September 28	Florida	W 5-2	Jacksonville, Florida
September 30	Hartford	T 4-4	ThunderDome
October 4	Florida	L 2-3	ThunderDome
1994 (5-2-1)			
September 13	St. Louis	L 1-7	Lakeland, Florida
September 16	Atlanta (IHL)	W 5-3	Lakeland, Florida
September 17	Atlanta (IHL)	W 4-1	Atlanta, Georgia
September 19	Washington	L 1-2 (OT)	Tallahassee, Florida
September 23	St. Louis	T 4-4	Peoria, Illinois
September 24	Buffalo	W 7-3	Charleston, South Carolina
September 27	Florida	W 2-0	Miami, Florida
September 28	Florida	W 3-1	ThunderDome
1993 (4-3-2)			
September 18	Florida	W 4-3	Lakeland, Florida
September 17	St. Louis	T 2-2	Lakeland, Florida
September 18	Florida	L 1-5	Jacksonville, Florida
September 19	Florida	W 4-2	Miami, Florida
September 21	St. Louis	W 5-3	Peoria, Illinois
September 25	Florida	W 3-0	Orlando, Florida
September 29	Dallas	T 5-5	Orlando, Florida
October 1	Boston	L 2-4	ThunderDome
October 2	Boston	L 2-3 (OT)	Atlanta, Georgia
1992 (5-2-2)			
September 18	Minnesota	T 4-4	Expo Hall
September 19	Minnesota	W 5-2	Lakeland, Florida
September 22	St. Louis	W 6-3	St. Louis, Missouri
September 23	St. Louis	L 4-6	Expo Hall
September 25	Ottawa	T 3-3	Lakeland, Florida
September 27	Ottawa	W 4-3	Ottawa, Ontario
September 29	Philadelphia	W 5-3	Orlando, Florida
October 2	Boston	L 2-3	Expo Hall
October 3	Boston	W 5-2	Atlanta, Georgia



BE THE **THUNDER**™

PERSONNEL HISTORY

OWNERS

Jeff Vinik, Tampa Bay Sports and Entertainment	2010 - Present
DK Hockey	2008-09 - 2009-10
Palace Sports & Entertainment, Inc.	1999-00 - 2007-08
Art Williams	1998-99
Kokusai Green, Ltd.	1992-93 - 1997-98

CHIEF EXECUTIVE OFFICER

Tod Leiweke	2010-11 - Present
Tom Wilson	1999-00 - 2007-08
Billy McGehee	1998-99
Steve Oto	1995-96 - 1997-98

PRESIDENTS

Len Barrie	2008-09 - 2009-10
Ron Campbell	1999-00 - 2007-08
Billy McGehee	1998-99
Chuck Hasegawa (interim)	1997-98
Steve Oto	1995-96 - 1997-98
Yoshio Nakamura	1992-93 - 1994-95

GENERAL MANAGERS

Steve Yzerman	2010-11 - Present
Brian Lawton	2008-09 - 2009-10
Jay Feaster	2001-02 - 2007-08
Rick Dudley	1999-00 - 2001-02
Jacques Demers	1998-99
Phil Esposito	1992-93 - 1998-99

HEAD COACHES

John Cooper	2012-13 - Present
Guy Boucher	2010-11 - 2012-13
Rick Tocchet	2009-10
Rick Tocchet (interim)	2008-09
Barry Melrose	2008-09 (116 games)
John Tortorella	2000-01 - 2007-08
Steve Ludzik	1999-00 - 2000-01
Jacques Demers	1997-98 - 1998-99
Rick Paterson (interim)	1997-98
Terry Crisp	1992-93 - 1997-98

ASSISTANT COACHES

Rick Bonness	2013-14 - Present
George Gwozdecky	2013-14 - Present
Steve Thomas	2013-14
Dan Lacroix	2010-11 - 2012-13
Martin Raymond	2010-11 - 2012-13
Wayne Fleming	2010-11 - 2011-12
Jim Johnson	2009-10 (117 games)
Rick Wilson	2009-10
Cap Reeder	2008-09 - 2009-10
Wes Walz	2008-09 - 2009-10
Mike Sullivan	2008-09
Rick Tocchet	2008-09
Mike Sullivan	2007-08
Jeff Reese	2000-01 - 2007-08
Craig Ramsay	2000-01 - 2006-07
John Tortorella	2000-01
John Torchetti	1999-00 - 2000-01
Brad Shaw	1999-00
John Cullen	1998-99 - 1999-00
Paulin Bordeleau	1998-99
Rick Paterson	1997-98 - 1998-99
Dave MacQueen	1996-97 - 1997-98
Chris Reichart	1995-96 - 1997-98
Danny Gare	1993-94
Wayne Cashman	1992-93 - 1995-96

CAPTAINS

Vincent Lecavalier	2008-09 - 2012-13
Tim Taylor	2006-07 - 2007-08
Dave Andreychuk	2002-03 - 2005-06
Vincent Lecavalier	1999-00 - 2000-01
Chris Gratton	1999-00
Bill Houlder	1999-00
Rob Zamuner	1998-99
Mikael Renberg	1997-98
Paul Ysebaert	1995-96 - 1997-98
None	1992-93 - 1994-95

AWARDS & HONORS

HART TROPHY

Martin St. Louis	2003-04
------------------	---------

ART ROSS TROPHY

Martin St. Louis	2003-04, 2012-13
------------------	------------------

CONN SMYTHE TROPHY

Brad Richards	2003-04
---------------	---------

LADY BYNG MEMORIAL TROPHY

Martin St. Louis	2009-10, 2010-11, 2012-13
Brad Richards	2003-04

JACK ADAMS AWARD

John Tortorella	2003-04
-----------------	---------

LESTER B. PEARSON

Martin St. Louis	2003-04
------------------	---------

BUD-LIGHT PLUS-MINUS AWARD

Martin St. Louis	2003-04
------------------	---------

BILL MASTERTON AWARD

John Cullen	1998-99
-------------	---------

MAURICE 'ROCKET' RICHARD TROPHY

Steven Stamkos	2009-10 (co-winner), 2011-12
Vincent Lecavalier	2006-07

NHL FOUNDATION PLAYER AWARD

Vincent Lecavalier	2007-08
--------------------	---------

KING CLANCY MEMORIAL TROPHY

Vincent Lecavalier	2007-08
--------------------	---------

ALL-STAR REPRESENTATIVES

Steven Stamkos	2011-12
Martin St. Louis	2010-11 (alternate captain)
Steven Stamkos	2010-11
Vincent Lecavalier	2008-09
Martin St. Louis	2008-09
Vincent Lecavalier	2007-08 (captain, starter)
Martin St. Louis	2007-08
Vincent Lecavalier	2006-07
Martin St. Louis	2006-07
Martin St. Louis	2003-04 (starter)
Pavel Kubina	2003-04
Martin St. Louis	2002-03
Vincent Lecavalier	2002-03
Nikolai Khabibulin	2002-03 (starter)
Nikolai Khabibulin	2001-02
Fredrik Modin	2000-01
Petr Svoboda	1999-00
Wendel Clark	1998-99
Dino Ciccarelli	1996-97 (starter)
Roman Hamrik	1995-96
Brian Bradley	1993-94
Brian Bradley	1992-93

YOUNGSTARS GAME REPRESENTATIVES

Steven Stamkos	2008-09
Mike Lundin	2007-08
Paul Ranger	2006-07

ALL-ROOKIE TEAM

Brad Richards	2000-01
---------------	---------

PLAYER/STARS OF THE MONTH

Steven Stamkos (1st Star*)	February 2013
Steven Stamkos (3rd Star*)	February 2012
Steven Stamkos (2nd Star*)	December 2011
Steven Stamkos (1st Star*)	November 2010
Vincent Lecavalier (3rd Star*)	November 2007
Vincent Lecavalier (3rd Star*)	March 2007
Martin St. Louis	February, 2004
Martin St. Louis	January, 2004
Nikolai Khabibulin	October, 2003
Nikolai Khabibulin	March, 2003

PLAYER/STARS OF THE WEEK

Steven Stamkos (2nd Star*)	February 25, 2013
Martin St. Louis (3rd Star*)	January 28, 2013
Steven Stamkos (2nd Star*)	April 9, 2012
Teddy Purcell (2nd Star*)	February 27, 2012
Steven Stamkos (1st Star*)	January 2, 2012
Vincent Lecavalier (2nd Star*)	April 11, 2011
Steven Stamkos (2nd star*)	Jan 24, 2011
Steven Stamkos (3rd Star*)	October 25, 2010
Steven Stamkos (2nd Star*)	March 8, 2010
Steven Stamkos (1st Star*)	February 15, 2010
Mike Smith (2nd Star*)	January 4, 2010
Johan Holmqvist (2nd Star*)	January 21, 2008
Vincent Lecavalier (1st Star*)	November 19, 2007
Vincent Lecavalier (1st Star*)	November 12, 2007
Brad Richards (3rd Star*)	February 26, 2007
Vincent Lecavalier (3rd Star*)	December 25, 2006
Vincent Lecavalier (2nd Star*)	December 11, 2006
Martin St. Louis (1st Star*)	November 26, 2006
Nikolai Khabibulin	March 1, 2004
Jassen Cullimore/Cory Sarich	November 17, 2003
Vincent Lecavalier	February 9, 2004
Vaclav Prospal	March 16, 2003
Nikolai Khabibulin	March 2, 2003
Nikolai Khabibulin	November 17, 2002
Nikolai Khabibulin	November 25, 2001
Daymond Langkow	February 24, 1997
Daren Puppa	April 15, 1996
Daren Puppa	March 11, 1996
Daren Puppa	November 27, 1995
Daren Puppa	January 10, 1994

ROOKIE OF THE MONTH

Brad Richards	October, 2000
Vincent Lecavalier	February, 1999
Daymond Langkow	February, 1997

*Three-Star system introduced for 2006-07 season

NHL ALL-STAR TEAM SELECTIONS

Martin St. Louis	2nd Team
	2012-13
Steven Stamkos	2nd Team
	2011-12
Steven Stamkos	2nd Team
	2010-11
Martin St. Louis	2nd Team
	2010-11
Martin St. Louis	2nd Team
	2009-10
Vincent Lecavalier	2nd Team
	2006-07
Martin St. Louis	2nd Team
	2006-07
Dan Boyle	2nd Team
	2006-07
Martin St. Louis	1st Team
	2003-04

ALL-TIME SWEATER NUMBERS

1	Wendell Young Jeff Reese Zac Bierk Evgeny Konstantinov Sean Burke	1992-93 - 1994-95 1995-96 1997-98 - 1999-00 2000-01 - 2002-03 2005-06	Rob Zamuner Ben Clymer Luke Richardson Michel Ouellet Noah Welch Brett Clark	1992-93 - 1998-99 1999-00 - 2003-04 2006-07 2007-08 2008-09 2010-11 - 2011-12	14 John Tucker Karl Dykhuis Robert Petrovicky Alexander Kharitonov Glen Metropolit Shane Willis Norm Milley Andrej Meszaros Brett Connolly	1992-93 - 1995-96 1997-98 - 1998-99 1998-99 - 1999-00 2000-01 2001-02 2001-02 2005-06 2008-09 - 2009-10 2011-12 - 2012-13	Mikael Renberg Chris Gratton Corey Spring Stan Drulia Vaclav Prospal Tim Wallace	1997-98 - 1998-99 1998-99 1998-99 1999-00 - 2000-01 2001-02 - 2002-03 2005-06 - 2008-09 2011-12
2	Stephane J.G. Richer Bob Beers Enrico Ciccone Bill Houlder Mike McBain Paul Mara Stan Neckar	1992-93 1992-93 - 1993-94 1993-94 1995-96 - 1996-97, 1999-00 1997-98 - 1998-99 1999-00 - 2000-01 2000-01 - 2002-03, 2003-04 2005-06 2007-08 2007-08 2008-09 - 2009-10 2010-11 - 2012-13	Ken Hodge Herb Raglan Jason Ruff Jamie Huscroft Vincent Lecavalier Michael Nylander Todd Warriner Martin Cibak Mark Recchi Matt Walker Randy Jones Mark Barberio	1992-93 1992-93 1993-94 1996-97 - 1997-98 1998-99 1999-00 1999-00 - 2000-01 2003-04, 2005-06 2008-09 2009-10 2010-11 2012-13	15 Keith Osborne Pat Elynuik Paul Ysebaert Jaroslav Svejkovsky Nikita Alexeev Brian Lee	1992-93 1993-94 1994-95 - 1998-99 1999-00 2001-02 - 2002-03, 2006-07 2011-12 - 2012-13	21 Tim Bergland Bob Halkidis Mick Vukota Jody Hull Craig Janney Alexandre Daigle Andreas Johansson Cory Sarich Mathieu Darche Cory Murphy David Hale Mattias Rittola Brandon Segal	1992-93 - 1993-94 1994-95 - 1995-96 1997-98 1997-98 1998-99 1998-99 1999-00 1999-00 - 2006-07 2007-08 2008-09 2009-10 2010-11 - 2011-12 2011-12
3	Doug Crossman Shawn Rivers Eric Charron Pavel Kubina Sami Helenius Sergey Gusev Grant Ledyard Marc Bergevin Doug Janik Ty Wishart Keith Aulie	1992-93 1992-93 1993-94 - 1995-96 1997-98 - 1998-99 1998-99 1998-99 - 1999-00 2000-01 - 2001-02 2002-03 2006-07 - 2007-08 2008-09 2011-12 - 2012-13	Anatoli Semenov Shayne Stevenson Dave Capuano Denis Savard Jason Wiemer Jeff Toms Michael Nylander Sami Helenius Jeff Shevalier Brian Holzinger Eric Perrin Steve Downie	1992-93 1992-93 1992-93 1993-94 1994-95 1995-96 - 1997-98 1998-99 1999-00 1999-00 - 2000-01 2002-03, 2006-07 2008-09 - 2011-12	16 Chris Kontos Jason Lafreniere Ben Hankinson Troy Mallette Darcy Tucker Juha Vlonen Alexander Svitov Jim Campbell Drew Miller Mark Parrish Teddy Purcell	1992-93 1993-94 1994-95 1997-98 1997-98 - 1999-00 2001-02 2002-03 - 2003-04 2005-06 2006-07 - 2008-09 2009-10 2009-10 2009-10 - 2012-13	22 Shawn Chambers Aaron Gavey Dino Ciccarelli Paul Mara Chris McAlpine Wayne Primeau Dan Boyle Marek Malik Ryan Shannon	1992-93 - 1994-95 1995-96 1996-97 - 1997-98 1998-99 - 1999-00 1999-00 1999-00 - 2000-01 2001-02 - 2007-08 2008-09 2011-12
4	Cory Cross Vincent Lecavalier	1993-94 - 1998-99 1999-00 - 2012-13	Adam Creighton Paul Brousseau Sandy McCarthy Mike Johnson John Emmons Jussi Jokinen Gary Roberts Sean Bergeheim Mike Angelidis	1992-93 - 1993-94 1996-97 - 1997-98 1997-98 - 1998-99 1999-00 - 2000-01 2000-01 2007-08 2008-09 2010-11 2012-13	17 Basil McRae Jason Lafreniere Gerard Gallant Brent Peterson Wendel Clark Steve Guolla Brian Holzinger Ryan Johnson Ryan Tobler Ruslan Fedotenko Jan Hlavac Radim Vrbata Todd Fedoruk Alex Killorn	1992-93 1992-93 1993-94 - 1994-95 1996-97 - 1997-98 1998-99 1999-00 1999-00 1999-00 - 2000-01 2001-02 2002-03 - 2006-07 2007-08 2008-09 2009-10 2012-13	23 Mike Hartman Chris Joseph Rich Sutter Ben Hankinson Brian Bellows Bryan Marchment Michal Sykora Petr Svoboda Janne Laukkanen Jamie Howard Mike Commodore	1992-93 1993-94 1994-95 1994-95 1995-96 - 1996-97 1997-98 1998-99 1998-99 1998-99 - 2000-01 2002-03 2008-09 2011-12
5	Rob Ramage Normand Rochefort Drew Bannister Igor Ulanov Bruce Gardiner Jassen Culimore Darryl Sydor Matt Carle Mattias Ohlund	1992-93 1993-94 1995-96 1995-96 - 1997-98 1999-00 1997-98 - 1998-99 2000-01 - 2003-04 2005-06 2008-09 2009-10 - 2012-13	Steve Kasper Bill McDougall Shawn Burr Steve Kelly Mike Johnson Sergey Gusev Kristian Kudroc Chris Dingman Jeff Halpern Tom Pyatt	1992-93 1993-94 1995-96 - 1996-97, 1999-00 1997-98 - 1998-99 1999-00 2000-01 2001-02 2001-02 - 2005-06 2007-08 - 2009-10 2011-12 - 2012-13	18 Rob DiMaio Denis Savard Daymond Langkow Marek Posmyk Ryan Tobler Zdeno Ciger Jimmie Olvestad Adam Hall	1992-93 - 1993-94, 2005-06 - 2006-07 1994-95 1995-96 - 1998-99 1999-00 - 2000-01 2001-02 2001-02 2002-03 2008-09, 2012-13	24 Danton Cole Jason Wiemer Reid Simpson Kyle Freadrich Shane Willis Andreas Karlsson Matt Pettinger Johan Harju Trevor Smith	1992-93 - 1994-95 1995-96 - 1997-98 1999-00 2000-01 2001-02 - 2003-04 2006-07 - 2007-08 2008-09 2010-11 2011-12
6	Alain Cote Donald Dufresne Adrien Plavsic Craig Wolanin Jeff Norton David Wilkie Karel Betik Brian Muir Adrian Aucoin Sascha Goc Andrew Hutchinson Josef Melichar Kurtis Foster Ryan Malone Sami Salo	1992-93 1993-94 1994-95 - 1995-96 1996-97 1996-97 - 1997-98 1997-98 - 1998-99 1998-99 1999-00 - 2000-01 2000-01 2001-02 2008-09 2008-09 2009-10 2010-11 2012-13	Jock Callander Jim Cummins John Cullen Ryan Malone Simon Gagne Martin Simard Pavel Kubina Alex Tanguay	1992-93 1993-94 1995-96 - 1998-99 2008-09 - 2009-10, 2011-12 - 2012-13 2010-11 1992-93 1993-94 1995-96 - 2005-06, 2010-11 - 2011-12 2009-10	19 Brian Bradley Steve Martins Brad Richards Stephane Veilleux Dominic Moore JT Brown B.J. Crombeen	1992-93 - 1997-98 1999-00 2000-01 - 2007-08 2009-10 2010-11 - 2011-12 2011-12 2012-13	25 Marc Bergevin Allan Egeland Dan Kesa Dwayne Hay Dave Andreychuk Matt Carle	1992-93 - 1994-95 1996-97 - 1997-98 1999-00 1999-00 2001-02 - 2005-06 2012-13
7					20 Michel Mongeau Jason Ruff Randy Gilhen Rudy Poeschek	1992-93 1992-93 1992-93 1993-94 - 1996-97	26 Matt Hervey Chris LiPuma Jay Wells Jason Bonsignore Mike Sillinger Martin St. Louis	1992-93 1993-94 - 1995-96 1996-97 1997-98 1998-99 - 1999-00 2000-01 - 2012-13



BE THE THUNDER™

27	Stan Drulia	1992-93	34	Mikael Andersson	1992-93 - 1998-99	44	Roman Hamrlik	1992-93 - 1997-98	61	Alex Selivanov	1998-99
	Jim Cummins	1994-95		Gordie Dwyer	1999-00 - 2001-02		Stephane J.J. Richer	1997-98 - 1999-00		Cory Stillman	2003-04
	Brantt Myhres	1994-95		Ryan Craig	2005-06 - 2009-10		Craig Millar	2000-01		Karl Stewart	2006-07 - 2007-08
	Alexander Semak	1994-95		Marc-Antoine Pouliot	2010-11		Nolan Pratt	2001-02 - 2006-07			
	David Shaw	1995-96 - 1997-98		JT Wyman	2011-12 - 2012-13		Steve Eminger	2008-09	62	Andrei Nazarov	1997-98 - 1998-99
	Brent Peterson	1998-99					Martins Karsums	2008-09		Kaspars Astashenko	2000-01
	Colin Forbes	1998-99 - 1999-00	35	Pat Jablonski	1992-93 - 1993-94		Nate Thompson	2009-10 - 2012-13			
	Jassen Cullimore	1999-00		Derek Wilkinson	1995-96 - 1998-99	46	Andrei Skopintsev	1998-99 - 1999-00	63	Tyler Johnson	2012-13
	Steve Martins	2000-01		Kevin Hodson	1999-00		Sheldon Keefe	2000-01			
	Sheldon Keefe	2000-01		Dieter Kochan	1999-00 - 2000-01		Nikolai Khabibulin	2000-01 - 2003-04	64	Jason Bonsignore	1997-98 - 1998-99
	Tim Taylor	2001-02 - 2007-08		Riku Helenius	2008-09 - 2009-10		Darren Reid	2005-06			
	Brandon Bochenski	2008-09 - 2009-10		Wayne Roloson	2010-11		Kyle Wanvig	2007-08			
	Bruno Gervais	2011-12		Sebastien Caron	2011-12				67	Benoit Pouliot	2012-13
28	Marc Bureau	1992-93 - 1994-95	36	Louie DeBrusk	1997-98	47	Brent Peterson	1998-99	71	Mario Larocque	1998-99
	Steven Finn	1995-96 - 1997-98		Alexander Kharitonov	2000-01		John Grahame	2002-03 - 2005-06		Filip Kuba	2006-07 - 2007-08
	Patrick Poulin	1995-96 - 1997-98		Matthew Barnaby	2000-01 - 2001-02		Marc-Andre Bergeron	2010-11 - 2012-13		Geoff Kinrade	2008-09
	Corey Spring	1997-98		Andre Roy	2001-02 - 2003-04	48	Michael Vernace	2010-11		Richard Panik	2012-13
	Kjell Samuelsson	1998-99			2006-07 - 2007-08						
	Reid Simpson	1999-00	37	Jussi Jokinen	2008-09	49	Brent Gretzky	1993-94 - 1994-95	73	Matt Elich	2000-01
	Nils Ekman	1999-00 - 2000-01		Steve Maltais	1992-93		David Wilkie	1998-99			
	Sheldon Keefe	2001-02 - 2002-03		Dmitry Afanasev	2000-01		Kaspars Astashenko	1999-00	74	Brantt Myhres	1996-97
	Zenon Konopka	2008-09 - 2009-10		Brad Lukowich	2002-03 - 2003-04		Blair Jones	2006-07 - 2007-08,		Nick Tarnasky	2005-06 - 2007-08
	Mathieu Roy	2010-11, 2012-13		Olaf Kolzig	2008-09		JT Brown	2009-10 - 2011-12		Ondrej Palat	2012-13
				Mark Parrish	2009-10	50			75	Radko Gudas	2012-13
							Richard Petiot	2008-09			
29	Joe Reekie	1992-93 - 1993-94		Darren Rumble	2002-03 - 2003-04	51			76	Evgeny Artyukhin	2005-06, 2008-09
	Alex Selivanov	1994-95 - 1998-99		Jay Leach	2007-08		Dale Rominski	1999-00		Pierre-Cedric Labie	2011-12 - 2012-13
	Viacheslav Butsayev	1999-00		Paul Szczecura	2008-09 - 2009-10		Kevin Quirk	2008-09			
	Pavel Torgaev	1999-00	38			52			77	Chris Gratton	1993-94 - 1996-97,
	Dan Boyle	2001-02		Darren Rumble	2002-03 - 2003-04		Radek Smolenak	2008-09			1998-99 - 1999-00,
	Dmitry Afanasev	2001-02 - 2006-07		Jay Leach	2007-08						2007-08 - 2008-09
	Craig MacDonald	2007-08		Paul Szczecura	2008-09 - 2009-10	53	Brandon Segal	2008-09		Victor Hedman	2009-10 - 2012-13
	Janne Niskala	2008-09	39						79		
	Brendan Mikkelsen	2011-12 - 2012-13		Enrico Ciccone	1993-94 - 1995-96,	54				Vladimir Vujtek	1997-98
				Dan Cloutier	1997-98 - 1998-99		Gaetan Royer	2001-02			
30	J.C. Bergeron	1992-93 - 1995-96		Doug O'Brien	1999-00 - 2000-01		Paul Ranger	2005-06 - 2009-10	80	Kevin Weekes	2000-01 - 2001-02
	Mark Fitzpatrick	1997-98		Mike Lundin	2005-06	55					
	Bill Ranford	1998-99		Anders Lindback	2007-08 - 2010-11		Drew Bannister	1995-96 - 1996-97,	85	Petr Klima	1993-94 - 1995-96
	Andrei Zyuzin	1999-00 - 2001-02			2012-13			1998-99			
	Kevin Hodson	2002-03	40	Shayne Stevenson	1992-93		Josef Boumedienne	2001-02	89	Cory Conacher	2012-13
	Marc Denis	2006-07 - 2007-08		Chris LiPuma	1992-93		Darryl Sydor	2003-04			
	Mike McKenna	2008-09		Johan Holmqvist	2006-07 - 2007-08		Shane O'Brien	2006-07 - 2008-09			
	Antero Niittymaki	2009-10		Dustin Tokarski	2009-10 - 2011-12		Matt Lashoff	2008-09 - 2009-10			
	Dan Ellis	2010-11					Matt Taormina	2012-13		91	Steven Stamkos
	Cedrick Desjardins	2010-11, 2012-13									2008-09 - 2012-13
	Dwayne Roloson	2011-12							92	Aaron Gavey	1996-97
	Ben Bishop	2012-13									
31	David Littman	1992-93	41	Maxim Galanov	2000-01						
	Rick Tabaracci	1996-97		Jimmie Olvestad	2001-02						
	Kevin Hodson	1998-99		Mike Smith	2007-08 - 2010-11						
	Rich Parent	1999-00									
	Wade Flaherty	2000-01	42	Matt Elich	1999-00	56					
	Dieter Kochan	2001-02		Sheldon Keefe	2001-02		Ian Herbers	1999-00			
	Karri Ramo	2006-07 - 2008-09		Junior Lessard	2007-08		Kyle Wanvig	2006-07			
	Dwayne Roloson	2010-11		Dana Tyrell	2010-11 - 2012-13		Vladimir Mihalik	2008-09 - 2009-10			
32	Peter Taglianetti	1992-93	43	Xavier Delisle	1998-99	57	Kristian Kudroc	2000-01	93	Daren Puppa	1993-94 - 1999-00
	Corey Schwab	1996-97 - 1998-99		Kyle Freadrich	1999-00						
	Craig Millar	2000-01		Thomas Ziegler	2000-01	58	Scott Jackson	2009-10	95	Michel Petit	1995-96
	Matt Smaby	2007-08 - 2010-11		Mathieu Biron	2001-02						
	Mathieu Garon	2011-12 - 2012-13		James Wright	2009-10 - 2010-11	59	Mike Angelidis	2011-12	97	Matt Gilroy	2011-12
33	Brantt Myhres	1994-95		Evan Oberg	2011-12						
	Yves Racine	1997-98									
	Benoit Hogue	1998-99									
	Fredrik Modin	1999-00 - 2005-06									
	David Koci	2008-09									

ALL-TIME DRAFT SELECTIONS

RD/NO.	PLAYER	POS	CLUB
2013			
1/3	Jonathan Drouin	LW	Halifax (QMJHL)
2/33	Adam Erne	LW	Quebec (QMJHL)
5/124	Kristers Gudleviskis	G	Riga Jr. (MHL)
6/154	Henri Ikonen	LW	Kingston (OHL)
7/184	Saku Salminen	C	Jokerit Jr. (Finland)
7/186	Joel Vermin	RW	Bern (Swiss-A)

2012			
1/10	Slater Koekkoek	D	Peterborough (OHL)
1/19	Andrey Vasilevskiy	G	Ufa Jr. (MHL)
2/40	Dylan Blujus	D	Brampton (OHL)
2/53	Brian Hart	LW	Exeter High School (N.H.)
3/71	Tanner Richard	C	Guelph (OHL)
4/101	Cedric Paquette	C	Blainville (QMJHL)
6/161	Jake Dotchin	D	Owen Sound (OHL)
7/202	Nikita Gusev	F	CSKA Jr. (MHL)

2011			
1/27	Vladislav Namestnikov	C	London (OHL)
2/58	Nikita Kucherov	LW	CSKA 2 (Russia Jr.)
5/148	Nikita Nesterov	D	Chelyabinsk 2 (Russia Jr.)
6/178	Adam Wilcox	G	Green Bay (USHL)
7/201	Matthew Peca	C	Pembroke (OHL)
7/208	Ondrej Palat	LW	Drummondville (QMJHL)

2010			
1/6	Brett Connolly	RW	Prince George (WHL)
3/63	Brock Boukeboom	D	Sault Ste. Marie (OHL)
3/66	Radko Gudas	D	Everett (WHL)
3/72	Adam Janosik	D	Gatineau (QMJHL)
4/96	Geoffrey Schemitsch	D	Owen Sound (AHL)
4/118	James Mullin	C/RW	Shat. St. Mary's (USHS)
6/156	Brendan O'Donnell	C	Winnipeg South (MJHL)
7/186	Teigan Zahn	D	Saskatoon (WHL)

2009			
1/2	Victor Hedman	D	Modo (Sweden)
1/29	Carter Ashton	RW	Lethbridge (WHL)
2/52	Richard Panik	RW	Trinec (Czech)
4/93	Alex Hutchings	LW	Barrie (OHL)
5/148	Michael Zador	G	Oshawa (OHL)
6/162	Jaroslav Janus	G	Erie (OHL)
7/183	Kirill Gotovets	D	Shattuck-St. Mary's (USHS)

2008			
1/1	Steven Stamkos	C	Sarnia (OHL)
4/117	James Wright	C	Vancouver (WHL)
5/122	Dustin Tokarski	G	Spokane (WHL)
5/147	Kyle DeCoste	RW	Brampton (OHL)
6/152	Mark Barberio	D	Moncton (QMJHL)
6/160	Luke Witkowski	D	Ohio (USHL)
7/182	Matias Sointu	RW	Ives Jr. (Finland)
7/203	David Carle	D	Shattuck-St. Mary's (USHS)

2007			
2/47	Dana Tyrell	C/RW	Prince George (WHL)
3/75	Luca Cunti	C	Dubendorf (Swiss-3)
3/77	Alexander Killorn	C	Deerfield (High-MA)
4/107	Mitch Fadden	C	Lethbridge (WHL)
5/150	Matt Marshall	C/RW	Nobles (High-MA)
6/167	Johan Harju	LW	Lulea (Sweden)
6/183	Torrie Jung	G	Kelowna (WHL)
7/197	Michael Ward	D	Lewiston (QMJHL)
7/210	Justin Courttnall	LW	Burnaby (BCCHL)

RD/NO.	PLAYER	POS	CLUB
2006			
1/15	Riku Helenius	G	Llves (Finland)
3/78	Kevin Quick	D	Salisbury H.S. (Conn.)
6/168	Dane Crowley	D	Swift Current (WHL)
7/198	Denis Kazionov	LW	Tver (Russia)

2005			
1/30	Vladimir Mihalik	D	Presov (Slovakia)
3/73	Radek Smolenak	LW	Kingston (OHL)
3/89	Chris Lawrence	C	Sault Ste. Marie (OHL)
4/92	Marek Bartanus	RW	Kosice (Slovakia Jr.)
4/102	Blair Jones	C	Moose Jaw (WHL)
5/133	Stanislav Lacey	RW	Chicoutimi (QMJHL)
6/163	Marek Kvapil	RW	Saginaw (OHL)
6/165	Kevin Beech	G	Sudbury (OHL)
7/225	John Wessbecker	D	Blake H.S. (Minn.)

2004			
1/30	Andy Rogers	D	Calgary (WHL)
2/65	Mark Tobin	LW	Rimouski (QMJHL)
4/102	Mike Lundin	D	U. of Maine (HE)
5/158	Brandon Elliott	D	Mississauga (OHL)
5/163	Dustin Collins	D	Northern Michigan (CCHA)
6/188	Jan Zapletal	D	Vsetin (Czech Jr.)
6/191	Karri Ramo	G	Pelicans (Finnish Jr.)
8/245	Justin Keller	LW	Kelowna (WHL)

2003			
2/34	Mike Egner	D	Calgary (WHL)
2/41	Matt Smaby	D	Shattuck-St. Mary's (USHS)
3/96	Jonathan Boutin	G	Halifax (QMJHL)
6/192	Doug O'Brien	D	Hull (QMJHL)
7/224	Gerald Coleman	G	London (OHL)
7/227	Jay Rosehill	D	Olds (AJHL)
8/255	Raimonds Danilics	F	Stalkers (Latvia Jr.)
8/256	Brady Greco	D	Chicago (USHL)
9/273	Albert Vishnyakov	LW	Kazan (Russia)
9/286	Zbynek Hrdel	RW	Rimouski (QMJHL)
9/287	Nick Tarnasky	C	Lethbridge (WHL)

2002			
2/60	Adam Henrich	LW	Brampton (OHL)
4/100	Dmitri Kazionov	C	Lada Togliatti (Russia)
5/135	Joseph Pearce	G	New Hampshire (EJHL)
5/162	Gerard Dicaire	D	Kootenay (WHL)
6/170	P.J. Atherton	D	Cedar Rapids (USHL)
6/174	Karri Akkanen	F	Ives Tampere (Finland Jr)
6/183	Paul Ranger	D	Oshawa (OHL)
7/213	Fredrik Norrena	G	TPS (Finland)
8/233	Vasily Koshechkin	G	Lada Togliatti (Russia-1)
8/255	Ryan Craig	C	Brandon (WHL)
8/256	Darren Reid	RW	Medicine Hat (WHL)
9/286	Alexei Glukhov	F	Khimik Voskresensk (Russia-2)
9/287	John Toffey	C	Ohio State (CCHA)

2001			
1/3	Alexander Svitov	C	Omsk (Russia)
2/47	Alexander Polushin	RW	Tver (Russia)
2/61	Andreas Holmqvist	D	Hammarby (Sweden)
3/94	Evgeny Artyukhin	RW	Podolsk (Russia-2)
4/123	Aaron Lobb	RW	London (OHL)
5/138	Paul Lynch	D	Valley Jr. (EJHL)
6/188	Arthur Femenella	D	Sioux City (USHL)
7/219	Dennis Packard	LW	Harvard (ECAC)
7/222	Jeremy Van Hoof	D	Ottawa (OHL)
8/252	J.F. Soucy	C	Montreal (QMJHL)
8/259	Dimitri Bezrukov	LW	Neftekhimik (Russia)
9/261	Vitali Smolianinov	C	Neftekhimik (Russia)
9/281	Ilya Solarev	LW	Molot Perm (Russia)
9/289	Henrik Bergfors	D	Soderstalje (Sweden Jr.)



BE THE THUNDER™

RD/NO.	PLAYER	POS	CLUB
2000			
1/8	Nikita Alexeev	RW	Erie (OHL)
2/34	Ruslan Zainullin	RW	Ak Bars Kazan (Russia)
3/81	Alexander Kharitonov	RW	Dynamo Moscow (Russia)
4/126	Johan Hagglund	C	Modo Jr. (Sweden Jr.)
5/161	Pavel Sedov	RW	Khimik Voskresensk (Russia-2)
6/191	Aaron Gionet	D	Kamloops (WHL)
7/222	Marek Priechodsky	D	Bratislava (Slovakia)
7/226	Brian Eklund	G	Brown University (ECAC)
8/233	Alexander Polukayev	G	SKA St. Petersburg (Russia-2)
9/263	Thomas Ziegler	C	HC Ambri-Piotta (Swiss)

1999			
2/47	Sheldon Keefe	RW	Barrie (OHL)
3/67	Evgeny Konstantinov	G	Ak Bars Kazan (Russia-2)
3/75	Brett Scheffelmanier	D	Medicine Hat (WHL)
3/88	Jimmie Olvestad	LW	Djurgardens IF Stockholm (Sweden)
5/127	Kaspars Astashenko	D	Cincinnati (IHL)
5/148	Michal Lanicek	G	Slavia Praha Jr. (Czech Jr.)
6/182	Fedor Fedorov	C	Port Huron (UHL)
7/187	Ivan Rachunek	LW	ZPS Zlin Jr. (Czech Jr.)
8/216	Erkki Rajamaki	F	Grand Rapids (IHL)
9/244	Mikko Kuparinen	D	HIFK Helsinki (Finland)

1998			
1/1	Vincent Lecavalier	C	Rimouski (QMJHL)
3/64	Brad Richards	LW	Rimouski (QMJHL)
3/72	Dmitry Afanasev	LW	Torpedo Yaroslavl (Russia-2)
4/92	Eric Beaudoin	LW	Guelph (OHL)
5/121	Curtis Rich	D	Calgary (WHL)
6/146	Sergei Kuznetsov	C	Torpedo Yaroslavl (Russia-2)
7/174	Brett Allan	C	Swift Current (WHL)
7/194	Oak Hewer	C	Sault Ste. Marie (OHL)
8/221	Daniel Hulak	D	Swift Current (WHL)
9/229	Chris Lyness	D	Rouyn-Noranda (QMJHL)
9/252	Martin Cibak	C	HK 32 Liptovsky Mikulas (Slovakia)

1997			
1/7	Paul Mara	D	Sudbury (OHL)
2/33	Kyle Kos	D	Red Deer (WHL)
3/61	Matt Elich	RW	Windsor (OHL)
5/108	Mark Thompson	D	Regina (WHL)
5/109	Jan Sulc	C	HC Chemopetrol Litvinov Jr. (Czech Jr.)
5/112	Karel Betik	D	Kelowna (WHL)
6/153	Andrei Skopintsev	D	TPS Turku (Finland)
7/168	Justin Jack	RW	Kelowna (WHL)
7/170	Eero Somervuori	RW	Jokerit Helsinki (Finland)
7/185	Samuel St. Pierre	RW	Victoriaville (QMJHL)
8/198	Shawn Skolney	D	Seattle (WHL)
9/224	Paul Comrie	C	University of Denver (WCHA)

1996			
1/16	Mario Larocque	D	Hull (QMJHL)
3/69	Curtis Tipler	RW	Regina (WHL)
5/125	Jason Robinson	D	Niagara Falls (OHL)
6/152	Nikolai Ignatov	D	CSKA Moscow (CIS-2)
6/157	Xavier Delisle	C	Granby (QMJHL)
7/179	Pavel Kubina	D	HC Vitkovice (Czech)

RD/NO.	PLAYER	POS	CLUB
1995			
1/5	Daymond Langkow	C	Tri-City (WHL)
2/30	Mike McBain	D	Red Deer (WHL)
3/56	Shane Willis	RW	Prince Albert (WHL)
5/108	Konsta Golokhvastov	LW	Dynamo Moscow (CIS)
6/134	Eduard Pershin	C	Dynamo Moscow (CIS)
7/160	Cory Murphy	D	Sault Ste. Marie (OHL)
8/186	Joe Cardarelli	LW	Spokane (WHL)
9/212	Zac Bierk	G	Peterborough (OHL)

1994			
Rd/No.	Player	Pos	Club
1/8	Jason Wiemer	LW	Portland (WHL)
2/34	Colin Cloutier	C	Brandon (WHL)
3/55	Vadim Epanchintsev	C	Spartak Moscow (CIS)
4/86	Dmitri Klevakin	LW	Spartak Moscow (CIS)
6/137	Daniel Juden	RW	Governor Dummer (USHS)
6/138	Bryce Salvador	D	Lethbridge (WHL)
7/164	Chris Maillet	D	Red Deer (WHL)
8/190	Alexei Baranov	C	Dynamo Moscow (CIS-2)
9/216	Yuri Smirnov	LW	Spartak Moscow (CIS)
10/242	Shawn Gervais	C	Seattle (WHL)
11/268	Brian White	D	Arlington Catholic (USHS)

1993			
1/3	Chris Gratton	C	Kingston (OHL)
2/29	Tyler Moss	G	Kingston (OHL)
3/55	Allan Egeland	C	Tacoma (WHL)
4/81	Marian Kacir	RW	Owen Sound (OHL)
5/107	Ryan Brown	D	Swift Current (WHL)
6/133	Kiley Hill	LW	Sault Ste. Marie (OHL)
7/159	Mathieu Raby	D	Victoriaville (QMJHL)
8/185	Ryan Nauss	LW	Peterborough (OHL)
9/211	Alexandre Laporte	D	Victoriaville (QMJHL)
10/237	Brett Duncan	D	Seattle (WHL)
11/263	Mark Szoke	LW	Lethbridge (WHL)

1992			
1/1	Roman Hamlik	D	AC ZPS Zlin (Czech)
2/26	Drew Bannister	D	Sault Ste. Marie (OHL)
3/49	Brent Gretzky	C	Belleville (OHL)
4/74	Aaron Gavey	C	Sault Ste. Marie (OHL)
5/97	Brantt Myhrnes	LW	Lethbridge (WHL)
6/122	Martin Tanguay	C	Verdun (QMJHL)
7/145	Derek Wilkinson	G	Detroit (OHL)
8/170	Dennis Maxwell	LW	Niagara Falls (OHL)
9/193	Andrew Kemper	D	Seattle (WHL)
10/218	Marc Tardif	LW	Shawinigan (QMJHL)
11/241	Tom MacDonald	C	Sault Ste. Marie (OHL)

SUPPLEMENTAL DRAFT SELECTIONS

YEAR	NO.	PLAYER	POS	AMATEUR CLUB
1994	8	Francois Bouchard	D	Northeastern University (HE)
1993	3	Brent Peterson	LW	Michigan Tech (WCHA)
1992	1	Cory Cross	D	University of Alberta (CIAU)

WAIVER DRAFT HISTORY

YEAR	PLAYER	POS	CLAIMED FROM
2001	Glen Metropolit	C	Washington
2000	Jason Podollan	RW	Los Angeles
1999	Viacheslav Butsayev	C	Ottawa
1998	Brent Gilchrist	LW	Detroit
1997	Mick Vukota	RW	NY Islanders
1992	Adam Creighton	C	NY Islanders

ALL-TIME PLAYER ACQUISITIONS & TRADES

JUN. 18, 1992 Acquired the following players in the 1992 NHL Expansion Draft:
RW Tim Bergland from Washington
D Jeff Blomberg from NY Rangers
C Brian Bradley from Toronto
G Frederic Chabot from Montreal
D Shawn Chambers from Washington
D Doug Crossman from Quebec
RW Rob DiMaio from NY Islanders
LW Mike Hartman from Winnipeg
RW Tim Hunter from Calgary
LW Steve Maltais from Quebec
D Bob McGill from Detroit
LW Basil McRae from Minnesota
C Michel Mongeau from St. Louis
RW Keith Osborne from Toronto
D Rob Ramage from Minnesota
D Joe Reekie from NY Islanders
C Anatoli Semenov from Edmonton
LW Shayne Stevenson from Boston
D Peter Taglianetti from Pittsburgh
LW Dan Vinnette from Chicago
G Wendell Young from Pittsburgh.

JUN. 19, 1992 Acquired G J.C. Bergeron from Montreal for G Frederic Chabot.
Acquired RW Danton Cole from Winnipeg for future considerations.
Acquired G Pat Jablonski, RW Darin Kimble, D Rob Robinson and RW Steve Tuttle from St. Louis for future considerations.

JUN. 19, 1992 Traded RW Tim Hunter to Quebec for future considerations.

JUN. 19, 1992 Signed free agent RW Mikael Andersson. Signed free agent D Shawn Rivers. Signed free agent D Scott Boston. Signed free agent D Chris LiPuma.

JULY 9, 1992 Signed free agent D Marc Bergevin.

JULY 10, 1992 Signed free agent LW Christian Campeau. Signed free agent LW Jean Blouin.

JULY 13, 1992 Signed free agent LW Rob Zamuner. Signed free agent D Jeff Buchanan.

JULY 21, 1992 Signed free agent LW Chris Kontos.

JULY 29, 1992 Signed free agent C Jack Callander. Signed free agent C Jason Lafreniere. Signed free agent G Mike Greenlay. Signed free agent D Stephane J.G. Richer.

AUG. 5, 1992 Signed free agent RW John Tuckey.

AUG. 18, 1992 Signed free agent C Mark Green.

AUG. 21, 1992 Signed free agent D Jim Bemming.

AUG. 27, 1992 Signed free agent G David Littman.

SEPT. 1, 1992 Signed free agent RW Stan Drulia. Signed free agent D Rick Lanz.

SEPT. 4, 1992 Acquired C Ken Hodge and D Matt Hervey from Boston for RW Darin Kimble and future considerations.

SEPT. 14, 1992 Acquired RW Martin Simard from Quebec to complete Jun. 19, 1992 trade which sent RW Tim Hunter to Quebec for future considerations.

SEPT. 25, 1992 Traded D Jeff Blomberg to Edmonton for future considerations.

OCT. 4, 1992 Acquired C Adam Creighton from the NY Islanders in the NHL Waiver Draft.

OCT. 16, 1992 Acquired C Marc Bureau off waivers from Minnesota.

OCT. 28, 1992 Acquired D Bob Beers from Boston for D Stephane J.G. Richer.

NOV. 3, 1992 Acquired C Dave Capuano and Vancouver's 1994 fourth-round draft choice from Vancouver for C Anatoli Semenov.

DEC. 8, 1992 Acquired C Steve Kasper from Philadelphia for LW Dan Vinnette.

JAN. 28, 1993 Acquired LW Jason Ruff and future considerations from St. Louis for LW Basil McRae, D Doug Crossman and Tampa Bay's 1996 fourth-round draft choice.

FEB. 12, 1993 Acquired RW Herb Raglan from Quebec for C Michel Mongeau, RW Martin Simard and RW Steve Tuttle.

MAR. 20, 1993 Acquired D Eric Charron, D Alain Cote and future considerations from Montreal for D Rob Ramage.

MAR. 22, 1993 Acquired C Randy Gilhen from the NY Rangers for LW Mike Hartman. Acquired Pittsburgh's 1993 third-round draft choice from Pittsburgh for D Peter Taglianetti.

JUN. 2, 1993 Signed free agent D Eric Dubois.

JUN. 8, 1993 Acquired D Dennis Vial from Detroit for LW Steve Maltais.

JUN. 16, 1993 Acquired RW Petr Klima from Edmonton for Tampa Bay's 1994 third-round draft choice.

JUN. 19, 1993 Acquired D Peter Ahola from San Jose for C Dave Capuano.

JUN. 20, 1993 Acquired D Donald Dufresne from Montreal to complete Mar. 20, 1993 trade that sent D Rob Ramage to Montreal.

JUN. 25, 1993 D Dennis Vial claimed by Anaheim and G Randy Gilhen claimed by Florida in 1993 NHL Expansion Draft. Selected G Glenn Healy from Anaheim and G Daren Pugga from Florida in Phase II of the 1993 NHL Expansion Draft. Acquired Tampa Bay's 1993 third-round draft choice from the NY Rangers (previously acquired by the NY Rangers as compensation for Rob Zamuner signing) in exchange for G Glenn Healy.

JULY 21, 1993 Signed free agent LW Gerard Gallant.

JULY 29, 1993 Signed free agent C Denis Savard.

AUG. 10, 1993 Signed free agent RW/D Rudy Poeschek.

AUG. 13, 1993 Signed free agent C Bill McDougall.

SEPT. 27, 1993 Signed free agent D Normand Rochefort.

OCT. 5, 1993 Traded D Peter Ahola to Calgary for future considerations.

OCT. 22, 1993 Acquired RW Pat Elynuik from Washington for future considerations.

NOV. 11, 1993 Acquired D Chris Joseph from Edmonton for D Bob Beers.

FEB. 21, 1994 Traded G Pat Jablonski to Toronto for future considerations.

MAR. 18, 1994 Acquired RW Jim Cummins and Philadelphia's 1995 fourth-round draft choice from Philadelphia for RW Rob DiMaio.

MAR. 19, 1994 Acquired Los Angeles' 1994 sixth-round draft choice from Los Angeles for D Donald Dufresne. RW Tim Bergland claimed off waivers by Washington.

MAR. 21, 1994 Acquired D Enrico Ciccone, Washington's 1994 third-round draft choice and considerations acquired from a previous trade for Pat Elynuik from Washington for D Joe Reekie.

MAY 31, 1994 Acquired LW Jeff Toms from New Jersey for Vancouver's 1994 fourth-round draft choice.

JUN. 29, 1994 Acquired Anaheim's 1994 third-round draft choice from Anaheim for Washington's 1994 third-round choice and Tampa Bay's 1995 fourth-round draft choice.

SEPT. 6, 1994 Acquired RW Alex Selivanov from Philadelphia for Philadelphia's 1995 fourth-round draft choice.

OCT. 6, 1994 Acquired D Tom Tilley from St. Louis for C Adam Creighton.

JAN. 18, 1995 D Chris Joseph claimed by Pittsburgh in NHL Waiver Draft.

FEB. 10, 1995 D Bob Halkidis off waivers from Detroit.

FEB. 16, 1995 Traded G Wendell Young to Pittsburgh for future considerations.

FEB. 22, 1995 Acquired RW Paul Ysebaert and RW Rich Sutter from Chicago for RW Jim Cummins, D Jeff Buchanan and D Tom Tilley.

MAR. 13, 1995 Traded RW Rich Sutter to Toronto for future considerations.

MAR. 14, 1995 Acquired C Alexander Semak and RW Ben Hankinson from New Jersey for D Shawn Chambers and RW Danton Cole.

MAR. 23, 1995 Acquired D Adrien Plavsic from Vancouver for Tampa Bay's 1997 fifth-round draft choice.

APR. 6, 1995 Acquired Chicago's 1996 sixth-round draft choice from Chicago for C Denis Savard.

JUN. 30, 1995 Acquired LW Brian Bellows from Montreal for C Marc Bureau.

JULY 24, 1995 Signed free agent RW Corey Spring.

JULY 26, 1995 Signed free agent D Bill Houlder.

AUG. 17, 1995 Acquired LW Shawn Burr and Detroit's 1996 third-round draft choice from Detroit for D Marc Bergevin and RW Ben Hankinson. Acquired D David Shaw from Boston for Detroit's 1996 third-round draft choice.

SEPT. 11, 1995 Signed free agent C John Cullen.

SEPT. 14, 1995 Acquired the NY Islanders' 1997 fifth-round draft choice from the NY Islanders for C Alexander Semak.

OCT. 5, 1995 Acquired D Steven Finn from Colorado for Colorado's 1997 fourth-round draft choice.

NOV. 13, 1995 Acquired D Michel Petit from Los Angeles for D Steven Finn.

NOV. 16, 1995 Traded D Eric Charron to Washington for future considerations.

DEC. 1, 1995 Acquired G Jeff Reese from Hartford for Hartford's 1996 ninth-round draft choice.

MAR. 20, 1996 Acquired LW Patrick Poulin, D Igor Ulanov and Chicago's 1996 second-round draft choice from Chicago for D Enrico Ciccone and Tampa Bay's 1996 second-round draft choice.

MAY 1, 1996 Signed free agent LW David Matsos.

JUN. 22, 1996 Acquired G Corey Schwab from New Jersey for G Jeff Reese, Chicago's 1999 second-round draft choice and Tampa Bay's 1996 eighth-round draft choice.

JULY 29, 1996 Acquired D Craig Wolanin from Colorado for Tampa Bay's 1998 second-round choice.

AUG. 3, 1996 Signed free agent D Jay Wells.

AUG. 22, 1996 Acquired Los Angeles' 1997 third-round draft choice from Los Angeles for RW Petr Klima.

AUG. 27, 1996 Acquired RW Dino Ciccarelli from Detroit for Tampa Bay's 1998 fourth-round draft choice.

SEPT. 10, 1996 Signed free agent RW Paul Brousseau.

NOV. 18, 1996 Acquired Anaheim's 1997 sixth-round draft choice from Anaheim for LW Brian Bellows.

NOV. 19, 1996 Acquired G Rick Tabaracci from Calgary for C Aaron Gavey.

NOV. 31, 1997 Acquired Toronto's 1998 third-round draft choice from Toronto for D Craig Wolanin.

MAR. 18, 1997 Acquired D Jeff Norton from Edmonton for D Drew Bannister and Tampa Bay's 1997 sixth-round draft choice. Acquired D Jamie Huscroft from Calgary for G Tyler Moss.

JUN. 21, 1997 Acquired San Jose's 1997 fifth-round draft choice from San Jose for LW Shawn Burr. Acquired Calgary's 1998 fourth-round draft choice from Calgary for G Rick Tabaracci.

JULY 16, 1997 Acquired D Vladimir Vujtek from Edmonton for RW Brantt Myhrnes.

AUG. 20, 1997 Signed free agent D Yves Racine.

Acquired Philadelphia's 1998, 1999, 2000 and 2001 first-round draft choices as compensation for Philadelphia's signing of Group II free agent C Chris Gratton. Acquired RW Mikael Renberg and D Karl Dykhuis from Philadelphia for Philadelphia's 1998, 1999, 2000 and 2001 first-round draft choices (previously acquired).



BE THE THUNDER™

AUG. 26, 1997 SEPT. 23, 1997 SEPT. 28, 1997	Signed free agent D Victor Ignatjev. Signed free agent LW Louie DeBrusk. Acquired RW Mick Vukota from the NY Islanders in the NHL Waiver Draft.	OCT. 28, 1999 OCT. 29, 1999	C Viacheslav Butsayev claimed off waivers by Ottawa. Claimed C Steve Martins off waivers from Ottawa. Traded D Mikko Kuparinen to Atlanta for future considerations.
OCT. 2, 1997 NOV. 19, 1997 DEC. 30, 1997	Signed free agent LW Troy Mallette. LW Jeff Toms claimed off waivers by Washington. Acquired D Bryan Marment, C Steve Kelly and C Jason Bonsignore from Edmonton for D Roman Hamrik and the rights to C Paul Comrie.	NOV. 10, 1999 NOV. 11, 1999 NOV. 12, 1999	D Bill Houlder claimed off waivers by Nashville. Acquired C Bruce Gardiner from Ottawa for LW Colin Forbes. Acquired D Bryan Muir and LW Reid Simpson from Chicago for C Michael Nylander.
JAN. 15, 1998	Acquired RW Stephane Richer, C Darcy Tucker and D David Wilkie from Montreal for LW Patrick Poulin, D Igor Ulanov and LW Mick Vukota. Acquired RW Jody Hull and G Mark Fitzpatrick from Florida for RW Dino Ciccarelli and D Jeff Norton.	NOV. 20, 1999	Acquired the rights to LW Niklas Elman and Calgary's 2000 fourth-round draft choice from Calgary for LW Andreas Johansson.
JAN. 22, 1998 MAR. 14, 1998 MAR. 24, 1998	Acquired D Jassen Collimore off waivers from Montreal. Acquired D Enrico Ciccone from Vancouver for D Jamie Huscroft. Acquired RW Sandy McCarthy and Calgary's 1998 third- and fifth-round draft choices from Calgary for LW Jason Wiemer. Acquired RW Andrei Nazarov, future considerations and a conditional exchange of 1998 first-round draft choices from San Jose for Ds Bryan Marment and David Shaw.	NOV. 26, 1999 NOV. 29, 1999	Acquired LW Gordie Dwyer from Montreal for D Mike McEbin. Claimed LW Pavel Torgaev off waivers from Calgary. Acquired LW Todd Warriner from Toronto for Tampa Bay's 2000 third-round draft choice.
JUN. 11, 1998	Acquired C Craig Janney from Phoenix for LW Louie DeBrusk and Tampa Bay's 1998 fifth-round draft choice.	JAN. 13, 2000	Acquired D Chris McAlpine and G Rich Parent from St. Louis for RW Stephane Richer.
JUN. 18, 1998	Acquired G Bill Ranford from Washington for Tampa Bay's 1998 third-round draft choice and Tampa Bay's 1999 second-round draft choice.	JAN. 17, 2000	Acquired RW Jaroslav Svejksky from Washington for Tampa Bay's 2001 third-round draft choice and 2000 seventh-round draft choice.
JUN. 26, 1998 JUN. 27, 1998	RW Paul Brousseau claimed by Nashville in 1998 NHL Expansion Draft. Acquired Colorado's 1998 seventh-, eighth-, and ninth-round draft choices for Tampa Bay's 1999 sixth-round choice.	FEB. 9, 2000	Acquired RW Mike Johnson and D Marek Posmyk and Toronto's 2000 fifth-, and sixth-round draft choices for C Darcy Tucker and Tampa Bay's 2000 fourth-round draft choice.
JULY 16, 1998 JULY 17, 1998	Signed free agent LW Wendel Clark. Acquired D Michal Sykora from Chicago for G Mark Fitzpatrick and Tampa Bay's 1999 fourth-round draft choice.	MAR. 1, 2000 MAR. 8, 2000 MAR. 9, 2000	LW Steve Guolla claimed off waivers by Atlanta. Traded LW Jeff Sheavler to Ottawa for future considerations. Traded D Ian Herbers to the NY Islanders for the NY Islanders' 2000 seventh-round draft choice.
JULY 29, 1998 JULY 30, 1998 OCT. 5, 1998	Signed free agent C Benoit Hogue. Signed free agent C Jesse Belanger. Acquired LW Brent Gilchrist from Detroit in 1998 NHL Waiver Draft. Acquired Detroit's 1999 sixth-round draft choice for LW Brent Gilchrist.	MAR. 10, 2000	Acquired C Wayne Primeau, C Brian Holzinger, D Cory Sarich and Buffalo's 2000 third-round draft choice from Buffalo for C Chris Gratton and Tampa Bay's 2001 second-round draft choice.
OCT. 13, 1998 DEC. 10, 1998	Signed free agent D Kjell Samuelsson. Acquired D Drew Bannister from Anaheim for Tampa Bay's 2000 fifth-round draft choice.	MAR. 11, 2000 MAR. 14, 2000	Acquired D Mikko Kuparinen from Atlanta for D Chris McAlpine. Acquired C Ryan Johnson and LW Dwayne Hay from Florida for C Mike Sillinger.
DEC. 12, 1998	Acquired C Chris Gratton and RW Mike Sillinger from Philadelphia for RW Mikael Renberg and C Daymond Langkow.	MAR. 27, 2000 MAR. 30, 2000 APR. 13, 2000 JUN. 1, 2000	Signed free agent G Dieter Kochan. Signed free agent D Kenton Smith. Signed free agent D Mike Jones. Traded the rights to LW Eric Beaudoin to Florida for Florida's seventh-round draft choice in 2000.
DEC. 28, 1998 DEC. 28, 1998 JAN. 18, 1999	Traded D Enrico Ciccone to Washington for future considerations. Acquired D Petr Svoboda from Philadelphia for D Karl Dykhuis. Acquired the NY Islanders' 1999 sixth-round draft choice for C Craig Janney.	JUN. 2, 2000	Traded G Kevin Hodson to Montreal for Montreal's 2000 seventh-round draft choice.
JAN. 19, 1999 JAN. 29, 1999	Acquired C Michael Nylander from Calgary for RW Andrei Nazarov. Acquired C Alexandre Daigle from Edmonton for RW Alex Selivanov. Acquired D Sami Helenius from Calgary for future considerations.	JUN. 4, 2000	Traded G Rich Parent to Ottawa for Ottawa's seventh-round draft choice in the 2000 entry draft.
FEB. 14, 1999 MAR. 18, 1999 MAR. 20, 1999	Signed free agent C Robert Petrovicky. Traded LW Brent Peterson to Pittsburgh for future considerations. Acquired RW Colin Forbes and a conditional draft choice from Philadelphia in 1999 or 2000 for RW Sandy McCarthy and LW Mikael Andersson.	JUN. 24, 2000	Acquired D Kevin Hodson to Montreal for Montreal's 2000 seventh-round draft choice.
MAR. 21, 1999	Acquired D Sergey Gusev from Dallas for C Benoit Hogue and a conditional draft choice in 2001.	JUN. 25, 2000	Acquired Philadelphia's fourth-round draft choice in 2000 for Tampa Bay's sixth- and ninth-round draft choice in 2000 and Montreal's seventh-round draft choice in 2000 (previously acquired). Acquired Buffalo's seventh- and ninth-round draft choices in 2001 for Ottawa's seventh-round draft choice in 2000 (previously acquired). Acquired New Jersey's ninth-round draft choice in 2000 for Tampa Bay's eighth-round draft choice in 2001.
MAR. 23, 1999	Acquired G Kevin Hodson and Detroit's 1999 second-round draft choice from Detroit for LW Wendel Clark and Detroit's 1999 sixth-round draft choice. Acquired a conditional draft choice from Detroit for G Bill Ranford. Acquired a conditional draft choice from Colorado for D Sami Helenius.	JULY 31, 2000 SEPT. 29, 2000	Signed free agent RW Martin St. Louis. Acquired RW Jason Podolansky from Los Angeles in the 2000 NHL Waiver Draft. LW Dwayne Hay claimed by Calgary in the 2000 NHL Waiver Draft.
JUN. 26, 1999	Acquired Chicago's 1999 first-round draft choice, Vancouver's 1999 third-round draft choice and Buffalo's 1999 third-round draft choice from Vancouver for Tampa Bay's 1999 first-round draft choice.	OCT. 25, 2000 NOV. 3, 2000 JAN. 4, 2001	Traded D Craig Millar off waivers from Nashville. Claimed D Maxim Galanov off waivers from Florida. Traded C Steve Martins to the NY Islanders for a 2001 conditional draft choice.
JUN. 30, 1999	Acquired G Dan Cloutier, LW Niklas Sundstrom and the NY Rangers' 2000 first- and third-round draft choices from the NY Rangers for Chicago's 1999 first-round draft choice (previously acquired). Traded LW Rob Zamuner and Tampa Bay's second-round draft pick in 2002 for LW Andreas Johansson as compensation for Tampa Bay's signing of Ottawa general manager Rick Dudley.	JAN. 21, 2001	Traded D Bryan Muir to Colorado for Colorado's 2001 eighth-round draft choice.
JULY 5, 1999 JULY 16, 1999	Signed free agent LW Jeff Sheavler. Signed free agent LW Kyle Freadrich. Signed free agent LW Dale Rominski.	FEB. 1, 2001	Acquired RW Matthew Barnaby from Pittsburgh for C Wayne Primeau.
JULY 22, 1999 AUG. 4, 1999	Signed free agent D Phil von Stefenelli. Acquired D Andrei Zyuzin, D Bill Houlder, LW Shawn Burr and LW Steve Guolla from San Jose for LW Niklas Sundstrom and the NY Rangers' 2000 third-round draft choice.	FEB. 7, 2001	Signed free agent D Grant Ledyard.
AUG. 5, 1999	Acquired G Jeff Reese and Toronto's 2000 ninth-round draft choice for Tampa Bay's 2000 ninth-round draft choice.	FEB. 16, 2001	Acquired D Adrian Aucoin and Vancouver's 2001 second-round draft choice from Vancouver for G Dan Cloutier.
SEPT. 6, 1999 SEPT. 27, 1999 SEPT. 29, 1999 OCT. 1, 1999	Signed free agent RW Dan Kesa. Acquired C Viacheslav Butsayev from Ottawa in the 1999 Waiver Draft. Signed free agent RW Stan Drulia. Signed free agent D Ian Herbers. Acquired LW Fredrik Modin from Toronto for D Cory Cross and a seventh-round choice in the 2001 Entry Draft.	FEB. 20, 2001 MAR. 5, 2001	Acquired G Wade Flaherty from the NY Islanders for a 2001 conditional draft choice. Acquired LW Konstantin Kalmikov from Toronto for D Maxim Galanov.
OCT. 2, 1999 OCT. 3, 1999	Signed free agent D Ben Clymer. Traded RW Alexandre Daigle to the NY Rangers for future considerations.	MAR. 13, 2001	Acquired C John Emmons from Ottawa for D Craig Millar. Traded D Grant Ledyard to Dallas for Dallas' 2001 seventh-round draft choice.
OCT. 7, 1999	Acquired New Jersey's 2000 seventh-round draft choice from New Jersey for C Steve Kelly.	JUN. 18, 2001 JUN. 22, 2001	Acquired RW Juha Ylonen from Phoenix for LW Todd Warriner. Acquired D Mathieu Biron and the NY Islanders' 2002 second-round draft choice from the NY Islanders for D Adrian Aucoin and RW Alexander Kharitonov.
		JUN. 23, 2001	Acquired New Jersey's second-round draft choice in 2001 from Washington for NY Islanders' second-round draft choice in 2002 (previously acquired). Acquired New Jersey's third-round draft choice in 2001 from Ottawa for Tampa Bay's fourth-round and Buffalo's seventh-round draft choice in 2001 (previously acquired).

JUN. 24, 2001

Acquired D Nolan Pratt from Colorado for Los Angeles' sixth-round draft choice in 2001 (previously acquired). Acquired Philadelphia's fourth, fifth and sixth-round draft choices in 2001 for Tampa Bay's third-round draft choice in 2002. Acquired Los Angeles' sixth-round draft choice and Buffalo's sixth-round draft choice in 2001 for Toronto's fifth-round draft choice in 2001 (previously acquired). Acquired Philadelphia's eighth-round draft choice in 2001 and ninth-round draft choice in 2002 for Tampa Bay's seventh-round draft choice in 2002. Acquired Colorado's ninth-round draft choice in 2001 for Tampa Bay's ninth-round draft choice in 2002.

JUN. 30, 2001

Acquired C Tim Taylor from the NY Rangers for LW Nils Ekman and LW Kyle Freadrich.

JULY 10, 2001

Acquired C Vaclav Prospal from Florida for C Ryan Johnson and a 2003 sixth-round draft choice

JULY 13, 2001

Signed free agent LW Dave Andreychuk and free agent D Grant Ledyard.

AUG. 21, 2001

Signed free agent LW Ryan Tobler.

SEPT. 28, 2001

Claimed C Glen Metropolit from Washington in the 2001 Waiver Draft.

OCT. 19, 2001

Signed free agent RW Gaetan Royer.

NOV. 9, 2001

Acquired D Josef Boumedienne, D Sascha Goc and RW Anton But from New Jersey for D Andrei Zuzin.

DEC. 12, 2001

Acquired LW Zdeno Ciger from the NY Rangers for RW Matthew Barnaby.

DEC. 28, 2001

Acquired D Harlan Pratt from Carolina for D Kaspars Astashenko.

JAN. 7, 2002

Acquired D Dan Boyle from Florida for a 2003 fifth-round draft choice.

MAR. 5, 2002

Acquired LW Chris Dingman and RW Shane Willis from Carolina for G Kevin Weekes.

MAR. 15, 2002

Acquired RW Andre Roy and a 2002 sixth-round draft choice from Ottawa for RW Jua Ylonen.

MAY 29, 2002

Signed free agent G Kevin Hodson.

JUN. 21, 2002

Acquired RW Ruslan Fedotenko, Tampa Bay's and Phoenix's second-round choices (both previously acquired) in the 2002 NHL Entry Draft from Philadelphia for Tampa Bay's first-round choice in the 2002 NHL Entry Draft.

JUN. 22, 2002

Acquired D Brad Lukowich and Dallas's seventh-round choice in the 2003 NHL Entry Draft from Dallas for Tampa Bay's second-round choice in the 2002 NHL Entry Draft. Acquired the San Jose's second and fifth-round choices in the 2002 NHL Entry Draft from San Jose for Phoenix's second-round choice (previously acquired) in the 2002 NHL Entry Draft.

JUN. 23, 2002

Acquired Carolina's sixth-, eighth- and ninth-round choices and Philadelphia's eight-round choice (previously acquired) in the 2002 NHL Entry Draft from Carolina for Tampa Bay's fourth-round choice in the 2003 NHL Entry Draft. Acquired Ottawa's seventh-round choice in the 2002 NHL Entry Draft from Ottawa for D Josef Boumedienne.

SEPT. 11, 2002

Signed Free agent D Darren Rumble.

OCT. 4, 2002

D Mathieu Biron claimed by Columbus in NHL Waiver Draft.

OCT. 10, 2002

Acquired LW Boyd Kane from the NY Rangers in exchange for RW Gordie Dwyer.

JAN. 13, 2003

Acquired G John Grahame from Boston in exchange for Tampa Bay's fourth-round choice in the 2004 NHL Entry Draft.

JAN. 16, 2003

G Kevin Hodson retired and was assigned a coaching/scouting position within the organization.

JAN. 23, 2003

Signed D Corey Foster.

MAR. 11, 2003

Claimed D Janne Laukkanen off waivers from the NY Rangers. Acquired D Marc Bergevin from Pittsburgh for C Brian Holzinger.

MAY 12, 2003

Acquired Pittsburgh's ninth-round selection in the 2003 NHL Entry Draft from Pittsburgh in exchange for D Marc Bergevin.

JUN. 19, 2003

Signed free agent C Eric Perrin.

JUN. 21, 2003

Acquired LW Cory Stillman from St. Louis in exchange for Tampa Bay's second round choice (David Backes) in the 2003 NHL Entry Draft on Jun. 21, 2003.

JUN. 22, 2003

Sent a seventh-round choice in the 2004 NHL Entry Draft to Philadelphia in exchange for pick #255 in the eighth round, and sent their ninth-round choice in 2004 to Philadelphia for pick #286.

JULY 23, 2003

Signed free agent D Pascal Trepanier.

OCT. 24, 2003

Claimed RW Sheldon Keefe off waivers from the New York Rangers. Acquired an eighth-round pick at the 2004 NHL Entry Draft (Justin Keller) from St. Louis in exchange for LW Erkki Rajamaki.

JAN. 27, 2004

Acquired D Darryl Sydor and a fourth-round pick in the 2004 NHL Entry Draft in exchange for C Alexander Svitov and a third-round pick in 2004.

FEB. 25, 2004

Acquired D Timo Helbling from Nashville for an eighth round selection in 2004.

MAR. 9, 2004

Acquired D Stan Necker from Nashville in exchange for a sixth round choice in the 2004 NHL Entry Draft.

JUN. 27, 2004

D Acquired the 158th, 188th, and 191st picks in the 2004 NHL Entry Draft from Philadelphia in exchange for Tampa Bay's third round selection in 2005.

JULY 19, 2004

Signed unrestricted free agent C Craig Darby.

JULY 26, 2004

Signed unrestricted free agent C Jarrod Skalde and LW Steve McLaren.

JULY 30, 2004

Signed unrestricted free agent D Terry Virtue.

AUG. 16, 2004

Acquired C Vaclav Prospal from Anaheim in exchange for a second-round pick in 2005.

SEP. 15, 2004

AUG. 5, 2005

AUG. 9, 2005

AUG. 18, 2005

AUG. 26, 2005

SEP. 7, 2005

JAN. 10, 2006

FEB. 8, 2006

JUN. 1, 2006

JULY 1, 2006

JULY 1, 2006

JULY 1, 2006

JULY 2, 2006

JULY 2, 2006

JULY 4, 2006

JULY 6, 2006

JULY 11, 2006

JULY 15, 2006

NOV. 9, 2006

DEC. 2, 2006

JAN. 20, 2007

JAN. 31, 2007

FEB. 24, 2007

FEB. 27, 2007

APR. 6, 2007

MAY 31, 2007

JUN. 13, 2007

JUN. 14, 2007

JUN. 23, 2007

JULY 1, 2007

JULY 2, 2007

JULY 3, 2007

JULY 4, 2007

JULY 6, 2007

JULY 12, 2007

NOV. 17, 2007

JAN. 15, 2008

FEB. 26, 2008

APR. 24, 2008

JUN. 2, 2008

JUN. 18, 2008

JUN. 21, 2008

JUN. 28, 2008

JUN. 29, 2008

JUN. 30, 2008

JULY 1, 2008

Signed unrestricted free agent Andre Deveaux.

Signed free agent LW Mitch Fritz.

Signed unrestricted free agents G Sean Burke and RW Rob DiMaio.

Signed free agent RW Jim Campbell, RW Norm Milley and C Jason Jaspers.

Signed G Morgan Cey.

Signed free agent D Todd Rohloff.

Placed LW Dave Andreychuk on waivers, did not require him to report.

Acquired LW Zdenek Biatny from Boston in exchange for G Brian Eklund.

Signed unrestricted free agent G Johan Holmqvist.

Signed unrestricted free agent C Andreas Karlsson.

Signed unrestricted free agent D Andy Delmore.

Acquired G Marc Denis from Columbus in exchange for LW Fredrik Modin and G Fredrik Norrena.

Acquired Dallas' fourth round pick in the 2008 NHL Entry Draft in exchange for D Darryl Sydor.

Signed unrestricted free agent D Filip Kuba.

Signed G Marc Denis.

Signed unrestricted free agent D Doug Janik.

Signed unrestricted free agent D Luck Richardson.

Signed unrestricted free agent C Eric Healey.

Acquired C Daniel Corso from Philadelphia in exchange for RW Darren Reid.

Claimed LW Andre Roy off re-entry waivers from Pittsburgh.

Acquired G Ryan Munce from Los Angeles in exchange for a fourth-round draft pick in 2008.

Acquired RW Kyle Wanvig and RW Stephen Baby from Atlanta in exchange for D Andy Delmore and RW Andre Deveaux.

Acquired D Shane O'Brien and a third-round pick in 2007 from Anaheim in exchange for G Gerald Coleman and Tampa Bay's first-round pick in 2007.

Acquired D Joe Rullier from Anaheim in exchange for D Doug O'Brien.

Acquired RW Jason Ward from Los Angeles in exchange for a fifth-round pick in 2007. Acquired RW Karl Stewart and a sixth-round draft pick in 2008 from Chicago in exchange for Nikita Alexeev.

Signed D Vladimir Mihalik.

Signed G Riku Helenius and C Chris Lawrence.

Signed C Chris Gratton from Florida in exchange for a second round pick in 2007 or 2008 (Florida's option).

Signed LW Jan Hlavac.

Acquired the 150th (Matt Marshall), 183rd (Torrie Jung) and 210th (Justin Courtall) overall picks in the 2007 NHL Entry Draft from Ottawa in exchange for Dallas' fourth-round pick in 2008 (previously acquired).

Signed RW Michel Ouellet.

Signed LW Craig MacDonald and LW Mathieu Darche.

Signed D Brad Lukowich, D Jay Leach and D David Schneider.

Acquired D Bryce Lampman from the NY Rangers in exchange for LW Mitch Fritz.

Signed D Dan Jancevski.

Signed D Mike Lundin.

Acquired D Mario Scalzo from Dallas in exchange for D Bryce Lampman.

Acquired RW Junior Lessard from Dallas in exchange for D Dan Jancevski.

Acquired D Alexander Picard and a conditional draft pick from Philadelphia in exchange for Vaclav Prospal.

Acquired G Mike Smith, C Jeff Halpern, LW Jussi Jokinen and a fourth-round pick in 2009 from Dallas in exchange for C Brad Richards and G Johan Holmqvist.

Acquired RW Brandon Segal and a seventh-round pick in 2008 from Anaheim in exchange for D Jay Leach.

Acquired a seventh-round pick in 2008 from Nashville in exchange for LW Jan Hlavac.

Signed F Paul Szczecura.

Signed D Kevin Quick.

Acquired the rights to C/LW Vaclav Prospal from Philadelphia in exchange for Nashville's seventh-round pick (previously acquired), 196th overall, in the 2008 NHL Entry Draft.

Acquired a fourth-round pick, 117th overall, (James Wright) and a fifth-round pick, 147th overall, (Kyle DeCosta) at the 2008 NHL Entry Draft along with a third-round pick in 2009 from San Jose in exchange for Tampa Bay's third-round pick, 62nd overall, in 2008.

Acquired the rights to LWs Ryan Malone and Gary Roberts from Pittsburgh in exchange for a conditional draft pick in 2009. (Both signed Jun. 30, 2008)

Acquired the rights to RW Brian Rolston from Minnesota in exchange for a conditional 2009 or 2010 draft choice.

Acquired D Janne Niskala from Philadelphia in exchange for a sixth-round pick in the 2009 NHL Entry Draft.

Signed unrestricted free agents G Olaf Kolzig, RW Adam Hall and RW Radim Vrbata.

Acquired D Alexander Picard and a conditional draft pick from Philadelphia in exchange for Vaclav Prospal.

Acquired G Mike Smith, C Jeff Halpern, LW Jussi Jokinen and a fourth-round pick in 2009 from Dallas in exchange for C Brad Richards and G Johan Holmqvist.

Acquired RW Brandon Segal and a seventh-round pick in 2008 from Anaheim in exchange for D Jay Leach.

Acquired a seventh-round pick in 2008 from Nashville in exchange for LW Jan Hlavac.

Signed F Paul Szczecura.

Signed D Kevin Quick.

Acquired the rights to C/LW Vaclav Prospal from Philadelphia in exchange for Nashville's seventh-round pick (previously acquired), 196th overall, in the 2008 NHL Entry Draft.

Acquired a fourth-round pick, 117th overall, (James Wright) and a fifth-round pick, 147th overall, (Kyle DeCosta) at the 2008 NHL Entry Draft along with a third-round pick in 2009 from San Jose in exchange for Tampa Bay's third-round pick, 62nd overall, in 2008.

Acquired the rights to LWs Ryan Malone and Gary Roberts from Pittsburgh in exchange for a conditional draft pick in 2009. (Both signed Jun. 30, 2008)

Acquired the rights to RW Brian Rolston from Minnesota in exchange for a conditional 2009 or 2010 draft choice.

Acquired D Janne Niskala from Philadelphia in exchange for a sixth-round pick in the 2009 NHL Entry Draft.

Signed unrestricted free agents G Olaf Kolzig, RW Adam Hall and RW Radim Vrbata.

Acquired D Alexander Picard and a conditional draft pick from Philadelphia in exchange for Vaclav Prospal.

Acquired G Mike Smith, C Jeff Halpern, LW Jussi Jokinen and a fourth-round pick in 2009 from Dallas in exchange for C Brad Richards and G Johan Holmqvist.

Acquired RW Brandon Segal and a seventh-round pick in 2008 from Anaheim in exchange for D Jay Leach.

Acquired a seventh-round pick in 2008 from Nashville in exchange for LW Jan Hlavac.

Signed F Paul Szczecura.

Signed D Kevin Quick.

Acquired the rights to C/LW Vaclav Prospal from Philadelphia in exchange for Nashville's seventh-round pick (previously acquired), 196th overall, in the 2008 NHL Entry Draft.

Acquired a fourth-round pick, 117th overall, (James Wright) and a fifth-round pick, 147th overall, (Kyle DeCosta) at the 2008 NHL Entry Draft along with a third-round pick in 2009 from San Jose in exchange for Tampa Bay's third-round pick, 62nd overall, in 2008.

Acquired the rights to LWs Ryan Malone and Gary Roberts from Pittsburgh in exchange for a conditional draft pick in 2009. (Both signed Jun. 30, 2008)

Acquired the rights to RW Brian Rolston from Minnesota in exchange for a conditional 2009 or 2010 draft choice.

Acquired D Janne Niskala from Philadelphia in exchange for a sixth-round pick in the 2009 NHL Entry Draft.

Signed unrestricted free agents G Olaf Kolzig, RW Adam Hall and RW Radim Vrbata.

Acquired D Alexander Picard and a conditional draft pick from Philadelphia in exchange for Vaclav Prospal.

Acquired G Mike Smith, C Jeff Halpern, LW Jussi Jokinen and a fourth-round pick in 2009 from Dallas in exchange for C Brad Richards and G Johan Holmqvist.

Acquired RW Brandon Segal and a seventh-round pick in 2008 from Anaheim in exchange for D Jay Leach.

Acquired a seventh-round pick in 2008 from Nashville in exchange for LW Jan Hlavac.

Signed F Paul Szczecura.

Signed D Kevin Quick.

Acquired the rights to C/LW Vaclav Prospal from Philadelphia in exchange for Nashville's seventh-round pick (previously acquired), 196th overall, in the 2008 NHL Entry Draft.

Acquired a fourth-round pick, 117th overall, (James Wright) and a fifth-round pick, 147th overall, (Kyle DeCosta) at the 2008 NHL Entry Draft along with a third-round pick in 2009 from San Jose in exchange for Tampa Bay's third-round pick, 62nd overall, in 2008.

Acquired the rights to LWs Ryan Malone and Gary Roberts from Pittsburgh in exchange for a conditional draft pick in 2009. (Both signed Jun. 30, 2008)

Acquired the rights to RW Brian Rolston from Minnesota in exchange for a conditional 2009 or 2010 draft choice.

Acquired D Janne Niskala from Philadelphia in exchange for a sixth-round pick in the 2009 NHL Entry Draft.

Signed unrestricted free agents G Olaf Kolzig, RW Adam Hall and RW Radim Vrbata.



BE THE THUNDER™

JUL. 3, 2008	Signed unrestricted free agents LW David Koci, C Wyatt Smith and D Scott Jackson.	FEB. 2, 2011	Placed G Mike Smith on waivers
JUL. 4, 2008	Acquired D Matt Carle, D Ty Wishart, a first-round selection in 2009 and a fourth-round pick in 2010 from San Jose in exchange for D Dan Boyle and D Brad Lukowich.	FEB. 8, 2011	Placed C Mattias Ritola on waivers
JUL. 8, 2008	Signed unrestricted free agents RW Mark Recchi and RW Brandon Bochenski.	FEB. 18, 2011	Acquired D Eric Brewer from St. Louis in exchange for D Brock Boesboom and a third-round pick at the 2011 NHL Entry Draft
JUL. 9, 2008	Signed unrestricted free agent D Andrew Hutchinson.	FEB. 24, 2011	Acquired G Curtis McElhinney from Anaheim in exchange for G Dan Ellis
JUL. 10, 2008	Signed unrestricted free agent Zeno Kopponen.	FEB. 27, 2011	Placed G Curtis McElhinney on waivers
AUG., 29, 2008	Acquired D Andrej Meszaros from Ottawa in exchange for D Filip Kuba, D Alexandre Picard and San Jose's first-round pick in 2009 (previously acquired).	MAR. 2, 2011	Signed C Tyler Johnson to a three-year entry-level contract
SEPT. 29, 2008	Acquired a conditional draft pick in the 2009 NHL Entry Draft from Nashville in exchange for Nick Tarnasky.	MAR. 22, 2011	Signed G Pat Nagle
OCT. 6, 2008	Acquired D Lukas Krajicek and LW Juraj Simek from Vancouver in exchange for Shane O'Brien and Michel Ducllet.	MAY 12, 2011	Signed RW Richard Panik
OCT. 21, 2008	Claimed LW Matt Pettinger off re-entry waivers from Vancouver.	JUL. 1, 2011	Signed RW Brett Connolly to a three-year entry-level contract; Signed RW Michel Ouellet to a one-year, two-way contract; Signed G Mathie Garon to a two-year contract; Signed RW JT Wyman to a one-year, two-way contract.
OCT. 23, 2008	Signed D Marek Malik.	JUL. 2, 2011	Signed D Matt Gilroy to a one-year contract; Signed D Richard Petiot to a one-year, two-way contract
NOV. 7, 2008	Acquired D Steve Eminger, RW Steve Downie and a fourth-round pick in 2009 from Philadelphia in exchange for D Matt Carle and San Jose's third-round pick (previously acquired) in the 2009 NHL Entry draft.	JUL. 5, 2011	Signed C Trevor Smith to a one-year, two-way contract
NOV. 20, 2008	Claimed LW David Koci off waivers from St. Louis.	JUL. 6, 2011	Signed C Tom Pyatt to a one-year, two-way contract
NOV. 30, 2008	Acquired RW Lauri Tukonen from Dallas in exchange for D Andrew Hutchinson.	JUL. 7, 2011	Signed LW Alexandre Picard to a one-year, two-way contract; Signed RW Ryan Shannon to a one-year contract
JAN. 19, 2009	Claimed D Cory Murphy from Florida on re-entry waivers.	JUL. 19, 2011	Signed C Steven Stamkos to a five-year contract
FEB. 3, 2009	Signed G Mike McKenna	SEPT. 23, 2011	Signed D Daniel Milan to a three-year, two-way contract
FEB. 7, 2009	Acquired LW Wade Brookbank, D Josef Melichar and a fourth-round pick in 2009 from Carolina in exchange for Jussi Jokinen	OCT. 10, 2011	Signed LW Ondrej Palat to a three-year, entry-level contract
MAR. 4, 2009	Acquired D Matt Lashoff and RW Martins Karsums from Boston in exchange for RW Mark Recchi and a second-round choice in 2010; Acquired D Richard Petiot from Toronto in exchange for G Olaf Kolzig, D Jamie Heward, D Andy Rogers and a fourth-round pick in 2009; Acquired D Noah Welch and a third-round draft choice in 2009 from Florida in exchange for D Steve Eminger	DEC. 2, 2011	Acquired D Evan Oberg and D Mike Kostka from the Florida Panthers in exchange for F James Wright and D Mike Vernace
MAR. 4, 2009	Acquired defenseman Richard Petiot from the Toronto Maple Leafs in exchange for Olaf Kolzig, Jamie Heward, Andy Rogers and a fourth-round pick in 2009 (previously acquired)	DEC. 12, 2011	Signed F Antti Miettinen to a two-year, one-way contract
MAR. 4, 2009	Acquired D Noah Welch and a third-round draft pick in 2009 from Florida in exchange for D Steve Eminger	JAN. 6, 2012	Acquired D Brendan Mikkelson from the Calgary Flames in exchange for F Blair Jones
JUN. 26, 2009	Acquired the 29th overall pick (Carter Ashton) in the 2009 NHL Entry Draft from Detroit in exchange for the 32nd overall pick in the second round and the 75th overall pick in the third round in 2009.	FEB. 16, 2012	Acquired second-round pick from San Jose in exchange for F Dominik Moore
JUN. 27, 2009	Acquired the 148th overall pick in the fifth round in the 2009 NHL Entry Draft from Nashville in exchange for a fifth-round pick in 2010	FEB. 18, 2012	Acquired Florida's 2012 second-round pick, a fourth-round pick in the 2013 Draft, and LW Jon Kalinski from the Philadelphia Flyers in exchange for D Pavel Kubina
JUL. 1, 2009	Signed free agent D Mattias Ohlund and D Matt Walker	FEB. 21, 2012	Acquired a first-round pick in the 2012 NHL Entry Draft as well as defenseman Sebastian Piche in a three-team trade. Traded forward Steve Downie to the Colorado Avalanche in exchange for defenseman Kyle Quincey, and sent Quincey to the Detroit Red Wings in exchange for their first-round pick and Piche
JUL. 7, 2009	Signed free agent LW Stephane Veilleux	FEB. 21, 2012	Acquired F Brandon Segal from Chicago in exchange for F Matt Fornataro
JUL. 8, 2009	Signed free agent G Kurtis Foster	FEB. 23, 2012	Claimed F Tim Wallace off waivers
JUL. 10, 2009	Signed free agent G Antero Niittymaki	FEB. 27, 2012	Acquired D Mike Commodore from Detroit in exchange for a conditional seventh-round pick in the 2013 NHL Draft
JUL. 21, 2009	Acquired LW Todd Fedoruk and D David Hale from Phoenix in exchange for RW Radim Vrbata	FEB. 27, 2012	Acquired D Keith Aulie from Toronto in exchange for F Carter Ashton
AUG. 13, 2009	Acquired LW Drew Miller and a third-round pick in 2010 from Anaheim in exchange for RW Evgeny Artyukhin	MAR. 1, 2012	Acquired D Brian Lee from Ottawa in exchange for D Matt Gilroy
SEPT. 1, 2009	Signed free agent LW Alex Tanguay	MAR. 3, 2012	Signed F Cory Conacher to a two-year, two-way contract
SEPT. 30, 2009	Signed free agent LW Mitch Friz to a one-year contract	MAR. 13, 2012	Signed F Danick Gauthier to a three-year contract
OCT. 9, 2009	Claimed RW Radek Smolensk off waivers from Chicago	MAR. 19, 2012	Signed F Vladimir Namestnikov to a three-year, entry-level contract
JAN. 21, 2010	Claimed C Nate Thompson off waivers from the New York Islanders.	MAR. 19, 2012	Signed F Sebastian Caron to a two-year, one-way contract
FEB. 9, 2010	Signed free agent RW Mark Parrish	MAR. 19, 2012	Signed F Alex Killorn to a one-year, two-way contract
MAR. 3, 2010	Acquired RW Teddy Purcell from Los Angeles along with a third-round draft pick in 2010 in exchange for C Jeff Halpern	MAR. 28, 2012	Signed F J.T. Brown to a two-year contract
JUL. 1, 2010	Signed free agent G Dan Ellis; Acquired a second-round pick in 2012 from Philadelphia in exchange for D Andrej Meszaros	JUN. 14, 2012	Signed G Riku Helenius to a two-year contract
JUL. 2, 2010	Signed free agent F Niklas Persson; Signed free agent D Pavel Kubina	JUN. 15, 2012	Acquired G Anders Lindback, F Kyle Wilson, and a seventh-round pick in the 2012 NHL Draft from the Nashville Predators in exchange for G Sebastian Caron, Minnesota's second-round and Philadelphia's second-round selections in the 2012 NHL Draft, and a third-round pick in the 2013 NHL Draft
JUL. 5, 2010	Signed free agent D Brett Clark	JUN. 23, 2012	Acquired F Benoit Pouliot from Boston in exchange for F Michel Ouellet and a fifth-round pick in the 2012 NHL Draft
JUL. 19, 2010	Acquired LW Simon Gagne from Philadelphia in exchange for D Matt Walker and a fourth-round pick in 2011	JUL. 1, 2012	Signed F Benoit Pouliot to a one-year, one-way contract
JUL. 25, 2010	Signed free agent LW Chris Durno	JUL. 1, 2012	Signed D Artem Sergeev to a three-year entry-level contract
JUL. 29, 2010	Signed free agent D Mathieu Roy and D Mike Vernace	JUL. 1, 2012	Signed D Sami Salo to a two-year contract
JUL. 30, 2010	Signed free agent C Dominic Moore	JUL. 4, 2012	Signed D Matt Carle to a six-year contract
AUG. 3, 2010	Signed free agent C Mike Angelidis	JUL. 6, 2012	Signed D Matt Taormina to a one-year, two-way contract
AUG. 9, 2010	Signed D Radko Gudas	JUL. 6, 2012	Signed G Anders Lindback to a two-year contract
AUG. 11, 2010	Signed LW Juraj Simek	JUL. 10, 2012	Signed RW Teddy Purcell to a three-year contract extension
AUG. 16, 2010	Acquired G Cedrick Desjardins from Montreal in exchange for G Karri Ramo	JUL. 10, 2012	Acquired F B.J. Crombeen and a fifth-round pick in the 2014 NHL Draft from St. Louis in exchange for both their 2013 and 2014 fourth-round picks
AUG. 17, 2010	Signed LW Sean Bergenheim	AUG. 2, 2012	Signed D Dmitry Korobov to a two-year, two-way contract
AUG. 25, 2010	Re-signed RW Steve Downie; Signed D Randy Jones	JAN. 21, 2013	Acquired J.F. Jacques from the Florida Panthers in exchange for future considerations
AUG. 27, 2010	Acquired RW Alex Berry and F Stefano Giliatti from Toronto to Toronto in exchange for D Matt Lashoff	FEB. 14, 2013	Acquired Cedrick Desjardins from the Montreal Canadiens in exchange for Dustin Tokarski
SEPT. 10, 2010	Signed LW Alex Hutchings	MAR. 11, 2013	Acquired Dan Sexton from Anaheim in exchange for Kyle Wilson
SEPT. 15, 2010	Signed D Charles Landry	MAR. 21, 2013	Agreed to terms with free agent defenseman Andrej Sustr
OCT. 5, 2010	Claimed C Mattias Ritola off waivers	APR. 2, 2013	Acquired Adam Hall, along with a seventh-round selection in the 2013 from the Carolina Hurricanes for Marc-Andre Bergeron
OCT. 9, 2010	Acquired C Levi Nelson from Boston in exchange for LW Juraj Simek	APR. 2, 2013	Acquired Philippe Paradis from the Chicago Blackhawks in exchange for Kirill Gotovets
JAN. 1, 2011	Acquired G Dwayne Roloson from the New York Islanders in exchange for D Ty Wishart	APR. 3, 2013	Acquired Ben Bishop from the Ottawa Senators in exchange for Cory Conacher and a fourth-round selection in the 2013 NHL Entry Draft
JAN. 4, 2011	Signed D Marc-Andre Bergeron	APR. 23, 2013	Signed free agent defenseman Mathieu Roy to a one-year contract
JAN. 31, 2011	Signed C Nate Thompson to a two-year contract extension	JUL. 2, 2013	Acquired D Drew Olson from Columbus in exchange for future considerations.
			Signed free agent C Valtteri Filppula, forward Geoff Walker.

ALL-TIME SKATER REGISTER

DMITRY AFANASENKO	LEFT WING				#37,29
YEAR	GP	G	A	TP	PIM
2000-01	9	1	1	2	4
2001-02	5	0	0	0	0
2003-04	71	6	10	16	12
2005-06	68	9	6	15	16
2006-07	33	3	3	6	8
TOTALS	186	19	20	39	40
PLAYOFFS	GP	G	A	TP	PIM
2003-04	23	1	2	3	6
2005-06	5	0	1	1	2
TOTALS	28	1	3	4	8

Tampa Bay's third-round choice, 72nd overall, in 1998 Entry Draft. Claimed off waivers by Philadelphia on January 2, 2007

NIKITA ALEKSEEV	RIGHT WING				#15
YEAR	GP	G	A	TP	PIM
2001-02	44	4	4	8	8
2002-03	37	4	2	6	8
2006-07	63	10	11	21	12
TOTALS	144	18	17	35	28
PLAYOFFS	GP	G	A	TP	PIM
2002-03	11	1	0	1	0

Tampa Bay's first-round choice, eighth overall, in 2000 Entry Draft. Traded to Chicago in exchange for Karl Stewart and a sixth-round draft pick in 2007 on February 7, 2007

MIKAEL ANDERSSON	RIGHT WING				#34
YEAR	GP	G	A	TP	PIM
1992-93	77	16	11	27	14
1993-94	76	13	12	25	23
1994-95	36	4	7	11	4
1995-96	64	8	11	19	2
1996-97	70	5	14	19	8
1997-98	72	6	11	17	29
1998-99	40	2	3	5	4
TOTALS	435	54	69	123	84
PLAYOFFS	GP	G	A	TP	PIM
1995-96	6	1	1	2	0

Signed as a free agent by Tampa Bay, June 29, 1992. Traded to Philadelphia with Sandy McCarthy for Colin Forbes and an Philadelphia's fifth-round choice (Michal Laniček) in 1999 Entry Draft, March 20, 1999.

DAVE ANDREYCHUK	LEFT WING				#25
YEAR	GP	G	A	TP	PIM
2001-02	82	21	17	38	109
2002-03	72	20	14	34	34
2003-04	82	21	18	39	42
2005-06	42	6	12	18	16
TOTALS	278	68	61	129	201
PLAYOFFS	GP	G	A	TP	PIM
2002-03	11	3	3	6	10
2003-04	23	1	13	14	14
TOTALS	34	4	16	20	24

Signed as a free agent by Tampa Bay, July 13, 2001. Became a free agent on July 1, 2006.

MIKE ANGILOTTIS	CENTER				#59
YEAR	GP	G	A	TP	PIM
2011-12	6	1	0	1	5
2012-13	1	0	0	0	0
TOTALS	7	1	-	1	5

Signed as a free agent by Tampa Bay, August 3, 2010.

EVENGEY ARTYUKHIN	RIGHT WING				#76
YEAR	GP	G	A	TP	PIM
2005-06	72	4	13	17	90
2008-09	73	6	10	16	151
TOTALS	145	10	23	33	241

Tampa Bay's third-round pick, 94th overall, at the 2001 NHL Entry Draft. Traded to Anaheim in exchange for LW Drew Miller and a third-round pick in 2010.

KASPARS ASTASHENKO	DEFENSE/RIGHT WING				#49, 62
YEAR	GP	G	A	TP	PIM
1999-00	8	0	1	1	4
2000-01	15	1	1	2	4
TOTALS	23	1	2	3	8

Tampa Bay's fifth-round choice, 127th overall, in 1999 Entry Draft. Traded to Carolina for Harlan Pratt, December 28, 2001.

ADRIAN AUCCIN	DEFENSE				#6
YEAR	GP	G	A	TP	PIM
2000-01	26	1	11	12	25

Acquired from Vancouver with Vancouver's second-round choice in 2001 Entry Draft for Dan Cloutier, February 7, 2001. Traded to NY Islanders with Alexander Khramov for Mathieu Biron and the NY Islanders' second-round choice (later traded to Washington) in 2002 Entry Draft, June 22, 2001.

KEITH AULIE	DEFENSE				#3
YEAR	GP	G	A	TP	PIM
2011-12	19	0	1	1	13
2012-13	45	2	5	7	60
TOTALS	64	2	6	8	73

Acquired by Tampa Bay from Toronto in exchange for forward Carter Ashton on February 27, 2012.

DREW BANNISTER	DEFENSE				#5, 55
YEAR	GP	G	A	TP	PIM
1995-96	13	0	1	1	4
1996-97	64	4	13	17	44
1998-99	21	1	2	3	24
TOTALS	98	5	16	21	72

Tampa Bay's second-round choice, 26th overall, in 1992 Entry Draft. Traded to Edmonton with Tampa Bay's sixth-round choice (Peter Sarnio) in 1997 Entry Draft for Jeff Norton, March 18, 1997. Acquired from Anaheim for Tampa Bay's fifth-round choice (Petr Podhradský) in 2000 Entry Draft, December 10, 1998. Contract bought out, October 5, 1999.

MARK BARBERIO	DEFENSE				#8
YEAR	GP	G	A	TP	PIM
2012-13	2	0	0	0	0

Tampa Bay's sixth-round choice, 152nd overall, of the 2008 NHL Entry Draft.

MATTHEW BARNABY	RIGHT WING				#36
YEAR	GP	G	A	TP	PIM
2000-01	29	0	4	8	97
2001-02	29	0	0	0	70
TOTALS	58	0	4	8	167

Acquired from Pittsburgh for Wayne Primeau, February 1, 2001.

Traded to NY Rangers for Zdeno Chyral, December 12, 2001.

BOB BEERS	DEFENSE				#2
YEAR	GP	G	A	TP	PIM
1992-93	64	12	24	36	70
1993-94	16	1	5	6	12
TOTALS	80	13	29	42	82

Acquired from Boston for Stephane J.G. Richer, October 28, 1992. Traded to Edmonton for Chris Joseph, November 11, 1993.

BRIAN BELLAWS	LEFT WING				#23
YEAR	GP	G	A	TP	PIM
1995-96	79	23	26	49	39
1996-97	7	1	2	3	0
TOTALS	86	24	28	52	39
PLAYOFFS	GP	G	A	TP	PIM
1995-96	6	2	0	2	4

Acquired from Montreal for Marc Bureau, June 30, 1995.

Traded to Anaheim for Anaheim's sixth-round choice (Andreï Skopintsev) in 1997 Entry Draft, Nov. 19, 1996.

SEAN BERGENHEIM	LEFT WING				#10
YEAR	GP	G	A	TP	PIM
2010-11	80	14	15	29	56
2011-12	16	9	2	11	8

Signed as a free agent on August 17, 2010. Became a free agent on July 1, 2011.

MARC-ANDRE BERGERON	DEFENSE				#47
YEAR	GP	G	A	TP	PIM
2010-11	23	2	6	8	8
2011-12	43	4	20	24	20
2012-13	12	1	4	5	4
TOTALS	78	7	30	37	32
PLAYOFFS	GP	G	A	TP	PIM
2010-11	14	2	1	3	9

Signed as a free agent on January 4, 2011. Traded to Carolina in exchange for forward Adam Hall and a seventh-round selection in 2013 on April 2, 2013.

MARC BERGEVIN	DEFENSE				#3, 25
YEAR	GP	G	A	TP	PIM
1992-93	78	2	12	14	66
1993-94	83	1	15	16	87
1994-95	44	2	4	6	51
2002-03	1	0	0	0	0
TOTALS	206	5	31	36	204

Signed as a free agent by Tampa Bay on July 9, 1992. Traded to Detroit with Ben Hankinson for Shawn Burr and Detroit's third-round choice (later traded to Boston-Boston selected Jason Doyle) in the 1996 Entry Draft, August 17, 1995. Acquired from Pittsburgh in exchange for Brian Holzinger, March 11, 2003. Traded to Pittsburgh for Pittsburgh's ninth-round choice in the 2003 Entry Draft, May 12, 2003.

TIM BERGLAND	RIGHT WING				#21
YEAR	GP	G	A	TP	PIM
1992-93	27	3	3	6	11
1993-94	51	6	5	11	6
TOTALS	78	9	8	17	17

Claimed from Washington in Expansion Draft, June 18, 1992. Claimed off waivers by Washington, March 19, 1994.

KAREL BETIK	DEFENSE				#6
YEAR	GP	G	A	TP	PIM
1998-99	3	0	2	2	2

Tampa Bay's third-round choice, 112th overall, in 1997 Entry Draft. Contract bought out, February 17, 2000.

MATHEU BIRON	DEFENSE				#43
YEAR	GP	G	A	TP	PIM
2001-02	36	0	0	0	12

Acquired from NY Islanders with NY Islanders' second-round choice (later traded to Washington) in 2002 NHL Entry Draft for Adrian Aucoin and Alexander Khramov, June 22, 2001.

BRANDON BOCHENSKI	RIGHT WING				#27
YEAR	GP	G	A	TP	PIM
2008-09	7	0	1	1	2
2009-10	28	4	9	13	2
TOTALS	35	4	10	14	4

Signed as a free agent on July 8, 2008. Became a free agent on July 1, 2010.

JASON BONSIGNORE	CENTER				#26, 64
YEAR	GP	G	A	TP	PIM
1997-98	35	2	8	10	2
1998-99	23	0	3	3	8
TOTALS	58	2	11	13	10

Acquired from Edmonton with Bryan Marchment and Steve Kelly for Roman Hamrlík and Paul Comrie, December 30, 1997. Became a free agent, July 1, 1999.

JOSEF BOUMEDIENNE	DEFENSE				#55
YEAR	GP	G	A	TP	PIM
2001-02	3	0	0	0	4

Acquired from New Jersey with Anton But and Sascha Goc for Andrei Zysin, November 9, 2001. Traded to Ottawa for Ottawa's seventh-round choice (Fredrik Norrena) in 2002 Entry Draft, March 23, 2002.

DAN BOYLE	DEFENSE				#29, 22
YEAR	GP	G	A	TP	PIM
2001-02	41	5	15	20	27
2002-03	77	13	40	53	44
2003-04	78	9	30	39	60
2005-06	79	15	38	53	38
2006-07	82	20	43	63	62
2007-08	37	4	21	25	57
TOTALS	394	66	187	253	288
PLAYOFFS	GP	G	A	TP	PIM
2002-03	11	0	7	7	6
2003-04	23	2	8	10	16
2005-06	5	1	3	4	6
2006-07	6	0	1	1	2
TOTALS	45	3	19	22	30

Acquired from Florida for a fifth-round selection in 2003 NHL Entry Draft, January 7, 2002. Traded to San Jose with Brad Lukowich in exchange for Matt Carle, Ty Wishart, a first-round pick in 2009 and a fourth-round pick in 2010.

BRIAN BRADLEY	CENTER				#19
YEAR	GP	G	A	TP	PIM
1992-93	80	42	44	86	92
1993-94	78	24	40	64	56
1994-95	46	13	27	40	42
1995-96	75	23	56	79	77
1996-97	35	7	17	24	16
1997-98	14	2	5	7	6
TOTALS	328	111	189	300	289
PLAYOFFS	GP	G	A	TP	PIM
1995-96	5	0	3	3	6

Claimed from Toronto in Expansion Draft, June 18, 1992. Became a free agent, July 1, 1999.

ERIC BREWER	DEFENSE				#2
YEAR	GP	G	A	TP	PIM
2010-11	22	1	1	2	22
2011-12	82	1	20	21	49
2012-13	48	4	8	12	30
TOTALS	152	6	29	35	101
PLAYOFFS	GP	G	A	TP	PIM
2010-11	18	1	6	7	14

Acquired from St. Louis on February 18, 2011 from Brock Boeslboom and a third-round choice in the 2011 NHL Entry Draft.

PAUL BROUSSEAU	RIGHT WING				#10
YEAR	GP	G	A	TP	PIM
1996-97	6	0	0	0	0
1997-98	11	0	2	2	27
TOTALS	17	0	2	2	27

Signed as a free agent, September 10, 1996. Claimed by Nashville in Expansion Draft, June 26, 1998.

JT BROWN	RIGHT WING				#49, 19
YEAR	GP	G	A	TP	PIM
2011-12	5	0	1	1	0

Signed by Tampa Bay as a free agent on March 28, 2012.

MARC BUREAU	CENTER				#28
YEAR	GP	G	A	TP	PIM
1992-93	63	10	21	31	111
1993-94	75	8	7	15	30
1994-95	48	2	12	14	30
TOTALS	186	20	40	60	171

Claimed off waivers from Minnesota, October 16, 1992. Traded to Montreal for Brian Bellows, June 30, 1995.

SHAWN BURR	LEFT WING				#11
YEAR	GP	G	A	TP	PIM
1995-96	81	13	15	28	119
1996-97	74	14	21	35	106
1999-00	4	0	2	2	0
TOTALS	159	27	38	65	225

Acquired from Detroit with Detroit's third-round choice (later traded to Boston-Boston selected Jason Doyle) in 1996 Entry Draft for Marc Bergevin and Ben Hankinson, August 17, 1995. Traded to San Jose for San Jose's fifth-round choice (Mark Thompson) in 1997 Entry Draft, June 21, 1997. Acquired from San Jose with Andrei Zyuzin, Bill Houlder and Steve Goulet for Niklas Sundstrom and the NY Rangers' third-round choice (later traded to Chicago-Chicago selected Igor Radulov) in 2000 Entry Draft (previously acquired by Tampa Bay), August 4, 1999. Contract bought out, July 1, 2000.

VIACHESLAV BUTSAYEV	CENTER				#29
YEAR	GP	G	A	TP	PIM
1999-00	2	0	0	0	0

Claimed from Ottawa in NHL Waiver Draft, September 27, 1999. Claimed off waivers by Ottawa, October, 26, 1999.

JOCK CALLANDER	CENTER				#12
YEAR	GP	G	A	TP	PIM
1992-93	8	1	1	2	2

Signed as a free agent, July 29, 1992. Became a free agent, July 1, 1993.

JIM CAMPBELL	RIGHT WING				#16
YEAR	GP	G	A	TP	PIM
2005-06	1	0	0	0	2

Signed as a free agent, August 18, 2005. Became a free agent on July 1, 2006.

DAVE CAPUANO	LEFT WING				#9
YEAR	GP	G	A	TP	PIM
1992-93	6	1	1	2	2

Acquired from Vancouver with Vancouver's fourth-round choice (later traded to New Jersey-later traded to Calgary-Calgary selected Ryan Duhie) in 1994 Entry Draft for Anatoli Semenov, November 3, 1992. Traded to San Jose for Peter Ahola, June 19, 1993.

MATT CARLE	DEFENSE				#5, 25
YEAR	GP	G	A	TP	PIM
2008-09	12	1	1	2	6
2012-13	48	5	17	22	4
TOTALS	60	6	18	24	10

Signed as a free agent on July 4, 2012. Acquired from San Jose with Ty Wishart, a first-round pick in 2009 and a fourth-round pick in 2010 in exchange for Dan Boyle and Brad Lukowich on July 4, 2008. Traded to Philadelphia with San Jose's first-round pick in 2009 (previously acquired) in exchange for Steve Eminger, Steve Downie and a fourth-round pick in 2009.

SHAWN CHAMBERS	DEFENSE				#22
YEAR	GP	G	A	TP	PIM
1992-93	55	10	29	39	36
1993-94	66	11	23	34	23
1994-95	24	2	12	14	6
TOTALS	145	23	64	87	65

Claimed from Washington in Expansion Draft, June 18, 1992. Traded to New Jersey with Danton Cole for Alexander Semak and Ben Hankinson, March 14, 1995.

ERIC CHARRON	DEFENSE				#3
YEAR	GP	G	A	TP	PIM
1993-94	4	0	0	0	2
1994-95	45	1	4	5	26
1995-96	14	0	0	0	18
TOTALS	63	1	4	5	46

Acquired from Montreal with Alain Cote and future considerations (Donald Dufresne, June 18, 1993) for Rob Ramage, March 20, 1993. Traded to Washington for Washington's seventh-round choice (Eero Somervuori) in 1997 Entry Draft, November 16, 1995.

MARTIN CIBAK	CENTER				#46
YEAR	GP	G	A	TP	PIM
2001-02	26	1	5	6	8
2003-04	63	2	7	9	30
2005-06	65	2	6	8	22
TOTALS	154	5	18	23	60

Acquired from Detroit for Tampa Bay's fourth-round choice (later traded to Toronto-Toronto selected Alexei Ponikarovsky) in the 1998 Entry Draft, August 27, 1996. Traded to Florida with Jeff Norton for Mark Fitzpatrick and Jody Hull, January 15, 1998.

DINO CICCARELLI	RIGHT WING				#22
YEAR	GP	G	A	TP	PIM
1996-97	77	35	25	60	116
1997-98	34	11	6	17	42
TOTALS	111	46	31	77	158

Acquired from Detroit for Tampa Bay's fourth-round choice (later traded to Toronto-Toronto selected Alexei Ponikarovsky) in the 1998 Entry Draft, August 27, 1996. Traded to Florida with Jeff Norton for Mark Fitzpatrick and Jody Hull, January 15, 1998.

ENRICO CICCONE	DEFENSE				#2, 39
YEAR	GP	G	A	TP	PIM
1993-94	11	0	1	1	52
1994-95	41	2	4	6	225
1995-96	55	2	3	5	258
1997-98	12	0	0	0	45
1998-99	16	1	2	24	24
TOTALS	135	5	9	14	604

Acquired from Washington with Washington's third-round choice (later traded to Anaheim-Anaheim selected Craig Reichert) in 1994 Entry Draft and the return of future draft choices transferred in the Pat Elynuik trade for Joe Reekie, March 21, 1994. Traded to Chicago with Tampa Bay's second-round choice (Jeff Paul) in 1996 Entry Draft for Petrlick Paulin, Igor Ulanov and Chicago's second-round choice (later traded to New Jersey-New Jersey selected Pierre Dagenais) in 1996 Entry Draft, March 20, 1996. Acquired from Vancouver for Jamie Huscroft, March 14, 1998. Traded to Washington for future considerations, December 28, 1998.

ZDENO CIGER	LEFT WING				#18
YEAR	GP	G	A	TP	PIM
2001-02	27	6	6	12	10

Acquired from NY Rangers for Matthew Barnaby, December 12, 2001. Reached a negotiated settlement, March 8, 2002.

BRETT CLARK	DEFENSE				#7
YEAR	GP	G	A	TP	PIM
2010-11	82	9	22	31	14
2011-12	82	2	13	15	20
TOTALS	164	11	35	46	34

Signed as a free agent on July 5, 2010. Became a free agent on July 1, 2012.

WENDEL CLARK	LEFT WING				#17
YEAR	GP	G	A	TP	PIM
1998-99	65	28	14	42	35

Signed as a free agent, July 16, 1998. Traded to Detroit with Detroit's sixth-round choice (Kent McDonnell) in 1999 Entry Draft (previously acquired by Tampa Bay) for Kevin Hodson and San Jose's second-round draft choice (Sheldon Keefe) in 1999 Entry Draft (previously acquired by Detroit), March 23, 1999.

BEN CLYMER	DEFENSE/RIGHT WING				#7
YEAR	GP	G	A	TP	PIM
1999-00	60	2	6	8	87
2000-01	23	5	1	6	21
2001-02	81	14	20	34	36
2002-03	65	6	12	18	57
2003-04	66	2	8	10	50
TOTALS	295	29	47	76	251

Signed as a free agent, October 2, 1999. Became an unrestricted free agent July 1, 2004.

DANTON COLE	RIGHT WING				#24
YEAR	GP	G	A	TP	PIM
1992-93	67	12	15	27	23
1993-94	81	20	23	43	32
1994-95	26	3	3	6	6
TOTALS	174	35	41	76	61

Acquired from Winnipeg for future considerations, June 19, 1992. Traded to New Jersey with Shawn Chambers for Alexander Semak and Ben Hankinson, March 14, 1995.

MIKE COMMODORE	DEFENSE				#23
YEAR	GP	G	A	TP	PIM
2011-12	13	0	0	0	17

Acquired by Tampa Bay from Detroit in exchange for a conditional seventh-round pick in the 2013 NHL Entry Draft on February 27, 2012. Became a free agent on July 1, 2012.

CORY CONACHER	LEFT WING				#89
YEAR	GP	G	A	TP	PIM
2012-13	35	9	15	24	16

Signed as a free agent on July 5, 2011. Traded to Ottawa along with a fourth-round pick in 2013 on April 3, 2013 in exchange for Ben Bishop.

BRETT CONNOLLY	RIGHT WING				#14
YEAR	GP	G	A	TP	PIM
2011-12	68	4	11	15	30
2012-13	5	1	0	1	0
TOTALS	73	5	11	16	30

Selected by Tampa Bay in the first round, sixth overall, of the 2010 NHL Entry Draft.

ALAIN COTE	DEFENSE				#6
YEAR	GP	G	A	TP	PIM
1992-93	2	0	0	0	0

Acquired from Montreal with Eric Charron and future considerations (Donald Dufresne, June 18, 1993) for Rob Ramage, March 20, 1993. Became a free agent, July 1, 1993.

RYAN CRAIG	CENTER				#34
YEAR	GP	G	A	TP	PIM
2005-06	48	15	13	28	6
2006-07	72	14	13	27	55
2007-08	7	1	1	2	0
2008-09	54	2	4	6	60
2009-10	3	0	0	0	5
TOTALS	184	32	31	63	126

PLAYOFFS GP G A TP PIM

2006-07 6 0 0 0 12

Tampa Bay's eighth-round pick, 255th overall, at the 2002 NHL Entry Draft. Became a free agent on July 1, 2010.

ADAM CREIGHTON	CENTER				#10
YEAR	GP	G	A	TP	PIM
1992-93	83	19	20	39	110
1993-94	53	10	10	20	37
TOTALS	136	29	30	59	147

Claimed from NY Islanders in NHL Waiver Draft, October 4, 1992. Traded to St. Louis for Tom Tilley, October 6, 1994.

B.J. CROMBEEN	RIGHT WING				#19
YEAR	GP	G	A	TP	PIM
2012-13	44	1	7	8	112

Acquired from St. Louis along with a fifth-round pick in the 2014 draft in exchange for fourth-round picks in 2013 and 2014.

CORE CROSS					DEFENSE					#4
YEAR	GP	G	A	TP	PIM	GP	G	A	TP	PIM
1993-94	5	0	0	0	6	1992-93	40	8	21	29
1994-95	43	1	5	6	41	1993-94	72	4	5	9
1995-96	75	2	14	16	66	1996-97	74	3	6	9
1996-97	72	4	5	9	95	1997-98	72	3	6	9
1997-98	74	3	6	9	77	1998-99	67	2	16	18
1998-99	67	2	16	18	92	TOTALS	336	12	46	58
TOTALS	336	12	46	58	377	PLAYOFFS	6P	6	A	TP
PLAYOFFS	6P	6	A	TP	PIM	1995-96	6	0	0	0
1995-96	6	0	0	0	22					

Tampa Bay's first-round choice, first overall, in 1992 Supplemental Draft. Traded to Toronto with Tampa Bay's seventh-round choice (Ivan Kolozvary) in 2001 Entry Draft for Fredrik Modin, October 1, 1999.

DOUG CROSSMAN		DEFENSE			#3
YEAR	GP	G	A	TP	PIM
1992-93	40	8	21	29	18
Claimed from Quebec in Expansion Draft, June 18, 1992. Traded to St. Louis with Basil McRae and Tampa Bay's fourth-round choice (Andreï Petrakov) in 1996 Entry Draft for Jason Ruff and future considerations. January 28, 1993.					

KURTIS FOSTER	DEFENSE				#6
YEAR	GP	G	A	TP	PIM
2009-10	71	8	34	42	48

Signed as a free agent on July 8, 2009. Became a free agent on July 1, 2010.

KYLE FREADRICH	LEFT WING				#43, 24
YEAR	GP	G	A	TP	PIM
1999-00	10	0	0	0	39
2000-01	13	0	1	1	36
TOTALS	23	0	1	1	75

Signed as a free agent, July 16, 1999. Traded to the NY Rangers with Nils Ekman for Tim Taylor, June 30, 2001.

SIMON GAGNE	LEFT WING				#12
YEAR	GP	G	A	TP	PIM
2010-11	63	17	23	40	20
PLAYOFFS	6P	G	A	TP	PIM
2010-11	15	5	7	12	4

Acquired from Philadelphia in exchange from Matt Wakler and a fourth-round pick in the 2011 NHL Entry Draft on July 19, 2010. Became a free agent on July 1, 2012.

MAXIM GALANOV	DEFENSE				#41
YEAR	GP	G	A	TP	PIM
2000-01	25	0	5	5	8

Claimed off waivers from Florida, November 3, 2000. Traded to Toronto for Konstantin Kalmikov, February 20, 2001.

GERARD GALLANT	LEFT WING				#17
YEAR	GP	G	A	TP	PIM
1993-94	51	4	9	13	74
1994-95	1	0	0	0	0
TOTALS	52	4	9	13	74

Signed as a free agent, July 21, 1993. Contract bought out, effective July 1, 1995.

BRUCE GARDINER	CENTER				#5
YEAR	GP	G	A	TP	PIM
1999-00	41	3	6	9	37

Acquired from Ottawa for Colin Forbes, November 11, 1999. Claimed by Columbus in Expansion Draft, June 23, 2000.

AARON GAVEY	CENTER				#22, 32
YEAR	GP	G	A	TP	PIM
1995-96	73	8	4	12	56
1996-97	16	1	2	3	12
TOTALS	89	9	6	15	68
PLAYOFFS	GP	G	A	TP	PIM
1995-96	6	0	0	0	4

Tampa Bay's fourth-round choice, 74th overall, in 1992 Entry Draft. Traded to Calgary for Rick Tabaracci, November 13, 1996.

BRUNO GERVASIS	DEFENSE				#27
YEAR	GP	G	A	TP	PIM
2011-12	50	6	7	13	8

Acquired from NY Islanders in exchange for future considerations on June 25, 2011. Became a free agent on July 1, 2012.

RANDY GILHEN	CENTER				#20
YEAR	GP	G	A	TP	PIM
1992-93	11	0	2	2	6

Acquired from NY Rangers for Mike Hartman, March 22, 1993. Claimed by Florida in Expansion Draft, June 24, 1993.

MATT GILROY	DEFENSE				#97
YEAR	GP	G	A	TP	PIM
2011-12	53	2	15	17	16

Signed by Tampa Bay as a free agent on July 2, 2011. Traded to Ottawa in exchange for D Brian Lee on February 21, 2012.

SASCHA GOC	DEFENSE				#6
YEAR	GP	G	A	TP	PIM
2001-02	9	0	0	0	0

Acquired from New Jersey with Josef Boumedienne and Anton But for Andrei Yuzin, November 9, 2001.

CHRIS GRATTON	CENTER				#20, 77
YEAR	GP	G	A	TP	PIM
1993-94	84	13	29	42	123
1994-95	46	7	20	27	89
1995-96	82	17	21	38	105
1996-97	82	30	32	62	101
1998-99	52	7	19	26	202
1999-00	58	14	27	41	121
2007-08	60	10	11	21	77
2008-09	18	0	2	2	10
TOTALS	482	98	161	259	828
PLAYOFFS	GP	G	A	TP	PIM
1995-96	6	0	2	2	27

Tampa Bay's first-round choice, third overall, in 1993 Entry Draft. Signed as a Group II free agent by Philadelphia, August 14, 1997. Acquired from Philadelphia with Mike Sillinger for Mikael Renberg and Daymond Langkow, December 12, 1998. Traded to Buffalo with Tampa Bay's second-round choice (Derek Roy) in 2001 Entry Draft for Wayne Primeau, Brian Holzinger, Cory Sarich and Buffalo's third-round choice (Alexander Kharitonov) in 2000 Entry Draft, March 10, 2000. Acquired from Florida in exchange for a second-round pick, in the 2008 NHL Entry Draft on June 13, 2007. Claimed off waivers by Columbus on February 21, 2009.	CENTER				#49
YEAR	GP	G	A	TP	PIM
1993-94	10	1	2	3	2
1994-95	3	0	1	1	0
TOTALS	13	1	3	4	2

Tampa Bay's third-round choice, 49th overall, in 1992 Entry Draft. Became a free agent, July 1, 1995.

BRENT GRETZKY	CENTER				#49
YEAR	GP	G	A	TP	PIM
1993-94	10	1	2	3	2
1994-95	3	0	1	1	0
TOTALS	13	1	3	4	2

Tampa Bay's third-round choice, 49th overall, in 1992 Entry Draft. Became a free agent, July 1, 1995.

RADKO GUDAS	DEFENSE				#75
YEAR	GP	G	A	TP	PIM
2012-13	22	2	3	5	38

Selected by Tampa Bay in the third round, 68th overall, of the 2010 NHL Entry Draft.

STEVE GUOLLA	LEFT WING				#17
YEAR	GP	G	A	TP	PIM
1999-00	46	6	10	16	11

Acquired from San Jose with Andrei Yuzin, Shawn Burr and Bill Houlder for Niklas Sundstrom and the NY Rangers' third-round choice (later traded to Chicago-Chicago selected Igor Radulov) in 2000 Entry Draft (previously acquired by Tampa Bay), August 4, 1999. Claimed off waivers by Atlanta, March 1, 2000.

SERGEY GUSEV	DEFENSE				#3
YEAR	GP	G	A	TP	PIM
1998-99	14	0	3	3	10
1999-00	28	2	3	5	6
2000-01	16	1	0	1	10
TOTALS	58	3	6	9	26

Acquired from Dallas for Benoit Hogue and a conditional draft choice in 2001 Entry Draft, March 21, 1999. Contract bought out July 16, 2001.

DAVID HALE	DEFENSE				#21
YEAR	GP	G	A	TP	PIM
2009-10	39	0	4	4	25

Acquired from Phoenix with LW Todd Fedoruk in exchange for RW Radim Vrbata on July 21, 2009. Became a free agent on July 1, 2010.

BOB HAKKIOIS	DEFENSE				#21
YEAR	GP	G	A	TP	PIM
1994-95	27	1	3	4	40
1995-96	3	0	0	0	7
TOTALS	30	1	3	4	47

Claimed off waivers from Detroit, February 10, 1995. Claimed off waivers by Chicago, December 6, 1995.

ADAM HALL	RIGHT WING				#18
YEAR	GP	G	A	TP	PIM
2008-09	74	5	5	10	29
2010-11	82	7	11	18	32
2011-12	57	2	5	7	17
2012-13	20	0	4	4	23
TOTALS	223	14	25	39	101
PLAYOFFS	GP	G	A	TP	PIM
2010-11	18	1	4	5	8

Signed as a free agent July 1, 2008. Claimed off waivers by Carolina on March 16, 2013. Acquired from Carolina with a 2013 Seventh Round draft pick for D Marc-Andre Bergeron on April 2, 2013. Claimed off waivers by Carolina on April 3, 2013.

JEFF HALPERN	CENTER				#11
YEAR	GP	G	A	TP	PIM
2007-08	19	10	8	18	14
2008-09	52	7	9	16	32
2009-10	55	9	8	17	27
TOTALS	126	26	25	51	73

Acquired from Dallas with Mike Smith, Jussi Jokinen and a fourth-round pick in 2009 in exchange for Brad Richards and Johan Holmqvist. Traded to Los Angeles in exchange for RW Teddy Purcell and a third-round pick in 2010 on March 3, 2010.

ROMAN HAMRLIK	DEFENSE				#44
YEAR	GP	G	A	TP	PIM
1992-93	67	6	15	21	71
1993-94	64	3	18	21	135
1994-95	48	12	11	23	86
1995-96	82	16	49	65	103
1996-97	79	12	28	40	57
1997-98	37	3	12	15	22
TOTALS	377	52	133	185	474
PLAYOFFS	GP	G	A	TP	PIM
1995-96	5	0	1	1	4

Tampa Bay's first-round choice, first overall, in 1992 Entry Draft. Traded to Edmonton with Paul Comrie for Bryan Marchment, Steve Kelly and Jason Bonsignore, December 30, 1997.

BEN HANKINSON	RIGHT WING				#16, 23
YEAR	GP	G	A	TP	PIM
1994-95	18	0	2	2	6

Acquired from New Jersey with Alexander Semak for Shawn Chambers and Dante Cole, March 14, 1995. Traded to Detroit with Marc Bergevin for Shawn Burr and Detroit's third-round choice (later traded to Boston-Boston selected Jason Doyle) in 1996 Entry Draft, 1997, 1995.

JOHAN HARJU	LEFT WING				#24
YEAR	GP	G	A	TP	PIM
2010-11	10	1	2	3	2

Selected in the sixth round, 167th overall, in the 2007 NHL Entry Draft.

MIKE HARTMAN	LEFT WING				#23
YEAR	GP	G	A	TP	PIM
1992-93	58	4	4	8	154

Claimed from Winnipeg in Expansion Draft, June 18, 1992. Traded to NY Rangers for Randy Gilhen, March 22, 1993.

OWAYNE HAY	LEFT WING				#25
YEAR	GP	G	A	TP	PIM
1999-00	13	1	1	2	2

Acquired from Florida with Ryan Johnson for Mike Sillinger, March 14, 2000. Claimed by Calgary in NHL Waiver Draft, September 29, 2000.

VICTOR HEDMAN	DEFENSE				#77
YEAR	GP	G	A	TP	PIM
2009-10	74	4	16	20	79
2010-11	79	3	23	26	70
2011-12	61	5	18	23	65
2012-13	44	4	16	20	31
TOTALS	258	16	73	89	245
PLAYOFFS	GP	G	A	TP	PIM
2010-11	18	0	6	6	8

Tampa Bay's first pick, 2nd overall, in the 2009 NHL Entry Draft.

TIMO HELBLING	DEFENSE				#2
YEAR	GP	G	A	TP	PIM
2005-06	9	0	1	1	6

Acquired from Nashville in exchange for an eighth-round pick in 2004. Became a free agent on July 1, 2006.

SAMI HELENIUS	DEFENSE				#3
YEAR	GP	G	A	TP	PIM
1998-99	4	1	0	1	15

Acquired from Calgary for future considerations, January 29, 1999. Traded to Colorado for future considerations, March 23, 1999.

IAN HERBERS	DEFENSE				#56
YEAR	GP	G	A	TP	PIM
1999-00	37	0	0	0	45

Signed as a free agent, September 29, 1999. Traded to the NY Islanders for the NY Islanders' seventh-round choice (later traded back to NY Islanders-Islanders selected Ryan Caldwell) in 2000 Entry Draft, March 9, 2000.

MATT HERVEY	DEFENSE				#26
YEAR	GP	G	A	TP	PIM
1992-93	17	0	4	4	38

Acquired from Boston with Ken Hodge for Darin Kimble and future considerations, September 4, 1992. Became a free agent, July 1, 1993.

JAMIE HEWARD	DEFENSE				#23
YEAR	GP	G	A	TP	PIM
2008-09	13	0	2	2	4

Signed as a free agent on October 1, 2008. Traded to Toronto with Olaf Kolzig, Andrey Rogers and a fourth-round pick in 2009 in exchange for D Richard Petiot on March 4, 2009.

KEN HODGE	CENTER				#8
YEAR	GP	G	A	TP	PIM
1992-93	25	2	7	9	2

Acquired from Boston with Matt Hervey for Darin Kimble and future considerations, September 4, 1992. Became a free agent, July 1, 1993.

BENOIT HOGUE	CENTER				#33
YEAR	GP	G	A	TP	PIM
1998-99	62	11	14	25	50

Signed as a free agent, July 29, 1998. Traded to Dallas with a conditional draft choice in 2001 Entry Draft for Sergey Gusev, March 21, 1999.

BRIAN HOLZINGER	CENTER				#9, 17
YEAR	GP	G	A	TP	PIM
1999-00	14	3	3	6	21
2000-01	70	11	25	36	64
2001-02	23	1	2	3	4
TOTALS	107	15	30	45	89

Acquired from Buffalo with Wayne Primeau, Cory Sarich and Buffalo's third-round choice (Alexander Kharitonov) in 2000 Entry Draft for Chris Gratton and Tampa Bay's second-round choice (Derek Roy) in 2001 Entry Draft, March 10, 2000. Traded to Pittsburgh for Marc Bergevin on March 11, 2003.

BILL HOULDER	DEFENSE				#2
YEAR	GP	G	A	TP	PIM
1995-96	61	5	23	28	22
1996-97	79	4	21	25	30
1999-00	14	1	2	3	2
TOTALS	154	10	46	56	54
PLAYOFFS	GP	G	A	TP	PIM
1995-96	6	0	1	1	4

Signed as a free agent, July 26, 1995. Became a free agent, July 1, 1997. Acquired from San Jose with Andrei Zyuzin, Shawn Burr and Steve Goulet for Niklas Sundstrom and the NY Rangers' third-round choice (later traded to Chicago) Chicago selected Igor Radulov in 2000 Entry Draft (previously acquired by Tampa Bay), August 4, 1999. Claimed off waivers by Nashville, November 10, 1999.

JODY HULL	RIGHT WING				#21
YEAR	GP	G	A	TP	PIM
1997-98	28	2	4	6	4

Acquired from Florida with Mark Fitzpatrick for Dino Ciccarelli and Jeff Norton, January 15, 1998. Became a free agent, July 1, 1998.

JAMIE HUSCROFT	DEFENSE				#8
YEAR	GP	G	A	TP	PIM
1996-97	13	0	1	1	34
1997-98	44	0	3	3	122
TOTALS	57	0	4	4	156

Acquired from Calgary in exchange for Tyler Moss, March 18, 1997. Traded to Vancouver for Enrico Ciccone, March 14, 1998.

ANDREW HUTCHINSON	DEFENSE				#6
YEAR	GP	G	A	TP	PIM
2008-09	2	0	0	0	0

Signed as a free agent on July 9, 2008. Traded to Dallas in exchange for RW Lauri Tononen on November 20, 2008.

SCOTT JACKSON	DEFENSE				#58
YEAR	GP	G	A	TP	PIM
2009-10	1	0	0	0	0

Signed as a free agent on July 3, 2008.

DOUG JANIK	DEFENSE				#3
YEAR	GP	G	A	TP	PIM
2006-07	75	2	9	11	53
2007-08	61	1	3	4	45
TOTALS	136	3	12	15	98
PLAYOFFS	GP	G	A	TP	PIM
2006-07	1	0	0	0	0

Signed as a free agent on July 6, 2006. Became free agent on July 1, 2008.

CRAIG JANNEY	CENTER				#21
YEAR	GP	G	A	TP	PIM
1998-99	38	4	18	22	10

Acquired from Phoenix for Louie DeBrusk and Tampa Bay's fifth-round choice (Jay Leach) in 1998 Entry Draft, June 11, 1998. Traded to NY Islanders for NY Islanders sixth-round choice (Fedor Fedorov) in 1999 Entry Draft, January 18, 1999.

ANDREAS JOHANSSON	LEFT WING				#21
YEAR	GP	G	A	TP	PIM
1999-00	12	2	3	5	8

Acquired from Ottawa for Rob Zamuner and future considerations, June 30, 1999. Traded to Calgary for Nils

Ekman and Calgary's fourth-round choice (later traded to NY Islanders-Islanders selected Vladimir Gorbunov) in 2000 Entry Draft, November 20, 1999.

MIKE JOHNSON	RIGHT WING				#10, 11
YEAR	GP	G	A	TP	PIM
1999-00	28	10	12	22	4
2000-01	64	11	27	38	38
TOTALS	92	21	39	60	42

Acquired from Toronto with Marek Posmyk and Toronto's fifth- (Pavel Sedov) and sixth-round choices (Aaron Gionet) in 2000 Entry Draft for Darcy Tucker and Tampa Bay's fourth-round choice (Miguel Delisle) in 2000 Entry Draft, February 9, 2000. Traded to Phoenix with Paul Mara, Ruslan Zaitulin and NY Islanders second-round choice (Matthew Spiller) in 2001 Entry Draft (previously acquired) for Nikolai Khabibulin and Stan Neckar, March 5, 2001.

RYAN JOHNSON	CENTER				#17
YEAR	GP	G	A	TP	PIM
1999-00	14	0	2	2	2
2000-01	80	7	14	21	44
TOTALS	94	7	16	23	46

Acquired from Florida with Dwayne Hay for Mike Sillinger, March 14, 2000. Traded to Florida with a sixth-round choice in the 2003 Entry Draft for Vaclav Prospal, July 10, 2001.

TYLER JOHNSON	CENTER				#63
YEAR	GP	G	A	TP	PIM
2012-13	14	3	3	6	4

Signed as a free agent by Tampa Bay on March 7, 2011.

JUSSI JOKINEN	LEFT WING				#10, 36
YEAR	GP	G	A	TP	PIM
2007-08	20	2	12	14	4
2008-09	46	6	10	16	16
TOTALS	66	8	22	30	20

Acquired from Dallas with Mike Smith, Jeff Halpern and a fourth-round pick in 2009 in exchange for Brad Richards and Johan Holmqvist. Traded to Carolina in exchange for Wade Brookbank, Josef Melichar and a fourth round pick in 2009 on February 7, 2009.

BLAIR JONES	CENTER				#49
YEAR	GP	G	A	TP	PIM
2006-07	20	1	2	3	2
2007-08	4	0	0	0	0
2008-09	14	0	0	0	10
2010-11	18	1	2	3	2
2011-12	22	2	2	4	10
TOTALS	78	4	6	10	24
PLAYOFFS	GP	G	A	TP	PIM
2010-11	7	0	0	0	2

Selected in the fourth round, 102nd overall, at the 2005 NHL Entry Draft. Traded to Calgary in exchange for defenseman Brendan Mikkelson on January 6, 2012.

RANDY JONES	DEFENSE				#8
YEAR	GP	G	A	TP	PIM
2010-11	61	1	12	13	15
PLAYOFFS	GP	G	S	TP	PIM
2010-11	5	0	1	1	2

Signed as a free agent on August 25, 2010. Became a free agent on July 1, 2011.

CHRIS JOSEPH	DEFENSE				#23
YEAR	GP	G	A	TP	PIM
1993-94	66	10	19	29	108

Acquired from Edmonton for Bob Beers, November 11, 1993.

Claimed by Pittsburgh in NHL Waiver Draft, January 18, 1995.

ANDREAS KARLSSON	CENTER				#24
YEAR	GP	G	A	TP	PIM
2006-07	53	3	6	9	12
2007-08	58	2	2	4	10
TOTALS	111	5	8	13	22
PLAYOFFS	GP	G	A	TP	PIM
2006-07	6	0	0	0	0

Signed as a free agent on July 1, 2006. Became a free agent on July 1, 2008.

MARTINS KARSUMS	RIGHT WING				#44
YEAR	GP	G	A	TP	PIM
2008-09	18	1	4	5	6

Acquired from Boston with Matt Lashoff in exchange for RW Mark Recchi and a second-round pick in 2010 on March 4, 2009.

STEVE KASPER	CENTER				#11
YEAR	GP	G	A	TP	PIM
1992-93	47	3	4	7	18

Acquired from Philadelphia for Dan Vincelette, December 8, 1992. Became a free agent, July 1, 1993.

SHELDON KEEFE	RIGHT WING				#27, 28, 46
YEAR	GP	G	A	TP	PIM
2000-01	49	4	0	4	38
2001-02	39	6	7	13	16
2002-03	37	2	5	7	34
TOTALS	125	12	12	24	88

Tampa Bay's second-round choice, 47th overall, in 1999 Entry Draft. Became a free agent July 1, 2004.

STEVE KELLY	CENTER				#11
YEAR	GP	G	A	TP	PIM
1997-98	24	2	1	3	15
1998-99	34	1	3	4	27
TOTALS	58	3	4	7	42

Acquired from Edmonton with Bryan Marchand and Jason Bonsignore for Roman Hamrik and Paul Comrie, December 30, 1997. Traded to New Jersey for New Jersey's seventh-round choice (Brian Eklund) in 2000 Entry Draft, October 7, 1999.

DAN KESA	RIGHT WING				#25
YEAR	GP	G	A	TP	PIM
1999-00	50	4	10	14	21

Signed as a free agent, September 6, 1999. Became a free agent, July 1, 2001.

ALEXANDER KHARITONOV	RIGHT WING				#36, 14
YEAR	GP	G	A	TP	PIM
2000-01	66	7	15	22	8

Tampa Bay's third-round choice, 81st overall, in 2000 Entry Draft. Traded to NY Islanders with Adrian Aulic for Matthew Brown and the NY Islanders' second-round choice (later traded to Washington) in 2002 Entry Draft, June 22, 2001.

ALEX KILLORN	CENTER				#17
YEAR	GP	G	A	TP	PIM
2012-13	38	7	12	19	14

Tampa Bay's 3rd round draft choice, 77th overall, in the 2007 NHL Entry Draft.

GEOFF KIRNAD	DEFENSE				#71
YEAR	GP	G	A	TP	PIM
2008-09	1	0	0	0	0

Signed to an ATO on April 9, 2009. Became a free agent on July 1, 2009.

PETR KLIMA	RIGHT WING				#85
YEAR	GP	G	A	TP	PIM
1993-94	75	28	27	55	76
1994-95	47	13	13	26	26
1995-96	67	22	30	52	68
TOTALS	189	63	70	133	170
PLAYOFFS	GP	G	A	TP	PIM
1995-96	4	2	0	2	14

Acquired from Edmonton for Tampa Bay's third-round choice (Brad Symes) in 1994 Entry Draft, June 16, 1993. Traded to Los Angeles for Los Angeles' fifth-round choice (Jan Sulc) in 1997 Entry Draft, August 22, 1996.

DAVID KOČI	LEFT WING				#33
YEAR	GP	G	A	TP	PIM
2008-09	33	1	1	2	132

Signed as a free agent on July 3, 2008. Claimed off waivers by St. Louis on October 21, 2008. Claimed off waivers from St. Louis on November 20, 2008. Became a free agent on July 1, 2009.

ZENON KONOPKA	CENTER				#28
YEAR	GP	G	A	TP	PIM
2008-09	7	0	1	1	29
2009-10	74	2	3	5	265
TOTALS	81	2	4	6	294

Signed as a free agent on July 10, 2008. Became a free agent on July 1, 2010.

CHRIS KONTOS	LEFT WING				#16
YEAR	GP	G	A	TP	PIM
1992-93	66	27	24	51	12

Signed as a free agent, July 21, 1992. Became a free agent, July 1, 1993.

LUKAS KRAJICEK	DEFENSE				#2
YEAR	GP	G	A	TP	PIM
2008-09	71	2	17	19	48
2009-10	23	0	1	1	21
TOTALS	94	2	18	20	69

Acquired from Vancouver with LW Juraj Simek in exchange for Shane O'Brien and Michel Ouellet on October 6, 2008. Given outright release by Tampa Bay, signed with Philadelphia on January 31, 2010.

FILIP KUBA		DEFENSE				#71
YEAR	GP	G	A	TP	PIM	
2006-07	81	15	22	37	36	
2007-08	75	6	25	31	40	
TOTALS	156	21	47	68	76	
PLAYOFFS		G	A	TP	PIM	
2006-07	6	1	4	5	4	

Signed as a free agent on July 2, 2006. Traded to Ottawa with Alexandre Picard and a first round pick in 2009 (previously acquired) for Andrej Meszaros on August 29, 2008.

PAVEL KUBINA		DEFENSE				#3, 13
YEAR	GP	G	A	TP	PIM	
1997-98	10	1	2	3	22	
1998-99	68	9	12	21	80	
1999-00	69	8	18	26	93	
2000-01	70	11	19	30	103	
2001-02	82	11	23	34	106	
2002-03	75	3	19	22	78	
2003-04	81	17	18	35	85	
2005-06	76	5	33	38	96	
2010-11	79	4	19	23	62	
2011-12	52	3	8	11	59	
TOTALS	662	72	171	243	784	
PLAYOFFS		G	A	TP	PIM	
2002-03	11	0	0	0	12	
2003-04	22	0	4	4	50	
2005-06	5	1	1	2	16	
2010-11	8	2	1	3	10	
TOTALS	46	3	6	9	98	

Tampa Bay's seventh-round choice, 179th overall, in 1996 Entry Draft. Became a free agent on July 1, 2008. Signed as a free agent on July 2, 2010. Traded to Philadelphia in exchange for Jon Kallins, a second round pick (2012 or 2013) and a fourth-round pick in the 2013 NHL Entry Draft on February 18, 2012.

KRISTIAN KUDROC		DEFENSE				#57
YEAR	GP	G	A	TP	PIM	
2000-01	22	2	2	4	36	
2001-02	2	0	0	0	0	
TOTALS	24	2	2	4	36	

Acquired with Kevin Weekes and NY Islanders second-round choice (later traded to Phoenix-Phoenix selected Matthew Spillies) in 2001 Entry Draft for Tampa Bay's first-round choice in (Raffi Torres) in 2000 Entry Draft. Calgary's fourth-round choice (Vladimir Gorbunov) in 2000 Entry Draft (previously acquired by Tampa Bay) and NY Islanders seventh-round choice (Ryan Caldwell) in 2000 Entry Draft (previously acquired by Tampa Bay), June 23, 2000. Became a free agent, July 1, 2003.

PIERRE-CEDRIC LABRIE		LEFT WING				#76
YEAR	GP	G	A	TP	PIM	
2011-12	14	0	2	2	15	
2012-13	19	2	1	3	30	
TOTALS	33	2	3	5	45	

Signed by Tampa Bay as a free agent on December 28, 2011.

JASON LAFRENIERE		CENTER				#16, 17
YEAR	GP	G	A	TP	PIM	
1992-93	11	3	3	6	4	
1993-94	1	0	0	0	0	
TOTALS	12	3	3	6	4	

Signed as a free agent, July 29, 1992. Became a free agent, July 1, 1994.

DAYMOND LANGKOW		CENTER				#18
YEAR	GP	G	A	TP	PIM	
1995-96	4	0	1	1	0	
1996-97	79	15	13	28	35	
1997-98	68	8	14	22	62	
1998-99	22	4	6	10	15	
TOTALS	173	27	34	61	112	

Tampa Bay's first-round choice, fifth overall, in 1995 Entry Draft. Traded to Philadelphia with Mikael Renberg for Chris Gratton and Mike Sillinger, December 12, 1998.

MARTO LAROCQUE		DEFENSE				#71
YEAR	GP	G	A	TP	PIM	
1998-99	5	0	0	0	16	

Tampa Bay's first-round choice, 16th overall, in 1996 Entry Draft. Became a free agent, July 1, 2001.

MATT LASHOFF		DEFENSE				#55
YEAR	GP	G	A	TP	PIM	
2008-09	12	0	7	7	10	
2009-10	5	0	0	0	21	
TOTALS	17	0	7	7	31	

Acquired from Boston with Martins Karsums in exchange for Mark Recchi and a second-round pick in 2010 on March 4, 2009. Traded to Toronto for Stefano Gilati and Alex Berry on August 27, 2010.

JANNE LAUKKANEN		DEFENSE				#23
YEAR	GP	G	A	TP	PIM	
2002-03	2	1	0	1	0	
PLAYOFFS	GP	G	A	TP	PIM	
2002-03	2	0	0	0	2	

Claimed off waivers from NY Rangers, March 11, 2003. Contract was bought out on October 31, 2004.

JAY LEACH		DEFENSE				#38
YEAR	GP	G	A	TP	PIM	
2007-08	2	0	0	0	0	

Signed as a free agent on July 3, 2007. Traded to Anaheim in exchange for RW Brandon Segal and a seventh-round pick in 2008 on February 26, 2008.

VINCENT LECAVALIER		CENTER				#4, 8
YEAR	GP	G	A	TP	PIM	
1998-99	82	13	15	28	23	
1999-00	80	25	42	67	43	
2000-01	68	23	28	51	66	
2001-02	76	20	17	37	61	
2002-03	80	33	45	78	39	
2003-04	81	32	34	66	52	
2005-06	80	35	40	75	90	
2006-07	82	52	56	108	44	
2007-08	81	40	52	92	89	
2008-09	77	29	38	67	54	
2009-10	82	24	46	70	63	
2010-11	65	25	29	54	43	
2011-12	64	22	27	49	50	
2012-13	38	10	22	32	29	
TOTALS	1037	383	491	874	746	
PLAYOFFS		G	A	TP	PIM	
2002-03	11	3	3	6	22	
2003-04	23	9	7	16	25	
2005-06	5	1	3	4	7	
2006-07	6	5	2	7	10	
2010-11	18	6	13	19	16	
TOTALS	63	24	28	52	80	

Tampa Bay's first-round choice, first overall, in 1998 Entry Draft. Contract bought out, effective June 27, 2013.

GRANT LEYDARD		DEFENSE				#3
YEAR	GP	G	A	TP	PIM	
2000-01	14	2	2	4	12	
2001-02	53	1	3	4	12	
TOTALS	67	3	5	8	24	

Signed as a free agent, February 1, 2001. Traded to Dallas for Dallas' seventh-round choice (Jeremy Van Hoof) in 2001 Entry Draft, March 13, 2001. Signed as a free agent, July 13, 2001. Became a free agent, July 1, 2002.

BRIAN LEE		DEFENSE				#15
YEAR	GP	G	A	TP	PIM	
2011-12	20	0	8	8	8	
2012-13	22	0	0	0	16	
TOTALS	44	0	8	8	24	

Acquired by Tampa Bay from Ottawa in exchange for D Matt Gilroy on February 26, 2012.

JUNIOR LESSARD		RIGHT WING				#42
YEAR	GP	G	A	TP	PIM	
2007-08	19	1	1	2	9	

Acquired from Dallas in exchange for D Dan Jancevski on January 15, 2008. Became an unrestricted free agent on July 1, 2009.

CHRIS LIPUMA		DEFENSE				#26, 40
YEAR	GP	G	A	TP	PIM	
1992-93	15	0	5	5	34	
1993-94	27	0	4	4	77	
1994-95	1	0	0	0	0	
1995-96	21	0	0	0	13	
TOTALS	64	0	9	9	124	

Signed as a free agent, June 29, 1992. Became a free agent, July 1, 1996.

BRAD LUKOWICH		DEFENSE				#37
YEAR	GP	G	A	TP	PIM	
2002-03	70	1	14	15	46	
2003-04	79	5	14	19	24	
2007-08	59	1	6	7	20	
TOTALS	208	7	34	41	90	
PLAYOFFS		G	A	TP	PIM	
2002-03	9	0	1	1	2	
2003-04	18	0	2	2	6	
TOTALS	27	0	3	3	8	

Acquired from Dallas with Dallas's seventh-round choice in the 2003 NHL Entry Draft in exchange for Tampa Bay's second-round choice in the 2002 NHL Entry Draft, June 22, 2002. Signed as a free agent on July 3, 2007. Traded to San Jose with Dan Boyle in exchange for Matt Carle, Ty Wishart, a first round selection in the 2009 NHL Entry Draft and a fourth round selection in 2010 on July 4, 2008.

MIKE LUNDIN		DEFENSE				#39
YEAR	GP	G	A	TP	PIM	
2007-08	81	0	6	6	16	
2008-09	25	0	2	2	4	
2009-10	49	3	10	13	18	
2010-11	69	1	11	12	12	
TOTALS	224	4	29	33	50	
PLAYOFFS		G	A	TP	PIM	
2010-11	18	0	2	2	2	

Tampa Bay's fourth-round pick, 102nd overall, at the 2004 NHL Entry Draft. Became a free agent on July 1, 2011.

CRAIG MACDONALD		CENTER				#29
YEAR	GP	G	A	TP	PIM	
2007-08	65	2	9	11	16	

Signed as a free agent on July 2, 2007. Became a free agent on July 1, 2008.

MAREK MALIK		DEFENSE				#22
YEAR	GP	G	A	TP	PIM	
2008-09	42	0	5	5	36	

Signed as a free agent on October 23, 2008. Became a free agent on July 1, 2009.

TROY MALLETT		LEFT WING				#16
YEAR	GP	G	A	TP	PIM	
1997-98	3	0	0	0	7	

Signed as a free agent, October 2, 1997. Became a free agent, July 1, 1998.

RYAN MALONE		LEFT WING				#12, 6
YEAR	GP	G	A	TP	PIM	
2008-09	70	26	19	45	98	
2009-10	69	21	26	47	68	
2010-11	54	14	24	38	51	
2011-12	68	20	28	48	82	
2012-13	24	6	2	8	22	
TOTALS	285	87	99	186	321	
PLAYOFFS		G	A	TP	PIM	
2010-11	18	3	3	6	24	

Acquired from Pittsburgh with Gary Roberts in exchange for a third-round pick in the 2009 NHL Entry Draft on June 28, 2008.

STEVE MALTAIS		LEFT WING				#37
YEAR	GP	G	A	TP	PIM	
1992-93	63	7	13	20	35	

Claimed from Quebec in Expansion Draft, June 18, 1992. Traded to Detroit for Dennis Vial, June 8, 1993.

PAUL MARA		DEFENSE				#2, 22
YEAR	GP	G	A	TP	PIM	
1998-99	1	1	1	2	0	
1999-00	54	7	11	18	73	
2000-01	46	6	10	16	40	
TOTALS	101	14	22	36	113	

Tampa Bay's first-round choice, seventh overall, in 1997 NHL Entry Draft. Traded to Phoenix with Mike Johnson, Ruslan Zainulin and NY Islanders second-round choice (Matthew Spiller) in 2001 Entry Draft (previously acquired) for Nikolai Khabibulin and Stan Necker, March 5, 2001.

BRYAN MARCHMENT		DEFENSE				#23
YEAR	GP	G	A	TP	PIM	
1997-98	22	2	4	6	43	

Acquired from Edmonton with Steve Kelly and Jason Bonsignore for Roman Hamrlik and Paul Comrie, December 30, 1997. Traded to San Jose with David Shaw and Tampa Bay's first-round choice (later traded to Nashville-Nashville selected David Legwand) in 1998 Entry Draft for Andrei Nazarov and Florida's first-round choice (Vincent Lecavalier

STEVE MARTINS	CENTER	#19
YEAR	GP	PIM
1999-00	57	12
2000-01	20	1
TOTALS	77	13

Claimed off waivers from Ottawa, October 29, 1999. Traded to NY Islanders for a conditional choice in 2001 Entry Draft, January 4, 2001.

CHRIS MCALPINE	DEFENSE	#22
YEAR	GP	PIM
1999-00	10	1

Acquired from St. Louis with Rich Parent for Stephane Richer, January 13, 2000. Traded to Atlanta for Mikko Kuparinen, March 11, 2000.

MIKE MCBRAIN	DEFENSE	#2
YEAR	GP	PIM
1997-98	27	1
1998-99	37	6
TOTALS	64	7

Tampa Bay's second-round choice, 30th overall, in 1995 Entry Draft. Traded to Montreal for Gordie Dwyer, November 26, 1999.

SANDY MCCARTHY	RIGHT WING	#10
YEAR	GP	PIM
1997-98	14	5
1998-99	67	12
TOTALS	81	17

BILL MCDUGALL	CENTER	#11
YEAR	GP	PIM
1993-94	22	3

Signed as a free agent, August 13, 1993. Became a free agent, July 1, 1994.

BASIL MCRAE	LEFT WING	#17
YEAR	GP	PIM
1992-93	14	2

Claimed from Minnesota in Expansion Draft, June 18, 1992. Traded to St. Louis with Doug Crossman and Tampa Bay's fourth-round choice (Andrej Petrakov) in 1996 Entry Draft for Jason Ruoff and future considerations, January 28, 1993.

JOSEF MELICHAR	DEFENSE	#6
YEAR	GP	PIM
2008-09	24	5

Acquired from Carolina with Wade Brookbank and a fourth-round pick in 2008 in exchange for Jussi Jokinen on February 7. Became a free agent on July 1, 2009.

ANDREJ MESZAROS	DEFENSE	#14
YEAR	GP	PIM
2008-09	52	14
2009-10	81	17
TOTALS	133	31

Acquired from Ottawa in exchange for Filip Kubsa, Alexandre Picard and a first-round pick in 2009 on August 29, 2008. Traded to Philadelphia on July 1, 2010 in exchange for a second-round pick in the 2012 entry draft.

GLEN METROPOLIT	CENTER	#14
YEAR	GP	PIM
2001-02	2	0

Claimed from Washington in NHL Waiver Draft, September 28, 2001. Claimed off waivers by Washington, October 20, 2001.

VLADIMIR MIHALIK	DEFENSE	#56
YEAR	GP	PIM
2008-09	11	3
2009-10	4	0
TOTALS	15	3

Selected in the first round, 30th overall, at the 2005 NHL Entry Draft. Became a free agent on July 1, 2011.

BRENDAN MIKSELSON	DEFENSE	#29
YEAR	GP	PIM
2011-12	41	2
2012-13	4	1
TOTALS	45	3

Acquired by Tampa Bay from Calgary in exchange for C Blair Jones on January 6, 2012.

CRAIG MILLAR	DEFENSE	#44, 32
YEAR	GP	PIM
2000-01	16	1

Claimed off waivers from Nashville, October 25, 2000. Traded to Ottawa for John Emmons, March 13, 2001.

DREW MILLER	LEFT WING	#16
YEAR	GP	PIM
2009-10	14	0

Acquired from Anaheim with a third-round pick in 2010 in exchange for RW Evgeny Artyukhin on August 13, 2009. Claimed off waivers by Detroit on November 11, 2009.

NORM MILLEY	RIGHT WING	#14
YEAR	GP	PIM
2005-06	14	2

Signed as a free agent on August 18, 2005. Became a free agent July 1, 2008.

FREDRIK MODIN	LEFT WING	#33
YEAR	GP	PIM
1999-00	80	22
2000-01	76	32
2001-02	54	17
2002-03	76	17
2003-04	82	29
2004-05	77	31
TOTALS	445	145

PLAYOFFS	GP	A	T	PIM
2002-03	11	2	0	2
2003-04	23	8	11	19
2005-06	5	0	0	6
TOTALS	39	10	11	21

Acquired from Toronto for Cory Cross and Tampa Bay's seventh-round choice (Ivan Kolozvary) in the 2001 Entry Draft, October 1, 1999. Traded to Columbus with Fredrik Norrena in exchange for Marc Denis on June 30, 2006.

MICHEL MONGEAU	CENTER	#20
YEAR	GP	PIM
1992-93	4	1

Claimed from St. Louis in Expansion Draft, June 18, 1992. Traded to Quebec with Martin Simard and Steve Tuttle for Herb Ragan, February 12, 1993.

DOMINIC MOORE	CENTER	#19
YEAR	GP	PIM
2010-11	77	18
2011-12	56	4
TOTALS	133	22

Signed as a free agent on July 30, 2010. Traded to San Jose, along with a seventh-round pick in 2012, in exchange for a second-round pick in 2012 on February 16, 2012.

BRYAN MUIR	DEFENSE	#6
YEAR	GP	PIM
1999-00	30	1
2000-01	10	0
TOTALS	40	1

Acquired from Chicago with Reid Simpson for Michael Nylander, November 12, 1999. Traded to Colorado for Colorado's eighth-round choice (Dimitri Bezrukov) in 2001 Entry Draft, January 21, 2001.

CORY MURPHY	DEFENSE	#21
YEAR	GP	PIM
2008-09	25	5

Claimed from off re-entry waivers from Florida on January 19, 2009. Became a free agent on July 1, 2009.

BRANT MYHRIS	RIGHT WING	#27, 33, 74
YEAR	GP	PIM
1994-95	15	2
1996-97	47	3
TOTALS	62	5

Tampa Bay's fifth-round choice, 97th overall, in 1992 Entry Draft. Traded to Edmonton with Toronto's third-round choice (Alex Henry) in 1998 Entry Draft (previously acquired by Tampa Bay) for Vladimir Vujtek and Edmonton's third-round choice (Dmitry Afanasev) in 1998 Entry Draft, July 16, 1997.

ANDREI NAZAROV	LEFT WING	#62
YEAR	GP	PIM
1997-98	14	1
1998-99	26	2
TOTALS	40	3

Acquired from San Jose with Florida's first-round choice (Vincent Lecavalier) in 1998 Entry Draft (previously acquired by San Jose) for Bryan Marchment, David Shaw and Tampa Bay's first-round choice (later traded to Nashville - Nashville selected David Legwand) in 1998 Entry Draft, March 24, 1998. Traded to Calgary for Michael Nylander, January 19, 1999.

STAN NECKAR	DEFENSE	#2
YEAR	GP	PIM
2000-01	16	2
2001-02	77	1
2002-03	70	4
TOTALS	163	2

Acquired from Phoenix with Nikolai Khabibulin for Mike Johnson, Paul Mara, Ruslan Zainulin and NY Islanders second-round choice (Matthew Spiller) in 2001 Entry Draft (previously acquired), March 5, 2001. Became a free agent, July 1, 2003.

Was re-acquired by the Lightning from Nashville March 9, 2004 in exchange for a sixth-round choice in 2004. Became a free agent July 1, 2004.

JANNE NISKALA	DEFENSE	#29
YEAR	GP	PIM
2008-09	6	1

Acquired from Philadelphia in exchange for a sixth-round pick in the 2009 NHL Entry Draft on June 30, 2008. Became a free agent on July 1, 2009.

JEFF NORTON	DEFENSE	#6
YEAR	GP	PIM
1996-97	13	0
1997-98	37	4
TOTALS	50	4

Acquired from Edmonton for Drew Bannister and Tampa Bay's sixth-round choice (Peter Sarni) in 1997 Entry Draft, March 18, 1997. Traded to Florida with Dino Ciccarelli for Mark Fitzpatrick and Jody Hull, January 15, 1998.

MICHAEL NYLANDER	CENTER	#8, 9
YEAR	GP	PIM
1998-99	33	4
1999-00	11	1
TOTALS	44	5

Acquired from Calgary for Andrei Nazarov, January 19, 1999. Traded to Chicago for Bryan Muir and Reid Simpson, November 12, 1999.

DOUG O'BRIEN	DEFENSE	#39
YEAR	GP	PIM
2005-06	5	0

Tampa Bay's sixth-round pick, 182nd overall, at the 2003 entry draft. Traded to Anaheim for D Joe Rueller on February 27, 2007.

SHANE O'BRIEN	DEFENSE	#55
YEAR	GP	PIM
2006-07	18	0
2007-08	77	4
2008-09	1	0
TOTALS	96	4

Acquired from Anaheim with third-round pick in 2007 in exchange for Gerald Coleman and a first-round pick in 2007. Traded to Vancouver with Michel Ouellet in exchange for Lukas Krajcek on October 6, 2008.

EVAN OBERG	DEFENSE	#43
YEAR	GP	PIM
2011-12	3	0

Acquired from Florida, along with D Mike Kostka, exchange for C James Wright and D Mike Verne on December 2, 2011.

MATTIAS OHLUND	DEFENSE	#5
YEAR	GP	PIM
2009-10	67	0
2010-11	72	0
2011-12	Did Not Play - INJ	
2012-13	Did Not Play - INJ	
TOTALS	139	0

Signed as a free agent on July 1, 2009.

JIMMIE OLIVESTAD	LEFT WING	#41
YEAR	GP	PIM
2001-02	74	3
2002-03	37	0
TOTALS	111	3

Tampa Bay's third-round choice, 88th overall, in 1999 Entry Draft. Signed with the Djurgardens IF of the Elitserien on April 27, 2004.

KEITH OSBORNE	RIGHT WING	#15
YEAR	GP	PIM
1992-93	11	1

Claimed from Toronto in Expansion Draft, June 18, 1992. Became a free agent, July 1, 1993.



BE THE THUNDER™

MICHEL OUELLET	RIGHT WING				#7
YEAR	GP	G	A	TP	PIM
2007-08	64	17	19	36	12

Signed as a free agent on July 1, 2007. Traded to Vancouver with Shane O'Brien in exchange for Lukas Krajcek on October 6, 2008.

ONDREJ PALAT	LEFT WING				#74
YEAR	GP	G	A	TP	PIM
2012-13	14	2	2	4	0

Tampa Bay's 78th round draft choice, 208th overall in the 2011 NHL Entry Draft.

RICHARD PANIK	RIGHT WING				#71
YEAR	GP	G	A	TP	PIM
2012-13	25	5	4	9	4

Tampa Bay's 2nd round draft choice, 52nd overall in the 2009 NHL Entry Draft.

MARK PARRISH	RIGHT WING				#16, 37
YEAR	GP	G	A	TP	PIM
2009-10	16	0	2	2	4

Signed as a free agent on February 9, 2010. Became a free agent on July 1, 2010.

ERIC PERRIN	CENTER				#9
YEAR	GP	G	A	TP	PIM
2003-04	4	0	0	0	0
2006-07	82	13	23	36	30
TOTALS	86	13	23	36	30
PLAYOFFS	GP	G	A	TP	PIM
2003-04	12	0	1	1	6
2006-07	6	1	1	2	2
TOTALS	18	1	2	3	8

Signed as a free agent on June 19, 2003. Became a free agent on July 1, 2007.

BRENT PETERSON	LEFT WING				#17, 27, 47
YEAR	GP	G	A	TP	PIM
1996-97	17	2	0	2	4
1997-98	19	5	0	5	2
1998-99	20	2	1	3	0
TOTALS	56	9	1	10	6

Tampa Bay's first-round choice, third overall, in 1993 Supplemental Draft. Traded to Pittsburgh for future considerations, March 18, 1993.

RICHARD PETIOT	DEFENSE				#50
YEAR	GP	G	A	TP	PIM
2008-09	11	0	3	3	21

Acquired from Toronto in exchange for Olaf Kolzig, Jamie Howard, Andy Rogers and a fourth-round pick in 2009 on March 4, 2009. Signed by Tampa Bay as a free agent on July 2, 2011.

MICHEL PETIT	DEFENSE				#95
YEAR	GP	G	A	TP	PIM
1995-96	45	4	7	11	108
PLAYOFFS	GP	G	A	TP	PIM
1995-96	6	0	0	0	20

Acquired from Los Angeles for Steven Finn, November 13, 1995. Became a free agent, July 1, 1996.

ROBERT PETROVICKY	CENTER				#14
YEAR	GP	G	A	TP	PIM
1998-99	28	3	4	7	6
1999-00	43	7	10	17	14
TOTALS	71	10	14	24	20

Signed as a free agent, February 14, 1999. Became a free agent, July 1, 2000.

MATT PETTINGER	LEFT WING				#24
YEAR	GP	G	A	TP	PIM
2008-09	59	8	7	15	24

Claimed off waivers from Vancouver on October 31, 2008. Became a free agent on July 1, 2009.

ALEXANDRE PICARD	DEFENSE				#2
YEAR	GP	G	A	TP	PIM
2007-08	20	3	3	6	8

Acquired from Philadelphia with a conditional draft pick in 2009 in exchange for Vaclav Prospal on February 25, 2008. Traded to Ottawa with Filip Kubo on a first-round pick in the 2009 NHL Entry Draft (previously acquired) in exchange for Andrej Meszaros on August 29, 2008.

ADRIEN PLAVSIC	DEFENSE				#6
YEAR	GP	G	A	TP	PIM
1994-95	15	2	1	3	4
1995-96	7	1	2	3	6
TOTALS	22	3	3	6	10

Acquired from Vancouver for Tampa Bay's fifth-round choice (David Darguzas) in 1997 Entry Draft, March 23, 1995. Became a free agent, July 1, 1996.

RUDY POESCHKE	DEFENSE				#20
YEAR	GP	G	A	TP	PIM
1993-94	71	3	6	9	118
1994-95	25	1	1	2	92
1995-96	57	1	3	4	88
1996-97	60	0	6	6	120
TOTALS	213	5	16	21	418
PLAYOFFS	GP	G	A	TP	PIM
1995-96	3	0	0	0	12

Signed as a free agent, August 10, 1993. Became a free agent, July 1, 1997.

MAREK POSMYK	DEFENSE				#18
YEAR	GP	G	A	TP	PIM
1999-00	18	1	2	3	20
2000-01	1	0	0	0	0
TOTALS	19	1	2	3	20

Acquired from Toronto with Mike Johnson and Toronto's fifth-round (Pavel Sedov) and sixth-round choices (Aaron Ginet) in 2000 Entry Draft for Darcy Tucker and Tampa Bay's fourth-round choice (Miguel Delisle) in 2000 Entry Draft, February 9, 2000. Became a free agent July 1, 2001.

PATRICK POULIN	LEFT WING				#28
YEAR	GP	G	A	TP	PIM
1995-96	8	0	1	1	0
1996-97	73	12	14	26	56
1997-98	44	2	7	9	19
TOTALS	125	14	22	36	75

Acquired with Igor Ulanov and Chicago's second-round choice (later traded to New Jersey-New Jersey selected Pierre Dagenais) in 1996 Entry Draft for Enrico Ciccone and Tampa Bay's second-round choice (Jeff Paul) in 1996 Entry Draft, March 20, 1996. Traded to Montreal with Mick Vukota and Igor Ulanov for Stephane Richer, Darcy Tucker and David Wilkie, January 15, 1998.

BENOIT POULIOT	LEFT WING				#67
YEAR	GP	G	A	TP	PIM
2012-13	34	8	12	20	15

Acquired from Boston for Michel Ouellet and Tampa Bay's 5th round choice (Seth Griffith) in the 2012 Entry Draft, June 23, 2012.

MARC-ANDRE POULIOT	CENTER				#34
YEAR	GP	G	A	TP	PIM
2010-11	3	0	0	0	0

Signed as a free agent on July 23, 2010. Became a free agent on July 1, 2011.

NOLAN PRATT	DEFENSE				#44
YEAR	GP	G	A	TP	PIM
2001-02	46	0	3	3	51
2002-03	67	1	7	8	35
2003-04	58	1	3	4	42
2005-06	82	0	9	9	60
2006-07	81	1	7	8	44
TOTALS	334	3	29	32	232
PLAYOFFS	GP	G	A	TP	PIM
2002-03	4	0	1	1	0
2003-04	20	0	0	0	8
2005-06	5	0	0	0	7
2006-07	6	0	0	0	5
TOTALS	35	0	1	1	20

Acquired from Colorado for Los Angeles' sixth-round choice (Scott Horvath) in 2001 Entry Draft (previously acquired), June 24, 2001. Became a free agent on July 1, 2007.

WAYNE PRIMEAU	CENTER				#22
YEAR	GP	G	A	TP	PIM
1999-00	17	2	3	5	25
2000-01	47	2	13	15	77
TOTALS	64	4	16	20	102

Acquired from Buffalo with Brian Holzinger, Cory Sarich and Buffalo's third-round choice (Alexander Kharitonov) in 2000 Entry Draft for Chris Gratton and Tampa Bay's second-round choice (Derek Roy) in 2001 Entry Draft, March 10, 2000. Traded to Pittsburgh for Matthew Barnaby on February 1, 2001.

VACLAV PROSPAL	CENTER				#20
YEAR	GP	G	A	TP	PIM
2001-02	81	18	37	55	38
2002-03	80	22	57	79	53
2005-06	81	25	55	80	50
2006-07	82	14	41	55	36
2007-08	62	29	28	57	39
2008-09	82	19	26	45	52
TOTALS	468	127	244	371	268
PLAYOFFS	GP	G	A	TP	PIM
2002-03	11	4	2	6	8
2005-06	5	0	2	2	0
2006-07	6	1	4	5	4
TOTALS	22	5	8	13	12

Acquired from Florida for Ryan Johnson and a sixth-round choice in the 2003 Entry Draft, July 10, 2001. Became a free agent on July 1, 2003. Re-acquired from Anaheim August 16, 2004 in exchange for a second-round draft pick in 2005. Traded to Philadelphia in exchange for Alexandre Picard and a conditional draft pick in 2009 on February 25, 2008. Bought out of his contract on July 28, 2009.

TEODY PURCELL	RIGHT WING				#16
YEAR	GP	G	A	TP	PIM
2009-10	19	3	6	9	6
2010-11	81	17	34	51	10
2011-12	81	24	41	65	16
2012-13	48	11	25	26	12
TOTALS	229	55	106	151	44
PLAYOFFS	GP	G	A	TP	PIM
2010-11	18	6	11	17	2

Acquired from Los Angeles with a third-round pick in 2010 in exchange for C Jeff Halpern on March 3, 2010.

TOM PYATT	CENTER				#11
YEAR	GP	G	A	TP	PIM
2011-12	74	12	7	19	8
2012-13	43	8	6	16	12
TOTALS	117	20	15	35	20

Signed by Tampa Bay as a free agent on July 6, 2011.

KEVIN QUICK	DEFENSE				#51
YEAR	GP	G	A	TP	PIM
2008-09	6	0	1	1	0

Selected in the third round, 78th overall, at the 2006 NHL Entry Draft. Became a free agent July 1, 2012.

YVES RACINE	DEFENSE				#33
YEAR	GP	G	A	TP	PIM
1997-98	60	0	8	8	41

Signed as a free agent, July 16, 1997. Became a free agent, July 1, 1998.

HERB RAGLAN	RIGHT WING				#8
YEAR	GP	G	A	TP	PIM
1992-93	2	0	0	0	2

Acquired from Quebec for Martin Starmar, Steve Tuttle and Michel Mongeau, February 12, 1993. Contract bought out, August 1, 1993.

ROB RAMAGE	DEFENSE				#5
YEAR	GP	G	A	TP	PIM
1992-93	66	5	12	17	138

Claimed by Tampa Bay from Minnesota in Expansion Draft, June 18, 1992. Traded to Montreal for Eric Charon, Alain Cote and future considerations (Donald Dufresne, June 18, 1993), March 20, 1993.

PAUL RANGER	DEFENSE				#54
YEAR	GP	G	A	TP	PIM
2005-06	76	1	17	18	58
2006-07	72	4	24	28	42
2007-08	72	10	21	31	56
2008-09	42	2	11	13	56
2009-10	8	1	1	2	6
TOTALS	270	18	74	92	218
PLAYOFFS	GP	G	A	TP	PIM
2005-06	5	2	4	6	0
2006-07	6	0	1	1	4
TOTALS	11	2	5	7	4

Tampa Bay's sixth-round pick, 183rd overall, at the 2002 Entry Draft.

MARK RECCHI	RIGHT WING				#8
YEAR	GP	G	A	TP	PIM
2008-09	62	13	32	46	20

Signed as a free agent on July 8, 2008. Traded to Boston with a second-round pick in 2010 in exchange for Matt Lashoff and Martins Karsums on March 4, 2009.

JOE REEKIE	DEFENSE				#29
YEAR	GP	G	A	TP	PIM
1992-93	42	2	11	13	69
1993-94	73	1	11	12	127
TOTALS	115	3	22	25	196

Claimed from NY Islanders in Expansion Draft, June 18, 1992. Traded to Washington for Enrico Ciccone, Washington's third-round choice [later traded to Anaheim-Anaheim selected Craig Reichert] in 1994 Entry Draft and the return of draft choices transferred in the Pat Elynuik trade, March 21, 1994.

DARREN REID	RIGHT WING				#46
YEAR	GP	G	A	TP	PIM
2005-06	7	0	1	1	0

Tampa Bay's eighth-round pick, 256th overall, at the 2002 Entry Draft. Traded to Philadelphia for C Daniel Corso on November 9, 2006.

MIKAEL RENBERG	RIGHT WING				#20
YEAR	GP	G	A	TP	PIM
1997-98	68	16	22	38	34
1998-99	20	4	8	12	4
TOTALS	88	20	30	50	38

Acquired from Philadelphia with Karl Dykhuis for Philadelphia's first-round choices in 1998 (Simon Gagne), 1999 (Maxime Dubeau), 2000 (Justin Williams), and 2001 (later traded to Ottawa-Ottawa selected Tim Gleason) Entry Drafts [all previously acquired by Tampa Bay], August 20, 1997. Traded to Philadelphia with Daymond Langkow for Chris Gratton and Mike Sillinger, December 12, 1998.

BRAD RICHARDS	CENTER				#19
YEAR	GP	G	A	TP	PIM
2000-01	82	21	41	62	14
2001-02	82	20	42	62	13
2002-03	80	17	57	74	24
2003-04	82	26	53	79	12
2005-06	82	23	68	91	32
2006-07	82	25	45	70	23
2007-08	82	18	33	51	15
TOTALS	552	150	339	489	193
PLAYOFFS	GP	G	A	TP	PIM
2002-03	11	0	5	5	12
2003-04	23	12	14	26	4
2005-06	5	3	5	8	6
2006-07	6	3	5	8	6
TOTALS	45	18	29	47	28

Tampa Bay's third-round choice, 64th overall, in 1998 Entry Draft. Traded to Dallas with Johan Holmquist in exchange for Mike Smith, Jeff Halpern, Jussi Jokinen and a fourth-round pick in 2009 on February 26, 2008.

LUKE RICHARDSON	DEFENSE				#7
YEAR	GP	G	A	TP	PIM
2006-07	27	0	3	3	16

Signed as a free agent on July 11, 2006. Became a free agent on July 1, 2007.

STEPHANE J.G. RICHIER	DEFENSE				#2
YEAR	GP	G	A	TP	PIM
1992-93	3	0	0	0	0

Signed as a free agent, July 29, 1992. Traded to Boston for Bob Beers, October 28, 1992.

STEPHANE J.J. RICHIER	RIGHT WING				#44
YEAR	GP	G	A	TP	PIM
1997-98	26	9	11	20	36
1998-99	64	12	21	33	22
1999-00	20	7	5	12	4
TOTALS	110	28	37	65	62

Acquired from Montreal with Darcy Tucker and David Wikkie for Patrick Poulin, Mick Vukota and Igor Ulanov, January 15, 1998. Traded to St. Louis for Rich Parent and Chris McAlpine, January 13, 2000.

MATTIAS RITOLA	CENTER				#21
YEAR	GP	G	A	TP	PIM
2010-11	31	4	4	8	11
2011-12	5	0	0	0	6
TOTALS	36	4	4	8	17
PLAYOFFS	GP	G	A	TP	PIM
2010-11	1	0	0	0	0

Claimed off of waivers from Detroit on October 5, 2010. Contract terminated on November 9, 2011.

SHAWN RIVERS	DEFENSE				#3
YEAR	GP	G	A	TP	PIM
1992-93	4	0	2	2	2

Signed as a free agent, June 29, 1992. Became a free agent, July 1, 1995.

GARY ROBERTS	LEFT WING				#10
YEAR	GP	G	A	TP	PIM
2008-09	30	4	3	7	27

Acquired from Pittsburgh with Ryan Malone in exchange for a third-round pick in 2009 on June 28, 2008. Retired March 10, 2009.

NORMAND ROCHEFORT	DEFENSE				#5
YEAR	GP	G	A	TP	PIM
1993-94	6	0	0	0	10

Signed as a free agent, September 27, 1993. Became a free agent, July 1, 1994.

DALE ROMINSKI	RIGHT WING				#51
YEAR	GP	G	A	TP	PIM
1999-00	3	0	1	1	2

Signed as a free agent, July 16, 1999. Became a free agent on July 1, 2001.

ANDRE ROY	RIGHT WING				#36
YEAR	GP	G	A	TP	PIM
2001-02	9	1	1	2	63
2002-03	62	10	7	17	119
2003-04	33	1	1	2	78
2006-07	51	1	2	3	116
2007-08	63	4	3	7	108
TOTALS	218	17	14	31	484
PLAYOFFS	GP	G	A	TP	PIM
2002-03	5	0	1	1	2
2003-04	21	1	2	3	61
2006-07	6	0	0	0	17
TOTALS	32	1	3	4	80

Acquired from Ottawa with a sixth-round choice in the 2003 Entry Draft for Juha Ylonen, March 15, 2002. Claimed off waivers from Pittsburgh on December 2, 2006. Became a free agent on July 1, 2008.

MATHIEU ROY	DEFENSE				#28
YEAR	GP	G	A	TP	PIM
2010-11	4	0	0	0	2
2012-13	1	0	0	0	0
TOTALS	5	0	0	0	2

Signed as a free agent on July 28, 2010. Became a free agent on July 1, 2011. Signed as a free agent by Tampa Bay on April 23, 2013.

GAETAN ROYER	RIGHT WING				#54
YEAR	GP	G	A	TP	PIM
2001-02	3	0	0	0	2

Signed as a free agent, October 19, 2001. Became a free agent on July 1, 2002.

JASON RUFF	LEFT WING				#8, 20
YEAR	GP	G	A	TP	PIM
1992-93	1	0	0	0	0
1993-94	6	1	2	3	2
TOTALS	7	1	2	3	2

Acquired from St. Louis with future considerations for Doug Crossman, Basil McKee and Tampa Bay's fourth-round choice (Andre Petukov) in 1996 Entry Draft, January 28, 1993. Became a free agent, July 1, 1996.

DARREN RUMBLE	DEFENSE				#38
YEAR	GP	G	A	TP	PIM
2002-03	19	0	0	0	6
2003-04	5	0	0	0	2
TOTALS	24	0	0	0	8

Signed as a free agent on September 11, 2002. Became a free agent, July 1, 2004.

MARTIN ST. LOUIS	RIGHT WING				#26
YEAR	GP	G	A	TP	PIM
2000-01	78	18	22	40	12
2001-02	53	16	19	35	20
2002-03	82	33	37	70	32
2003-04	82	38	56	94	24
2005-06	80	31	30	61	38
2006-07	82	43	59	102	28
2007-08	82	25	58	83	26
2008-09	82	30	50	80	14
2009-10	82	29	65	94	12
2010-11	82	31	68	99	12
2011-12	77	25	49	74	16
2012-13	48	17	43	60	14
TOTALS	910	336	556	892	248
PLAYOFFS	GP	G	A	TP	PIM
2002-03	11	7	5	12	0
2003-04	23	9	15	24	14
2005-06	5	4	0	4	2
2006-07	6	3	5	8	8
2010-11	18	10	10	20	4
TOTALS	63	33	35	68	28

Signed as a free agent, July 31, 2000.

KJELL SAMUELSSON	DEFENSE				#28
YEAR	GP	G	A	TP	PIM
1998-99	46	1	4	5	38

Signed as a free agent, October 13, 1998. Retired, April 16, 1998.

CORY SARICH	DEFENSE				#21
YEAR	GP	G	A	TP	PIM
1999-00	17	0	2	2	42
2000-01	73	1	8	9	106
2001-02	72	0	11	11	105
2002-03	82	5	9	14	63
2003-04	82	3	16	19	89
2005-06	82	1	14	15	79
2006-07	82	0	15	15	70
TOTALS	490	10	75	85	554
PLAYOFFS	GP	G	A	TP	PIM
2002-03	11	0	2	2	6
2003-04	23	0	2	2	25
2005-06	5	0	1	1	4
2006-07	6	0	0	0	2
TOTALS	45	0	5	5	37

Acquired from Buffalo with Brian Holzhner, Wayne Primeau and Buffalo's third-round choice (Alexander Khariitonov) in 2000 Entry Draft for Chris Gratton and Tampa Bay's second-round choice (Derek Roy) in 2001 Entry Draft, March 10, 2000. Became a free agent on July 1, 2007.

DENIS SAVARD	CENTER				#9, 18
YEAR	GP	G	A	TP	PIM
1993-94	74	18	28	46	106
1994-95	31	6	11	17	10
TOTALS	105	24	39	63	116

Signed as a free agent, July 29, 1993. Traded to Chicago for Chicago's sixth-round choice (Xavier Delisle) in 1996 Entry Draft, April 6, 1995.

BRANDON SEGAL	RIGHT WING				#53
YEAR	GP	G	A	TP	PIM
2008-09	2	0	0	0	0
2011-12	10	0	0	0	4
TOTALS	12	0	0	0	4

Acquired from Anaheim with a seventh-round draft pick in 2008 in exchange for Jay Leach on February 29, 2008. Became a free agent on July 1, 2009. Acquired from Chicago in exchange for RW Matt Fornataro on February 21, 2012. Became a free agent on July 1, 2012.

ALEX SELIVANOV	RIGHT WING				#29, 61
YEAR	GP	G	A	TP	PIM
1994-95	43	10	6	16	14
1995-96	79	31	21	52	93
1996-97	69	15	18	33	61
1997-98	70	16	19	35	85
1998-99	43	6	13	19	18
TOTALS	304	78	77	155	271
PLAYOFFS	GP	G	A	TP	PIM
1995-96	6	2	2	4	6

Acquired from Philadelphia for Philadelphia's fourth-round choice (Radovan Somik) in 1995 Entry Draft (previously acquired by Tampa Bay), September 6, 1994. Traded to Edmonton for Alexander Daigle, January 29, 1999.

ALEXANDER SEMAK	CENTER				#27
YEAR	GP	G	A	TP	PIM
1994-95	22	5	5	10	12

Acquired from New Jersey with Ben Hankinson for Shawn Chambers and Danton Cole, March 14, 1995. Traded to NY Islanders for NY Islanders' fifth-round choice (Karel Betik) in 1997 Entry Draft, September 14, 1995.

ANATOLI SEMENOV	CENTER/LEFT WING				#9
YEAR	GP	G	A	TP	PIM
1992-93	13	2	3	5	4

Claimed from Edmonton in Expansion Draft, June 18, 1992. Traded to Vancouver for Dave Capuano and Vancouver's fourth-round choice [later traded to New Jersey-later traded to Calgary-Calgary selected Ryan Duthie] in 1994 Entry Draft, November 3, 1992.

RYAN SHANNON	RIGHT WING				#22
TEAM	GP	G	A	TP	PIM
2011-12	45	4	8	12	10

Signed by Tampa Bay as a free agent on July 7, 2011. Became a free agent on July 1, 2012.

DAVID SHAW	DEFENSE				#27
YEAR	GP	G	A	TP	PIM
1995-96	66	1	11	12	64
1996-97	57	1	10	11	72
1997-98	14	0	2	2	12
TOTALS	137	2	23	25	148
PLAYOFFS	GP	G	A	TP	PIM
1995-96	6	0	1	1	4

Acquired from Boston for Detroit's third-round choice (Jason Doyle) in 1996 Entry Draft (previously acquired by Tampa Bay), August 17, 1995. Traded to San Jose with Bryan Marchment and Tampa Bay's first-round choice (later traded to Nashville-Nashville selected David Legwand) in 1998 Entry Draft for Andrei Nazarov and Florida's first-round choice (Vincent Lecavalier) in 1998 Entry Draft (previously acquired by San Jose), March 24, 1998.

JEFF SHEVALIER	LEFT WING				#9
YEAR	GP	G	A	TP	PIM
1999-00	5	0	0	0	2

Signed as a free agent, July 5, 1999. Traded to Ottawa for future considerations, March 8, 2000.

MIKE STILLINGER	RIGHT WING				#18, 26
YEAR	GP	G	A	TP	PIM
1998-99	79	8	5	13	36
1999-00	67	19	25	44	86
TOTALS	146	27	30	57	122

Acquired from Philadelphia with Chris Gratton for Mikael Renberg and Daymond Langkow, December 12, 1998. Traded to Florida for Ryan Johnson and Dwayne Hay, March 14, 2000.

MARTIN SIMARD	RIGHT WING				#13
YEAR	GP	G	A	TP	PIM
1992-93	7	0	0	0	11

Acquired from Quebec to complete June 19, 1992 trade, which sent Tim Hunter to Quebec for future considerations, September 14, 1992. Traded to Quebec with Steve Tuttle and Michel Mongeau for Herb Raglan, February 12, 1993.

REID SIMPSON	LEFT WING				#24
YEAR	GP	G	A	TP	PIM
1999-00	26	1	0	1	103

Acquired from Chicago with Bryan Muir for Michael Nylander, November 12, 1999. Became a free agent, July 1, 2000.

ANDREI SKOPINTSEV	DEFENSE				#46
YEAR	GP	G	A	TP	PIM
1998-99	19	1	1	2	10
1999-00	4	0	0	0	6
TOTALS	23	1	1	2	16

Tampa Bay's sixth-round choice, 153rd overall, in 1997 Entry Draft. Became a free agent, July 1, 2000.

MATT SMABY	DEFENSE				#32
YEAR	GP	G	A	TP	PIM
2007-08	14	0	0	0	12
2008-09	43	0	4	4	50
2009-10	33	0	2	2	27
2010-11	32	0	0	0	17
TOTALS	122	0	6	6	106

Tampa Bay's second-round selection, 41st overall, at the 2003 NHL Entry Draft. Became a free agent July 1, 2011.

TREVOR SMITH	CENTER				#24
YEAR	GP	G	A	TP	PIM
2011-12	16	2	3	5	4

Signed by Tampa Bay as a free agent on July 5, 2011. Became a free agent on July 1, 2012.

RADEK SMOLENAK	LEFT WING				#52
YEAR	GP	G	A	TP	PIM
2008-09	6	0	1	1	10

Selected in the third round, 73rd overall, at the 2005 NHL Entry Draft. Claimed off waivers by Chicago on September 27, 2009. Claimed off waivers from Chicago on October 9, 2009. Became a free agent on July 1, 2010.

COREY SPRING	RIGHT WING				#20, 28
YEAR	GP	G	A	TP	PIM
1997-98	8	1	0	1	10
1998-99	8	0	1	1	2
TOTALS	16	1	1	2	12

Signed as a free agent, July 24, 1995. Became a free agent, July 1, 2000.

STEVEN STAMKOS	CENTER				#91
YEAR	GP	G	A	TP	PIM
2008-09	79	23	23	46	39
2009-10	82	51	44	95	38
2010-11	82	45	46	91	74
2011-12	82	60	37	97	66
2012-13	48	29	28	57	32
TOTALS	373	208	178	386	249

PLAYOFFS GP G A TP PIM

2010-11 18 6 7 13 6

Selected in the first round, first overall, at the 2008 NHL Entry Draft.

SHAYNE STEVENSON	RIGHT WING				#9, 40
YEAR	GP	G	A	TP	PIM
1992-93	8	0	1	1	7

Selected from Boston in Expansion Draft, June 18, 1992. Became a free agent, July 1, 1993.

KARL STEWART	LEFT WING				#61
YEAR	GP	G	A	TP	PIM
2006-07	7	0	0	0	2
2007-08	9	0	0	0	2
TOTALS	16	0	0	0	4

Acquired from Chicago with a sixth-round pick in exchange for Nikita Alexeev on February 27, 2007. Became a free agent on July 1, 2008.

CORY STILLMAN	LEFT WING				#61
YEAR	GP	G	A	TP	PIM
2003-04	81	25	55	80	36
PLAYOFFS	6P	6	A	TP	PIM
2003-04	21	2	5	7	15

Acquired from St. Louis in exchange for a second-round pick in the 2003 Draft on June 21, 2003. Became a free agent on July 1, 2004.

ANDREJ SUSTR	DEFENSE				#62
YEAR	GP	G	A	TP	PIM
2012-13	2	0	0	0	0

Signed as a free agent by Tampa Bay on March 21, 2013.

RICH SUTTER	RIGHT WING				#23
YEAR	GP	G	A	TP	PIM
1994-95	4	0	0	0	0

Acquired from Chicago with Paul Ysebaert for Jim Cummins, Tom Tilley and Jeff Buchanan, February 22, 1995. Traded to Toronto for cash, March 13, 1995.

JAROSLAV SVEJKOVSKY	LEFT WING				#15
YEAR	GP	G	A	TP	PIM
1999-00	23	5	5	10	28

Acquired from Washington for Tampa Bay's seventh-round choice (later traded to Los Angeles-Los Angeles selected Yevgeny Fedorov) in 2000 Entry Draft and Tampa Bay's third-round choice (later traded to Toronto-Toronto selected Brendan Bell) in 2001 Entry Draft, January 17, 2000. Contract bought out, effective June 28, 2001.

ALEXANDER SVITOV		CENTER			#16
YEAR	GP	G	A	TP	PIM
2002-03	63	4	4	8	58
2003-04	11	0	3	3	4
TOTALS	74	4	7	11	62
PLAYOFFS	GP	G	A	TP	PIM
2002-03	7	0	0	0	6

Tampa Bay's first-round choice, third overall, at the 2001 Entry Draft. Traded to Columbus with a third-round draft choice in the 2004 Entry Draft in exchange for Darryl Sydor and a fourth-round pick in 2004, January 27, 2004.

PETR SVOBODA	DEFENSE				#23
YEAR	GP	G	A	TP	PIM
1998-99	59	5	18	23	81
1999-00	70	2	23	25	170
2000-01	19	1	3	4	41
2001-02	0	0	0	0	0
TOTALS	148	8	44	52	292

Acquired from Philadelphia for Karl Dykhuys, December 28, 1998. Retired, May 1, 2002.

DARRYL SYDOR		DEFENSE			#5, 55
YEAR	GP	G	A	TP	PIM
2003-04	31	1	6	7	3
2005-06	80	4	19	23	30
TOTALS	111	5	25	30	66
PLAYOFFS		G	A	TP	PIM
2003-04	23	0	6	6	9
2005-06	5	0	1	1	0
TOTALS	28	0	7	7	9

Acquired from Dallas with a fourth-round pick at the 2004 NHL Entry Draft from Columbus in exchange for Alexander Svitov and a third-round pick in 2004 on January 27, 2004. Traded to Dallas in exchange for a fourth-round pick in the 2008 NHL Entry Draft on July 2, 2006.

MICHAEL SYKORA	DEFENSE				#23
YEAR	GP	G	A	TP	PIM
1998-99	10	1	2	3	0

Acquired from Chicago for Mark Fitzpatrick and Tampa Bay's fourth-round choice (later traded to Montreal-Montreal selected Chris Dymert) in 1999 Entry Draft, July 17, 1998. Became a free agent, July 1, 1999.

PAUL SZCZECZURA	CENTER				#38
YEAR	GP	G	A	TP	PIM
2008-09	31	4	5	9	12
2009-10	52	5	2	7	18
TOTALS	83	9	7	16	30

Signed as a free agent on April 24, 2008. Became a free agent on July 1, 2011.

PETER TAGLIANETTI	DEFENSE				#32
YEAR	GP	G	A	TP	PIM
1992-93	61	1	8	9	150

Claimed from Pittsburgh in Expansion Draft, June 18, 1992. Traded to Pittsburgh for Pittsburgh's third-round choice (later traded to Florida-Florida selected Steve Washburn) in 1993 Entry Draft, March 22, 1993.

ALEX TANGUAY	LEFT WING				#13
YEAR	GP	G	A	TP	PIM
2009-10	80	10	27	37	32

Signed as a free agent on September 1, 2009. Became a free agent on July 1, 2010.

MATT TAORMINA	DEFENSE				#55
YEAR	GP	G	A	TP	PIM
2012-13	2	0	0	0	0

Signed as a free agent by Tampa Bay on July 6, 2013.

NICK TARNASKY		CENTER			#74
YEAR	GP	G	A	TP	PIM
2005-06	12	0	1	1	4
2006-07	77	5	4	9	80
2007-08	80	6	4	10	78
TOTALS	169	11	9	20	162

Tampa Bay's ninth-round pick, 287th overall, at the 2003 Entry Draft. Traded to Nashville in exchange for a conditional draft pick in 2009 on September 23, 2008.

TIM TAYLOR		CENTER			#27	
YEAR	GP	G	A	TP	PIM	
2001-02	48	4	4	8	25	
2002-03	82	4	8	12	38	
2003-04	82	7	15	22	25	
2005-06	82	7	6	13	22	
2006-07	71	1	5	6	16	
TOTALS	365	23	38	61	126	
PLAYOFFS		GP	G	A	TP	PIM
2002-03	11	0	1	1	6	
2003-04	23	2	3	5	31	
2005-06	5	0	0	0	2	
2006-07	6	0	0	0	0	
TOTALS	45	2	4	6	39	

Acquired from NY Rangers for Nils Ekman and Kyle Fredrick, June 30, 2001. Retired following 2007-08 season.

NATE THOMPSON		CENTER			#44
YEAR	GP	G	A	TP	PIM
2009-10	32	1	3	4	17
2010-11	79	10	15	25	29
2011-12	68	9	6	15	21
2012-13	45	7	8	15	17
TOTALS	124	27	32	59	84
PLAYOFFS	GP	G	A	TP	PIM
2010-11	18	1	3	4	4
Claimed off waivers from the New York Islanders on January 21, 2010.					

Claimed off waivers from the New York Islanders on January 21, 2010.

RYAN TOBLER	LEFT WING				#18, 17
YEAR	GP	G	A	TP	PIM
2001-02	4	0	0	0	5

Signed as a free agent, August 21, 2001. Became a free agent, July 1, 2003.

JEFF TOMS	LEFT WING				#9
YEAR	GP	G	A	TP	PIM
1995-96	1	0	0	0	0
1996-97	34	2	8	10	10
1997-98	13	1	2	3	7
TOTALS	48	3	10	13	17

Acquired from New Jersey for Vancouver's fourth-round choice (later traded to Calgary-Calgary selected Ryan Othie) in 1994 Entry Draft (previously acquired by Tampa Bay), May 31, 1994. Claimed off waivers by Washington, November 19, 1997.

PAVEL TORGAEV	LEFT WING				#29
YEAR	GP	G	A	TP	PIM
1999-00	5	0	2	2	2

Claimed off waivers from Calgary, November 26, 1999. Became a free agent, July 1, 2000.

DARCY TUCKER	CENTER				#16
YEAR	GP	G	A	TP	PIM
1997-98	35	6	8	14	89
1998-99	82	21	22	43	176
1999-00	50	14	20	34	108
TOTALS	167	41	50	91	373

Acquired from Montreal with Stephane Richer and David Wickie for Patrick Poulin, Mick Vukota and Igor Ulanov, January 15, 1998. Traded to Toronto with Tampa Bay's fourth-round choice (Miguel Delisle) in 2000 Entry Draft for Mike Johnson, Marek Posmyk and Toronto's fifth- (Pavel Sedov) and sixth-round choices (Aaron Gionet) in 2000 Entry Draft, February 9, 2000.

JOHN TUCKER	RIGHT WING				#14
YEAR	GP	G	A	TP	PIM
1992-93	78	17	39	56	69
1993-94	66	17	23	40	28
1994-95	46	12	13	25	14
1995-96	63	3	7	10	18
TOTALS	253	49	82	131	129
PLAYOFFS	GP	G	A	TP	PIM
1995-96	2	0	0	0	2

Signed as a free agent by Tampa Bay on August 5, 1992. Contract bought out, effective July 1, 1996.

DANA TYRELL	CENTER				#42
YEAR	GP	G	A	TP	PIM
2010-11	78	6	9	15	12
2011-12	26	0	5	5	6
2012-13	21	1	3	4	4
TOTALS	125	7	17	24	22
PLAYOFFS	GP	G	A	TP	PIM
2010-11	7	0	0	0	2

Selected in the second round, 47th overall, in the 2007 NHL Entry Draft.

IGOR ULANOV	DEFENSE				#5
YEAR	GP	G	A	TP	PIM
1995-96	11	2	1	3	24
1996-97	59	1	7	8	108
1997-98	45	2	7	9	85
TOTALS	115	5	15	20	217
PLAYOFFS	GP	G	A	TP	PIM
1995-96	5	0	0	0	15

Acquired from Chicago with Patrick Poulin and Chicago's second-round draft choice (later traded to New Jersey New Jersey selected Pierre Dagenais) in 1996 Entry Draft for Enrico Ciccone and Tampa Bay's second-round draft choice (Jeff Paul) in 1996 Entry Draft, March 20, 1996. Traded to Montreal with Patrick Poulin and Mick Vukota for Stephane Richer, Darcy Tucker and David Wickie, January 15, 1998.

STEPHANE VEILLEUX	LEFT WING				#19
YEAR	GP	G	A	TP	PIM
2009-10	77	3	6	9	48

Signed as a free agent on July 7, 2009. Became a free agent on July 1, 2010.

MICHAEL VERNACE	DEFENSE				#48
YEAR	GP	G	A	TP	PIM
2010-11	10	0	1	1	2

Signed as a free agent on July 29, 2010. Traded to Florida, along with C James Wright, in exchange for D Mike Kostka and D Evan Oberg on December 2, 2011.

RADIM VRBATA	RIGHT WING				#17
YEAR	GP	G	A	TP	PIM
2008-09	18	3	3	6	8

Signed as a free agent on July 1, 2008. Traded to Phoenix in exchange for D David Hale and LW Todd Fedoruk on July 21, 2009.

VLADIMIR VUJEK	LEFT WING				#79
YEAR	GP	G	A	TP	PIM
1997-98	30	2	4	6	16

Acquired from Edmonton on Edmonton's third-round choice (Olimitri Afanasev) in 1998 Entry Draft for Brant Myhrnes and Toronto's third-round choice (Alex Henry) in 1998 Entry Draft (previously acquired by Tampa Bay), July 16, 1997. Became a free agent July 1, 1998.

MICK VUKOTA	LEFT WING				#21
YEAR	GP	G	A	TP	PIM
1997-98	42	1	0	1	116

Claimed from the NY Islanders in 1997 NHL Waiver Draft, Sept. 28, 1997. Traded to Montreal with Patrick Poulin and Igor Ulanov for Stephane Richer, Darcy Tucker and David Wickie, January 15, 1998.

MATT WALKER	DEFENSE				#8
YEAR	GP	G	A	TP	PIM
2009-10	66	2	3	5	90

Signed as a free agent on July 1, 2009. Traded to Philadelphia on July 19, 2010 with a fourth-round pick in 2011 in exchange for LW Simon Gagne.

TIM WALLACE	RIGHT WING				#20
YEAR	GP	G	A	TP	PIM
2011-12	18	3	5	8	10

Claimed by Tampa Bay off waivers from NY Islanders on February 23, 2012. Became a free agent on July 1, 2012.

KYLE WANVIG	RIGHT WING				#56, 46
YEAR	GP	G	A	TP	PIM
2006-07	4	0	0	0	0
2007-08	7	1	0	1	7
TOTALS	11	1	0	1	7

Acquired from Atlanta with RW Stephen Baby in exchange for Andy Delmore and Andre Deveaux on January 31, 2007. Became a free agent on July 1, 2008.

JASON WARD	RIGHT WING				#16
YEAR	GP	G	A	TP	PIM
2006-07	17	4	4	8	10
2007-08	79	8	6	14	42
2008-09	1	0	0	0	0
TOTALS	97	12	10	22	54
PLAYOFFS	GP	G	A	TP	PIM
2006-07	6	0	1	1	6

Acquired from Los Angeles in exchange for a fifth-round choice in 2007 on February 27, 2007. Became a free agent on July 1, 2009.

TODD WARRINER	LEFT WING				#8
YEAR	GP	G	A	TP	PIM
1999-00	55	11	13	24	34
2000-01	64	10	11	21	46
TOTALS	119	21	24	45	80

Acquired from Toronto for Tampa Bay's third-round choice (Mikael Tellqvist) in 2000 Entry Draft, November 29, 1999. Traded to Phoenix for Juha Ylonen, June 18, 2001.

NOAH WELCH	DEFENSE				#7
YEAR	GP	G	A	TP	PIM
2008-09	17	0	0	0	14

Acquired from Florida with a third-round pick in 2009 in exchange for Steve Eminger. Became a free agent on July 1, 2009.

JAY WELLS	DEFENSE				#26
YEAR	GP	G	A	TP	PIM
1996-97	21	0	0	0	13

Signed as a free agent, August 3, 1996. Became a free agent, July 1, 1997.

JASON WIEMER	LEFT WING				#9, 24
YEAR	GP	G	A	TP	PIM
1994-95	36	1	4	5	44
1995-96	66	9	9	18	81
1996-97	63	9	5	14	134
1997-98	67	8	9	17	132
TOTALS	232	27	27	54	391
PLAYOFFS	GP	G	A	TP	PIM
1995-96	6	1	0	1	28

Tampa Bay's first-round choice, eighth overall, in 1994 Entry Draft. Traded to Calgary for Sandy McCarthy and Calgary's third- (Brad Richards) and fifth-round choices (Curtis Rich) in 1998 Entry Draft, March 24, 1998.

DAVID WILKIE	DEFENSE				#6, 49
YEAR	GP	G	A	TP	PIM
1997-98	29	1	5	6	17
1998-99	46	1	7	8	69
TOTALS	75	2	12	14	86

Acquired from Montreal with Darcy Tucker and Stephane Richer for Patrick Poulin, Mick Vukota and Igor Ulanov, January 15, 1998. Became a free agent on July 1, 1999.

SHANE WILLIS	RIGHT WING				#24
YEAR	GP	G	A	TP	PIM
2001-02	21	4	3	7	6
2003-04	12	0	6	6	2
TOTALS	33	4	9	13	8

Acquired from Carolina with Chris Dingman for Kevin Weekes, March 5, 2002. Became a free agent on July 1, 2005.

TY WISHART	DEFENSE				#3
YEAR	GP	G	A	TP	PIM
2008-09	5	0	1	1	0

Acquired from San Jose with Matt Carle, a first-round selection in the 2009 NHL Entry Draft and a fourth-round pick in 2010 in exchange for Dan Boyle and Brad Lukowich on July 4, 2008. Traded to New York Islanders in exchange for G Dwayne Roloson on January 1, 2011.

CRAIG WOLANIN	DEFENSE				#6
YEAR	GP	G	A	TP	PIM
1996-97	15	0	0	0	8

Acquired from Colorado for Tampa Bay's second-round choice (Ramzi Abid) in 1998 Entry Draft, July 29, 1996. Traded to Toronto for Toronto's third-round choice (later traded to Edmonton-Edmonton selected Alex Henry) in 1998 Entry Draft, January 31, 1997.

JAMES WRIGHT	CENTER				#43
YEAR	GP	G	A	TP	PIM
2009-10	48	2	3	5	18
2010-11	1	0	0	0	0
TOTALS	49	2	3	5	18

Selected by Tampa Bay in the fourth round, 117th overall, of the 2008 NHL Entry Draft. Traded to Florida, along with D Mike Vernace, in exchange for D Mike Kostka and D Evan Oberg on December 2, 2011.

JT WYMAN	RIGHT WING				#34
YEAR	GP	G	A	TP	PIM
2011-12	40	2	9	11	8
2012-13	1	0	0	0	0
TOTALS	41	2	9	11	8

Signed by Tampa Bay as a free agent on July 1, 2011.

JUHA YLONEN	CENTER				#16
YEAR	GP	G	A	TP	PIM
2001-02	65	3	10	13	8

Acquired from Phoenix for Todd Warriner, June 18, 2001. Traded to Ottawa for Andre Roy and a sixth-round selection in the 2003 Entry Draft, March 15, 2002.

PAUL YSEBAERT	RIGHT WING				#15
YEAR	GP	G	A	TP	PIM
1994-95	29	8	11	19	12
1995-96	55	16	15	31	16
1996-97	39	5	12	17	4
1997-98	82	13	27	40	32
1998-99	10	0	1	1	2
TOTALS	215	42	66	108	66
PLAYOFFS	GP	G	A	TP	PIM
1995-96	5	0	0	0	0

Acquired from Chicago with Rich Sutter for Jim Cummins, Tom Tilley and Jeff Buchanan, February 22, 1995. Became a free agent, July 1, 1999.

ROB ZAMUNER	LEFT WING				#7
YEAR	GP	G	A	TP	PIM
1992-93	84	15	28	43	74
1993-94	59	6	6	12	42
1994-95	43	9	6	15	24
1995-96	72	15	20	35	62
1996-97	82	17	33	50	56
1997-98	77	14	12	26	41
1998-99	58	8	11	19	24
TOTALS	475	84	116	200	323
PLAYOFFS	GP	G	A	TP	PIM
1995-96	6	2	3	5	10

Signed as a free agent, July 13, 1992. Traded to Ottawa with future considerations for Andreas Johansson, June 30, 1999.

THOMAS ZIEGLER	CENTER				#43
YEAR	GP	G	A	TP	PIM
2000-01	5	0	0	0	0

Tampa Bay's ninth-round choice, 263rd overall, in 2000 Entry Draft. Became a free agent, July 1, 2002.

ANDREI ZVUZIN	DEFENSE				#30
YEAR	GP	G	A	TP	PIM
1999-00	34	2	9	11	33
2000-01	64	4	16	20	76
2001-02	9	0	2	2	6
TOTALS	107	6	27	33	115

Acquired from San Jose with Shawn Burr, Bill Houlder and Steve Guolla for Niklas Sundstrom and the NY Rangers' third-round choice (later traded to Chicago-Chicago selected Igor Radulov) in 2000 Entry Draft (previously acquired by Tampa Bay), August 4, 1999. Traded to New Jersey for Josef Boumedienne, Anton But and Sascha Goc, November 9, 2001.



BE THE THUNDER™

ALL-TIME GOALTENDING REGISTER

J.C. BERGERON													#30
YEAR	GP	MIN	GAA	W	L	OTL	SO	GA	SA	SPCT			
1992-93	21	1163	2.66	8	10	1	0	71	574	.876			
1993-94	3	134	3.13	1	1	1	0	7	69	.889			
1994-95	17	883	3.33	3	9	1	1	49	374	.869			
1995-96	12	595	4.24	2	6	2	0	42	250	.832			
TOTALS	53	2785	3.65	14	26	5	1	169	1267	.867			

Acquired from Montreal for Frederic Chabot, June 19, 1992. Became a free agent, July 1, 1996.

ZAC BIERK													#1
YEAR	GP	MIN	GAA	W	L	OTL	SO	GA	SA	SPCT			
1997-98	13	433	4.16	1	4	1	0	30	210	.857			
1998-99	1	59	2.03	0	1	0	0	2	21	.905			
1999-00	12	509	3.65	4	4	1	0	31	308	.889			
TOTALS	26	1001	3.78	5	9	2	0	63	539	.883			

Tampa Bay's ninth-round choice, 212th overall in 1995 Entry Draft. Claimed by Minnesota in Expansion Draft, June 23, 2000.

BEN BISHOP													#30
YEAR	GP	MIN	GAA	W	L	OTL	SO	GA	SA	SPCT			
2012-13	9	502	2.99	3	4	1	1	25	302	.917			

Acquired from Ottawa in exchange for LW Cory Conacher and a 2013 fourth round draft pick.

SEAN BURKE													#1
YEAR	GP	MIN	GAA	W	L	OTL	SO	GA	SA	SPCT			
2005-06	35	1713	2.80	14	10	4	2	80	764	.895			

Signed by the Lightning as a free agent on August 9, 2005. Claimed off waivers by Los Angeles on January 18, 2007.

SEBASTIEN CARON													#35
YEAR	GP	MIN	GAA	W	L	OTL	SO	GA	SA	SPCT			
2011-12	3	135	3.11	1	1	0	0	7	57	.877			

Signed by Tampa Bay as a free agent on March 13, 2012. Became a free agent on July 1, 2012.

DAN CLOUTIER													#39
YEAR	GP	MIN	GAA	W	L	OTL	SO	GA	SA	SPCT			
1999-00	52	2492	3.49	9	30	3	0	145	1258	.885			
2000-01	24	1005	3.52	3	13	3	1	59	541	.891			
TOTALS	76	3497	3.50	12	43	6	1	204	1799	.887			

Acquired from the NY Rangers with Niklas Sundstrom and the NY Rangers' first- (Nikita Alexeev) and third-round choices (later traded to San Jose-later traded to Chicago-Chicago selected Igor Radulov) in 2000 Entry Draft for Chicago's first-round choice (Pavel Brendl) in 1999 Entry Draft (previously acquired by Tampa Bay), June 26, 1999. Traded to Vancouver for Adrian Aucoin and Vancouver's second-round choice (Alexander Polushin) in 2001 Entry Draft, February 7, 2001.

GERALD COLEMAN													#50
YEAR	GP	MIN	GAA	W	L	OTL	SO	GA	SA	SPCT			
2005-06	2	43	2.79	0	0	0	0	2	17	.882			

Tampa Bay's seventh-round pick, 224th overall, at the 2003 entry draft. Traded to Anaheim with a first-round pick in 2007 in exchange for D Shane O'Brien and a third-round pick in 2007.

MARC DENIS													#30
YEAR	GP	MIN	GAA	W	L	OTL	SO	GA	SA	SPCT			
2006-07	44	2353	3.19	17	18	2	1	125	1068	.883			
2007-08	10	415	4.05	1	5	0	0	28	199	.859			
TOTALS	54	2768	3.32	18	23	2	1	153	1267	.879			

Acquired from Columbus in exchange for Fredrik Modin and Fredrik Norrena on June 30, 2006. Contract bought out on June 25, 2008.

CEDRICK DESJARDINS													#30
YEAR	GP	MIN	GAA	W	L	OTL	SO	GA	SA	SPCT			
2010-11	2	121	1.00	2	0	0	0	2	63	.968			
2012-13	3	160	3.00	0	3	0	0	8	73	.890			
TOTALS	5	181	2.14	2	3	0	0	10	136	.926			

Acquired from Montreal in exchange for Karri Raamo on August 16, 2010. Became a free agent on July 1, 2011. Acquired from Montreal in exchange G Dustin Tokarski on February 14, 2013.

BRIAN EKLUND													#40
YEAR	GP	MIN	GAA	W	L	OTL	SO	GA	SA	SPCT			
2005-06	1	58	3.10	0	1	0	0	3	19	.842			

Tampa Bay's seventh-round pick, 226th overall, at the 2000 entry draft. Traded to Boston on February 8, 2006 in exchange for Zdenek Batny.

DAN ELLIS													#30
YEAR	GP	MIN	GAA	W	L	OTL	SO	GA	SA	SPCT			
2010-11	31	1679	2.93	13	7	6	2	82	741	.889			

Signed as a free agent on July 1, 2010. Traded to Anaheim for G Curtis McElhinney on February 24, 2011.

MARK FITZPATRICK													#30
YEAR	GP	MIN	GAA	W	L	OTL	SO	GA	SA	SPCT			
1997-98	34	1938	3.16	7	24	1	1	102	975	.895			

Acquired from Florida with Jody Hull for Dino Ciccarelli and Jeff Norton, January 15, 1998. Traded to Chicago with Tampa Bay's fourth-round choice (later traded to Montreal-Montreal selected Chris Dyment) in 1999 Entry Draft for Michal Sykora, July 17, 1998.

WADE FLAHERTY													#31
YEAR	GP	MIN	GAA	W	L	OTL	SO	GA	SA	SPCT			
2000-01	2	118	4.07	0	2	0	0	8	55	.855			

Acquired from NY Islanders for a conditional 2001 Entry Draft choice, February 16, 2001. Became a free agent, July 1, 2001.

MATHIEU GARON													#32
YEAR	GP	MIN	GAA	W	L	OTL	SO	GA	SA	SPCT			
2011-12	48	2384	2.85	23	16	4	1	118	1191	.901			
2012-13	18	910	2.90	5	9	2	0	44	427	.897			
TOTALS	66	3294	2.86	28	27	6	1	162	1618	.900			

Signed by Tampa Bay as a free agent on July 1, 2011. Became a free agent on July 5, 2013.

JOHN GRAHAME													#47
YEAR	GP	MIN	GAA	W	L	OTL	SO	GA	SA	SPCT			
2002-03	17	914	2.23	6	5	4	2	34	424	.920			
2003-04	29	1688	2.06	18	9	1	1	58	664	.913			
2005-06	57	3152	2.69	29	22	0	5	161	1450	.889			

PLAYOFFS													#31
YEAR	GP	MIN	GAA	W	L	OTL	SO	GA	SA	SPCT			
2002-03	1	111	1.08	0	1	0	2	48	.958				
2003-04	1	34	3.53	0	0	0	2	17	.882				
2005-06	4	188	4.79	1	3	0	15	98	.847				
TOTALS	6	333	3.42	1	4	0	19	163	.883				

Acquired from Boston for Tampa Bay's fourth round choice in the 2004 NHL Entry Draft on January 13, 2003. Became a free agent on July 1, 2006.

RIKU HELENIUS													#35
YEAR	GP	MIN	GAA	W	L	OTL	SO	GA	SA	SPCT			
2008-09	1	7	0.00	0	0	0	0	0	2	1.000			

Selected in the first round, 15th overall, at the 2006 NHL Entry Draft.

KEVIN HODSON													#31, 35
YEAR	GP	MIN	GAA	W	L	OTL	SO	GA	SA	SPCT			
1998-99	5	238	2.77	2	1	1	0	11	118	.907			
1999-00	24	769	3.67	2	7	4	0	47	327	.856			
2002-03	7	283	2.54	0	3	1	0	12	101	.881			
TOTALS	36	1290	3.25	4	11	6	0	70	546	.872			

Acquired from Detroit with San Jose's second-round choice (Sheldon Keefe) in 1999 Entry Draft (previously acquired by Detroit) for Wendel Clark and Detroit's sixth-round choice (Kent McDonell) in 1999 Entry Draft (previously acquired by Tampa Bay), March 23, 1999. Traded to Montreal for Montreal's 2000 seventh-round draft choice, June 2, 2000. Signed as a free agent on May 29, 2002. Retired, January 16, 2003.

JOHAN HOLMQUIST													#40
YEAR	GP	MIN	GAA	W	L	OTL	SO	GA	SA	SPCT			
2008-07	48	2548	2.85	27	15	3	1	121	1134	.893			
2007-08	45	2469	3.01	20	16	6	2	124	1129	.890			
TOTALS	93	5017	2.93	47	31	9	3	245	2263	.892			

Signed as a free agent on July 1, 2006. Traded to Dallas with Brad Richards in exchange for Mike Smith, Jeff Halpern, Jussi Jokinen and a fourth-round pick in 2009 on February 26, 2008.

PAT JABLONSKI													#35
YEAR	GP	MIN	GAA	W	L	OTL	SO	GA	SA	SPCT			
1992-93	43	2268	3.97	8	24	4	1	150	1194	.874			
1993-94	15	834	3.88	5	6	3	0	54	374	.856			
TOTALS	58	3102	3.95	13	30	7	1	204	1568	.870			

Acquired from St. Louis with Steve Tuttle and Darin Kimble for future considerations, June 19, 1992. Traded to Toronto in exchange for cash, February 21, 1994.

NIKOLAI Khabibulin

YEAR	GP	MIN	GAA	W	L	OTL	SO	GA	SA	SPECT	#35
2000-01	2	123	2.93	1	1	0	0	6	69	.913	
2001-02	70	3896	2.36	24	32	10	7	153	1914	.920	
2002-03	65	3787	2.47	30	22	11	4	156	1760	.911	
2003-04	55	3274	2.33	28	19	7	3	127	1414	.910	
TOTALS	192	11080	2.39	83	74	28	14	442	5157	.914	
PLAYOFFS	GP	MIN	GAA	W	L	OTL	SO	GA	SA	SPECT	
2002-03	10	644	2.42	5	5	0	26	299	.913		
2003-04	23	1401	1.71	16	7	5	40	598	.933		
TOTALS	33	2045	1.94	21	12	5	66	897	.926		

Acquired from Phoenix with Stan Neckar for Mike Johnson, Paul Mara, Ruslan Zainullin and NY Islanders second-round choice (Matthew Spiller) in 2001 NHL Entry Draft (previously acquired), March 5, 2001. Became a free agent on July 1, 2005.

DIETER KOCHAN

YEAR	GP	MIN	GAA	W	L	OTL	SO	GA	SA	SPECT	#35
1999-00	5	238	4.29	1	4	0	0	17	111	.847	
2000-01	10	314	3.44	0	3	0	0	18	138	.870	
2001-02	5	237	4.05	0	3	1	0	16	129	.876	
TOTALS	20	789	3.88	1	10	1	0	51	378	.865	

Signed as a free agent, March 27, 2000. Became a free agent on July 1, 2002.

OLAF KOLZIG

YEAR	GP	MIN	GAA	W	L	OTL	SO	GA	SA	SPECT	#37
2008-09	8	410	3.66	2	4	1	0	25	220	.898	

Signed as a free agent on July 1, 2008. Traded to Toronto with Jamie Heward, Andy Rogers and a fourth-round pick in 2009 in exchange for D Richard Petiot on March 4, 2009.

EVGENY KONSTANTINOV

YEAR	GP	MIN	GAA	W	L	OTL	SO	GA	SA	SPECT	#1
2000-01	1	0	0.00	0	0	0	0	0	0	.000	
2002-03	1	20	3.00	0	0	0	0	1	6	.833	
TOTALS	2	20	3.00	0	0	0	0	1	6	.833	

Tampa Bay's third-round choice, 67th overall, in 1999 Entry Draft. Became a free agent July 1, 2004

DAVID LITTMAN

YEAR	GP	MIN	GAA	W	L	OTL	SO	GA	SA	SPECT	#31
1992-93	1	45	9.33	0	1	0	0	7	21	.667	

Signed as a free agent, August 27, 1992. Became a free agent, July 1, 1993.

ANDERS LINDBACK

YEAR	GP	MIN	GAA	W	L	OTL	SO	GA	SA	SPECT	#39
2012-13	24	1304	2.90	10	10	1	0	63	642	.902	

Acquired from Nashville with Kyle Wilson and a 2012 seventh round draft pick in exchange for G Sebastian Caron, two 2012 second round draft picks, and a 2013 third round draft pick on June 15, 2012.

MIKE MCKENNA

YEAR	GP	MIN	GAA	W	L	OTL	SO	GA	SA	SPECT	#30
2008-09	15	776	3.56	4	8	1	1	46	406	.887	

Signed as a free agent on February 3, 2009. Became a free agent on July 1, 2009.

ANTERO NIITYMAKI

YEAR	GP	MIN	GAA	W	L	OTL	SO	GA	SA	SPECT	#30
2009-10	49	2657	2.87	21	18	5	1	127	1388	.909	

Signed as a free agent on July 10, 2009. Became a free agent on July 1, 2010

RICH PARENT

YEAR	GP	MIN	GAA	W	L	OTL	SO	GA	SA	SPECT	#31
1999-00	14	698	3.70	2	7	1	0	43	353	.878	

Acquired from St. Louis with Chris McAlpine for Stephane Richer, January 13, 1999.

Traded to Ottawa for Ottawa's 2000 seventh-round draft choice (later traded to Buffalo-Buffalo selected Paul Gustaf) on June 4, 2000.

DAREN PUPPA

YEAR	GP	MIN	GAA	W	L	OTL	SO	GA	SA	SPECT	#93
1993-94	63	3653	2.71	22	33	6	4	165	1637	.899	
1994-95	36	2013	2.68	14	19	2	1	90	946	.905	
1995-96	57	3189	2.46	29	16	9	5	131	1605	.918	
1996-97	6	325	2.58	1	1	2	0	14	150	.907	
1997-98	26	1456	2.72	5	14	6	0	66	660	.900	
1998-99	13	691	2.87	5	6	1	2	33	350	.906	
1999-00	5	249	4.58	1	2	0	0	19	129	.853	
TOTALS	206	11576	2.68	77	91	26	12	518	5477	.905	
PLAYOFFS	GP	MIN	GAA	W	L	OTL	SO	GA	SA	SPECT	
1995-96	4	173	4.86	1	3	0	14	86	.837		

Acquired from Florida in Phase II of the Expansion Draft, June 25, 1993. Became a free agent, July 1, 2000.

KARRI RAMO

YEAR	GP	MIN	GAA	W	L	OTL	SO	GA	SA	SPECT	#31
2006-07	2	70	3.43	0	0	0	0	4	23	.826	
2007-08	22	1269	3.03	7	11	3	0	64	632	.899	
2008-09	24	1312	3.66	4	10	7	0	80	756	.884	
TOTALS	48	2651	3.35	11	21	10	0	148	1411	.895	

Selected in the sixth round, 191st overall, in the 2004 NHL Entry Draft. Traded to Montreal in exchange for Cedric Desjardins on August 16, 2010.

BILL RANFORD

YEAR	GP	MIN	GAA	W	L	OTL	SO	GA	SA	SPECT	#30
1998-99	32	1568	3.90	3	18	3	1	102	858	.881	

Acquired from Washington for Tampa Bay's third-round choice (Todd Hornung) in 1998 Entry Draft and Tampa Bay's second-round choice (Michal Sivek) in 1999 Entry Draft, June 18, 1998. Traded to Detroit for a conditional draft choice, March 23, 1999.

JEFF REESE

YEAR	GP	MIN	GAA	W	L	OTL	SO	GA	SA	SPECT	#1
1995-96	19	994	3.26	7	7	1	0	54	464	.884	
PLAYOFFS	GP	MIN	GAA	W	L	OTL	SO	GA	SA	SPECT	
1995-96	5	198	3.64	1	1	0	12	100	.880		

Acquired from Hartford for Tampa Bay's ninth-round choice (Ashhat Rakhmatullin) in 1996 Entry Draft, December 1, 1995. Traded to New Jersey with Chicago's second-round draft choice (Pierre Dagenais) in 1996 Entry Draft (previously acquired by Tampa Bay) and Tampa Bay's eighth-round choice (Jason Bertsch) in 1996 Entry Draft for Corey Schwab, June 22, 1996. Acquired from Toronto with Toronto's ninth-round choice (later traded to Philadelphia-Philadelphia selected Milan Kopecky) in 2000 Entry Draft for Tampa Bay's ninth-round draft choice (Jean-Philippe Cote) in 2000 Entry Draft, August 5, 1999. Retired, August 5, 1999.

DWAYNE ROLOSON

YEAR	GP	MIN	GAA	W	L	OTL	SO	GA	SA	SPECT	#35, 30
2010-11	34	1993	2.56	18	12	4	4	85	967	.912	
2011-12	40	2099	3.66	13	16	3	1	128	1126	.886	
TOTALS	74	4092	3.12	31	28	7	5	213	2093	.898	
PLAYOFFS	GP	MIN	GAA	W	L	OTL	SO	GA	SA	SPECT	
2010-11	17	982	2.51	10	6	0	1	41	541	.924	

Acquired from New York Islanders in exchange for D Ty Wishart on January 1, 2011.

Became a free agent on July 1, 2012.

COREY SCHWAB

YEAR	GP	MIN	GAA	W	L	OTL	SO	GA	SA	SPECT	#32
1996-97	31	1462	3.04	11	12	1	2	74	719	.897	
1997-98	16	821	2.92	2	9	1	1	40	370	.892	
1998-99	40	2146	3.52	8	25	3	0	126	1152	.891	
TOTALS	87	4429	3.25	21	46	5	3	240	2241	.893	

Acquired from New Jersey for Jeff Reese, Chicago's second-round draft choice (Pierre Dagenais) in 1996 Entry Draft (previously acquired by Tampa Bay) and Tampa Bay's eighth-round choice (Jason Bertsch) in 1996 Entry Draft, June 22, 1996. Claimed by Atlanta in Expansion Draft, June 25, 1999.

MIKE SMITH

YEAR	GP	MIN	GAA	W	L	OTL	SO	GA	SA	SPECT	#41
2007-08	13	774	2.79	3	10	0	1	36	338	.893	
2008-09	41	2471	2.62	14	18	9	2	108	1282	.916	
2009-10	42	2273	3.09	13	18	7	2	117	1165	.900	
2010-11	22	1203	2.90	13	6	1	1	58	576	.899	
TOTALS	118	6721	2.85	43	52	17	6	319	3361	.905	
PLAYOFFS	GP	MIN	GAA	W	L	OTL	SO	GA	SA	SPECT	
2010-11	3	120	1	1	1	0	0	2	48	.958	

Acquired from Dallas with Jeff Halpern, Jussi Jokinen and a fourth-round pick in 2009 in exchange for Brad Richards and Johan Holmqvist on February 26, 2008. Became a free agent on July 1, 2011.

RIK TABARACCI

YEAR	GP	MIN	GAA	W	L	OTL	SO	GA	SA	SPECT	#31
1996-97	55	3012	2.75	20	25	6	4	138	1415	.902	

Acquired from Calgary for Aaron Gavey, November 19, 1996. Traded to Calgary for Calgary's fourth-round choice (Eric Beaudoin) in 1998 Entry Draft, June 21, 1997.

DUSTIN TOKARSKI

YEAR	GP	MIN	GAA	W	L	OTL	SO	GA	SA	SPECT	#40
2009-10	2	44	4.09	0	0	0	0	3	16	.813	
2011-12	5	244	3.44	1	3	1	0	14	116	.879	
TOTALS	7	288	3.54	1	3	1	0	17	132	.871	

Tampa Bay's fifth-round choice, 122nd overall, in the 2008 NHL Entry Draft. Traded to Montreal for Cedric Desjardins on February 14, 2013.



BE THE THUNDER™

KEVIN WEEKES											#80
YEAR	GP	MIN	GAA	W	L	OTL	SO	GA	SA	SPCT	
2000-01	61	3378	3.14	20	33	3	4	177	1742	.898	
2001-02	19	830	2.89	3	9	0	2	40	470	.915	
TOTALS	80	4208	3.09	23	42	3	6	217	2212	.902	

Acquired with Kristian Kudroc and NY Islanders second-round choice (later traded to Phoenix-Phoenix selected Matthew Spiller) in 2001 Entry Draft for Tampa Bay's first-round choice in (Raffi Torres) in 2000 Entry Draft, Calgary's fourth-round choice (Vladimir Gorbunov) in 2000 Entry Draft (previously acquired by Tampa Bay) and NY Islanders seventh-round choice (Ryan Caldwell) in 2000 Entry Draft (previously acquired by Tampa Bay), June 23, 2000. Traded to Carolina for Chris Dingman and Shane Willis, March 5, 2002.

DEREK WILKINSON											#35
YEAR	GP	MIN	GAA	W	L	OTL	SO	GA	SA	SPCT	
1995-96	4	200	4.50	0	3	0	0	15	105	.857	
1996-97	5	169	4.26	0	2	1	0	12	72	.833	
1997-98	8	311	3.28	2	4	1	0	17	148	.885	
1998-99	5	253	3.08	1	3	1	0	13	129	.899	
TOTALS	22	933	3.67	3	12	3	0	57	454	.874	

Tampa Bay's seventh-round choice, 145th overall, in 1992 Entry Draft. Became a free agent, July 1, 1999.

WENDELL YOUNG											#1
YEAR	GP	MIN	GAA	W	L	OTL	SO	GA	SA	SPCT	
1992-93	31	1591	3.66	7	19	2	0	97	758	.872	
1993-94	9	480	2.50	2	3	1	1	20	211	.905	
TOTALS	40	2071	3.39	9	22	3	1	117	969	.879	

Claimed from Pittsburgh in Expansion Draft, June 18, 1992. Traded to Pittsburgh for future considerations, February 16, 1995.

YOUNGEST & OLDEST PLAYERS

YOUNGEST

RANK	PLAYER	POS	BIRTHDATE	FIRST GAME	AGE
1.	Chris Gratton	C	July 5, 1975	Oct. 6, 1993	18 yrs., 3 mos., 1 day
2.	Vincent Lecavalier	C	April 21, 1980	Oct. 9, 1998	18 yrs., 5 mos., 18 days
3.	Roman Hamrik	D	April 12, 1974	Oct. 7, 1992	18 yrs., 5 mos., 25 days
4.	Steven Stamkos	C	February 7, 1990	Oct. 4, 2008	18 yrs., 8 mos., 27 days
5.	Jason Wiemer	LW	April 14, 1976	Jan. 20, 1995	18 yrs., 9 mos., 6 days

OLDEST

RANK	PLAYER	POS	BIRTHDATE	LAST GAME	AGE
1.	Gary Roberts	LW	May 23, 1966	March 1, 2009	42 yrs., 9 mos., 28 days
2.	Dwayne Roloson	G	Oct. 12, 1969	April 7, 2012	42 yrs., 5 mos., 26 days
3.	Dave Andreychuk	LW	Sept. 29, 1963	January 7, 2006	42 yrs., 3 mos., 8 days
4.	Mark Recchi	RW	February 1, 1968	March 1, 2009	41 yrs., 1 mon.
5.	Kjell Samuelsson	D	Oct. 18, 1958	April 16, 1999	40 yrs., 5 mos., 28 days
6.	Grant Ledyard	D	Nov. 19, 1961	April 10, 2002	40 yrs., 4 mos., 21 days

TEAM FIRSTS

GAME VICTORY	October 7, 1992 vs Chicago	POWER PLAY GOAL AGAINST	October 7, 1992 vs Chicago	PENALTY	Mike Hartman (Interference) at 2:28 of 1st period, October 7, 1992 vs Chicago
HOME VICTORY	October 7, 1992 vs Chicago 7-3	SHORTHANDED GOAL	October 11, 1992 at Chicago 7-9	POWER PLAY ATTEMPT	Michael Andersson at 8:18 of 2nd period, October 15, 1992 vs Toronto
ROAD VICTORY	October 13, 1992 vs St. Louis 2-1	SHORTHANDED GOAL AGAINST	October 15, 1992 vs Toronto	PENALTY SHOT	Gary Suter at 2:18 of 2nd period, November 14, 1992 vs Calgary
TIE	October 11, 1992 at Chicago 4-4	GAME-WINNING GOAL	Ken Hodge at 14:49 of 1st period, October 7, 1992 vs Chicago	PENALTY SHOT AGAINST	Aken Rodge at 14:49 of 1st period, October 7, 1992 vs Chicago
HOME TIE	January 24, 1993 vs Minnesota 2-2	GAME-WINNING GOAL AGAINST	Neil Broten at 13 of 2nd period, October 10, 1992 vs Minnesota	SUCCESSFUL PENALTY SHOT	Brian Bradley, October 22, 1992 vs Toronto (unsuccessful)
ROAD TIE	October 10, 1992 vs Minnesota 2-1	GAME-TYING GOAL	Colie Johnson at 12:10 of 3rd period, November 8, 1992 at Washington	SUCCESSFUL PENALTY SHOT AGAINST	Pierre Turgeon, November 7, 1992 at NY Islanders
DEFEAT	October 22, 1992 vs Toronto 5-2	GAME-TYING GOAL AGAINST	Brian Bradley at 15:47 of 3rd period, October 10, 1992 vs Minnesota	STARTING LINEUP	Mikael Andersson, December 15, 1992 at Los Angeles
HOME DEFEAT	October 10, 1992 vs Minnesota 2-1	EMPTY-NET GOAL	Brian Bradley at 19:12 of 3rd period, October 13, 1992 at St. Louis		Pierre Turgeon, November 7, 1992 at NY Islanders
ROAD DEFEAT	November 13, 1992 vs Ottawa 1-0	EMPTY-NET GOAL AGAINST	Gary Roberts at 19:36 of 3rd period, November 14, 1992 vs Calgary		Mikael Andersson, Adam Creighton, Chris Kontos, Rob Ramage, Peter Taglianetti, Wendell Young
SHUTOUT	December 18, 1992 vs New Jersey 2-0	HAT TRICK	Chris Kontos, October 7, 1992 vs Chicago		
SHUTOUT AGAINST	Stan Drulia at 1:44 of 1st period, October 7, 1992 vs Chicago	HAT TRICK AGAINST	Gary Roberts at 19:36 of 3rd period, November 14, 1992 vs Calgary		
SHOT ON GOAL	Chris Chelios at: 20 of 1st period, October 7, 1992 vs Chicago	OVERTIME GOAL	Eugeny Davydov, November 17, 1992 vs Winnipeg (3-0-3)		
SHOT ON GOAL AGAINST	Chris Chelios at: 20 of 1st period, October 7, 1992 vs Chicago	OVERTIME GOAL AGAINST	Doug Crossman at 1:16 of OT, November 7, 1992 at NY Islanders		
GOAL	October 7, 1992 vs Chicago		Rob Sweeney at 2:30 of OT, October 16, 1992 at Buffalo		
GOAL AGAINST	Cam Russell at 13:16 of 1st period, October 7, 1992 vs Chicago				
ASSIST	Rob Zamuner and Adam Creighton at 4:43 of 1st period, October 7, 1992 vs Chicago				
ASSIST AGAINST	Ed Belfour at 13:19 of 1st period, October 7, 1992 vs Chicago				
POWER PLAY GOAL	Chris Kontos at 4:43 of 1st period, October 7, 1992 vs Chicago				

TAMPA BAY TIMES FORUM FIRSTS

GAME VICTORY	October 20, 1996 vs NY Rangers	SHORTHANDED GOAL	Rob Zamuner at 18:57 of 2nd period, November 19, 1996 vs Los Angeles Kings	HAT TRICK AGAINST	John LeClair, October 16, 1998 vs Philadelphia
TIE	October 29, 1996 vs Chicago 2-2	SHORTHANDED GOAL AGAINST	Steve Duchesne at 12:50 of 2nd period, October 24, 1996 vs Ottawa	OVERTIME GOAL	Bill Houlder at 2:02 of OT, January 21, 1997 vs Colorado
DEFEAT	October 24, 1996 vs Ottawa 5-2	GAME-WINNING GOAL	Alex Selivanov at: 55 of 2nd period, October 20, 1996 vs NY Rangers	OVERTIME GOAL AGAINST	Kelly Miller at 3:32 of OT, January 21, 1998 vs Washington
SHUTOUT	November 19, 1996 vs Los Angeles 3-0	GAME-WINNING GOAL AGAINST	Steve Duchesne at 12:50 of 2nd period, October 24, 1996 vs Ottawa	PENALTY KILL	Roman Hamrik (holding the stick) at 7:58 of 1st period, October 20, 1996 vs NY Rangers
SHUTOUT AGAINST	November 27, 1996 vs Buffalo 3-0	GAME-TYING GOAL	John Cullen at 19:16 of 3rd period, November 8, 1996 vs Pittsburgh	POWER PLAY ATTEMPT	1:35 of 1st period, October 20, 1996 vs Rangers (goal tender interference on Pat Flatley)
GOAL	Brian Bradley at 11:46 of 1st period, October 20, 1996 vs NY Rangers	GAME-TYING GOAL AGAINST	Steve Duchesne at 12:50 of 2nd period, October 29, 1996 vs Chicago	PENALTY SHOT	Rob Zamuner, January 11, 1997 vs Islanders (successful)
GOAL AGAINST	Wayne Gretzky at 13:45 of 1st period, October 20, 1996 vs NY Rangers	EMPTY-NET GOAL	Eric Weinzierl at 6:50 of 3rd period, October 29, 1996 vs Chicago	PENALTY SHOT AGAINST	Steve Heinze, December 17, 1997 vs Boston (unsuccessful)
ASSIST	Rob Zamuner at 11:46 of 1st period, October 20, 1996 vs NY Rangers	EMPTY-NET GOAL AGAINST	Roman Hamrik at 19:30 of 3rd period, December 31, 1996 vs NY Rangers	SUCCESSFUL PENALTY SHOT	Rob Zamuner, January 11, 1997 vs NY Islanders
ASSIST AGAINST	Niklas Sundstrom at 13:45 of 1st period, October 20, 1996 vs NY Rangers	EMPTY-NET GOAL AGAINST	Alexei Yashin at 19:42 of 3rd period, October 24, 1996 vs Ottawa	SUCCESSFUL PENALTY SHOT AGAINST	Robert Reichel, January 14, 1998 vs NY Islanders
POWER PLAY GOAL	Roman Hamrik at 18:20 of 2nd period, October 20, 1996 vs NY Rangers	HAT TRICK	Dino Ciccarelli, November 8, 1996 vs Pittsburgh	STARTING LINEUP	Mikael Andersson, Brian Bradley, Roman Hamrik, Rudy Poeschke, Cory Schwab, Rob Zamuner
POWER PLAY GOAL AGAINST	Daniel Gossneau at 4:32 of 3rd period, October 20, 1996 vs NY Rangers				

TEAM HISTORY

MAY 1, 1990 Phil Esposito announces his intention to vie for an NHL franchise in Tampa Bay.

SEPT. 12, 1990 Esposito announces that the franchise, if awarded, will be called the Tampa Bay Lightning.

SEPT. 19, 1990 In an exhibition game sponsored by Esposito and the Tampa Bay Hockey Group, a crowd of 25,581 at that time, the largest to ever see an NHL game - watches the Pittsburgh Penguins skate to a 5-3 victory against Wayne Gretzky and the Los Angeles Kings at the Florida Suncoast Dome (now Tropicana Field).

NOV. 1, 1990 NHL representatives make their first official visit to Tampa Bay and give the area positive reviews.

DEC. 6, 1990 NHL President John A. Ziegler announces that Tampa Bay and Ottawa have been awarded conditional franchises, to begin play in 1992-93.

MAR. 25, 1991 The Lightning unveil the team's colors (black, blue, silver & white) and logos.

APR. 4, 1991 Tony Esposito is hired as director of hockey operations.

JUN. 4, 1991 At a news conference, the Lightning's home and road uniforms are unveiled.

SEPT. 19, 1991 The Lightning receive approval for a restructured partnership with Lightning, Partners, Inc. (owned by Kokusai Green Co., Ltd.) assuming the role of general partner.

DEC. 16, 1991 The NHL grants permanent membership status to the Lightning and Ottawa Senators.

JAN. 9, 1991 The NHL announces the Lightning will play their inaugural season as members of the Norris Division of the Clarence Campbell Conference.

APR. 22, 1992 The Lightning sign an agreement with the Florida State Fair grounds to have Expo Hall serve as the team's inaugural season home.

APR. 23, 1992 Terry Crisp is named the first head coach in franchise history.

JUN. 18, 1992 Goaltender Wendell Young is selected from the Pittsburgh Penguins with the first pick in the NHL Expansion Draft. The Lightning and Senators each select 21 players in the draft. Phil Esposito also completes the first trade in franchise history, sending goaltender Frederic Chabot (selected in the expansion draft from Montreal) back to the Canadiens for goaltender J.C. Bergeron.

JUN. 20, 1992 The Lightning select Czech defenseman Roman Hamrlik first overall in the 1992 NHL Entry Draft at Montreal.

JUN. 29, 1992 Forward Mikael Andersson of the Hartford Whalers becomes the Lightning's first free agent signing.

SEPT. 12, 1992 The Lightning's first training camp opens at the Lakeland Civic Center in Lakeland, Florida.

SEPT. 18, 1992 The Lightning tie the Minnesota North Stars, 4-4, in their first preseason game at Expo Hall. Brian Bradley scores the first goal 23 seconds in.

SEPT. 23, 1992 Goaltender Manon Rheume makes history by becoming the first woman to play in one of the four major professional sports leagues when she starts against St. Louis in a preseason game.

OCT. 7, 1992 The Lightning open their first season with a 7-3 victory against the Chicago Blackhawks before sellout crowd of 10,425 at Expo Hall. Chris Kontos scores four goals in the victory.

OCT. 13, 1992 The Lightning earn their first road victory, 2-1, at St. Louis.

NOV. 7, 1992 The Lightning's first overtime victory occurs at the New York Islanders as defenseman Doug Crossman records three goals (including the overtime winner) and three assists in the 6-5 win.

FEB. 6, 1993 Brian Bradley skates in the 44th NHL All-Star Game in Montreal, becoming the first All-Star in club history.

MAR. 16, 1993 Brian Bradley sets the NHL Expansion record for goals in one season for a non-WHA club when nets his 39th against Hartford at Expo Hall.

JUL. 20, 1993 The Lightning and the city of St. Petersburg announce a two-year agreement for the team to play at the Florida Suncoast Dome (later renamed the ThunderDome).

OCT. 9, 1993 The Lightning set an NHL single-game attendance mark when 27,227 fans attend the first regular-season game at the ThunderDome vs. Florida.

OCT. 20, 1993 Wayne Gretzky skates against his younger brother, Brent, for the first time as the Lightning play host to the Los Angeles Kings at the ThunderDome.

AUG. 10, 1995 Final bond financing is completed to secure funding for the Tampa Bay Arena, which will house the Lightning beginning in 1996-97.

OCT. 4, 1995 Paul Ysebaert is named the first captain in club history.

MAR. 5, 1996 The Lightning earn their 100th franchise victory, 2-0, against the Chicago Blackhawks.

APR. 13, 1996 The Lightning clinch their first Stanley Cup Playoff berth as New Jersey is eliminated from contention with a 4-2 loss against Ottawa.

APR. 16, 1996 The Lightning appear in their first Stanley Cup Playoff game, losing 7-3 at Philadelphia in Game One of the Eastern Conference Quarter-Finals.

APR. 18, 1996 Brian Bellows scores in overtime as the Lightning claim their first Stanley Cup Playoff victory, 2-1, at Philadelphia.

APR. 21, 1996 Alex Selivanov scores in overtime against the Flyers to give the Lightning their first home Stanley Cup Playoff victory before a playoff-record crowd of 25,945.

APR. 23, 1996 The Lightning set an all-time NHL attendance record as 28,183 fans pack the ThunderDome for Game Four of the Eastern Conference Quarter-Finals vs. Philadelphia.

OCT. 20, 1996 The Lightning open their new home in downtown Tampa - the St. Pete Times Forum - with a 5-3 victory against the New York Rangers. Brian Bradley scores the first goal at 11:46 of the first period.

OCT. 21, 1996 The Lightning are selected as host for the 1999 NHL All-Star Game, to be held at the St. Pete Times Forum.

JAN. 18, 1997 Right wing Dino Ciccarelli starts in the 1997 NHL All-Star Game at San Jose and records the first Lightning All-Star point, an assist.

MAR. 4, 1997 Dino Ciccarelli nets the 1,000th goal in Lightning history in the first period of a 6-3 victory at the New York Islanders.

NOV. 12, 1997 Jacques Demers is named the second head coach in Lightning history.

NOV. 19, 1997 Mikael Renberg is named the second captain in Lightning history.

MAY 18, 1998 The Lightning enter into a purchase agreement with Art Williams.

JUL. 14, 1998 Art Williams becomes the second owner in franchise history.

OCT. 9, 1998 Rob Zamuner is named the third captain in team history.

OCT. 13, 1998 Jacques Demers is named the second general manager in Lightning history.

JAN. 24, 1999 The Lightning play host to the 49th NHL All-Star Game at the Ice Palace.

MAR. 3, 1999 The Lightning enter into a purchase agreement with Palace Sports & Entertainment, Inc. of Auburn Hills, Michigan.

JUN. 25, 1999 John Cullen becomes the Lightning's first major award winner when he is presented with the Bill Masterton Memorial Trophy for his dedication and perseverance to hockey following a life-threatening bout with non-Hodgkin's lymphoma.

JUN. 28, 1999 Palace Sports & Entertainment becomes the third owner in franchise history. Rick Dudley is named vice president of hockey operations and general manager.

JUL. 14, 1999 Steve Ludzik becomes the third head coach in Lightning history.

SEPT. 28, 1999 Bill Houlder is named the fourth captain in team history.

NOV. 12, 1999 Chris Gratton is named the fifth captain in team history.

MAR. 10, 2000 Vincent Lecavalier, 19, is named the sixth captain in team history, the youngest full-time captain in NHL history.

JAN. 6, 2001 John Tortorella becomes the fourth head coach in Lightning history.

FEB. 4, 2001 Fredrik Modin, who one day earlier won the NHL's Hardest Shot Competition, skates in the 2001 NHL All-Star Game at Denver and records four assists, one shy of the NHL All-Star Game record.

MAY 29, 2001 Entered a minor league affiliation agreement with the Springfield Falcons of the American Hockey League (AHL).

JUN. 12, 2001 Entered a minor league affiliation agreement with the Pensacola Ice Pilots of the East Coast Hockey League (ECHL).

FEB. 2, 2002 Nikolai Khabibulin became the first Lightning goaltender to compete in the NHL All-Star Game. Khabibulin was the game's winning netminder after he stopped all 20 shots he faced for a scoreless third period in the World Team's 8-5 come-from-behind victory.

FEB. 10, 2002 Jay Feaster is named General Manager.

MAR. 1, 2002 The Lightning set a new Ice Palace attendance record of 20,914 in a 3-4 overtime loss to the Detroit Red Wings.

SEPT. 11, 2002 Dave Andreychuk is named seventh captain in team history.

FEB. 2, 2003 Nikolai Khabibulin, Vincent Lecavalier & Martin St. Louis became the first multiple Lightning representatives in an NHL All-Star Game when they suited up for the Eastern Conference at the Office Depot Center in Sunrise.

MAR. 24, 2003 The Lightning clinch their second Stanley Cup Playoff berth in franchise history with a 4-1 win at San Jose.

APR. 3, 2003 The Lightning clinch their first Southeast Division title when Washington loses to Ottawa, 5-1.

APR. 20, 2003 The Lightning win their first Stanley Cup Playoff series with a 2-1 victory at Washington on Martin St. Louis' goal in the third overtime. Tampa Bay wins the series, four games to two.

JUN. 24, 2003 Entered a minor league affiliation agreement with the Hershey Bears of the American Hockey League (AHL).

AUG. 1, 2003 Entered a minor league affiliation agreement with the Hamilton Bulldogs of the American Hockey League (AHL).

APR. 1, 2004 Lightning clinch their first-ever Eastern Conference number-one seed with a 4-3 win over the Florida Panthers.

APR. 29, 2004 Tampa Bay advanced to the Eastern Conference Finals for the first time with a 3-1 victory over the Montreal Canadiens. It was also the first time in franchise history the Lightning swept an opponent in the playoffs.

MAY 8, 2004 The Lightning played its first Eastern Conference Championship game in franchise history, defeating the Philadelphia Flyers 3-1.

MAY 22, 2004 Tampa Bay advanced to the Stanley Cup Finals for the first time in team history after downing Philadelphia 2-1 in Game 7 of the Eastern Conference Finals.

JUN. 3, 2004 Tampa Bay sets a new attendance record at the St. Pete Times Forum when 22,426 fans filled the building to watch a 3-2 Calgary win in Game 5 of the Stanley Cup Finals.

JUN. 7, 2004 The Lightning won their first Stanley Cup in franchise history with a 2-1 victory in Game 7 vs. Calgary.

JUN. 10, 2004 Brad Richards was awarded the Conn Smythe Trophy as playoff MVP.

MAY 10, 2004 Martin St. Louis becomes the first player in franchise history to win the Hart Trophy as NHL MVP and the Art Ross Trophy as the NHL's leading point scorer. John Tortorella (Jack Adams) and Brad Richards (Lady Byng) also won NHL Awards for the first time.

JUN. 26, 2005 Signed Executive VP and General Manager Jay Feaster and Head Coach John Tortorella to long-term contract extensions.



BE THE THUNDER™

JUL. 29, 2005 Named Claude Loiselle to the position of Assistant General Manager.

APR. 17, 2006 Tampa Bay clinched their third consecutive playoff berth with a Washington win against Atlanta.

MAY 22, 2006 Named Steve Stirling the Head Coach of their top affiliate, the Springfield Falcons (AHL).

JUL. 31, 2006 Named Ryan Bolec the Vice President of Hockey Operations for their ECHL affiliate Johnstown Chiefs.

SEPT. 5, 2006 Named William "Mic" Middelhoef to the position of Assistant Equipment Manager.

SEPT. 6, 2006 Tim Taylor is named the eighth captain in franchise history.

SEPT. 28, 2006 Dave Andreychuk joins Lightning front office as Community Representative.

OCT. 5, 2006 St. Pete Times Forum Celebrates 10th anniversary at Lightning home opener.

JAN. 20, 2007 Executive Vice President and General Manager Jay Feaster becomes the all-time winningest general manager in franchise history with his 158th victory, surpassing Phil Esposito.

MAR. 29, 2007 Entered into a minor league affiliation agreement with the AHL's Norfolk Admirals.

APR. 5, 2007 Clinched their fourth consecutive playoff berth with Toronto and Montreal losses.

MAY 31, 2007 Mike Sullivan named Assistant Coach.

JUN. 7, 2007 Entered into a minor league affiliation agreement with the ECHL's Mississippi Sea Wolves.

AUG. 7, 2007 Absolute Hockey Enterprises enters into a purchase agreement with Palace Sports & Entertainment to buy the Tampa Bay Lightning, the lease-holding rights to the St. Pete Times Forum and 5.5 acres of land surrounding the building.

JAN. 24, 2008 Head Coach John Tortorella becomes the all-time leader in games coached among American-born coaches with his 507th, a 4-8 loss to Ottawa.

FEB. 12, 2008 Jay Feaster earns his 200th career win as general manager of the Lightning, a 3-2 victory against Montreal.

FEB. 13, 2008 OK Hockey LLC enters into a purchase agreement with Palace Sports & Entertainment to buy the Tampa Bay Lightning, the lease-holding rights to the St. Pete Times Forum and 5.5 acres of land surrounding the building.

MAR. 11, 2008 Head Coach John Tortorella surpasses "Badger" Bob Johnson as the all-time wins leader among American-born coaches with his 235th, an 8-4 win against the New York Islanders.

MAR. 28, 2008 John Tortorella named head coach for Team USA at the 2008 World Championships in Canada.

MAR. 31, 2008 Played in the 600th home game in franchise history, a 2-0 loss to Atlanta.

APR. 4, 2008 Assistant Coach Mike Sullivan named as assistant for Team USA at the 2008 World Championships in Canada.

APR. 7, 2008 Lightning win draft lottery and retain the first overall pick at the 2008 NHL Entry Draft, the third time in franchise history they held the first overall selection.

APR. 28, 2008 Lightning's Jeff Halpern named captain of Team USA at 2008 World Championships in Canada.

JUN. 3, 2008 Lightning announce John Tortorella will not return as head coach for the 2008-09 season.

JUN. 18, 2008 Sale of the Lightning, the lease-holding rights and 5.5 acres of land to OK Hockey approved by the NHL's Board of Governors.

JUN. 24, 2008 Lightning name Barry Melrose the sixth coach in franchise history.

JUN. 25, 2008 Brian Lawton named Vice President of Hockey Operations.

JUL. 3, 2008 Purchase of the Lightning by OK Hockey from Palace Sports and Entertainment closes.

JUL. 9, 2008 Named Tom Kurvers to the position of co-assistant general manager, Jim Hammett to the position of director of player personnel and Greg Malone to the position of head professional scout. Lightning name Rick Tocchet, Wes Walz and Cap Raeder as assistant coaches.

JUL. 11, 2008 Executive vice president and general manager Jay Feaster resigns.

JUL. 17, 2008 Mike Vernon named to the position of special assistant to the vice president of hockey operations.

JUL. 22, 2008 Named Mike Butters General Manager of the Norfolk Admirals.

JUL. 24, 2008 Entered into affiliation agreement with the ECHL's Aug. a Lynx.

AUG. 22, 2008 Ron Campbell assumes role of Senior Advisor to the Ownership group.

SEPT. 18, 2008 Named Vincent Lecavalier team captain.

OCT. 22, 2008 Named Brian Lawton Executive Vice President and General Manager.

NOV. 5, 2008 COO Sean Henry resigns.

NOV. 14, 2008 Head Coach Barry Melrose relieved of his duties; Rick Tocchet named Interim Head Coach.

NOV. 23, 2008 Lightning debut new blue third jersey vs. New Jersey.

NOV. 25, 2008 Mike Sullivan returns to team as Associate Coach.

JAN. 27, 2009 Sean Henry named business consultant for Lightning and St. Pete Times Forum.

MAY 11, 2009 Rick Tocchet named seventh coach in franchise history.

JUL. 29, 2009 Hired Rick Wilson as associate coach.

AUG. 17, 2009 Entered into affiliation agreement with CHL's Colorado Eagles.

OCT. 2, 2009 Hired Adam Dates as Assistant Coach, named Imran Khan Assistant General Manager/Strategic Planning and Liz Sylvia Manager of Hockey Administration.

FEB. 5, 2010 Tampa Bay Sports & Entertainment LLC, owned by Jeff Vinik, executes an agreement to purchase the Tampa Bay Lightning, the company which operates the St. Pete Times Forum and two parcels of adjacent land.

FEB. 24, 2010 Named Jim Johnson Assistant Coach and relieved Wes Walz from the position of Assistant Coach.

MAR. 3, 2010 Tampa Bay Sports and Entertainment LLC closes on purchase agreement for the Tampa Bay Lightning, the lease to the St. Pete Times Forum and adjacent real estate, becoming the fifth owner in franchise history.

APR. 3, 2010 Assign Assistant Coach Jim Johnson to Norfolk of the American Hockey League as Head Coach.

APR. 12, 2010 Executive Vice President and General Manager Brian Lawton and Head Coach Rick Tocchet relieved of their duties.

MAY 25, 2010 Steve Yzerman named to the position of Vice President, General Manager and Alternate Governor.

JUN. 8, 2010 Added Pat Verbeek to professional scouting staff.

JUN. 10, 2010 Named Guy Boucher the seventh head coach in franchise history.

JUL. 16, 2010 Hired Julien BriseBois as Assistant General Manager.

JUL. 20, 2010 Named Daniel Lacroix and Martin Raymond as Assistant Coaches.

JUL. 23, 2010 Wayne Fleming hired as assistant coach; Jim Johnson and Cap Raeder relieved of their duties.

JUL. 26, 2010 Named Tod Leiweke as Chief Executive Officer of Tampa Bay Sports and Entertainment.

JUL. 29, 2010 Entered into an affiliate agreement with the ECHL's Florida Everblades.

AUG. 16, 2010 Hired Al Murray as Director of Amateur Scouting.

AUG. 31, 2010 Named Steve Griggs Chief Operating Officer.

SEPT. 3, 2010 Hired Steve Thomas as Player Development Consultant.

SEPT. 7, 2010 Hired Frantz Jean as Goaltending Consultant.

FEB. 4, 2011 Announced the team's business transformation that included new jersey systems, a new primary logo and Jeff Vinik's five-year charitable commitment to the community; Dave Andreychuk named Vice President of Fans; Phil Esposito named Vice President of Corporate Relations.

FEB. 16, 2011 The Lightning's Dave Andreychuk inducted into the Florida Sports Hall of Fame.

MAR. 31, 2011 Tampa Bay clinches its first playoff berth since 2007, a three-year absence.

APR. 20, 2011 Steve Yzerman named General Manager of the Year Finalist in first season.

JUL. 5, 2011 The Lightning Foundation launches the revolutionary "Community Heroes" program that will donate more than \$2 million to local charities throughout each hockey season.

DEC. 31, 2011 Lightning founder Phil Esposito honored with statue on the West Plaza outside the Tampa Bay Times Forum; the St. Pete Times Forum is renamed the Tampa Bay Times Forum after the St. Petersburg Times changes its name to the Tampa Bay Times.

FEB. 16, 2012 The Lightning and the University of South Florida announce partnership to prepare students for careers in sport and entertainment management, offering a two-year MBA as well as paid internships for graduate students.

MAR. 18, 2012 Tampa Bay's top affiliate, the AHL's Norfolk Admirals, sets a league record with their 18th consecutive victory. They would go on to win 28 consecutive games, which will also carry over to the 2012-13 season.

APR. 7, 2012 Lightning forward Steven Stamkos becomes the first player in franchise history to score 60 goals in a 4-3 overtime win over the Winnipeg Jets at the MTS Centre.

MAY 3, 2012 Tampa Bay Sports and Entertainment announces that the Tampa Bay Times Forum will receive the largest center-hung arena HD video display board in the United States and Canada, a privately funded cost of \$5 million.

JUL. 18, 2012 Tampa Bay hires Rob Zetterler as assistant coach of their top affiliate, the Syracuse Crunch.

FEB. 14, 2013 The Lightning announce "Bolts Social Central", a revolutionary new social media hub at the Tampa Bay Times Forum.

MAR. 24, 2013 Lightning relieve Guy Boucher of coaching duties.

MAR. 25, 2013 Tampa Bay names Jon Cooper the eighth head coach in franchise history.

APR. 10, 2013 Tampa City Attorney Jim Shinnberg joins Tampa Bay Sports & Entertainment as executive vice president and general counsel.

MAR. 25, 2013 Syracuse Crunch name Rob Zetterler as head coach of the Syracuse Crunch

JUN. 3, 2013 top affiliate, the Syracuse Crunch, advance to the Calder Cup Final in just the first season of the affiliation.

JUN. 3, 2013 Lightning name Rick Bonwess as associate coach.

JUL. 27, 2013 Tampa Bay uses compliance buy out on Vincent Lecavalier.

JUL. 1, 2013 Lightning name Steve Thomas an assistant coach

AUG. 4, 2013 Lightning hire Trent Cull as assistant coach of the Syracuse Crunch.

AUG. 9, 2013 Lightning name George Gwozdecky an assistant coach

AUG. 22, 2013 Lightning enter into affiliation agreement with the Brampton Beast of the Central Hockey League.

ALL-TIME INDIVIDUAL RECORDS

GOALS

MOST GOALS - CAREER

383 - Vincent Lecavalier
340 - Martin St. Louis
208 - Steven Stamkos

BY DEFENSEMAN

72 - Pavel Kubina
66 - Dan Boyle
52 - Roman Hamrlik

MOST GOALS - SEASON

60 - Steven Stamkos 2011-12
52 - Vincent Lecavalier 2006-07
51 - Steven Stamkos 2009-10

BY LEFT WING

32 - Fredrik Modin 2000-01
31 - Fredrik Modin 2005-06
29 - Fredrik Modin 2003-04

BY RIGHT WING

43 - Martin St. Louis 2006-07
38 - Martin St. Louis 2003-04
35 - Dino Ciccarelli 1996-97

BY CENTER

60 - Steven Stamkos 2011-12
52 - Vincent Lecavalier 2006-07
51 - Steven Stamkos 2009-10

BY DEFENSEMAN

20 - Dan Boyle 2006-07
17 - Pavel Kubina 2003-04
16 - Roman Hamrlik 1995-96

BY ROOKIE

23 - Steven Stamkos 2008-09
21 - Brad Richards 2000-01
15 - Rob Zamuner 1992-93
15 - Daymond Langkow 1996-97
15 - Ryan Craig 2005-06

MOST GOALS - GAME

4 - Chris Kontos, 10/7/92 vs. CHI
3 - Accomplished many times, most recently Martin St. Louis 4/24/13 vs. TOR

BY DEFENSEMAN

3 - Doug Crossman 11/7/92 @ NYI
3 - Dan Boyle 12/23/06 vs. NYR
2 - Accomplished many times, most recently by Victor Hedman 2/12/13 vs. MTL

BY ROOKIE

3 - Steven Stamkos 2/17/09 vs. CHI
2 - 9 times, most recently by Richard Panik 4/13/13 at WSH

MOST GOALS - PERIOD

3-5 times, most recently: Steven Stamkos 11/4/11 vs. CHI (2nd)

MOST POWER PLAY GOALS - CAREER

112 - Vincent Lecavalier
87 - Martin St. Louis
72 - Steven Stamkos

BY DEFENSEMAN

33 - Pavel Kubina
31 - Dan Boyle
27 - Roman Hamrlik

MOST POWER PLAY GOALS - SEASON

24 - Steven Stamkos 2009-10
17 - Steven Stamkos 2010-11
16 - Brian Bradley 1992-93

MOST SHORTHANDED GOALS - CAREER

28 - Martin St. Louis
14 - Rob Zamuner
13 - Vincent Lecavalier

MOST SHORTHANDED GOALS - SEASON

8 - Martin St. Louis 2003-04
5 - Vincent Lecavalier 2006-07
5 - Martin St. Louis 2008-07

MOST GAME-WINNING GOALS - CAREER

60 - Vincent Lecavalier
60 - Martin St. Louis
30 - Steven Stamkos

MOST GAME-WINNING GOALS - SEASON

12 - Steven Stamkos 2011-12
8 - Steven Stamkos 2010-11

MOST HAT TRICKS - CAREER

7 - Martin St. Louis
6 - Vincent Lecavalier
5 - Steven Stamkos
3 - Wendel Clark
3 - Fredrik Modin

MOST HAT TRICKS - SEASON

3 - Wendel Clark 1998-99
2-6 times, most recently by Steven Stamkos and Martin St. Louis 2011-12

MOST CONSECUTIVE (TEAM) GAMES

SCORING GOALS
8 - Brian Bradley 11/11-11/24/92
7 - Steven Stamkos 2/13-3/11/10
6 - Vincent Lecavalier 10/21-11/2/06
6 - Steven Stamkos (2x: 10/17-11/2/09 & 2/16-2/26/13)

ASSISTS

MOST ASSISTS - CAREER

572 - Martin St. Louis
491 - Vincent Lecavalier
339 - Brad Richards

BY DEFENSEMAN

186 - Dan Boyle
171 - Pavel Kubina
133 - Roman Hamrlik

MOST ASSISTS - SEASON

68 - Martin St. Louis 2010-11
68 - Brad Richards 2005-06
65 - Martin St. Louis 2009-10

BY LEFT WING

55 - Cory Stillman 2003-04
33 - Rob Zamuner 1996-97
28 - Rob Zamuner 1992-93
28 - Fredrik Modin 2003-04
28 - Ryan Malone 2011-12

BY CENTER

68 - Brad Richards 2005-06
57 - Brad Richards 2002-03
57 - Vaclav Prospal 2002-03

BY RIGHT WING

68 - Martin St. Louis 2010-11
65 - Martin St. Louis 2009-10
59 - Martin St. Louis 2006-07

BY DEFENSEMAN

49 - Roman Hamrlik 1995-96
43 - Dan Boyle 2006-07
40 - Dan Boyle 2002-03

BY ROOKIE

41 - Brad Richards 2000-01
29 - Chris Gratton 1993-94
28 - Rob Zamuner 1992-93

MOST ASSISTS - GAME

5 - Mark Recchi 3/1/09 at CGY
5 - Martin St. Louis 11/18/10 @ PHI
4-8 times, most recently by Martin St. Louis 1/27/13 vs. PHI

BY DEFENSEMAN

4 - Adrian Aucoin 3/3/01 @ NYI
4 - Pavel Kubina 11/22/00 vs. ATL
4 - Joe Reekie 10/7/92 vs. CHI

BY ROOKIE

3 - Brad Richards 1/30/01 @ FLA
3 - Brad Richards 10/15/00 vs. ATL
3 - Rob Zamuner 10/7/92 vs. CHI
3 - Victor Hedman 2/11/10 vs. BOS

MOST ASSISTS - PERIOD

3-16 times, last - Martin St. Louis 1/27/13 vs. PHI (1st)

MOST CONSECUTIVE (TEAM) GAMES

WITH AN ASSIST
10-3 times, most recently: Martin St. Louis 10/6-10/31/09
8-4 times, most recently: Martin St. Louis 1/13-2/2/12

POINTS

MOST POINTS - CAREER

912 - Martin St. Louis
874 - Vincent Lecavalier
489 - Brad Richards
386 - Steven Stamkos
371 - Vaclav Prospal

BY DEFENSEMAN

252 - Dan Boyle
243 - Pavel Kubina
185 - Roman Hamrlik

MOST POINTS - SEASON

108 - Vincent Lecavalier (52g-56a)
2006-07
102 - Martin St. Louis (43g-59a) 2006-07
99 - Martin St. Louis (31g-68a) 2010-11

BY LEFT WING

80 - Cory Stillman (25g-55a) 2003-04
80 - Vaclav Prospal (25g-55a) 2005-06
57 - Fredrik Modin (29g-28a) 2003-04

BY CENTER

108 - Vincent Lecavalier (52g-56a)
2006-07
97 - Steven Stamkos (60g-37a) 2011-12
95 - Steven Stamkos (51g-44a) 2009-10

BY RIGHT WING

102 - Martin St. Louis (43g-59a) 2006-07
99 - Martin St. Louis (31g-68a) 2010-11
94 - Martin St. Louis (38g-56a) 2003-04
94 - Martin St. Louis (29g-65a) 2009-10

BY DEFENSEMAN

65 - Roman Hamrlik (16g-49a) 1995-96
63 - Dan Boyle (20g-43a) 2006-07
53 - Dan Boyle (13g-40a) 2002-03
53 - Dan Boyle (15g-38a) 2005-06

BY ROOKIE

62 - Brad Richards (21g-41a) 2000-01
46 - Steven Stamkos (23g-23a) 2008-09
43 - Rob Zamuner (15g-28a) 1992-93

MOST POINTS - GAME

6 - Doug Crossman 11/7/92 (3g-3a) @ NYI
5-7 times, most recently by Vincent Lecavalier 2/23/2011 (1g-4a) vs. PHX

BY DEFENSEMAN

6 - Doug Crossman 11/7/92 (3g-3a) @ NYI
5 - Pavel Kubina 11/22/00 (1g-4a) vs. ATL
4-4 times, most recently by Dan Boyle 12/23/06 (3g-1a) vs. NYR

BY ROOKIE

3-13 times, most recently by Richard Panik 4/13/13 (2g-1a) at WSH

MOST POINTS - PERIOD

4 - Pavel Kubina (1g-3a) 11/22/00 vs. ATL (2nd)
4 - Dan Boyle (3g-1a) 12/23/06 vs. NYR (3rd)
4 - Vincent Lecavalier (2g-2a) 11/14/07 (2nd)
4 - Martin St. Louis (1g-3a) 2/17/09 (1st)

MOST POWER PLAY POINTS - CAREER

297 - Vincent Lecavalier
282 - Martin St. Louis
213 - Brad Richards

BY DEFENSEMAN

114 - Dan Boyle
103 - Pavel Kubina
97 - Roman Hamrlik

MOST POWER PLAY POINTS - SEASON

46 - Brad Richards (7g-39a) 2005-06
42 - Roman Hamrlik (12g-30a) 1995-96
41-3 times, most recently: Martin St. Louis (4g-37a) 2010-11

MOST POINTS AT HOME - SEASON

57 - Steven Stamkos (36g-21a) 2011-12
54 - Steven Stamkos (28g-26a) 2009-10
53 - Vincent Lecavalier (23g-30a) 2007-08

BY DEFENSEMAN

40 - Roman Hamrlik (10g-30a) 1995-96
38 - Dan Boyle (13g-25a) 2006-07
28 - Dan Boyle (7g-21a) 2005-06

BY ROOKIE

35 - Brad Richards (12g-23a) 2000-01
25 - Rob Zamuner (9g-16a) 1992-93
24 - Steven Stamkos (12g-12a) 2008-09



BE THE THUNDER™

MOST POINTS ON ROAD - SEASON

61- Vincent Lecavalier (25g-36a) 2006-07
56- Martin St. Louis (25g-31a) 2006-07
47- Martin St. Louis (16g-31a) 2003-04
47- Martin St. Louis (11g-36a) 2010-11

BY DEFENSEMAN

28- Dan Boyle (7g-21a) 2002-03
25- Roman Hamrlik (6g-19a) 1995-96
25- Dan Boyle (8g-17a) 2005-06
25- Dan Boyle (7g-18a) 2006-07

BY ROOKIE

27- Brad Richards (9g-18a) 2000-01
22- Steven Stamkos (11g-11a) 2008-09
18- Rob Zamuner (6g-12a) 1992-93

MOST CONSECUTIVE (TEAM) GAMES WITH A POINT

18- Steven Stamkos 1/19-3/11/10 (17g-16a-33p)
13- Brian Bradley 11/1-11/24/92 (10g-9a-13p)
13- Martin St. Louis 2/5-3/3/04 (8g-15a-23p)
13- Václav Prospal 10/26-11/20/05 (8g-15a-23p)

MOST POINTS TWO CONSECUTIVE (TEAM) GAMES

8- Vincent Lecavalier 11/14-11/16/07 (4g-4a)
7- Vincent Lecavalier 11/2-11/4/06 (1g-6a)
7- Martin St. Louis 12/7-12/9/06 (1g-6a)
7- Martin St. Louis 11/7-11/18/10 (1g-6a)

MOST POINTS THREE CONSECUTIVE (TEAM) GAMES

10- Vincent Lecavalier 11/14-11/19/07 (5g-5a)
10- Vincent Lecavalier 11/10-11/16/07 (4g-6a)
9- Martin St. Louis 12/7-12/12/06 (2g-7a)
9- Vincent Lecavalier 11/8-11/14/07 (4g-5a)

MOST SEASONS

14- Vincent Lecavalier
12- Martin St. Louis
10- Pavel Kubina

MOST GAMES PLAYED

1037- Vincent Lecavalier
979- Martin St. Louis
662- Pavel Kubina

MOST CONSECUTIVE GAMES PLAYED

498- Martin St. Louis 11/17/05-12/6/11
388- Cory Sarich 11/25/01 - 4/7/07
344- Brad Richards 1/20/03-2/23/08

MOST SHOTS - SEASON

318- Vincent Lecavalier 2006-07
318- Vincent Lecavalier 2007-08
309- Vincent Lecavalier 2005-06

BY DEFENSEMAN

281- Roman Hamrlik 1995-96
238- Roman Hamrlik 1996-97
203- Dan Boyle 2006-07

MOST SHOTS - GAME

14- John Tucker 12/16/92 @ SJ
12- Brad Richards 3/7/03 vs. COL
12- Vincent Lecavalier 3/11/2011 vs. OTT

BY DEFENSEMAN

9- Shawn Chambers 1/21/93 vs. TOR
8- 6 times, last - Pavel Kubina 11/23/05 at WSH

HIGHEST PLUS-MINUS - CAREER

+19- Martin St. Louis
+18- Brad Lukowich
+18- Cory Stillman

HIGHEST PLUS-MINUS - SEASON

+35- Martin St. Louis 2003-04
+31- Fredrik Modin 2003-04
+29- Brad Lukowich 2003-04

BY DEFENSEMAN

+29- Brad Lukowich 2003-04
+23- Dan Boyle 2003-04
+16- Bill Houlder 1996-97

HIGHEST PLUS-MINUS - GAME

+5- Cory Cross 2/28/98 vs. WAS
+5- Pavel Kubina 11/22/00 vs. ATL
+5- Brad Lukowich 10/18/02 vs. ATL
+5- Dan Boyle 1/3/04 vs. PHI
+5- Vincent Lecavalier 11/14/07 vs. CAR
+5- Martin St. Louis 11/14/07 vs. CAR
+5- Sami Salo 1/25/13 vs. OTT
+5- Steven Stamkos 4/24/13 vs. TOR

BY DEFENSEMAN

+5- Cory Cross 2/28/98 vs. WAS
+5- Pavel Kubina 11/22/00 vs. ATL
+5- Brad Lukowich 10/18/02 vs. ATL
+5- Dan Boyle 1/3/04 vs. PHI
+5- Sami Salo 1/25/13 vs. OTT

PENALTIES

MOST PENALTY MINUTES - CAREER

828- Chris Gratton
784- Pavel Kubina
746- Vincent Lecavalier

BY DEFENSEMAN

784- Pavel Kubina
604- Enrico Ciccone
554- Cory Sarich

MOST PENALTY MINUTES - SEASON

265- Zenon Konopka 2009-10
258- Enrico Ciccone 1995-96
226- Vincent Lecavalier 1994-95

BY DEFENSEMAN

258- Enrico Ciccone 1995-96
225- Enrico Ciccone 1994-95
170- Petr Svoboda 1999-00

MOST PENALTY MINUTES - GAME

49- Darcy Tucker 12/27/99 vs. FLA
36- Chris Joseph 3/9/94 @ HFD
32- Enrico Ciccone 4/11/95 vs. NYI

MOST MAJOR PENALTIES - CAREER

56- Andre Roy
44- Rudy Poeschek
38- Zenon Konopka
38- Chris Dingman

MOST MISCONDUCT PENALTIES - CAREER

23- Andre Roy
15- Enrico Ciccone
14- Darcy Tucker

GOALTENDING

MOST SEASONS

7- Daren Poppa
4- J.C. Bergeron
4- Derek Wilkinson
4- Nikolai Khabibulin
4- Mike Smith

MOST GAMES PLAYED - CAREER

206- Daren Poppa
192- Nikolai Khabibulin
118- Mike Smith

MOST GAMES PLAYED - SEASON

70- Nikolai Khabibulin 2001-02
65- Nikolai Khabibulin 2002-03
63- Daren Poppa 1993-94

MOST MINUTES PLAYED - CAREER

11576- Daren Poppa
11080- Nikolai Khabibulin
6720- Mike Smith

MOST MINUTES PLAYED - SEASON

3896- Nikolai Khabibulin 2001-02
3787- Nikolai Khabibulin 2002-03
3653- Daren Poppa 1993-94

MOST WINS - CAREER

83- Nikolai Khabibulin
77- Daren Poppa
53- John Grahame

MOST WINS - SEASON

30- Nikolai Khabibulin 2002-03
29- Daren Poppa 1995-96
29- John Grahame 2005-06

MOST LOSSES - CAREER

91- Daren Poppa
74- Nikolai Khabibulin
52- Mike Smith

MOST LOSSES - SEASON

33- Daren Poppa 1993-94
33- Kevin Weekes 2000-01
32- Nikolai Khabibulin 2001-02

MOST TIES - CAREER

28- Nikolai Khabibulin
26- Daren Poppa
7- Pat Jablonski

MOST TIES - SEASON

11- Nikolai Khabibulin 2002-03
10- Nikolai Khabibulin 2001-02
9- Daren Poppa 1995-96

MOST SHOOTOUT WINS - CAREER

7- Johan Holmqvist
5- Marc Denis
5- Dwayne Roloson
4- John Grahame
4- Mike Smith

MOST SHOOTOUT WINS - SEASON

6- Johan Holmqvist 2006-07
4- Marc Denis 2006-07

MOST SHOOTOUT LOSSES - CAREER

10- Mike Smith
5- Dwayne Roloson
4- Karri Ramo
4- Antero Niittymäki

MOST SHOOTOUT LOSSES - SEASON

7- Mike Smith 2008-09
4- Antero Niittymäki 2009-10

BEST GAA - CAREER (MIN. 50 GP)

2.39- Nikolai Khabibulin
2.64- John Grahame
2.68- Daren Poppa

BEST GAA - SEASON (MIN. 30 GP)

2.33- Nikolai Khabibulin 2003-04
2.36- Nikolai Khabibulin 2001-02
2.46- Daren Poppa 1995-96

BEST SAVE PERCENTAGE - CAREER (MIN. 50 GP)

.914- Nikolai Khabibulin
.906- Mike Smith
.905- Daren Poppa

BEST SAVE PERCENTAGE - SEASON (MIN. 30 GP)

.920- Nikolai Khabibulin 2001-02
.918- Daren Poppa 1995-96
.916- Mike Smith 2008-09

MOST SAVES - CAREER

4978- Daren Poppa
4715- Nikolai Khabibulin
3042- Mike Smith

MOST SAVES - SEASON

1761- Nikolai Khabibulin 2001-02
1604- Nikolai Khabibulin 2002-03
1565- Kevin Weekes 2000-01

MOST SAVES - GAME

47- Antero Niittymäki 3/25/10 at BOS
45- Daren Poppa 11/27/95 vs. LA
45- Kevin Weekes 11/21/01 @ WSH
45- Dwayne Roloson 2/16/12 vs. SJS
45- Ben Bishop 4/4/13 at CAR

MOST SAVES AT HOME - GAME

45- Daren Poppa 11/27/95 vs. LA
45- Dwayne Roloson 2/16/12 vs. SJS
44- Corey Schwab 3/9/97 vs. CGY

MOST SAVES ON ROAD - GAME

47- Antero Niittymäki 3/25/10 at BOS
45- Kevin Weekes 11/21/01 @ WSH
45- Ben Bishop 4/4/13 at CAR

MOST SHUTOUTS - CAREER

14- Nikolai Khabibulin
12- Daren Poppa
8- John Grahame

MOST SHUTOUTS - SEASON

7- Nikolai Khabibulin 2001-02
5- Daren Poppa 1995-96
5- John Grahame 2005-06

MOST PENALTY MINUTES - SEASON

29 - Dan Cloutier 1999-00
23 - Mike Smith 2008-09
14 - Mark Fitzpatrick 1997-98
14 - John Grahame 2005-06
14 - Mike Smith 2009-10

MOST CONSECUTIVE GAMES PLAYED

25 - Mark Fitzpatrick 1/21-3/28/98
17 - Rick Tabaracci 2/1-3/8/97, 12/4/96-1/8/97

MOST CONSECUTIVE GAMES STARTED

25 - Mark Fitzpatrick 1/21-3/28/98
13 - Corey Schwab 10/11-11/8/96
13 - Nikolai Khabibulin 10/28-11/23/02

MOST CONSECUTIVE VICTORIES (IN DECISIONS)

9 - John Grahame 11/14 - 12/10/05
8 - Nikolai Khabibulin 2/23 - 3/6/04
6 - Daren Puppa 11/18-12/31/95
6 - John Grahame 1/22-2/14/04

MOST CONSECUTIVE GAMES UNBEATEN (IN DECISIONS)

16 - Nikolai Khabibulin 2/15-4/2/03 (12-0-4)
10 - Nikolai Khabibulin 2/23-3/12/04 (9-0-1)
9 - Daren Puppa 2/19/96 - 3/13/96 (7-0-2)
9 - John Grahame 11/14 - 12/10/05 (9-0-0)

TEAM RECORDS

POINTS

106 - 2003-04 (46-22-8-6)
103 - 2010-11 (46-25-11)
93 - 2002-03 (36-25-16-5)
93 - 2006-07 (44-33-5)

AT HOME

55 - 2003-04 (24-10-4-3)
55 - 2010-11 (25-11-5)
54 - 2002-03 (22-9-7-3)

ON ROAD

51 - 2003-04 (22-12-4-3)
48 - 2006-07 (22-15-4)
48 - 2010-11 (21-14-6)

FEWEST POINTS

37 - 1994-95 (17-28-3) (lockout abbreviated season)
40 - 2012-13 (18-26-4) (lockout abbreviated season)
44 - 1997-98 (17-55-10)

AT HOME

20 - 1994-95 (10-14-0) (lockout abbreviated season)
26 - 2012-13 (12-10-2) (lockout abbreviated season)
27 - 1992-93 (12-26-3)

ON ROAD

14 - 2012-13 (6-16-2) (lockout abbreviated season)
15 - 1997-98 (6-32-3)
17 - 1994-95 (7-14-3) (lockout abbreviated season)

MOST WINS

46 - 2010-11
46 - 2003-04
44 - 2006-07

AT HOME

25 - 2011-12
25 - 2010-11
25 - 2006-07
24 - 2003-04

ON ROAD

22 - 2003-04
22 - 2006-07
21 - 2001-11

FEWEST WINS

17 - 1994-95
17 - 1997-98
18 - 2012-13 (lockout abbreviated season)

AT HOME

10 - 1994-95
11 - 1997-98
12 - 1992-93
12 - 1998-99
12 - 2008-09
12 - 2012-13 (lockout abbreviated season)

ON ROAD

6 - 1997-98
6 - 1999-00
6 - 2012-13 (lockout abbreviated season)

FEWEST REGULATION LOSSES

22 - 2003-04
25 - 2010-11
25 - 2002-03
26 - 2012-13 (lockout abbreviated season)

AT HOME

9 - 2002-03
10 - 2003-04
10 - 2012-13 (lockout abbreviated season)

ON ROAD

12 - 2003-04
14 - 2010-11
14 - 1994-95

MOST REGULATION LOSSES

55 - 1997-98
54 - 1998-99
54 - 1992-93

AT HOME

26 - 1992-93
25 - 1998-99
23 - 1997-98

ON ROAD

32 - 1997-98
29 - 1998-99
27 - 1992-93
27 - 1999-00

MOST TIES

16 - 2002-03
12 - 1995-96
11 - 1993-94
11 - 2001-02

AT HOME

8 - 1996-97
7 - 1997-98
7 - 2002-03

ON ROAD

9 - 2002-03
7 - 1995-96
6 - 2001-02

FEWEST TIES

3 - 1994-95
6 - 2000-01
7 - 1992-93

AT HOME

0 - 1994-95
3 - 1992-93
3 - 2000-01

ON ROAD

2 - 1996-97
3 - 1994-95
3 - 1997-98
3 - 2000-01

MOST OVERTIME WINS

13 - 2011-12
8 - 2010-11
6 - 2005-06

MOST OVERTIME LOSSES

8 - 2007-08
8 - 2008-09
8 - 2011-12
7 - 1999-00

MOST SHOOTOUT WINS

10 - 2006-07
6 - 2005-06
6 - 2010-2011

MOST SHOOTOUT LOSSES

10 - 2008-09
7 - 2009-10
6 - 2010-11

STREAKS

LONGEST UNBEATEN

13 - (7-0-6) 3/7-4/2/03
11 - (10-0-1) 2/23-3/12/04
8 - (7-0-1) 10/10-11/1/03

AT HOME

10 - (9-0-1) 1/29-3/12/04
9 - (5-0-4) 2/25-4/2/03
8 - 3 times, last - (8-0-0) 3/17-4/8/06

ON ROAD

7 - (6-0-1) 2/23-3/10/04
7 - (7-0-1) 1/7-2/1/07
6 - (5-0-1) 12/28/93-1/12/94
6 - (4-0-2) 3/14-3/31/03

YEAR-BY-YEAR STREAKS WINNING

2012-13 5 (1/22-2/1)
Home 5 (1/22-21)
Away 2 (2 times)

UNBEATEN

2012-13 -
Home -
Away -

GAMES W/POINT

2012-13 5 (1/22-2/1)
Home 6 (3/16-4/9)
Away 2 (2 times)

LOSING

2012-13 6 (2 TIMES)
Home 3 (2/21-3/14)
Away 7 (4/6-4/25)

WINLESS

2012-13 6 (2 TIMES)
Home 5 (2/21-3/14)
Away 7 (4/6-4/25)

LONGEST WINNING

8 - 2/23-3/6/04
6 - 1/18-2/1/11
5 - 7 times, last - 1/22-2/1/13

AT HOME

8 - 3/17-4/8/06
7 - 2/12-3/12/04
6 - 3 times, last - 10/20-11/17/11

ON ROAD

7 - 1/7-2/1/07
6 - 1/8-2/7/08
5 - 2/23-3/6/04

LONGEST GAMES WITH A POINT

18 - 2/5-3/12/04
13 - 3/7-4/2/03

AT HOME

13 - 1/3-3/12/04
9 - 2/25-4/2/03
9 - 10/8-11/14/09

ON ROAD

10 - 2/5-3/10/04
10 - 1/5-2/20/08
7 - 1/7-2/1/07
7 - 3/12-4/3/11

LONGEST WINLESS (Including OT and Shootout Losses)

16 - (0-15-1) 10/10-11/17/97
16 - (0-14-2) 1/2-2/5/98
12 - (0-8-2-2) 12/14/99-1/11/00

AT HOME

11 - (0-10-1) 1/2-2/26/98
9 - (0-8-1) 3/9-4/10/93
9 - (0-9-0) 11/10/98 to 12/26/98

ON ROAD

17 - (0-11-3) 12/2/99-2/19/00
16 - (0-15-1) 10/10-12/10/97
12 - (0-10-1-1) 1/16-3/1/01

LONGEST LOSING (Regulation Losses)

13 - 1/3-2/2/98
10 - 10/24-11/17/97
9 - 2 times, last - 11/10-12/3/98

AT HOME

10 - 1/3/98-2/26/98
9 - 11/10-12/26/98
7 - 3/1-3/28/00

ON ROAD

11 - 10/24-12/10/97
8 - 12/21/98-1/15/99
8 - 1/7/00-2/19/00



BE THE THUNDER™

SCORING

MOST GOALS SCORED - SEASON

246 - 2005-06
245 - 1992-93
245 - 2003-04

AT HOME

138 - 1995-96
134 - 2010-11
132 - 2011-12

ON ROAD

128 - 2006-07
125 - 2005-06
118 - 1992-93
118 - 2003-04

*note that road + home goals may not equal overall goals because of neutral site games

MOST GOALS - GAME

9 - 11/8/03 in 9-0 win vs. PIT
8 - 7 times, last - 2/23/11 in 8-3 win vs. PHX

AT HOME

9 - 11/8/03 in 9-0 win vs. PIT
8 - 6 times, last - 2/1/13 in 8-3 win vs. WPG

ON ROAD

8 - 3/1/09 in 8-6 win @ CGY
8 - 11/18/10 in 8-7 win @ PHI
7 - 4 times, last - 2/23/04 in 7-2 win @ TOR

MOST GOALS SCORED - PERIOD

6 - 12/19/95 in 6-3 win vs. WPG (3rd period)
5 - 6 times, last - 2/23/11 in 8-3 win vs. PHX (1st period)

AT HOME

6 - 12/19/95 in 6-3 win vs. WPG (3rd period)
5 - 6 times, last - 2/23/11 in 8-3 win vs. PHX (1st period)

ON ROAD

4 - Accomplished several times, most recently 11/18/10 in 8-7 win @ PHI (2nd period)

FEWEST GOALS SCORED - SEASON

120 - 1994-95
148 - 2012-13 (lockout abbreviated season)
151 - 1997-98

AT HOME

63 - 1994-95
82 - 2012-13 (lockout abbreviated season)
88 - 1997-98

ON ROAD

57 - 1994-95
63 - 1997-98
66 - 2012-13 (lockout abbreviated season)

FEWEST GOALS OPPONENTS - SEASON

144 - 1994-95
150 - 2012-13 (lockout abbreviated season)
192 - 2003-04

AT HOME

69 - 1994-95
69 - 2012-13 (lockout abbreviated season)
97 - 2003-04

ON ROAD

75 - 1994-95
81 - 2012-13 (lockout abbreviated season)
95 - 2003-04

MOST GOALS OPPONENTS - SEASON

332 - 1992-93
310 - 1999-00
292 - 1998-99

AT HOME

155 - 1992-93
151 - 1999-00
132 - 2008-09

ON ROAD

166 - 1992-93
165 - 1998-99
159 - 1999-00

MOST GOALS OPPONENT - GAME

10 - 5 times, last - 2/3/99 in 1-10 loss @ WAS

AT HOME

10 - 11/10/98 in 2-10 loss vs. NYR
9 - 4 times, last - 3/7/09 in 3-9 loss vs. CAR

ON ROAD

10 - 4 times, last - 2/3/99 in 1-10 loss @ WAS

MOST GOALS OPPONENT - PERIOD

8 - 2/3/99 in 1-10 loss @ WAS (2nd period)
7 - 11/20/06 in 2-7 loss @ BUF (2nd period)

AT HOME

6 - 3/7/09 in 3-9 loss vs. CAR (2nd period)

ON ROAD

8 - 2/3/99 in 1-10 loss @ WAS (2nd period)
7 - 11/20/06 in 2-7 loss @ BUF (2nd period)

MOST GOALS BOTH TEAMS - GAME

16 - 12/5/92 in 7-9 loss vs. DET
15 - 11/23/92 in 5-10 loss @ DET
15 - 12/13/07 in 6-9 loss vs. CGY
15 - 11/18/10 in 8-7 win @ PHI

AT HOME

16 - 12/5/92 in 7-9 loss vs. DET
15 - 12/13/07 in 6-9 loss vs. CGY
13 - 10/18/02 in 8-5 win vs. ATL
13 - 4/6/10 in 5-8 loss vs. CAR

ON ROAD

15 - 11/23/92 in 5-10 loss @ DET
15 - 11/18/10 in 8-7 win @ PHI
14 - 3/1/09 in 8-6 win @ CGY
13 - 3/9/06 in 5-8 loss @ BUF

MOST GOALS BOTH TEAMS - PERIOD

9 - 2 times, last - 11/18/10 in 8-7 win @ PHI (1st period) (TB 4, PHI 5)
8 - 4 times, last - 11/4/11 in 5-4 overtime win vs. CHI (2nd period) (TB 5, CHI 4)

AT HOME

8 - 12/18/95 in 6-3 win vs. WPG (3rd period) (TB 6, WPG 2)
8 - 11/4/11 in 5-4 overtime win vs. CHI (2nd period) (TB 5, CHI 4)
7 - 6 times, last - 1/15/12 in 6-3 loss vs. PIT (3rd period) (TB 3, PIT 6)

ON ROAD

9 - 2 times, last - 11/18/10 in 8-7 win @ PHI (1st period) (TB 4, PHI 5)
8 - 2 times, last - 12/9/92 in 5-6 loss @ NYR (2nd period) (TB 4, NYR 4)

FASTEST GOAL START OF GAME

:11 - 2/15/97 in 4-1 win vs. WSH (Dino Ciccarelli)
:11 - 2/4/06 in 5-0 win vs. WSH (Ruslan Fedotenko)
:12 - 12/14/02 in 4-3 win vs. NYI (Cory Sarich)

AT HOME

:11 - 2/15/97 in 4-1 win vs. WSH (Dino Ciccarelli)
:11 - 2/4/06 in 5-0 win vs. WSH (Ruslan Fedotenko)
:12 - 12/14/02 in 4-3 win vs. NYI (Cory Sarich)

ON ROAD

:17 - 2/4/97 in 2-0 win @ PHX (Chris Gratton)
:17 - 2/21/03 in 2-2 tie @ CAR (Vaclav Prospal)
:27 - 4/9/94 in 3-0 win @ BOS (John Tucker)

FASTEST GOAL AGAINST START OF GAME

:07 - 1/5/11 in 1-8 loss @ PIT (Evgeni Malkin)
:12 - 3/4/06 in 2-6 loss @ MTL (Chris Higgins)
:13 - 11/19/92 in 1-4 loss vs. MIN (Mike Craig)

AT HOME

:12 - 3/4/06 in 2-6 loss @ MTL (Chris Higgins)
:13 - 11/19/92 in 1-4 loss vs. MIN (Mike Craig)
:16 - 3/13/01 in 4-5 loss vs. EDM (Sergei Zholtok)

ON ROAD

:07 - 1/5/11 in 1-8 loss @ PIT (Evgeni Malkin)
:14 - 12/23/95 in 5-7 loss @ BOS (Kevin Stevens)
:18 - 1/31/98 in 0-2 loss @ FLA (Kirk Muller)
:18 - 12/20/08 in 3-4 loss @ ATL (Vyacheslav Kozlov)

FASTEST GOAL START OF PERIOD

:09 - 1/16/94 in 3-2 win @ WPG (overtime) (Mikael Andersson)
:09 - 3/20/06 in 4-6 @ FLA (2nd period) (Ruslan Fedotenko)
:11 - 3 times, last - 2/4/06 in 5-0 win vs. WSH (1st period) (Ruslan Fedotenko)

AT HOME

:11 - 3 times, last - 2/4/06 in 5-0 win vs. WSH (1st period) (Ruslan Fedotenko)
:12 - 4/8/96 in 4-3 win vs. NYI (2nd period) (Chris Gratton)
:12 - 12/14/02 in 4-3 win vs. NYI (1st period) (Cory Sarich)

ON ROAD

:09 - 1/16/94 in 3-2 win @ WPG (overtime) (Mikael Andersson)

:09 - 3/20/06 in 4-6 @ FLA (2nd period) (Ruslan Fedotenko)
:12 - 10/23/02 in 2-2 tie @ CLB (3rd period) (Dave Andreychuk)
:14 - 12/4/93 in 5-4 win @ LA (2nd period) (Petr Klima)

FASTEST GOAL AGAINST START OF PERIOD

:06 - 11/25/96 in 2-4 loss @ MTL (2nd period) (Brian Savage)
:07 - 4/6/03 in 2-6 loss @ ATL (2nd period) (Kamil Piroš)
:07 - 1/5/11 in 1-8 loss @ PIT (1st period) (Evgeni Malkin)
:08 - 12/15/07 in 2-3 loss vs. WSH (2nd period) (David Steckel)

AT HOME

:08 - 12/15/07 in 2-3 loss vs. WSH (2nd period) (David Steckel)
:10 - 3 times, last - 12/27/07 in 2-5 loss vs. MTL (2nd period) (Alex Kovalev)

ON ROAD

:06 - 11/25/96 in 2-4 loss @ MTL (2nd period) (Brian Savage)
:07 - 4/6/03 in 2-6 loss @ ATL (2nd period) (Kamil Piroš)
:07 - 1/5/11 in 1-8 loss @ PIT (1st period) (Evgeni Malkin)

FASTEST 2 GOALS - TEAM

:09 - 1/9/04 in 3-1 win @ NJD (6:38 of 3rd, 6:47 of 3rd - Dave Andreychuk, Fredrik Modin)
:10 - 4 times, last - 10/7/11 in 5-1 win @ CAR (12:22 of 3rd, 2:32 of 3rd - Steve Downie, Adam Hall)

FASTEST 2 GOALS - PLAYER

:11 - 2/12/12 in 2-4 loss @ PIT (9:58 of 1st, 10:09 of 1st) (Steve Downie)
:16 - 10/3/97 in 3-4 loss vs. NJD (17:51 of 3rd, 18:07 of 3rd) (Jason Wiemer)
:28 - 4/10/94 in 4-6 loss @ HFD (3:30 of 1st, 3:58 of 1st) (Denis Savard)

FASTEST 2 GOALS - OPPOSING TEAM

:07 - 2/28/98 in 5-2 win vs. WSH (5:50 of 2nd, 5:57 of 2nd - Calle Johansson, Jan Bulis)
:09 - 10/28/06 in 4-6 loss @ CAR (8:23 of 1st, 8:32 of 1st - Eric Staal, Kevyn Adams)
:10 - 3 times, last - 2/25/09 in 4-5 loss @ BUF (10:59 of 2nd, 11:09 of 2nd - Miroslav Satan, Vladimir Tsyglakov)

FASTEST 2 GOALS - OPPOSING PLAYER

:15 - 2/5/94 in 3-6 loss @ WSH (14:44 of 1st, 14:59 of 1st) (Peter Bondra)
:26 - 3/26/02 in 2-7 loss @ TOR (6:09 of 3rd, 6:35 of 3rd) (Tie Domi)
:35 - 2/3/99 in 1-10 loss @ WSH (9:46 of 2nd, 10:21 of 2nd) (Peter Bondra)

FASTEST 2 GOALS - BOTH TEAMS

:04 - 10/28/98 in 3-5 loss @ ANA (19:51 of 3rd, 19:55 of 3rd - Wendel Clark (TBL), Teemu Selanne (ANA))
:09 - 2/5/08 in 5-4 win @ STL (14:55 of 3rd, 15:04 of 3rd - Nick Tarnasky (TBL), Jamal Mayers (STL))
:10 - 11/4/06 in 5-6 OT loss @ BOS (11:03 of

2nd, 11.13 of 2nd - Phil Kessel (80S), Nikita Alexeev (TBL)

FASTEST 3 GOALS- LIGHTNING TEAM

42- 3/11/08 in 8-4 win vs. NYI (17-43, 18:15, 18:25 of 3rd- Vincent Lecavalier, Michel Ouellet, Jason Ward)
47- 4/10/04 in 4-6 loss @ HFD (3:11, 3:30, 3:58 of 1st- John Tucker, Denis Savard(2))
1:18- 12/19/95 in 6-3 win vs. WPG (1:39, 2:18, 2:57 of 1st- Brian Bradley, Cory Cross, Aaron Gavey)
1:18- 3/13/01 in 4-5 OT loss vs. EDM (2:50, 3:37, 4:08 of 2nd- Brad Richards (2), Ben Clymer)

FASTEST 3 GOALS- LIGHTNING PLAYER

6:18- 10/26/06 in 5-1 win vs. CAR (10:46 of 2nd- 17:03 of 2nd) (Martin St. Louis)
9:43- 1/15/04 in 5-4 win vs. CAR (3:24 of 1st- 13:07 of 1st) (Martin St. Louis)
12:42- 12/7/06 in 8-0 win vs. ATL (19:32 of 1st- 12:24 of 2nd) (Vincent Lecavalier)

FASTEST 3 GOALS- OPPOSING TEAM

:36- 4/15/93 in 5-6 loss @ STL (13:38, 19:48 of 1st, 0:14 of 2nd- Kevin Miller, Bob Bassen (2)
:39- 11/14/96 in 3-5 loss @ STL (13:15, 13:27, 13:54 of 3rd- Stephane Matteau, Pierre Turgeon, Jim Campbell)

FASTEST 3 GOALS- OPPOSING PLAYER

2:06- 2/5/94 in 3-6 loss @ WSH (14:44 of 1st, 16:50 of 1st) (Peter Bondra)
3:57- 2/5/94 in 3-6 loss @ WSH (14:59 of 1st, 18:56 of 1st) (Peter Bondra)
4:10- 11/8/06 in 4-3 win @ PIT (15:37 of 2nd, 19:47 of 2nd) (Nils Ekman)

FASTEST 3 GOALS- BOTH TEAMS

42- 12/21/93 in 3-8 loss @ PIT (3:21, 3:46, 4:03 of 3rd- Rob Zamuner (TBL), Doug Brown (PIT), Rob DiMaio (TBL)
42- 2/5/94 in 3-6 loss @ WSH(14:17, 14:44, 14:59 of 1st- Shawn Chambers (TBL), Peter Bondra (WAS) (2)
45- 12/4/93 in 5-4 win @ LAK (10:22 of 2nd, 10:34, 11:07 of 2nd)- Mikael Andersson (TBL), Marc Bureau (TBL), Luc Robitaille (LA)

LONGEST SHUTOUT STREAK

158:42- 1/26-1/29/06

AT HOME

153:10- 10/20-11/4/11

ON ROAD

190:25- 1/20-1/29/06

MOST CONSECUTIVE GAMES WITHOUT BEING SHUT OUT

76- 1/6/02-12/23/02
74- 11/27/10-11/9/12
58- 10/8-3/4/06
50- 1/17-1/19/03

LONGEST SCORELESS STREAK

166:34- 3/19-3/24/00

AT HOME

139:14- 1/30-2/8/97

ON ROAD

157:29- 3/13-3/18/96

GREATEST MARGIN OF VICTORY

9- 11/8/03 in 9-0 win vs. PIT
8- 12/7/06 in 8-0 win vs. ATL
6- 5 times, last- 1/23/11 in 7-1 win vs. ATL

AT HOME

9- 11/8/03 in 9-0 win vs. PIT
8- 12/7/06 in 8-0 win vs. ATL
6- 11/22/00 in 8-2 win vs. ATL
6- 1/23/11 in 7-1 win vs. ATL

ON ROAD

6- 3 times, last- 1/28/06 in 6-0 win @ PHI
5- 8 times, last- 4/4/13 in 5-0 win @ CAR

GREATEST MARGIN OF DEFEAT

10- 1/12/96 in 0-10 loss @ CGY
10- 11/1/95 in 0-10 loss @ PIT
9- 2/3/99 in 1-10 loss @ WSH

AT HOME

8- 11/10/98 in 2-10 loss vs. NYR
8- 4/8/93 in 1-9 loss vs. DET
8- 2/8/00 in 0-8 loss vs. SJ

ON ROAD

10- 1/12/96 in 0-10 loss @ CGY
10- 11/1/95 in 0-10 loss @ PIT
9- 2/3/99 in 1-10 loss @ WSH

MOST CONSECUTIVE GOALS- GAME

9- 11/8/03 in 9-0 win vs. PIT
8- 12/7/06 in 8-0 win vs. ATL
7- 1/23/11 in 7-1 win vs. ATL
7- 2/23/11 in 8-3 win vs. PHX

AT HOME

9- 11/8/03 in 9-0 win vs. PIT
On Road
6- 5 times, last- 1/28/06 in 6-0 win @ PHI

MOST CONSECUTIVE GOALS OPPONENTS

- GAME
10- 1/12/96 in 0-10 loss @ CGY
10- 11/1/95 in 0-10 loss @ PIT
9- 2/3/99 in 1-10 loss @ WAS

AT HOME

8- 4/9/93 in 1-9 loss vs. DET
8- 2/8/00 in 0-8 loss vs. SJ
7- 2/28/06 in 2-8 loss vs. FLA
7- 4/6/07 in 2-7 loss vs. FLA

ON ROAD

10- 1/12/96 in 0-10 loss @ CGY
10- 11/1/95 in 0-10 loss @ PIT
9- 2/3/99 in 1-10 loss @ WAS

MOST POINTS- GAME

24- 11/18/10 in 8-7 win @ PHI (8g-16a)
23- 11/8/03 in 9-0 win vs. PIT (9g-14a)
22- 4 times, last- 2/1/13 in 8-3 win vs. WPG (8g-14a)

AT HOME

23- 11/8/03 in 9-0 win vs. PIT (9g-14)
22- 4 times, last- 2/1/13 in 8-3 win vs. WPG (8g-14a)

ON ROAD

24- 11/18/10 in 8-7 win @ PHI (8g-16a)
21- 3/1/09 in 8-6 win @ CGY (8g-13a)
18- 4 times, last- 3/14/11 in 6-1 win @ TOR (6g-12a)

MOST POINTS- PERIOD

15- 10/7/92 in 7-3 win vs. CHI (1st period) (5g-10a)
15- 12/19/95 in 6-3 win vs. WPG (3rd period) (6g-9a)
14- 11/22/00 in 8-2 win vs. ATL (2nd period) (5g-9a)

AT HOME

15- 10/7/92 in 7-3 win vs. CHI (1st period) (5g-10a)
15- 12/19/95 in 6-3 win vs. WPG (3rd period) (6g-9a)
14- 11/22/00 in 8-2 win vs. ATL (2nd period) (5g-9a)

ON ROAD

12- 9 times, last- 11/18/10 in 8-7 win @ PHI (1st period) (4g-8a)

MOST POINTS OPPONENTS- GAME

28- 2/3/99 in 1-10 loss @ WAS (10g-18a)
27- 2 times, last- 3/8/99 in 3-9 loss @ OTT (9g-18a)

AT HOME

26- 11/10/98 in 2-10 loss vs. NYR (10g-16a)
25- 12/5/92 in 7-9 loss vs. DET (9g-16a)
25- 3/7/09 in 3-9 loss vs. CAR (9g-16a)

ON ROAD

28- 2/3/99 in 1-10 loss @ WAS (10g-18a)
27- 2 times, last- 3/8/99 in 3-9 loss @ OTT (9g-18a)

MOST POINTS OPPONENT- PERIOD

22- 2/3/99 in 1-10 loss @ WAS (2nd period) (8g-14a)
21- 11/20/06 in 2-7 loss @ BUF (2nd period (7g-14a)

AT HOME

18- 3/7/09 in 3-9 loss vs. CAR (2nd period) (6g-12a)
15- 2/28/06 in 2-8 loss vs. FLA (2nd period) (5g-10a)
14- 5 times, last- 3/2/10 in 2-7 loss vs. PHI (3rd period) (6g-8a)

ON ROAD

22- 2/3/99 in 1-10 loss @ WAS (2nd period) (8g-14a)
21- 11/20/06 in 2-7 loss @ BUF (2nd period (7g-14a)

MOST POINTS BOTH TEAMS- GAME

45- 11/18/10 in 8-7 win @ PHI (TBL 8-16-24 PHI 7-14-21)
44- 12/5/92 in 7-9 loss vs. DET (TBL 7-12-19, DET 9-16-25)
39- 11/23/92 in 5-10 loss @ DET (TBL 5-7-12, DET 10-17-27)
39- 3/1/09 in 8-6 win @ CGY (TBL 8-13-21, CGY 6-12-18)

AT HOME

44- 12/5/92 in 7-9 loss vs. DET (TBL 7-12-19, DET 9-16-25)
36- 10/18/02 in 8-5 win vs. ATL (TBL 8-14-22, ATL 5-9-14)
36- 12/13/07 in 6-9 loss vs. CGY (TBL 6-10-16, CGY 9-11-20)

ON ROAD

45- 11/18/10 in 8-7 win @ PHI (TBL 8-16-24 PHI 7-14-21)
39- 11/23/92 in 5-10 loss @ DET (TBL 5-7-12, DET 10-17-27)
38- 3/9/06 in 5-8 loss @ BUF (TBL 5-10-15, BUF 2-15-23)

MOST POINTS BOTH TEAMS- PERIOD

27- 11/18/10 in 8-7 win @ PHI (1st period) (TBL 4-8-12, PHI 5-10-15)
25- 2/3/99 in 1-10 loss @ WAS (2nd period) (TBL 1-2-3, WAS 8-14-22)
22- 12/9/92 in 5-6 loss @ NYR (2nd period) (TBL 4-8-12, NYR 4-6-10)

AT HOME

21- 12/19/95 in 6-3 win vs. WPG (2nd period) (TBL 6-9-15, WPG 2-4-6)
21- 11/4/11 in 5-4 OT win vs. CHI (2nd period) (TBL 4-7-11, CHI 4-6-10)
20- 12/5/92 in 7-9 loss vs. DET (3rd period) (TBL 2-4-6, DET 5-9-14)

ON ROAD

27- 11/18/10 in 8-7 win @ PHI (1st period) (TBL 4-8-12, PHI 5-10-15)
25- 2/3/99 in 1-10 loss @ WAS (2nd period) (TBL 1-2-3, WAS 8-14-22)
22- 12/9/92 in 5-6 loss @ NYR (2nd period) (TBL 4-8-12, NYR 4-6-10)

ASSISTS

MOST ASSISTS- GAME

16- 11/18/10 in 8-7 win @ PHI
15- 2-21/13 in 8-3 win vs. CGY
14- 4 times, last- 2/23/11 in 8-3 win vs. PHX

AT HOME

15- 2-21/13 in 8-3 win vs. WPG
14- 3 times, last- 2/23/11 in 8-3 win vs. PHX

ON ROAD

16- 11/18/10 in 8-7 win @ PHI
13- 3-1/109 in 8-6 win @ CGY
12- 5 times, last- 3/14/11 in 6-2 win @ TOR

MOST ASSISTS- PERIOD

10- 10/7/92 in 7-3 win vs. CHI (1st period)
9- 12/19/95 in 6-3 win vs. WPG (3rd period)
9- 11/22/00 in 8-2 win vs. ATL (2nd period)

AT HOME

10- 10/7/92 in 7-3 win vs. CHI (1st period)
9- 12/19/95 in 6-3 win vs. WPG (3rd period)
9- 11/22/00 in 8-2 win vs. ATL (2nd period)

ON ROAD

8- 10 times, last- 11/18/10 in 8-7 win @ PHI (1st period)

MOST ASSISTS OPPONENT- GAME

18- 3/8/99 in 3-9 loss @ OTT
18- 2/3/99 in 1-10 loss @ WAS
17- 11/23/92 in 5-10 loss @ DET

AT HOME

16- 5 times, last- 3/7/09 in 3-9 loss vs. CAR



BE THE THUNDER™

ON ROAD

18 - 3/8/99 in 3-9 loss @ OTT
18 - 2/3/99 in 1-10 loss @ WAS
17 - 11/23/92 in 5-10 loss @ DET

MOST ASSISTS OPPONENT - PERIOD

14 - 2/3/99 in 1-10 loss @ WAS (2nd period)
14 - 11/20/06 in 2-7 loss @ BUF (2nd period)
12 - 3/7/09 in 3-9 loss vs. CAR (2nd period)

AT HOME

12 - 3/7/09 in 3-9 loss vs. CAR (2nd period)
10 - 2/28/06 in 2-8 loss vs. FLA (2nd period)

ON ROAD

14 - 2/3/99 in 1-10 loss @ WAS (2nd period)
14 - 11/20/06 in 2-7 loss @ BUF (2nd period)
11 - 1/9/11 in 6-3 loss @ NJD (3rd period)

MOST ASSISTS BOTH TEAMS - GAME

30 - 11/18/10 in 8-7 win @ PHI (TBL 16, PHI 14)
28 - 12/5/92 in 7-9 loss vs. DET (TBL 12, DET 16)
25 - 3/9/06 in 5-8 loss @ BUF (TBL 10, BUF 15)
25 - 3/1/09 in 8-6 win @ CGY (TBL 13, CGY 12)

AT HOME

28 - 12/5/92 in 7-9 loss vs. DET (TBL 12, DET 16)
23 - 10/18/02 in 8-5 win vs. ATL (TBL 14, ATL 9)
22 - 2x, last - 2/16/12 in 6-5 OT win vs. SJS (TBL 12, SJS 10)

ON ROAD

30 - 11/18/10 in 8-7 win @ PHI (TBL 16, PHI 14)
25 - 3/9/06 in 5-8 loss @ BUF (TBL 10, BUF 15)
25 - 3/1/09 in 8-6 win @ CGY (TBL 13, CGY 12)

MOST ASSISTS BOTH TEAMS - PERIOD

18 - 11/18/10 in 8-7 win @ PHI (1st period) (TBL 8, PHI 10)
16 - 2/3/99 in 1-10 loss @ WAS (2nd period) (TBL 2, WAS 14)
14 - 3 times, last - 3/1/09 in 8-6 win @ CGY (2nd period) (TBL 8, CGY 6)

AT HOME

13 - 3x, last - 11/4/11 in 5-4 OT win vs. CHI (2nd period) (TBL 7, CHI 6)
12 - 2x, last - 1/25/13 in 6-4 win vs. OTT (2nd period) (TBL 4, OTT 8)

ON ROAD

18 - 11/18/10 in 8-7 win @ PHI (1st period) (TBL 8, PHI 10)
16 - 2/3/99 in 1-10 loss @ WAS (2nd period) (TBL 2, WAS 14)
14 - 3 times, last - 3/1/09 in 8-6 win @ CGY (2nd period) (TBL 8, CGY 6)

POWER PLAY

MOST POWER PLAY GOALS - SEASON

83 - 1995-96
81 - 2005-06
74 - 1992-93

AT HOME

50 - 1995-96
40 - 2002-03
40 - 2010-11

ON ROAD

42 - 2005-06
35 - 2002-07
33 - 1992-93
33 - 1995-96

FEWEST POWER PLAY GOALS - SEASON

25 - 1994-95
31 - 2012-13 (lockout shortened season)
33 - 1997-98

AT HOME

11 - 1994-95
19 - 1997-98
22 - 2011-12, 2012-13

ON ROAD

9 - 2012-13 (lockout shortened season)
14 - 1994-95, 1997-98

MOST POWER PLAY GOALS - GAME

5 - 3/19/95 in 6-1 win @ BUF
4 - 6 times, last - 1/12/10 in 7-4 win vs. WSH

AT HOME

4 - 5 times, last - 1/12/10 in 7-4 win vs. WSH

ON ROAD

5 - 3/19/95 in 6-1 win @ BUF
4 - 11/7/92 in 6-5 win @ NYI
3 - Accomplished several times, most recently: 3/12/11 in 3-4 OT loss @ FLA

MOST POWER PLAY CHANCES - SEASON

485 - 2005-06 (81 PPG, 16.7%)
424 - 1992-93 (74 PPG, 17.5%)
424 - 2000-01 (53 PPG, 12.5%)

AT HOME

238 - 2005-06 (39 PPG, 16.4%)
236 - 1992-93 (38 PPG, 16.1%)
218 - 2002-03 (40 PPG, 18.3%)

ON ROAD

247 - 2005-06 (42 PPG, 17.0%)
210 - 2000-01 (23 PPG, 11.0%)
191 - 1995-96 (33 PPG, 17.3%)

FEWEST POWER PLAY CHANCES - SEASON

163 - 2012-13 (31 PPG, 19.0%) (lockout shortened season)
177 - 1994-95 (25 PPG, 14.1%)
269 - 2011-12 (41 PPG, 15.2%)

AT HOME

91 - 2012-13 (22 PPG, 24.2%) (lockout shortened season)
94 - 1994-95 (11 PPG, 11.7%)
132 - 2011-12 (22 PPG, 16.7%)

ON ROAD

72 - 2012-13 (9 PPG, 12.5%) (lockout shortened season)
83 - 1994-95 (14 PPG, 16.9%)
133 - 2007-08 (22 PPG, 16.5%)

MOST POWER PLAY CHANCES - GAME

13 - 3/6/01 in 2-1 win vs. SJ (0-13)
13 - 11/09/02 in 3-2 OT loss vs. CHI (2-13)
13 - 12/29/02 in 5-3 win vs. NYR (4-13)

AT HOME

13 - 3/6/01 in 2-1 win vs. SJ (0-13)
13 - 11/09/02 in 3-2 OT loss vs. CHI (2-13)
13 - 12/29/02 in 5-3 win vs. NYR (4-13)

ON ROAD

10 - 2/23/96 in 3-2 win @ NYI (1-10)
10 - 10/20/05 in 6-0 win vs. ATL (2-10)
9 - 10 times, last - 11/18/10 in 8-7 win @ PHI (3-9)

FEWEST POWER PLAY GOALS ALLOWED - SEASON

30 - 2012-13
32 - 1994-95
40 - 2001-02

AT HOME

14 - 1994-95, 2012-13
20 - 2001-02
22 - 2003-04

ON ROAD

16 - 2012-13
18 - 1994-95
20 - 2001-02
20 - 2003-04

MOST POWER PLAY GOALS ALLOWED - SEASON

101 - 1992-93
89 - 2008-09
77 - 1999-00

AT HOME

45 - 1999-00
43 - 1997-98
41 - 1992-93

ON ROAD

59 - 1992-93
49 - 2008-09
42 - 2000-01

MOST POWER PLAY GOALS ALLOWED - GAME

5 - 11/1/95 in 0-10 loss @ PIT
5 - 10/17/11 in 4-7 loss vs. FLA
4 - 6 times, last - 1/15/11 in 4-6 loss @ CAR

AT HOME

5 - 10/17/11 in 4-7 loss vs. FLA
4 - 11/1/05 in 4-6 loss vs. ATL

ON ROAD

5 - 11/1/95 in 0-10 loss @ PIT
4 - 4 times, last - 1/15/11 in 4-6 loss @ CAR

MOST TIMES SHORTHANDED - SEASON

428 - 1995-96 (68 PPGA, 84.1%)
422 - 2000-01 (72 PPGA, 82.9%)
410 - 1997-98 (68 PPGA, 82.4%)

AT HOME

212 - 1997-98 (43 PPGA, 79.7%)
209 - 1995-96 (35 PPGA, 83.3%)
205 - 2000-01 (30 PPGA, 85.4%)

ON ROAD

219 - 1995-96 (33 PPGA, 84.9%)
217 - 2000-01 (42 PPGA, 80.6%)
208 - 1992-93 (59 PPGA, 71.6%)

FEWEST TIMES SHORTHANDED - SEASON

155 - 2012-13 (30 PPGA, 80.7%) (lockout shortened season)
205 - 1994-95 (32 PPGA, 84.4%)
273 - 2001-02 (40 PPGA, 85.3%)

AT HOME

77 - 2012-13 (lockout shortened season)
109 - 1994-95 (14 PPGA, 87.2%)
131 - 2001-02 (20 PPGA, 84.7%)

ON ROAD

78 - 2012-13 (lockout shortened season)
96 - 1994-95 (18 PPGA, 81.3%)
132 - 2003-04 (20 PPGA, 84.8%)

MOST TIMES SHORTHANDED - GAME

11 - 3/3/01 in 6-0 win @ NYI (0-11)
10 - 9 times, last - 10/8/05 in 2-1 win vs. FLA (1-10)

AT HOME

10 - 5 times, last - 10/8/05 in 2-1 win vs. FLA (1-10)

ON ROAD

11 - 3/3/01 in 6-0 win @ NYI (0-11)
10 - 4 times, last - 2/25/01 in 4-5 loss @ BUF (3-10)

MOST SHORTHANDED GOALS - SEASON

15 - 2003-04
14 - 2006-07

AT HOME

10 - 2003-04
7 - 1997-98
7 - 2006-07

ON ROAD

9 - 1996-97
7 - 1998-99
7 - 2006-07

FEWEST SHORTHANDED GOALS - SEASON

0 - 2012-13
1 - 2010-11
2 - 2009-10, 2011-12

AT HOME

0 - 2011-12, 2012-13
1 - 2010-11
2 - 1993-94, 2002-03, 2008-09, 2009-10

ON ROAD

0 - 2009-10, 2010-11, 2012-13
2 - 1994-95, 2007-08, 2008-09, 2011-12

FEWEST SHORTHANDED GOALS ALLOWED - SEASON

4 - 2003-04, 2012-13
5 - 1994-95, 2002-03
6 - 2009-10

AT HOME

1 - 2002-03
2 - 1994-95, 2000-01
3 - 2008-09

ON ROAD

0 - 2003-04
2 - 2009-10, 2012-13
3 - 1994-95, 1999-00, 2007-08

MOST SHORTHANDED GOALS ALLOWED

- SEASON

20 - 1993-94
16 - 1997-98, 2010-11
13 - 1995-96

AT HOME

11 - 2010-11
6 - 1992-93, 1993-94, 1996-97, 1998-99,
2005-06, 2011-12

ON ROAD

12 - 1993-94
11 - 1997-98
9 - 2000-01

MOST PENALTY MINUTES - SEASON

1823 - 1997-98
1713 - 1999-00
1686 - 1996-97

AT HOME

990 - 1997-98
985 - 1996-97
845 - 1999-00

ON ROAD

878 - 1999-00
847 - 1995-96
833 - 1997-98

FEWEST PENALTY MINUTES - SEASON

577 - 2012-13 (lockout shortened season)
865 - 2011-12
891 - 2006-07

AT HOME

202 - 2012-13 (lockout shortened season)
407 - 2006-07
441 - 2011-12

ON ROAD

261 - 2012-13 (lockout shortened season)
424 - 2011-12
432 - 2005-06

MOST PENALTY MINUTES - GAME

97 - 4/4/98 in 1-4 loss vs. PIT
95 - 11/6/97 in 2-5 loss @ LA
89 - 10/12/02 in 5-1 win vs. CAR

AT HOME

97 - 4/4/98 in 1-4 loss vs. PIT
89 - 10/12/02 in 5-1 win vs. CAR
83 - 2 times, last - 3/21/98 in 5-1 win vs. FLA

ON ROAD

95 - 11/6/97 in 2-5 loss @ LA
79 - 1/4/93 in 0-7 loss @ VAN
68 - 2/12/97 in 2-5 loss @ FLA
68 - 2/10/00 in 4-5 OT loss @ NYI

MOST PENALTY MINUTES - PERIOD

75 - 4/4/98 in 1-4 loss vs. PIT (2nd period)
67 - 10/12/02 in 5-1 win vs. CAR (3rd period)
63 - 11/6/97 in 2-5 loss @ LA (3rd period)

AT HOME

75 - 4/4/98 in 1-4 loss vs. PIT (2nd period)
67 - 10/12/02 in 5-1 win vs. CAR (3rd period)
62 - 3/21/98 in 5-1 win vs. FLA (3rd period)

ON ROAD

63 - 11/6/97 in 2-5 loss @ LA (3rd period)
59 - 1/4/93 in 0-7 loss @ VAN (3rd period)
58 - 2/10/00 in 4-5 OT loss @ NYI (2nd period)

MOST OPPONENT PENALTY MINUTES

- SEASON

1736 - 1992-93
1662 - 1993-94
1608 - 1997-98

AT HOME

971 - 1993-94
964 - 1992-93
915 - 1997-98

ON ROAD

807 - 1999-00
750 - 1992-93
745 - 1995-96

FEWEST OPPONENT PENALTY MINUTES

- SEASON

836 - 2011-12
884 - 2007-08
959 - 2010-11

AT HOME

426 - 2011-12
497 - 2010-11
500 - 2006-07

ON ROAD

383 - 2007-08
410 - 2011-12
451 - 2001-02

MOST PENALTY MINUTES OPPONENT

- GAME

92 - 11/6/97 in 2-5 loss @ LAK
83 - 2 times, last - 3/21/98 in 5-1 win vs. FLA

AT HOME

83 - 3/21/98 in 5-1 win vs. FLA
83 - 4/1/93 in 3-5 loss vs. VAN
80 - 10/12/02 in 5-1 win vs. CAR

ON ROAD

92 - 11/6/97 in 2-5 loss @ LAK
75 - 1/4/93 in 0-7 loss @ VAN
58 - 12/14/95 in 0-4 loss @ PHI
58 - 4/1/00 in 3-3 tie @ FLA

MOST PENALTY MINUTES OPPONENT

- PERIOD

60 - 3/21/98 in 5-1 win vs. FLA (3rd period)
58 - 10/12/02 in 5-1 win vs. CAR (3rd period)
47 - 2 times, last - 4/1/00 in 3-3 tie @ FLA (2nd period)

AT HOME

60 - 3/21/98 in 5-1 win vs. FLA (3rd period)
58 - 10/12/02 in 5-1 win vs. CAR (3rd period)
46 - 1/21/93 in 1-6 loss vs. TOR (1st period)

ON ROAD

47 - 1/4/93 in 0-7 loss @ VAN (3rd period)
47 - 4/1/00 in 3-3 tie @ FLA (2nd period)
46 - 12/14/95 in 0-4 loss @ PHI (3rd period)

MOST PENALTY MINUTES BOTH TEAMS

- GAME

187 - 11/6/97 in 2-5 loss @ LAK (TB 95, LA 92)
169 - 10/12/02 in 5-1 win vs. CAR (TB 89, CAR 80)
166 - 3/21/98 in 5-1 win vs. FLA (TB 83, FLA 83)

AT HOME

169 - 10/12/02 in 5-1 win vs. CAR (TB 89, CAR 80)
166 - 3/21/98 in 5-1 win vs. FLA (TB 83, FLA 83)
152 - 4/1/93 in 3-5 loss vs. VAN (TB 69, VAN 83)

ON ROAD

187 - 11/6/97 in 2-5 loss @ LAK (TB 95, LA 92)
154 - 1/4/93 in 0-7 loss @ VAN (TB 79, VAN 75)
120 - 12/14/95 in 0-4 loss @ PHI (TB 62, PHI 58)
120 - 2/10/00 in 4-5 OT loss @ NYI (TB 68, NYI 52)

MOST PENALTY MINUTES BOTH TEAMS

- PERIOD

125 - 10/12/02 in 5-1 win vs. CAR (3rd period) (TB 67, CAR 58)
122 - 3/21/98 in 5-1 win vs. FLA (3rd period) (TB 62, FLA 60)
108 - 11/6/97 in 2-5 loss @ LAK (3rd period) (TB 63, LA 45)

AT HOME

125 - 10/12/02 in 5-1 win vs. CAR (3rd period) (TB 67, CAR 58)
122 - 3/21/98 in 5-1 win vs. FLA (3rd period) (TB 62, FLA 60)
104 - 2/15/97 in 4-1 win vs. WAS (3rd period) (TB 59, WAS 45)

ON ROAD

108 - 11/6/97 in 2-5 loss @ LAK (3rd period) (TB 63, LA 45)
106 - 1/4/93 in 0-7 loss @ VAN (3rd period) (TB 58, VAN 47)
98 - 2/10/00 in 4-5 OT loss @ NYI (2nd period) (TB 58, PHI 40)

SHOTS

MOST SHOTS - SEASON

2605 - 2010-11
2594 - 2005-06
2574 - 1996-97

AT HOME

1376 - 1992-93
1368 - 2010-11
1338 - 1995-96

ON ROAD

1266 - 2005-06
1246 - 1996-97
1237 - 2010-11

MOST SHOTS - GAME

52 - 11/18/08 in 3-4 shootout loss vs. FLA
51 - 1/17/04 in 1-2 loss @ FLA

AT HOME

52 - 11/18/08 in 3-4 shootout loss vs. FLA
50 - 1/24/06 in 3-2 loss vs. FLA
50 - 11/28/06 in 2-5 loss vs. WSH

ON ROAD

51 - 1/17/04 in 1-2 loss @ FLA
49 - 1/16/10 in 2-5 loss @ FLA

MOST SHOTS - PERIOD

25 - 4/1/06 in 2-4 loss @ FLA (3rd period)
25 - 11/28/06 in 2-5 loss vs. WSH (3rd period)
25 - 10/8/09 in 3-4 shootout loss vs. NJD (2nd period)
24 - 3 times, last - 12/28/09 in 2-1 win vs. BOS (2nd period)

AT HOME

25 - 11/28/06 in 2-5 loss vs. WSH (3rd period)
25 - 10/8/09 in 3-4 SOL vs. NJD (2nd period)
24 - 2 times, last - 12/28/09 in 2-1 win vs. BOS (2nd period)

ON ROAD

25 - 4/1/06 in 2-4 loss @ FLA (3rd period)
24 - 12/20/08 in 3-4 loss @ ATL (3rd Period)

MOST SHOTS OPPONENTS - SEASON

2701 - 2008-09
2633 - 1998-99
2575 - 2009-10

AT HOME

1375 - 2008-09
1305 - 2009-10
1251 - 1998-99, 1996-97

ON ROAD

1382 - 1998-99
1371 - 2000-01
1329 - 2011-12

MOST SHOTS OPPONENT - GAME

50 - 3/25/10 in 5-3 win at BOS
50 - 2/16/12 in 6-5 OT win vs. SJS
49 - 2/17/09 in 3-5 loss vs. CHI

AT HOME

50 - 2/16/12 in 6-5 OT win vs. SJS
49 - 2/17/09 in 3-5 loss vs. CHI
48 - 3/15/97 in 2-5 loss vs. VAN

ON ROAD

50 - 3/25/10 in 5-3 win at BOS
48 - 4 times, last - 4/9/06 in 3-6 loss @ FLA

MOST SHOTS OPPONENT - PERIOD

25 - 2/3/99 in 1-10 loss @ WAS (2nd period)
23 - 3 times, last - 4/6/10 in 5-8 loss vs. CAR (1st period)

AT HOME

23 - 4/6/10 in 5-8 loss vs. CAR (1st period)
21 - 2/11/10 in 4-5 loss vs. BOS (1st period)
20 - 5 times, last - 1/27/09 in 5-3 win vs. MTL

ON ROAD

25 - 2/3/99 in 1-10 loss @ WAS (2nd period)
23 - 12/6/97 in 2-4 loss @ NJ (1st period)
23 - 4/9/06 in 3-6 loss @ FLA (2nd period)

MOST SHOTS BOTH TEAMS - GAME

89 - 4/26/95 in 4-6 loss @ NYR (TB 41, NYR 48)
88 - 11/18/08 in 2-4 shootout loss vs. FLA (TBL 52, FLA 36)
87 - 3/15/97 in 2-5 loss vs. VAN (TB 39, VAN 48)

AT HOME

88 - 11/18/08 in 2-4 shootout loss vs. FLA (TBL 52, FLA 36)
87 - 3/15/97 in 2-5 loss vs. VAN (TB 39, VAN 48)
85 - 11/27/95 in 2-0 win vs. LA (TB 40, LA 45)

ON ROAD

89 - 4/26/95 in 4-6 loss @ NYR (TB 41, NYR 48)
82 - 11/4/96 in 5-3 win @ NYR (TB 38, NYR 44)
81 - 2 times, last - 3/9/99 in 1-6 loss @ TOR (TB 40, TOR 41)

MOST SHOTS BOTH TEAMS - PERIOD

36 - 2/16/08 in 2-3 loss vs. WSH (2nd period) (TBL 24, WSH 12)
35 - 3/27/93 in 3-8 loss vs. DET (3rd period) (TBL 18, DET 17)

AT HOME

36 - 2/16/08 in 2-3 loss vs. WSH (2nd period) (TBL 24, WSH 12)
35 - 3/27/93 in 3-8 loss vs. DET (3rd period) (TBL 18, DET 17)
34 - 4 times, last - 2/11/10 in 4-5 loss vs. BOS (1st period) (TBL 13, BOS 21)

ON ROAD

34 - 3x, last - 12/21/11 in 2-7 loss @ SJS (2nd period) (TBL 15, SJS 19)
33 - 4 times, last - 11/28/08 in 2-4 loss @ MIN (3rd period) (TBL 19, MIN 14)

FEWEST SHOTS - SEASON

1280 - 1994-95
1323 - 2012-13 (lockout shortened season)
2014 - 2000-01

AT HOME

652 - 1994-95
652 - 2012-13 (lockout shortened season)
1035 - 2000-01

ON ROAD

652 - 1994-95
671 - 2012-13 (lockout shortened season)
979 - 2000-01

FEWEST SHOTS - GAME

11 - 12/18/93 in 3-5 loss vs. BOS
11 - 12/4/01 in 1-1 tie @ NJD
12 - 12/10/97 in 0-3 loss @ DAL

AT HOME

11 - 12/18/93 in 3-5 loss vs. BOS
15 - 3 times, last - 3/8/01 in 1-0 win vs. CAR

ON ROAD

11 - 12/4/01 in 1-1 tie @ NJD
12 - 12/10/97 in 0-3 loss @ DAL
13 - 3 times, last - 3/12/13 in 3-2 win @ FLA

FEWEST SHOTS - PERIOD

0 - 11/22/99 in 4-1 win vs. PHI (2nd period)
0 - 12/2/99 in 1-3 loss @ PHX (2nd period)
1 - 11 times, last - 3/22/12 in 3-2 SO win vs. EDM (3rd period)

AT HOME

0 - 11/22/99 in 4-1 win vs. PHI (2nd period)
1 - 5 times, last - 3/22/12 in 3-2 SO win vs. EDM (3rd period)

ON ROAD

0 - 12/2/99 in 1-3 loss @ PHO (2nd period)
1 - 6 times, last - 2/20/09 in 1-4 loss @ CAR (1st period)

FEWEST SHOTS OPPONENT - SEASON

1325 - 1994-95
1451 - 2012-13 (lockout shortened season)
2085 - 2003-04

AT HOME

671 - 1994-95
1016 - 2003-04
697 - 2012-13 (lockout shortened season)

ON ROAD

654 - 1994-95
754 - 2012-13 (lockout shortened season)
1069 - 2003-04

FEWEST SHOTS OPPONENT - GAME

11 - 12/30/93 in 3-0 win @ OTT
11 - 10/5/06 in 3-2 shootout win @ ATL
13 - 1/23/04 in 3-1 win @ PIT
13 - 12/30/06 in 3-1 win vs. MTL

AT HOME

13 - 12/30/06 in 3-1 win vs. MTL
14 - 3x, last: 3/26/13 in 2-1 win vs. BUF

ON ROAD

11 - 12/30/93 in 3-0 win @ OTT
11 - 10/5/06 in 3-2 SO win @ ATL
13 - 1/23/04 in 3-1 win @ PIT

FEWEST SHOTS OPPONENT - PERIOD

0 - 2/15/94 in 1-2 loss @ NYI (3rd period)
0 - 12/2/00 in 3-0 win vs. DET (1st period)
1 - 8 times, last - 12/10/10 in 3-4 shootout loss @ EDM (3rd period)

AT HOME

0 - 12/2/00 in 3-0 win vs. DET (1st period)
1 - 4 times, last - 11/24/07 in 2-3 loss vs. NJ (3rd period)

ON ROAD

0 - 2/15/94 in 1-2 loss @ NYI (3rd period)
1 - 4 times, last - 12/10/10 in 3-4 shootout loss @ EDM (3rd period)

FEWEST SHOTS BOTH TEAMS - GAME

33 - 2/20/95 in 1-3 loss vs. NYR (TBL 15, NYR 18)
34 - 3/17/99 in 0-2 loss vs. PIT (TBL 16, PIT 18)
35 - 3/8/01 in 1-0 win vs. CAR (TBL 15, CAR 20)

AT HOME

33 - 2/20/95 in 1-3 loss vs. NYR (TBL 15, NYR 18)
34 - 3/17/99 in 0-2 loss vs. PIT (TBL 16, PIT 18)
35 - 3/8/01 in 1-0 win vs. CAR (TBL 15, CAR 20)

ON ROAD

36 - 3 times, last - 11/12/10 in 1-5 loss @ PIT (TBL 16, PIT 20)
37 - 2/2/04 in 2-1 win @ PHI (TBL 18, PHI 19)
37 - 10/5/06 in 3-2 shootout win @ ATL (TBL 26, ATL 11)

FEWEST SHOTS BOTH TEAMS - PERIOD

6 - 11/24/95 in 2-1 win @ WSH (3rd period, TBL 4, WAS 2)
6 - 3/6/07 in 1-5 loss @ VAN (1st period, TBL 2, VAN 4)
7 - 6 times, last - 3/7/11 in 1-2 shootout loss vs. WSH (3rd period, TBL 4, WSH 3)

AT HOME

7 - 3 times, last - 3/7/11 in 1-2 shootout loss vs. WSH (3rd period, TBL 4, WSH 3)
8 - 7 times, last - 3/26/13 in 2-1 win vs. BUF (1st period, TBL 4, BUF, 4)

ON ROAD

6 - 11/24/95 in 2-1 win @ WSH (3rd period, TBL 4, WSH 2)
6 - 3/6/07 in 1-5 loss @ VAN (1st period, TBL 2, VAN 4)
7 - 3 times, last - 2/10/01 in 2-6 loss @ BOS (3rd period, TBL 1, BOS 8)

2013-2014 MEDIA GUIDE

 BE THE **THUNDER**



PLAYOFF HISTORY

ALL-TIME PLAYOFF SCORING

ALL-TIME PLAYOFF SERIES: 12 (1995-96, 2002-03, 2003-04, 2005-06, 2006-07, 2010-11)

ALL-TIME PLAYOFF RECORD: 37-32 (.536)

ALL-TIME PLAYOFF SCORING

PLAYER	GP	G	A	PTS	+/-	PIM	PP	SH	GW	OT	S
MARTIN ST. LOUIS	63	33	35	68	7	28	10	3	8	3	165
Vincent Lecavalier	63	24	28	52	6	80	8	0	5	2	211
Brad Richards	45	18	29	47	-7	28	9	0	7	1	170
Dan Boyle	45	3	19	22	6	30	1	0	0	0	71
Fredrik Modin	39	10	11	21	3	34	3	0	2	0	88
Dave Andreychuk	34	4	16	20	-3	24	1	0	1	0	55
TEDDY PURCELL	18	6	11	17	4	2	1	0	1	0	46
Ruslan Fedotenko	42	12	9	15	-11	40	5	0	3	0	72
Steve Downie	17	2	12	14	7	40	0	0	1	0	27
STEVEN STAMKOS	18	6	7	13	-5	6	3	0	1	0	46
Vaclav Prospal	22	5	8	13	0	12	2	0	1	0	48
Simon Gagne	15	5	7	12	6	4	0	0	1	0	21
Sean Bergenheim	16	9	2	11	2	8	0	0	1	0	46
Dominic Moore	18	3	8	11	-3	18	1	0	0	0	26
Pavel Kubina	46	3	6	9	-8	98	3	0	0	0	59
Paul Ranger	11	2	5	7	3	4	1	0	0	0	19
ERIC BREWER	18	1	6	7	-3	14	0	0	0	0	26
Darryll Sydor	28	0	7	7	-7	9	0	0	0	0	30
RYAN MALONE	18	3	3	6	-3	24	1	0	1	0	33
John Cullen	5	3	3	6	4	0	0	1	0	0	6
Tim Taylor	45	2	4	6	-3	39	0	0	0	0	51
VICTOR HEDMAN	18	0	6	6	0	8	0	0	0	0	24
Rob Zamuner	6	2	3	5	-1	10	0	1	0	0	10
Adam Hall	18	1	4	5	-2	8	0	0	0	0	17
Filip Kuba	6	1	4	5	-1	4	0	1	0	0	13
Cory Sarich	45	0	5	5	2	37	0	0	0	0	55
Alex Selivanov	6	2	2	4	2	6	0	0	1	1	22
NATE THOMPSON	18	1	3	4	3	4	0	0	0	0	26
Dmitry Afanasev	28	1	3	4	-4	8	0	0	0	0	39
Jassen Cullimore	22	1	3	4	5	10	0	0	0	0	19
Andre Roy	32	1	3	4	3	80	0	0	1	0	23
Chris Dingman	36	2	1	3	2	86	0	0	0	0	32
M.A. Bergeron	18	2	1	3	-2	9	2	0	1	0	24
Brett Clark	18	1	2	3	1	8	0	0	0	0	17
MATTIAS OLUND	18	1	2	3	5	8	0	1	0	0	9
Eric Perrin	18	1	2	3	-4	8	0	0	0	0	17
Brian Bradley	5	0	3	3	-5	6	0	0	0	0	7
Brad Lukowich	27	0	3	3	2	8	0	0	0	0	11
Petr Klima	4	2	0	2	0	14	2	0	0	0	9
Brian Bellows	6	2	0	2	-2	4	0	0	1	1	19
Mike Lundin	11	0	2	2	3	2	0	0	0	0	9
Mikael Andersson	6	1	1	2	0	0	0	0	0	0	4
Shawn Burr	6	0	2	2	0	8	0	0	0	0	5
Chris Gratton	6	0	2	2	-3	27	0	0	0	0	4
Ben Clymer	16	0	2	2	-2	6	0	0	0	0	13
Stan Neckar	9	0	2	2	1	2	0	0	0	0	5
Evgeny Artyukhin	5	1	0	1	1	6	0	0	0	0	10
Jason Wiemer	6	1	0	1	-3	28	1	0	0	0	11
Nikita Alexeev	11	1	0	1	-3	0	0	0	0	0	13
Nolan Pratt	35	0	1	1	-3	20	0	0	0	0	18
Martin Cibak	11	0	1	1	-1	0	0	0	0	0	5
Jason Ward	6	0	1	1	-6	6	0	0	0	0	9
Bill Houlder	6	0	1	1	0	4	0	0	0	0	8
David Shaw	6	0	1	1	-4	4	0	0	0	0	9
Randy Jones	5	0	1	1	1	2	0	0	0	0	1
Roman Hamrlik	5	0	1	1	-1	4	0	0	0	0	10
Ryan Craig	11	0	0	0	-4	22	0	0	0	0	11
Brian Jones	7	0	0	0	-1	2	0	0	0	0	5
DANA TYRELL	7	0	0	0	-3	2	0	0	0	0	4
Alexander Svito	7	0	0	0	-2	6	0	0	0	0	3
Shane O'Brien	6	0	0	0	-4	12	0	0	0	0	3
Andreas Karlsson	6	0	0	0	-1	0	0	0	0	0	5
Nick Tarnasky	6	0	0	0	-1	10	0	0	0	0	3
Michel Petit	6	0	0	0	-3	20	0	0	0	0	7
Cory Cross	6	0	0	0	-4	22	0	0	0	0	6
Aaron Gavey	6	0	0	0	-3	4	0	0	0	0	5
Paul Ysebaert	5	0	0	0	-6	0	0	0	0	0	4
Igor Ulanov	5	0	0	0	-1	15	0	0	0	0	2
Rudy Poeschek	3	0	0	0	0	12	0	0	0	0	2
Rob DiMaio	2	0	0	0	-1	0	0	0	0	0	1
Janne Laukkanen	2	0	0	0	1	2	0	0	0	0	1
John Tucker	2	0	0	0	-1	2	0	0	0	0	0
Patrick Poulin	2	0	0	0	0	0	0	0	0	0	0
Doug Janik	1	0	0	0	0	0	0	0	0	0	0
Mattias Ritola	1	0	0	0	0	0	0	0	0	0	0

GOALTENDERS

GOALTENDER	GP	MIN	GAA	W	L	SO	GA	SA	SPCT
Mike Smith	3	120	1.00	1	1	0	2	48	.958
Nikolai Khabibulin	33	2045	1.94	21	12	5	66	897	.926
Dwayne Roloson	17	982	2.51	10	6	1	41	541	.924
John Holmqvist	6	370	2.92	2	4	0	18	163	.883
John Grahame	6	334	2.42	1	3	0	19	163	.883
Jeff Reese	5	198	3.64	1	1	0	12	100	.880
Sean Burke	3	109	3.85	0	1	0	7	57	.877
Daren Puppa	4	173	4.86	1	3	0	26	186	.837



BE THE THUNDER™

PLAYOFF FIRSTS



GAME	April 16, 1996 at Philadelphia (Eastern Conference Quarterfinals)
HOME VICTORY	April 21, 1996 vs. Philadelphia, 5-4 in Overtime
ROAD VICTORY	April 18, 1996 at Philadelphia, 2-1 in Overtime
HOME LOSS	April 23, 1996 vs. Philadelphia, 4-1
ROAD LOSS	April 16, 1996 at Philadelphia, 7-3
LINEUP	April 16, 1996 at Philadelphia, Game One (Starters in Bold)
GOALIES:	Daren Puppa and Jeff Reese
DEFENSEMEN:	Cory Cross, Roman Hamrlik, Bill Houlder, Michel Petit, Rudy Poeschek, David Shaw
FORWARDS:	Mikael Andersson, Brian Bellows, Brian Bradley, Shawn Burr, John Cullen, Aaron Gavey, Chris Gratton, Alex Selivanov, John Tucker, Jason Wiemer, Paul Ysebaert, Rob Zamuner
HOME GOAL	Petr Klima, at 2:52 of 1st Period, April 21, 1996 vs. Philadelphia
HOME ASSISTS	John Cullen and Chris Gratton, 2:52 of 1st Period, April 21, 1996 vs. Philadelphia
ROAD GOAL	Jason Wiemer, at 15:08 of 2nd Period, April 16, 1996 at Philadelphia
ROAD ASSISTS	David Shaw and Brian Bradley, 15:08 of 2nd Period, April 16, 1996 at Philadelphia
HOME POWER-PLAY GOAL	Petr Klima, at 2:52 of 1st Period, April 21, 1996 vs. Philadelphia
ROAD POWER-PLAY GOAL	Jason Wiemer, at 15:08 of 2nd Period, April 16, 1996 at Philadelphia
HOME SHORTHANDED GOAL	Rob Zamuner, at 2:56 of 2nd Period, April 21, 1996 vs. Philadelphia
ROAD SHORTHANDED GOAL	John Cullen, at 17:59 of 3rd Period, April 25, 1996 at Philadelphia
HOME GAME-WINNING GOAL	Alexander Selivanov, at 2:04 of 1st OT, April 21, 1996 vs. Philadelphia
ROAD GAME-WINNING GOAL	Brian Bellows, at 9:05 of Overtime, April 18, 1996 at Philadelphia
HOME OVERTIME GOAL	Alexander Selivanov, at 2:04 of 1st OT, April 21, 1996 vs. Philadelphia

ROAD OVERTIME GOAL	Brian Bellows, at 9:05 of Overtime, April 18, 1996 at Philadelphia
HOME EMPTY NET GOAL	Tim Taylor, at 19:45 of the 3rd period, May 18, 2004 vs. Philadelphia
ROAD EMPTY NET GOAL	Martin St. Louis, at 19:50 of the 3rd period, April 12, 2004 at New York Islanders
HOME PENALTY SHOT	Have yet to attempt one
ROAD PENALTY SHOT	Have yet to attempt one
HOME PENALTY SHOT FACED	Chris Conner at 9:10 of 2nd Period, April 25, 2011 vs. Pittsburgh (unsuccessful vs. Roloson)
ROAD PENALTY SHOT FACED	Dainius Zubrus at 11:34 of 1st Period, April 15, 2003 at Washington (unsuccessful vs. Khabibulin)
HOME PENALTY	Shawn Burr at 4:30 of 1st Period, April 21st, 1996 vs. Philadelphia (Interference)
ROAD PENALTY	Bill Houlder, at 5:52 of 1st Period, April 16, 1996 at Philadelphia (Obstruction Interference)
HOME POWER-PLAY ATTEMPT	1:42 of 1st Period (Roughing on Eric Lindros), April 21, 1996 vs. Philadelphia
ROAD POWER-PLAY ATTEMPT	8:52 of 1st Period (Cross-Checking on Shjon Podein), April 16, 1996 at Philadelphia
HOME MULTI-GOAL GAME	Rob Zamuner, (2G), April 21, 1996 vs. Philadelphia
ROAD MULTI-GOAL GAME	Vincent Lecavalier, (2G), April 15, 2003 at Washington
HOME MULTI-ASSIST GAME	Brian Bradley, (2A), April 21, 1996 vs. Philadelphia
ROAD MULTI-ASSIST GAME	Martin St. Louis, (2A), April 15, 2003 at Washington
HOME MULTI-POINT GAME	Rob Zamuner, (2G), April 21, 1996 vs. Philadelphia
ROAD MULTI-POINT GAME	John Cullen, (1G, 1A), April 16, 1996 at Philadelphia
HOME GOAL ALLOWED	Jeff Reese, by Joel Otto at 10:30 of 1st Period, April 21, 1996 vs. Philadelphia
ROAD GOAL ALLOWED	Daren Puppa, by Dale Hawerchuk at 0:55 of 1st Period, April 16, 1996 at Philadelphia
HOME GOALTENDER WIN	Jeff Reese, 5-4 in Overtime, April 21, 1996 vs. Philadelphia
ROAD GOALTENDER WIN	Daren Puppa, 2-1 in Overtime, April 18, 1996 at Philadelphia
HOME GOALTENDER LOSS	Jeff Reese, 4-1 April 23rd, 1996 vs. Philadelphia
ROAD GOALTENDER LOSS	Daren Puppa, 7-3 April 16, 1996 at Philadelphia

PLAYOFF RESULTS



1996 PLAYOFF RESULTS

EASTERN CONFERENCE QUARTER-FINAL

GM	DATE	OPPONENT	RESULT	SERIES	GWG	ATTENDANCE
1	4/16	at Philadelphia	L, 3-7	0-1	LeClair	17,380
2	4/18	at Philadelphia	W, 2-1 OT	1-1	Bellows	17,380
3	4/21	Philadelphia	W, 5-4 OT	2-1	Selivanov	25,945
4	4/23	Philadelphia	L, 1-4	2-2	Otto	28,183
5	4/25	at Philadelphia	L, 1-4	2-3	Podein	17,380
6	4/27	Philadelphia	L, 1-6	2-4	Antoski	27,189

2003 PLAYOFF RESULTS

EASTERN CONFERENCE QUARTER-FINAL

GM	DATE	OPPONENT	RESULT	SERIES	GWG	ATTENDANCE
1	4/10	Washington	L, 0-3	0-1	Lang	20,214
2	4/12	Washington	L, 3-6	0-2	Nylander	20,053
3	4/15	at Washington	W, 4-3 OT	1-2	Lecavalier	17,279
4	4/16	at Washington	W, 3-1	2-2	St. Louis	15,576
5	4/18	Washington	W, 2-1	3-2	St. Louis	21,324
6	4/20	at Washington	W, 2-1 3OT	4-2	St. Louis	15,269

EASTERN CONFERENCE SEMIFINAL

GM	DATE	OPPONENT	RESULT	SERIES	GWG	ATTENDANCE
1	4/24	at New Jersey	L, 0-3	0-1	Langenbrunner	15,568
2	4/26	at New Jersey	L, 2-3 OT	0-2	Langenbrunner	17,732
3	4/28	New Jersey	W, 4-3	1-2	Andreychuk	19,854
4	4/30	New Jersey	L, 1-3	1-3	Elias	21,222
5	5/2	at New Jersey	L, 1-2 3OT	1-4	Marshall	18,612

2004 PLAYOFF RESULTS

EASTERN CONFERENCE QUARTER-FINAL

GM	DATE	OPPONENT	RESULT	SERIES	GWG	ATTENDANCE
1	4/8	New York Islanders	W, 3-0	1-0	Roy	18,536
2	4/10	New York	L, 0-3	1-1	Niinmaa	19,982
3	4/12	at New York	W, 3-0	2-1	Richards	16,234
4	4/14	at New York	W, 3-0	3-1	St. Louis	16,234
5	4/16	New York	W, 3-2 OT	4-1	St. Louis	20,927

EASTERN CONFERENCE SEMIFINAL

GM	DATE	OPPONENT	RESULT	SERIES	GWG	ATTENDANCE
1	4/23	Montreal	W, 4-0	1-0	Fedotenko	18,904
2	4/25	Montreal	W, 3-1	2-0	Modin	19,435
3	4/27	at Montreal	W, 4-3 OT	3-0	Richards	21,273
4	4/29	at Montreal	W, 3-1	4-0	Richards	21,273

EASTERN CONFERENCE FINAL

GM	DATE	OPPONENT	RESULT	SERIES	GWG	ATTENDANCE
1	5/8	Philadelphia	W, 3-1	1-0	Richards	21,425
2	5/10	Philadelphia	L, 2-6	1-1	Kapanen	21,314
3	5/13	at Philadelphia	W, 4-1	2-1	Fedotenko	19,897
4	5/15	at Philadelphia	L, 2-3	2-2	Primeau	19,872
5	5/18	Philadelphia	W, 4-2	3-2	Richards	21,517
6	5/20	at Philadelphia	L, 4-5 OT	3-3	Gagne	19,910
7	5/22	Philadelphia	W, 2-1	4-3	Modin	22,117

STANLEY CUP FINAL

GM	DATE	OPPONENT	RESULT	SERIES	GWG	ATTENDANCE
1	5/25	Calgary	L, 1-4	0-1	Iginla	21,674
2	5/27	Calgary	W, 4-1	1-1	Richards	22,222
3	5/29	at Calgary	L, 0-3	1-2	Simon	19,221
4	5/31	at Calgary	W, 1-0	2-2	Richards	19,221
5	6/3	Calgary	L, 2-3 OT	2-3	Saprykin	22,426
6	6/5	at Calgary	W, 3-2 2OT	3-3	St. Louis	19,221
7	6/7	Calgary	W, 2-1	4-3	Fedotenko	22,717



BE THE THUNDER™

2006 PLAYOFF RESULTS

EASTERN CONFERENCE QUARTER-FINAL

GM	DATE	OPPONENT	RESULT	SERIES	GWG	ATTENDANCE
1	4/21	at Ottawa	L, 1-4	0-1	Spezza	19,660
2	4/23	at Ottawa	W, 4-3	1-1	St. Louis	19,745
3	4/25	Ottawa	L, 4-8	1-2	Vermette	20,815
4	4/27	Ottawa	L, 2-5	1-3	Heatley	20,682
5	4/29	at Ottawa	L, 2-3	1-4	Havlat	20,004

2007 PLAYOFF RESULTS

EASTERN CONFERENCE QUARTER-FINAL

GM	DATE	OPPONENT	RESULT	SERIES	GWG	ATTENDANCE
1	4/12	at New Jersey	L, 3-5	0-1	Parise	14,495
2	4/14	at New Jersey	W, 3-2	1-1	Lecavalier	18,231
3	4/16	vs. New Jersey	W, 3-2	2-1	Prospal	20,219
4	4/18	vs. New Jersey	L, 3-4 OT	2-2	Gomez	20,940
5	4/20	at New Jersey	L, 0-3	2-3	Greene	18,096
6	4/22	vs. New Jersey	L, 2-3	2-4	Gionta	20,019

2011 PLAYOFF RESULTS

EASTERN CONFERENCE QUARTER-FINAL

GM	DATE	OPPONENT	RESULT	SERIES	GWG	ATTENDANCE
1	4/13	at Pittsburgh	L, 0-3	0-1	Kovalev	18,390
2	4/15	at Pittsburgh	W, 5-1	1-1	Lecavalier	18,507
3	4/18	vs. Pittsburgh	L, 2-3	1-2	Kennedy	20,545
4	4/20	vs. Pittsburgh	L, 2-3 2OT	1-3	Neal	20,326
5	4/23	at Pittsburgh	W, 8-2	2-3	Lecavalier	18,535
6	4/25	vs. Pittsburgh	W, 4-2	3-3	Downie	20,309
7	4/27	at Pittsburgh	W, 1-0	4-3	Bergerheim	18,507

EASTERN CONFERENCE SEMIFINAL

GM	DATE	OPPONENT	RESULT	SERIES	GWG	ATTENDANCE
1	4/29	at Washington	W, 4-2	1-0	Stamkos	18,398
2	5/1	at Washington	W, 3-2 OT	2-0	Lecavalier	18,398
3	5/3	vs. Washington	W, 4-3	3-0	Malone	20,613
4	5/4	vs. Washington	W, 5-3	4-0	Bergeron	20,835

EASTERN CONFERENCE FINAL

GM	DATE	OPPONENT	RESULT	SERIES	GWG	ATTENDANCE
1	5/14	at Boston	W, 5-2	1-0	Purcell	17,565
2	5/17	at Boston	L, 5-6	1-1	Ryder	17,565
3	5/19	vs. Boston	L, 0-2	1-2	Krejci	21,027
4	5/21	vs. Boston	W, 5-3	2-2	Gagne	21,216
5	5/23	at Boston	L, 1-3	2-3	Marchand	17,565
6	5/25	vs. Boston	W, 5-4	3-3	St. Louis	21,426
7	5/27	at Boston	L, 0-1	3-4	Horton	17,565



TEAM PLAYOFF RECORDS



GAME

MOST

GOALS FOR, AT HOME

5 - Multiple Times, most recently May 25, 2011 vs. Boston (5-4)

GOALS FOR, ON ROAD

8 - April 23, 2011 (8-2) at Pittsburgh

GOALS AGAINST, AT HOME

8 - April 25, 2006 (4-8) vs. Ottawa

GOALS AGAINST, ON ROAD

7 - April 16, 1996 (7-3) at Philadelphia

GOALS BY BOTH TEAMS

12 - April 25, 2006 (OTT 8, TB 4) vs. Ottawa

POINTS FOR, AT HOME

14 - May 25, 2011 (5G, 9A) vs. Boston

POINTS FOR, ON ROAD

24 - April 23, 2011 (8G, 16A) at Pittsburgh

POINTS AGAINST, AT HOME

22 - April 25, 2006 (8G, 14A) vs. Philadelphia

POINTS AGAINST, ON ROAD

19 - April 16, 1996 (7G, 12A) vs. Philadelphia

POWER PLAY GOALS FOR, AT HOME

3 - Multiple Times, most recently May 25, 2011 vs. Boston

POWER PLAY GOALS FOR, ON ROAD

4 - April 23, 2011 at Pittsburgh

POWER PLAY GOALS BY BOTH TEAMS

6 - April 25, 2006 vs. Ottawa (TB 3, OTT 3)

POWER PLAY GOALS AGAINST, AT HOME

3 - April 12, 2003 vs. Washington

April 25, 2006 vs. Ottawa

POWER PLAY GOALS AGAINST, ON ROAD

3 - April 15, 1996 at Philadelphia

POWER PLAY ATTEMPTS FOR, AT HOME

11 - April 25, 2006 vs. Ottawa (3-11)

POWER PLAY ATTEMPTS FOR, ON ROAD

9 - April 25, 1996 at Philadelphia (0-9)

April 21, 2006 at Ottawa (1-9)

POWER PLAY ATTEMPTS AGAINST, AT HOME

7 - Multiple times, most recently April 18, 2007 vs. New Jersey (1-7)

POWER PLAY ATTEMPTS AGAINST, ON ROAD

13 - April 25, 1996 at Philadelphia (3-13)

SHORTHANDED GOALS FOR, AT HOME

1 - April 21, 1996 vs. Philadelphia

SHORTHANDED GOALS FOR, ON ROAD

1 - Accomplished nine times, most recently April 15, 2011 at Pittsburgh (17:55, 3rd)

SHORTHANDED GOALS AGAINST, AT HOME

1 - Multiple Times, most recently May 21, 2011 vs. Boston (Bergeron)

SHORTHANDED GOALS AGAINST, ON ROAD

1 - May 15, 2004 @ Philadelphia (Primeau)

April 21, 2006 @ Ottawa (Fisher)

SHOTS FOR, AT HOME

43 - April 12, 2003 vs. Washington

SHOTS FOR, ON ROAD

46 - April 20, 2003 at Washington (3 OT)

SHOTS AGAINST, AT HOME

53 - April 20, 2011 vs. Pittsburgh

SHOTS AGAINST, ON ROAD

61 - April 20, 2003 at Washington (3 OT)

SHOTS BY BOTH TEAMS

107 - April 20, 2003 at Washington (3 OT, WSH 61, TB 46)

PENALTY MINUTES FOR, AT HOME

79 - April 25, 2006 vs. Ottawa

PENALTY MINUTES FOR, ON ROAD

79 - April 25, 1996 at Philadelphia

PENALTY MINUTES AGAINST, AT HOME

60 - April 25, 2006 vs. Ottawa

PENALTY MINUTES AGAINST, ON ROAD

67 - May 27, 2004 @ Calgary

PENALTY MINUTES BY BOTH TEAMS

139 - April 25, 1996 at Philadelphia (PHI 60, TB 79)

April 25, 2006 vs. Ottawa (OTT 60, TB 79)

FEWEST

GOALS BY BOTH TEAMS

1 - Multiple times, most recently May 27, 2011 vs. Boston (0-1)

POINTS BY BOTH TEAMS

3 - Multiple teams, most recently May 27, 2011 vs. Boston (0-1)

SHOTS FOR, AT HOME

15 - June 7, 2004 vs. Calgary

SHOTS FOR, ON ROAD

15 - April 24, 2003 at New Jersey

SHOTS AGAINST, AT HOME

17 - June 7, 2004 vs. Calgary

SHOTS AGAINST, ON ROAD

14 - April 20, 2007 at New Jersey

SHOTS BY BOTH TEAMS

32 - June 7, 2004 vs. Calgary



BE THE THUNDER™

MOST**GOALS FOR**

3 - Multiple times, most recently May 21, 2011 vs. Boston

GOALS AGAINST

5 - May 17, 2011 at Boston (2nd period)

SHOTS FOR, AT HOME

18 - Multiple times, most recently April 25, 2006 vs. Ottawa (2nd period)

SHOTS FOR, ON ROAD

16 - April 21, 2006 at Ottawa (1st period)

SHOTS FOR IN OVERTIME

14 - April 20, 2003 at Washington (1st overtime)

SHOTS AGAINST, AT HOME

18 - April 20, 2011 vs. Pittsburgh (2nd period)

April 21, 1996 vs. Philadelphia (2nd period)

SHOTS AGAINST, ON ROAD

18 - Multiple times, most recently May 17, 2011 at Boston (1st period)

SHOTS AGAINST IN OVERTIME

14 - April 20, 2003 at Washington (2nd overtime)

FEWEST**SHOTS FOR, AT HOME**

3 - April 18, 2003 vs. Washington (1st period)

June 3, 2003 vs. Calgary (2nd period)

SHOTS FOR, ON ROAD

3 - Multiple times, most recently May 1, 2011 at Washington (2nd period)

SHOTS AGAINST, AT HOME

3 - June 7, 2004 vs. Calgary (1st period)

SHOTS AGAINST, ON ROAD

2 - Multiple times, most recently April 20, 2007 at New Jersey (3rd period)

SHOTS FOR IN OVERTIME

1 - Multiple times, most recently April 20, 2011 vs. Pittsburgh (2nd Overtime)

SHOTS AGAINST IN OVERTIME

0 - Multiple times, most recently June 5, 2004 at Calgary (2nd Overtime)

MISCELLANEOUS**LARGEST MARGIN OF VICTORY, AT HOME**

4 - April 23, 2004 vs. Montreal (4-0)

LARGEST MARGIN OF VICTORY, ON ROAD

6 - April 23, 2011 at Pittsburgh (8-2)

LARGEST MARGIN OF DEFEAT, AT HOME

5 - April 27, 1996 vs. Philadelphia (1-6)

LARGEST MARGIN OF DEFEAT, ON ROAD

4 - April 16, 1996 at Philadelphia (3-7)

FASTEST**GOAL FROM START OF GAME, FOR**

0:13 - Adam Hall, May 17, 2011 at Boston

GOAL FROM START OF GAME, AGAINST

0:55 - Dale Hawerchuk, April 16, 1996 at Philadelphia

GOAL FROM START OF 2ND PERIOD, FOR

0:24 - Brad Richards, May 18, 2004 vs. Philadelphia

GOAL FROM START OF 2ND PERIOD, AGAINST

0:39 - Pat Falloon, April 21, 1996 vs. Philadelphia

GOAL FROM START OF 3RD PERIOD, FOR

0:20 - Paul Ranger, April 25, 2006 vs. Ottawa

GOAL FROM START OF 3RD PERIOD, AGAINST

0:36 - Keith Primeau, May 13, 2004 at Philadelphia

GOAL FROM START OF OVERTIME, FOR

1:05 - Brad Richards, April 27, 2004 at Montreal

GOAL FROM START OF OVERTIME, AGAINST

2:09 - Jamie Langenbrunner, April 26, 2003 at New Jersey

2 GOALS FOR

0:19 - May 14, 2011 at Boston (Bergenheim at 11:15 and Clark at 11:34 of 1st period)

2 GOALS AGAINST

0:18 - April 13, 2011 at Pittsburgh (Kovalev at 6:05 and Asham at 6:23 of 3rd Period)

3 GOALS FOR

1:25 - May 14, 2011 at Boston (Bergenheim at 11:15, Clark at 11:34 and Purcell at 12:40 of the 1st period)

3 GOALS AGAINST

4:31 - April 21, 2006 (Havlat at 5:06, Spezza at 6:13 and Fisher at 9:37 of the 3rd period)

4 GOALS FOR

8:34 - April 23, 2011 at Pittsburgh (Gagne at 16:57 and Stamkos at 17:43 of 1st, and Lecavalier at 1:55 and Gagne at 5:31 of the 2nd period)

4 GOALS AGAINST

12:32 - May 17, 2011 at Boston (Horton at 13:58 of the 1st period, Seguin at 0:48, Krejci at 2:24 and Seguin at 6:30 of 2nd period)



INDIVIDUAL PLAYOFF RECORDS

SKATERS

GAMES PLAYED

MOST GAMES, SEASON

23 - Accomplished by several players

GOALS

MOST GOALS, PERIOD

2 - Multiple Players (Most Recently Teddy Purcell, May 21, 2011 vs. Boston)

MOST GOALS, GAME

2 - Multiple Players (Most Recently Teddy Purcell and Martin St. Louis, May 25, 2011 vs. Boston)

MOST GOALS, SERIES

6 - Ruslan Fedotenko (2004 ECF vs. PHI)

MOST GOALS, SEASON

12 - Brad Richards (2004)

Ruslan Fedotenko (2004)

MOST GOALS, CENTER, SERIES

5 - Vincent Lecavalier (2004 ECSF vs. MTL)

Vincent Lecavalier (2007 ECQF vs. NJ)

MOST GOALS, CENTER, SEASON

12 - Brad Richards (2004)

MOST GOALS, LEFT WING, SERIES

6 - Ruslan Fedotenko (2004 ECF vs. Philadelphia)

MOST GOALS, LEFT WING, SEASON

12 - Ruslan Fedotenko (2004)

MOST GOALS, RIGHT WING, SERIES

5 - Martin St. Louis (2003)

MOST GOALS, RIGHT WING, SEASON

10 - Martin St. Louis (2011)

MOST GOALS, DEFENSEMAN, SERIES

2 - Pavel Kubina (2011 ECQF)

Paul Ranger (2006 ECQF)

MOST GOALS, DEFENSEMAN, SEASON

2 - Multiple times, most recently Pavel Kubina and

Marc-Andre Bergeron (2011)

MOST POWER PLAY GOALS, SERIES

4 - Ruslan Fedotenko (2004 ECF vs. Philadelphia)

MOST POWER PLAY GOALS, SEASON

7 - Brad Richards (2004)

MOST SHORT-HANDED GOALS, SERIES

1 - Multiple Players, most recently Mattias Ohlund (2011 ECQF)

MOST SHORT-HANDED GOALS, SEASON

2 - Martin St. Louis (2003)

MOST GAME WINNING GOALS, SERIES

3 - Martin St. Louis (2003)

MOST GAME WINNING GOALS, SEASON

7 - Brad Richards (2004)

MOST OVERTIME GOALS, SERIES

1 - Multiple Players, most recently Vincent Lecavalier (2011 ECSF)

MOST OVERTIME GOALS, SEASON

2 - Martin St. Louis (2004)

ASSISTS

MOST ASSISTS, PERIOD

2 - Multiple Players, most recently Vincent Lecavalier,

May 17, 2011 at Boston

MOST ASSISTS, GAME

3 - Multiple Players, most recently Vincent Lecavalier,

May 17, 2011 at Boston

MOST ASSISTS, SERIES

6 - Multiple Players, most recently Vincent Lecavalier (2011 ECF vs. Boston)

MOST ASSISTS, SEASON

15 - Martin St. Louis (2004)

MOST ASSISTS, CENTER, SERIES

6 - Vincent Lecavalier (2011 ECF vs. Boston)



MOST ASSISTS, CENTER, SEASON

14 - Brad Richards (2004)

MOST ASSISTS, LEFT WING, SERIES

5 - Multiple Players, most recently Simon Gagne (2011 ECQF vs. Pittsburgh)

MOST ASSISTS, LEFT WING, SEASON

13 - Dave Andreychuk (2004)

MOST ASSISTS, RIGHT WING, SERIES

6 - Multiple Players, most recently Teddy Purcell

(2011 ECSF vs. Washington)

MOST ASSISTS, RIGHT WING, SEASON

15 - Martin St. Louis (2004)

MOST ASSISTS, DEFENSEMAN, SERIES

5 - Dan Boyle (2003 ECQF vs. Washington)

MOST ASSISTS, DEFENSEMAN, SEASON

8 - Dan Boyle (2004)

POINTS

MOST POINTS, PERIOD

2 - Multiple Players, most recently Martin St. Louis and Steven Stamkos, May 25, 2011 vs. Boston

MOST POINTS, GAME

4 - Vincent Lecavalier, May 17, 2011 at Boston (1g-3a-4p)

MOST POINTS, SERIES

9 - Multiple Players, most recently Brad Richards

(2004 SCF vs. Calgary, 4g-5a-9p)

MOST POINTS, SEASON

26 - Brad Richards (2004)

MOST POINTS, CENTER, SERIES

9 - Brad Richards (2004 SCF vs. Calgary, 4g-5a-9p)

MOST POINTS, CENTER, SEASON

26 - Brad Richards (2004, 12-14-26)

MOST POINTS, LEFT WING, SERIES

8 - Fredrik Modin (2004 ECQF vs. New York Islanders, 3-5-8)

MOST POINTS, LEFT WING, SEASON

19 - Fredrik Modin (2004, 8-11-19)

MOST POINTS, RIGHT WING, SERIES

9 - Martin St. Louis (2003 ECQF vs. Washington, 5g-4a-9p)

MOST POINTS, RIGHT WING, SEASON

24 - Martin St. Louis (2004, 9g-15a-24p)

MOST POINTS, DEFENSEMAN, SERIES

6 - Paul Ranger (2006 ECQF vs. Ottawa, 2g-4a-6p)

MOST POINTS, DEFENSEMAN, SEASON

10 - Dan Boyle (2004, 2g-8a-10p)



BE THE THUNDER™

SHOTS

MOST SHOTS, GAME

8 - Multiple Players, most recently Martin St. Louis,
May 1, 2011 at Washington

MOST SHOTS, SERIES

30 - Vincent Lecavalier, 2007 ECQF vs. New Jersey

MOST SHOTS, SEASON

88 - Brad Richards (2004)

PENALTIES

MOST PENALTY MINUTES, PERIOD

24 - Chris Dingman, May 27, 2004 vs. Calgary (3rd Period)

MOST PENALTY MINUTES, GAME

24 - Chris Dingman, May 27, 2004 vs. Calgary

MOST PENALTY MINUTES, SERIES

34 - Pavel Kubina (2004 ECF vs. Philadelphia)

MOST PENALTY MINUTES, SEASON

63 - Chris Dingman (2004)

PLUS/MINUS

HIGHEST PLUS/MINUS RATING, GAME

+4 - Simon Gagne, May 21, 2011 vs. Boston

HIGHEST PLUS/MINUS RATING, SERIES

+6 - Multiple Players, most recently Martin St. Louis vs.
New Jersey (2007 ECQF)

HIGHEST PLUS/MINUS RATING, SEASON

+7 - Multiple Players, most recently Steve Downie (2011)



GOALTENDERS

MOST GAMES, SERIES

7 - Multiple Players, most recently Dwayne Roloson, 2011 ECF

MOST GAMES, SEASON

23 - Nikolai Khabibulin (2004)

MOST MINUTES PLAYED, SERIES

455 - Nikolai Khabibulin vs. Calgary (2004 SCF)

MOST MINUTES PLAYED, SEASON

1401 - Nikolai Khabibulin (2004)

MOST CONSECUTIVE STARTS, SERIES

7 - Multiple Players, most Recently Dwayne Roloson, 2011 ECQF

MOST CONSECUTIVE STARTS, SEASON

23 - Nikolai Khabibulin (2004)

MOST WINS, SERIES

4 - Multiple Players, most recently Dwayne Roloson, 2011 ECSF

MOST WINS, SEASON

16 - Nikolai Khabibulin (2004)

LONGEST SHUTOUT STREAK, GAME

97:45 - John Grahame, May 2, 2003 at New Jersey (Goals at 13:27
of 1st Period and 11:12 of 3rd Overtime)

LONGEST SHUTOUT STREAK, SERIES

147:05 - Nikolai Khabibulin, April 10, 2004 - April 16, 2004 vs.
New York Islanders

LONGEST SHUTOUT STREAK, SEASON

147:05 - Nikolai Khabibulin, April 10, 2004 - April 16, 2004 vs. New York
Islanders (Goal at 3:36 of 3rd period on April 10 and goal at 10:41 of the 1st
period on April 16)

LOWEST GOALS AGAINST AVERAGE, SERIES (MINIMUM 60 MINUTES)

0.79 - Nikolai Khabibulin (2004 vs. NYI)

LOWEST GOALS AGAINST AVERAGE, SEASON (MINIMUM 240 MINUTES)

1.71 - Nikolai Khabibulin (2004)

MOST GOALS AGAINST, PERIOD

5 - Dwayne Roloson, May 17, 2011 at Boston (2nd Period)

MOST GOALS AGAINST, GAME

6 - Dwayne Roloson, May 17, 2011 at Boston

MOST GOALS AGAINST, SERIES

18 - Multiple Players, most recently Dwayne Roloson (2011 ECF vs. Boston)

MOST GOALS AGAINST, SEASON

41 - Dwayne Roloson (2011)

MOST SHOTS AGAINST, PERIOD

18 - Multiple Players, most recently Dwayne Roloson
(May 17, 2011 at Boston (1st period))

MOST SHOTS AGAINST, GAME

61 - Nikolai Khabibulin, April 20, 2003 at Washington

MOST SHOTS AGAINST, SERIES

256 - Dwayne Roloson vs. Pittsburgh (2011 ECQF)

MOST SHOTS AGAINST, SEASON

598 - Nikolai Khabibulin (2004)

MOST SAVES, PERIOD

18 - Dwayne Roloson, April 13, 2011 at Pittsburgh (2nd period)

MOST SAVES, GAME

60 - Nikolai Khabibulin, April 20, 2003 at Washington

MOST SAVES, SERIES

243 - Dwayne Roloson, 2011 ECQF vs. Washington

MOST SAVES, SEASON

558 - Nikolai Khabibulin (2004)

HIGHEST SAVE PERCENTAGE, SERIES (MINIMUM 60 MINUTES)

.972 - Nikolai Khabibulin vs. New York Islanders (2004 ECQF)

HIGHEST SAVE PERCENTAGE, SEASON (MINIMUM 240 MINUTES)

.933 - Nikolai Khabibulin (2004)



2013-2014 MEDIA GUIDE

 BE THE THUNDER

MISCELLANEOUS

IN THE COMMUNITY

THE LIGHTNING FOUNDATION

The Lightning Foundation is dedicated to investing its resources and leadership for the enrichment of the people of Tampa Bay, focusing on meeting basic human needs and enhancing lives.

LIGHTNING COMMUNITY HEROES

The Lightning Community Hero Program celebrates our community's heroes in a unique and electrifying way. At each of the team's 41 regular season home games, the Lightning honor a Community Hero and award \$50,000 to an eligible non-profit organization that represented that Hero's cause. Over the course of the season, a total of \$2,050,000 is awarded to eligible 501c3 organizations. Fans are encouraged to log on to <http://tampabaylightning.com/heroes> to receive additional details about this year's program, as well as to nominate deserving individuals who are making the Tampa Bay area a better place to live, work and play.

TAMPA BAY SPORTS & ENTERTAINMENT STAFF IN THE COMMUNITY

As a unified staff of the Tampa Bay Lightning, Tampa Bay Storm and Tampa Bay Times Forum, the mission is to make an impact in the community we call home. As a result, the C.H.A.R.G.E. program was developed - Contributing Hours Across our Region through our Generous Employees. Each month, without fail, the TBSE family will be in the community giving back. Our main objective is to CHARGE throughout Tampa Bay volunteering a minimum of 4,000 hours at various non-profits each fiscal year. In 2012-2013 over 5,000 hours of volunteer service were completed at over 50 charitable organizations.

COMMUNITY RELATIONS

The Tampa Bay Lightning organization understands the vital role it plays in the community and the responsibilities that are attached to being a premier sports team in the Tampa Bay area. The Lightning's mission is to lead by example, inspire others, and offer hope to those less fortunate in order to create a lasting impact in the Tampa Bay community.

The Community Relations Department provides support to the community in a variety of ways; including participating in charity fundraisers and helping local non-profit entities grow awareness of their causes. The Lightning also helps local organizations raise money with in-kind donations such as autographed memorabilia. Donation requests can be made online through the request form at www.tampabaylightning.com, by clicking on the In-Kind Merchandise Donations link under the "Community" tab.

Lightning players, coaches and their wives/girlfriends play an important role in giving back to the Tampa Bay community. Despite their hectic schedules, players and wives/girlfriends participate in Lightning fundraisers, local public appearances, school appearances, hospital visits and community programs, all aimed at assisting Bay Area children and families. Tampa Bay Lightning players also purchase game tickets, which are donated back to local charities and youth hockey organizations of the players' choice. In addition, several Lightning players have their own community programs and foundations. Steven Stamkos lends his efforts to serving as Spokeschampion for St. Joseph's Children's Hospital Kids Are Heroes program and through chairing the Ronald McDonald House of Tampa Bay's Light a Light Share a Night campaign. The players, coaches and their families will again host a special holiday party for deserving children, hold food drives in conjunction with the Metropolitan Ministries and conduct toy drives for Marine Corps Reserve Toys for Tots.

EDUCATIONAL PROGRAMS

The Tampa Bay Lightning and the Lightning Foundation host a number of enriching educational programs for the children in the Tampa Bay community. The Lightning mascot, ThunderBug, is always on a community power play attending various charitable events, hospitals, company functions, youth centers and local schools. The Lightning also reaches students K-12 with a variety of education programs:

"Score with Reading", presented by Dave Mishkin and underwritten by Bright House Networks has expanded for 2013-14 and will reach first grade students across Hillsborough, Pasco & Pinellas counties stressing the importance of reading as well as literacy.

"Hockey by the Numbers", facilitated by Rick Peckham and sponsored by Stantec, bridges hockey with math concepts for easy learning to fifth and sixth graders in the Hillsborough County School District.

"Fit Families for Life," sponsored by Blue Cross and Blue Shield of Florida, provides students and their families the opportunity to learn and apply information about exercise, nutrition and good decision making that will empower them to be "Fit for Life." This program will begin its sixth year at Academy Prep Center.

Additionally, Lightning staff participate annually in a High School Career Day and the Great American Teach-In.

These programs are designed to help make learning fun and ensure all Tampa Bay area students obtain a quality education leading to a bright future.

COMMUNITY HOCKEY INITIATIVES

In a continuing effort to reach out to the community and spread the growth of hockey in the region, the Lightning has created numerous fan development and youth hockey programs. These programs include the year-round Lightning Made clinics and hockey camps, the Tampa Bay Lightning sled hockey team, the Lightning AAA Alliance program, Bright House Networks Mite Intermissions, youth hockey fundraising, coaches' clinics, the Lightning diversity program, Street Lightning, the Florida High School Hockey Association, girls youth hockey, roller hockey and Hockey 'N Heels (Hockey 101 for women) to name a few. Many of these programs are free of charge or may be used as fundraising opportunities for local nonprofit organizations. These programs reach more than 150,000 children and adults of all ages through hundreds of events each year.

If you are interested in learning more about any of the above these activities, please visit the Community section of www.tampabaylightning.com or call 813.301.6500.



BE THE THUNDER™

NATIONAL HOCKEY LEAGUE

NEW YORK

1185 Avenue of the Americas
New York, NY 10036

Phone: 212-789-2000

Fax: 212-789-2020

Fax: 212-789-2070

MONTREAL

1800 McGill College Avenue,
Suite 2600

Montréal, Québec, H3A 3J6

Phone: 514-841-9220

Fax: 514-841-1070

TORONTO

50 Bay Street, 11th Floor
Toronto, Ontario, M5J 2X8

Phone: 416-359-7900

Fax: 416-981-2769

EXECUTIVES

Commissioner

Gary B. Bettman

Deputy Commissioner

William Daly

Chief Operating Officer

John Collins

Senior Executive Vice President of Hockey Operations

Colin Campbell



2013-2014 NHL ON-ICE OFFICIALS

REFEREES

LINESMEN

NAME	SWEATER #	NAME	SWEATER #
*Burchell, Darcy	42	Amell, Derek	75
Charron, Francis	6	Barton, Steve	59
*Chmielewski, Tom	43	Brisebois, David	96
Devorski, Paul	10	Cameron, Lonnie	74
Dwyer, Gord	19	Champoux, Pierre	67
Furlatt, Eric	27	Cherrey, Scott	50
*Hanson, Trevor	47	Cormier, Michel	76
Hasenfratz, Mike	2	Cvik, Mike	88
Hebert, Ghislain	22	Devorski, Greg	54
Hebert, Jean	15	Driscoll, Scott	68
Jackson, Dave	8	Galloway, Ryan	82
Joannette, Marc	25	Gibbs, Darren	66
Kimmerly, Greg	18	*Grandt, John	98
*Knorr, Trent	44	Henderson, Don	91
Kowal, Tom	32	Heyer, Shane	55
Kozari, Steve	40	Kovachik, Brad	71
L'Ecuyer, Frederick	17	Lazarowich, Brad	86
LaRue, Dennis	14	Mach, Brian	78
Lee, Chris	28	MacPherson, Matt	83
Leggo, Mike	3	McElman, Andy	90
*Lemelin, Mark	41	Miller, Steve	89
*Lewis, Dave	46	Morin, Jean	97
*Luxmore, Thomas John	49	Murchison, Kiel	79
Martell, Rob	26	Murphy, Brian	93
McCauley, Wes	4	Murray, Jonny	95
*McIsaac, Jon	45	Nansen, Derek	70
Meier, Brad	34	Nelson, Thor	80
Morton, Dean	36	Nowak, Tim	77
O'Halloran, Dan	13	Pancich, Bryan	94
O'Rourke, Dan	9	Racicot, Pierre	65
Peel, Tim	20	Rody, Vaughan	73
Pochmara, Brian	16	Sericolo, Anthony	84
Pollock, Kevin	33	Sharrers, Jay	57
Rehman, Kyle	37	Shewchyk, Mark	92
Rooney, Chris	5	*Wheler, Mark	56
*Skilliter, Graham	48		
St. Pierre, Justin	12	*Minor league official	
St-Laurent, Francois	38		
Sutherland, Kelly	11		
Van Massenhoven, Don	21		
Walsh, Ian	29		
Watson, Brad	23		



BE THE THUNDER™

TERMS GLOSSARY

ALTERCATION: Physical incident between at least two players resulting in either one penalty or numerous penalties

BOARDING: Checking an opponent into the boards from behind.

BUTT ENDING: Jabbing, or attempting to jab, an opponent with the shaft of the stick.

CHARGING: Taking more than three skating strides prior to checking an opponent.

CHECKING FROM BEHIND: Skating up behind an opponent and checking him from behind.

CROSS-CHECKING: Hitting an opponent with both hands on the stick and no part of the stick on the ice.

DELAYED OFFSIDES: When defensive team regains puck after attacking player precedes puck into offensive zone, it can move puck out of the zone without contact or an attempt to delay the play from offensive players.

DELAYING THE GAME: When player purposely knocks, shoots or throws puck into benches or stands - or pushes net off moorings - in attempt to delay the game.

ELBOWING: Striking opponent with elbow in attempt to impeded or disrupt.

FIGHTING: When players throw punches with closed fists.

GAME MISCONDUCT: When a player gets thrown out of a game.

GOALTENDERS' PENALTIES: A goaltender shall not be sent to the penalty box for an infraction, but instead the minor penalty shall be served by another member of his team who was on the ice when the infraction was committed.

HAND PASS: Players can't close their hands on the puck, pick it up from the ice or throw it.

HEAD BUTT: Hitting an opponent with head, or going in head first on a body check.

HIGH-STICKING: Striking your opponent while carrying the stick above shoulder level.

HOLDING: Player grabs an opponent or opponent's equipment to impede progress.

HOOKING: Using blade of stick to pull or tug at opponent.

INTERFERENCE: Illegal body contact with an opponent who is not in possession of the puck, or knocking an opponent's fallen stick out of his reach.

KNEEING: Hitting opponent with knee.

MAJOR PENALTIES: Any player, except the goaltender, shall be ruled off the ice for five minutes during which time no substitute shall be permitted. The player who is serving the five minute major must stay in the penalty box for the full five, regardless if a goal is scored upon the "shorthanded" team.

MATCH PENALTY: Any player, including the goaltender, will be ejected immediately for deliberately injuring another player. A teammate must serve a five minute major for the ejected player. Players are also subject to a monetary fine from the NHL for the infraction.

MINOR PENALTIES: Any player, other than the goaltender, shall be ruled off the ice for two minutes during which time no substitute shall be permitted. If the shorthanded team is scored upon before the two minutes elapse, the player in the penalty box is automatically released.

MISCONDUCT PENALTY: Any player, other than the goaltender, shall be ruled off the ice for a period of ten minutes. A substitute player is permitted to immediately replace a player serving a misconduct penalty. A player whose misconduct penalty has expired shall remain in the penalty box until the next stoppage of play.

OFFSIDES: The blue lines carve the ice into three zones - one for each team with a neutral zone sandwiched in between. No member of an attacking team can cross the blue line and enter the opposing team's zone until the puck does. If any attacking player crosses the line before the puck, that's offsidess, and the official blows the whistle and the puck comes back out to center ice for a face-off. Once the defensive team has successfully cleared puck back across the blue line and into the neutral zone, everyone from the attacking team also has to clear the offensive zone and begin the attacking process all over again.

PENALTY SHOT: Offensive player awarded penalty shot if illegally checked or impeded on breakaway. Puck placed at center ice and player moves in one-on-one on goaltender for a shot.

SLASHING: Hitting an opposing player with the stick or swinging the stick at an opposing player.

SPEARING: Stabbing an opponent with the point of the stick blade while the stick is being carried in one or both hands.

TIME OUT: Stop in play.

TRIPPING: Player uses stick, arm or leg to knock over an opponent.

WASH-OUT: Officials signal for no penalty, goal, icing, offsidess or high-sticking on play.

MEDICAL GLOSSARY

A

ABDUCTION: Movement of a joint away from the center of the body.

AC JOINT (ACROMIOCLAVICULAR JOINT): Joint of the shoulder where acromion process of the shoulder blade and the distal end of the collarbone meet; most shoulder separations occur at this point.

ADDUCTION: Movement of a joint toward the center of the body.

ADHESION: Abnormal adherence of collagen fibers to surrounding structures during immobilization following trauma or as a complication of surgery which restricts normal elasticity of the structures involved; or scar tissue which forms after trauma or surgery which can restrict normal motion.

AEROBIC: Exercise in which energy needed is supplied by oxygen inspired and is required for sustained periods of vigorous exercise with a continually high pulse rate.

ANABOLIC STEROIDS: Steroids that promote tissue growth by creating protein in an attempt to enhance muscle growth. The main anabolic steroid is testosterone (male sex hormone).

ANAEROBIC: Exercise without the use of oxygen as an energy source; short bursts of vigorous exercise.

ANTERIOR CRUCIATE LIGAMENT (ACL): A primary stabilizing ligament within the center of the knee joint that prevents hyperextension and excessive rotation of the joint. A complete tear of the ACL necessitating reconstruction could require up to 12 months of rehabilitation.

ANTI INFLAMMATORY: Any agent which prevents inflammation, such as aspirin or ibuprofen.

ARTERIOGRAM: A film demonstrating arteries after injection of a dye.

ARTHROGRAM: X ray technique for joints using air and/or dye injected into the affected area; useful in diagnosing meniscus tears of the knee and rotator cuff tears of the shoulder.

ARTHROSCOPE: An instrument used to visualize the interior of a joint cavity.

ARTHROSCOPY: A surgical examination of the internal structures of a joint by means of observation through an arthroscope. An arthroscopic procedure can be used to remove or repair damaged tissue or as a diagnostic procedure in order to inspect the extent of any damage or confirm a diagnosis.

ATROPHY: To shrivel or shrink from disuse; as in muscular atrophy.

B

BAKER'S CYST: Localized swelling of a bursa sac in the back of the knee as a result of fluid that has escaped from the knee capsule. A Baker's cyst indicates that there is a trauma inside the knee joint that leads to excessive fluid production.

BONE SCAN: An imaging procedure in which a radioactive labeled substance is injected into the body to determine the status of a bone injury. If the radioactive substance is taken up by the bone at the injury site, the injury will show as a "hot spot" on the scan image. The bone scan is particularly useful in the diagnosis of stress fractures.

BURSA: A fluid filled sac located in areas where friction is likely to occur. The bursa sac minimizes the friction, for example, between a tendon and bone.

C

CARTILAGE: Smooth, slippery substance preventing two ends of bones from rubbing together and grating. Most joints use this to cover bones next to each other. A meniscus is made of cartilage.

CAT SCAN (COMPUTERIZED TOMOGRAPHY): Use of a computer to produce a cross-sectional view of the anatomical part being investigated from x ray data.

CHONDROMALACTIA: Roughening of the articular cartilage. Best known for the roughening of the underside of the kneecap, which can occur in any kneecap injury.

CLAVICLE: Collarbone; the bone connecting the breastbone with the shoulder blade.

CLOSED REDUCTION: Re-alignment of a fracture or dislocation without surgery.

COCCYX: The 'tailbone,' a group of four vertebrae that are fused together to form a small triangular bone, located at the terminal end of the spine.

CONCUSSION: Jarring injury of the brain resulting in dysfunction. It can be graded as mild, moderate or severe, depending on loss of consciousness, amnesia and loss of equilibrium.

CONTUSION: An injury to a muscle and tissues caused by a blow from a blunt object.

CORTICOSTEROIDS: Used to suppress joint inflammation and inflammation in a bursa or near tendons.

CRYOTHERAPY: A treatment with the use of cold.

CYST: Abnormal sac containing liquid or semi solid matter.

D

DEGENERATIVE JOINT DISEASE: Changes in the joint surfaces as a result of repetitive trauma and 'wear and tear'.

DELTOID LIGAMENT: Ligament that connects the tibia to bones of the medial aspect of the foot and is primarily responsible for stability of the ankle on the medial side. Is sprained less frequently than other ankle ligaments.

DELTOID MUSCLE: Muscles at the top of the arm, just below the shoulder, responsible for shoulder motions in the front, side and back.

DISC, INTERVERTEBRAL: A flat, rounded plate between each vertebrae of the spine. The disc consists of a thick fiber ring which surrounds a soft gel like interior. It functions as a cushion and shock absorber for the spinal column.

DISLOCATION: Complete displacement of joint surfaces.

E

ELECTROMYOGRAM (EMG): Test to determine nerve function.

EPICONDYLITIS: Inflammation of tendons at the elbow due to overuse. Common in

tennis players (outer part of elbow) and golfers (inner part of elbow)

ETIOLOGY: Study of the cause of injury and disease.



EXTENSION: Action of straightening of a joint as achieved by an extensor muscle.

F

FASCIA: A connective tissue sheath consisting of fibrous tissue and fat which unites the skin to the underlying tissue.

FAT PERCENTAGE: The amount of body weight that is adipose, fat tissue. Fat percentage can be calculated by underwater weighing, measuring select skinfold thickness or by analyzing electrical impedance.

FEMUR: Thighbone; longest bone in the body.

FIBULA: Smaller of the two bones in the lower leg; runs from the knee to the ankle along the outside of the lower leg.

FLEXIBILITY: The ability of muscle to relax and yield to stretch forces.

FRACTURE: Breach in continuity of a bone. Types of fractures include simple, compound, comminuted, greenstick, incomplete, impacted, longitudinal, oblique, open, stress or transverse.

G

GLENOHUMERAL: The shoulder girdle; consists of the glenoid capsule, head of the humerus and labrum.

GLENOID: Cavity of the scapula into which the head of the humerus fits to form the shoulder girdle.

GLENOID LABRUM: A rim of fibrocartilaginous tissue attached around the margin of the glenoid fossa.

GRADE ONE INJURY: A mild injury in which ligament, tendon or other musculoskeletal tissue may have been stretched, but not torn or otherwise disrupted.

GRADE TWO INJURY: A moderate injury in which musculoskeletal tissue has been partially, but not totally torn, causing appreciable limitation in function of the injured tissue.

GRADE THREE INJURY: A severe injury in which tissue loss has been significant, and in many cases, totally torn or otherwise disrupted, causing a virtual loss of function.

GROIN: Junction of the thigh and abdomen, location of muscles that rotate, flex and adduct the hip.

H

HAMMER TOE: Condition when the first digit of a toe is at a different angle than the remaining digits of the same toe.

HAMSTRING: Category of muscle that runs from the buttocks to the knee along the back of the thigh. It functions to flex the knee and is often times injured as a result of improper conditioning or lack of muscle flexibility.

HEMARTHROSIS: Accumulation of blood within a joint as a result of an acute injury.

HEMATOMA: Mass produced by an accumulation of coagulated blood in a cavity or in soft tissues.

HIGH ANKLE SPRAIN: Disruption of thick connective tissue between the tibia and fibula above the ankle joint.

HIP POINTER: Contusion to the iliac crest.

HYDROTHERAPY: Treatment using water.

HYPEREXTENSION: Extreme extension of a limb or body part.

I

ICE AND STIMULATION: Use of ice to reduce inflammation and muscle stimulation by

surface electrodes to maintain muscle strength used in rehabilitation of injury.

ILIOTIBIAL BAND: A thick, wide fascial layer that runs from the iliac crest to the knee joint on the outside of the thigh.

INFLAMMATION: The body's natural response to injury in which the injury site might display various degrees of pain, swelling, heat, redness and/or loss of function.

ISOMETRIC CONTRACTION: Muscular contraction in which tension is developed but no mechanical work is done.

L

LABRUM (LABRUM GLENOIDALE): The cartilage of the glenoid cavity in the shoulder. A lip edged or lip like structure.

LATERAL COLLATERAL LIGAMENT (LCL): Ligament of the knee along the outer aspect that connects the femur to the fibula. It provides lateral stability to the joint.

LIGAMENT: Band of fibrous tissue that connects bone to bone or bone to cartilage and supports and strengthens joints.

M

MAGNETIC RESONANCE IMAGING (MRI): Imaging procedure in which a radio frequency pulse causes certain electrical elements of the injured tissue to react to this pulse and through this process a computer display and permanent film establish a visual image. MRI does not require radiation and is very useful in the diagnosis of soft tissue, disc and meniscus injuries.

MANDIBLE: Jaw bone

MEDIAL COLLATERAL LIGAMENT (MCL): Ligament of knee along the inner aspect that connects the femur to the tibia.

MENISCUS: Crescent-shaped cartilage, usually pertaining to the knee joint; also known as cartilage. There are two menisci in the knee - medial and lateral. These work to absorb weight within the knee and provide stability.

METACARPALS: Five long bones of the hand, joining the fingers to the wrist.

METATARSALS: Five long bones of the foot, running from the ankle to the toes.

MYOSITIS: Inflammation of a muscle.

O

OPEN REDUCTION: Re-alignment of a fracture or dislocation with surgery.

ORTHOTIC: Any device applied to or around the body of physical impairment of disability. Commonly used to control foot mechanics.

OSTEOCHONDritis DESSICANS: A piece of bone and/or cartilage loosened from its attachment after trauma and a cause of a lesion.

OSTEOMYELITIS: An inflammatory disease of bone caused usually by infection with streptococcus or staphylococcus bacteria.

P

PATELLA: The kneecap. The patella functions to protect the distal end of the femur as well as increase the mechanical advantage and force generating capacities of the quadriceps muscle group.

PLANTAR FASCIITIS: Inflammation of the plantar (a thick tissue on the bottom of the foot which helps create the arch) fascia; associated with overuse or acute foot injury.

POSTERIOR CRUCIATE LIGAMENT (PCL): A primary stabilizing ligament of the knee that provides significant stability and prevents displacement of the tibia backward within the knee joint. A complete tear of this ligament necessitating reconstruction could require up to 12 months of rehabilitation.

Q

QUADRICEP MUSCLES: A group of four muscles of the front thigh that run from the hip and form a common tendon at the patella; they are responsible for knee extension.

R

RADIUS: Bone in the forearm from elbow to the thumb side of the wrist.

RECONSTRUCTION: Surgical rebuilding of a joint using natural, artificial or transplanted materials.

ROTATOR CUFF: Comprised of four muscles in the shoulder area that can be irritated by overuse. The muscles are the supraspinatus (most commonly injured), infraspinatus, teres minor and subscapularis.

S

SACROILIAC: Junction of the sacrum, the lower back bone, with the pelvis.

SACRUM: Group of five fused vertebrae located just below the lumbar vertebrae of the lower back, which form part of the pelvis.

SCAPULA: Shoulder blade.

SCIATICA: Irritation of the sciatic nerve resulting in pain or tingling running down the inside of the leg.

SCIATIC NERVE: Major nerve that carries impulses for muscular action and sensations between the low back and thigh and lower leg; it is the longest nerve in the body.

SHIN SPLINT: A catch all syndrome describing pain in the shin that is not a fracture or tumor and cannot be defined otherwise.

SPLEEN: Large, solid organ responsible for the normal production and destruction of blood cells located under the left rib cage.

SPONDYLOSIS: Abnormal vertebral fixation or immobility, or a general term for arthritis of the spine.

SPRAIN: Injury resulting from the stretching or twisting of the joint and causes various degrees of stretching or tearing of a ligament or other soft tissue at the joint.

STRAIN: Injury resulting from a pulling or torsion to the muscle or tendon that causes various degrees of stretching or tearing to the muscle or tendon tissue.

STRESS FRACTURE: A hair line type of break in a bone. Caused by overuse.

SUBLUXATION: Partial dislocation of a joint. The term usually implies that the joint can return to a normal position without formal reduction.

SYNOVIAL FLUID: Lubricating fluid for joints and tendons, produced in synovium, or the inner lining of a joint.

SYNOVITIS: Inflammation of the synovial lining of a joint.

T

TALUS: The ankle bone that articulates with the tibia and fibula to form the ankle joint.

TARSALS: Group of seven bones of the foot consisting of the calcaneus, talus, cuboid and three cuneiform bones.

TENDINITIS: Inflammation of the tendon and/or tendon sheath, caused by chronic overuse or sudden injury.

TENDON: Tissue that connects muscle to bone.

TENOSYNOVITIS: Swelling or inflammation of a tendon sheath caused by calcium deposits, repeated strain or trauma.

TIBIA: Shin bone; larger of the two bones of the lower leg and is the weight bearing bone of the shin.

TRANSCUTANEOUS ELECTRICAL NERVE STIMULATOR (TENS): An electrical modality that sends a mild current through pads at the injury site which stimulates the brain to release the natural analgesic endorphin.

TRANSVERSE PROCESS: Small lateral projection off the right and left side of each vertebrae that functions as an attachment site for muscles and ligaments of the spine.

TRICEPS: Muscle of the back of the upper arm, primarily responsible for extending the elbow.

U

ULNA: Inner bone of the forearm that runs from the tip of the elbow to the little finger side of the wrist.

ULNAR NERVE: Nerve in the elbow commonly irritated from excessive throwing.

ULTRASOUND: An electrical modality that transmits a sound wave through an applicator into the skin to the soft tissue in order to heat the local area for relaxing the injured tissue and/or disperse edema. Also a type of imaging study for certain body areas.

W

"WIND KNOCKED OUT": Syndrome describing a contraction of the abdominal nerve trunk, the solar plexus, as a result of an abdominal contusion.



BROADCAST SCHEDULE

OCTOBER						
SUN	MON	TUES	WED	THUR	FRI	SAT
		1	2	3 BOS 7:00	4	5 CHI 8:00
6	7	8 BUF 7:30	9	10 FLA 7:30	11	12 PIT 7:00
13	14	15 LAK 7:30	16	17 MIN 7:30	18	19 BOS 7:00
20	21	22	23	24 CHI 7:30	25	26 BUF 7:00
27 FLA 5:00	28	29 NJD 7:30	30	31		

NOVEMBER						
SUN	MON	TUES	WED	THUR	FRI	SAT
					1 CAR 7:00	2 STL 7:00
3	4	5	6	7 EDM 7:30	8	9 DET 7:00
10	11 BOS 1:00	12 MTL 7:30	13	14 ANA 7:30	15	16 PHX 8:00
17	18	19 LAK 10:30	20	21 SJS 10:30	22 ANA 10:00	23
24	25 NYR 7:30	26	27 PHI 7:30	28	29 PIT 4:00	30

DECEMBER						
SUN	MON	TUES	WED	THUR	FRI	SAT
1	2	3 CBJ 7:00	4	5 OTT 7:30	6	7 WPG 7:00
8	9	10 WSH 7:00	11	12 DET 7:30	13	14 NJD 7:00
15 DET 5:00	16	17 NYI 7:00	18	19 NSH 7:30	20	21 CAR 7:00
22	23 FLA 7:30	24	25	26	27	28 MTL 7:00
29 NYR 7:00	30	31				

JANUARY						
SUN	MON	TUES	WED	THUR	FRI	SAT
			1 VAN 10:00	2	3 CGY 9:00	4
5 EDM 8:00	6	7 WPG 8:00	8	9 WSH 7:30	10	11 PHI 1:00
12	13 CBJ 7:00	14 NYR 7:00	15	16 NYI 7:30	17	18 SJS 2:00
19 CAR 5:00	20	21	22	23 OTT 7:30	24	25 COL 7:00
26	27	28 TOR 7:00	29	30 OTT 7:30	31	

FEBRUARY						
SUN	MON	TUES	WED	THUR	FRI	SAT
						1 MTL 1:00
2	3	4 MIN 8:00	5	6 TOR 7:30	7	8 DET 7:00
9	10	11	12	13	14	15
16	17	18	19	20	21	22
23	24	25	26	27 NSH 8:00	28	

MARCH						
SUN	MON	TUES	WED	THUR	FRI	SAT
						1 DAL 3:00
2 COL 8:00	3	4 STL 8:00	5	6 BUF 7:30	7	8 BOS 7:00
9	10 PHX 7:30	11	12	13 FLA 7:30	14	15 NJD 7:00
16	17 VAN 7:30	18	19 TOR 7:00	20 OTT 7:30	21	22 PIT 1:00
23	24 OTT 7:30	25	26	27 NYI 7:30	28	29 BUF 7:00
30 DET 5:00	31					

APRIL						
SUN	MON	TUES	WED	THUR	FRI	SAT
		1 MTL 7:30	2	3 CGY 7:30	4	5 DAL 7:00
6	7	8 TOR 7:30	9	10 PHI 7:30	11 CBJ 7:30	12
13 WSH 3:00	14	15	16	17	18	19
20	21	22	23	24	25	26
27	28	29	30			

HOME AWAY

OLYMPIC BREAK



FOX SUN SPORTS

CW44

All game times are Eastern.

MEDIA REGULATIONS & POLICIES

PARKING

Limited parking passes are available on a season basis upon request to the public relations office. Media members can be added to the parking list on a single-game basis, but parking spaces are limited. Requests must be made when requesting game credentials.

Requests to park local news television trucks in the compound must be made at least 24 hours in advance. One truck per outlet will be permitted access to the compound starting approximately three hours prior to the game. Trucks may be relocated to the grass lot due to space limitations.

MEDIA CREDENTIALS

Media credentials will be issued only for working members of the media. Season credentials will be issued to those assigned to cover the Lightning regularly, and single game credentials must be requested via email on company letterhead at least 24 hours in advance. Only previously approved media may pick up game-night credentials at media will call. Media will call is located at the employee/guest entrance on the southeast side of the Tampa Bay Times Forum (Gate D). It opens 2-1/2 hours before Lightning games (5:00 p.m. for a 7:30 p.m. start). All media must enter through Gate D.

MEDIA LOUNGE

The media lounge is located on Level 1 (Event Level) on the south side of the building. Meal and beverage service is available for a donation and begins two hours before face-off and ends five minutes after the start of each game. Only individuals with credentials will be allowed access to the media lounge.

MEDIA WORK ROOM

The media work room is located on Level 1 (Event Level) on the south side of the building next to the media lounge. It is open and available for use by working media before, during and after games. Long distance calls must be made on a credit card or collect basis. Wireless internet is available at no cost.

PRESS BOX ACCESS

To access the press box, take the elevator located on Level 1 (Event Level) on the east side of the Tampa Bay Times Forum. The elevator will be available at the Press Box (Level 7) at the end of each game for immediate access to the locker rooms.

TOM McEWEN PRESS BOX

The Tom McEwen Press Box is located on Level 7 on the east side of building. Booths will be assigned to radio, television, coaching staffs and off-ice officials. Media will be assigned to seats, which will be posted for each game in the press box and media work room. Please sit in your assigned seat, or see a Lightning public relations representative if you have not been assigned one.

PRESS BOX SERVICES

Telephones and internet access (wireless is available at no charge) are provided for use by media throughout the press box. Long distance calls must be made on a credit card or collect basis. Electrical outlets are located at the base of the wall in front of each seat.

Television monitors have been positioned above the seating area. If you wish to review a play, see a Lightning public relations representative. Plays can be reviewed in the off-ice official booth at the end of a period or at the end of the game.

Game summary sheets will be distributed between periods and following the end of the game in the press box, locker room and working media room. Out of town scores will be posted once during each period and at the conclusion of each period. Goals, penalties and notes of interest will be announced over the press box PA. Attendance will be announced during the third period. Quote sheets including both coaches and 1-2 players for each team will be distributed as quickly as possible to the working media room and press box following each game.

Beverages and snacks will be available in the press box during each game.

PHOTO

Scott Audette, Lightning team photographer, will assign photo locations. Please be sure to see Scott prior to each game for assigned photo locations, and all photographers must only shoot from assigned photo areas. It is imperative that all photographers be courteous to spectators and especially cognizant not to obstruct the view of paying spectators.

The photo room is located on Level 1 (Event Level) and available for still photographers. The room is equipped with phone lines, televisions and power. Contact Scott Audette regarding photo room usage.

PHOTO LOCATIONS

Locations will be assigned by Scott Audette. Please be sure to see Scott prior to each game specifically for all photo locations. It is also possible to shoot from elevated positions throughout



the Tampa Bay Times Forum. As a reminder, it is imperative that all photographers be courteous to spectators and be especially cognizant not to obstruct the view of paying spectators.

Following are designated ice-level camera locations for rights-holder cameras:

Between player benches (when available)

Zamboni entrance

Section 109, Row A, Seats 1, 2

Section 112, Row A, Seat 1 Section 123, Row A, Seat 7

Designated camera locations for still photographers:

Between player benches (when available)

Zamboni entrance

Section 103, Row A, Seat 13

Section 124, Row A, Seat 3

Section 128, Row A, Seats 1, 2

LIVE SHOTS

There are several live shot locations in the Tampa Bay Times Forum. Please see a member of the public relations staff prior to the game for an assigned location. If you are assigned a location in a seating area, setup must be complete at least one hour prior to the start of the game, as ticket holders will occupy this area. Requests for a live interview must be submitted 24 hours in advance.

GAME FOOTAGE

Local TV stations are reminded that you are not permitted to shoot game action if the game is televised locally, nationally or back to visiting market. Local stations will be permitted to shoot game highlights if there is no television coverage. Contact Lightning public relations prior to a non-televised game for an assigned location.

LOCKER ROOM ACCESS

Access to the locker room corridor will be strictly enforced to only allow credential-holders into this area. Also, please be advised that no media or broadcasters are ever allowed in the coaches' offices unless escorted by a member of the public relations department.

The Lightning locker room is closed to all media and broadcasters prior to games; however, a member of the Lightning public relations staff will be available in the locker room hallway prior to games to bring out requested players for interviews until 90 minutes before the opening face-off.

The Lightning locker room will open within five minutes after the conclusion of games. Coach Jon Cooper will meet with the media approximately 10 minutes after the locker room has been opened in the post game conference room located in the locker room hallway.

After practices and game-day skates, the locker room will be open shortly after the first group of players leaves the ice. The locker room will NEVER be open prior to a practice or a game-day skate.

For practice times please contact a member of the Lightning public relations staff.

INJURY REPORTS

A member of the public relations staff will provide in-game injury reports as quickly as they are available from the Lightning medical staff. No media will be permitted in the locker room area while play is in progress and should not approach medical personnel during the course of a game. The Lightning will also provide an injury report approximately 20 minutes after the conclusion of each game and again the following day.

TRAVELING MEDIA

Please be advised that all locker room policies for games and practices will also be enforced on the road. The team bus will depart the arena no later than one hour after the conclusion of a game, and media or broadcasters traveling with the team may not conduct interviews with players or coaches on buses or team charters.

GUESTS

Guests will not be permitted in the Tampa Bay Times Forum without prior approval by the Lightning public relations department. Media caught bringing guests into the Tampa Bay Times Forum without prior approval will have their credentials revoked.

AUTOGRAPHS

No credential-holders are permitted to ask players or coaches for autographs before, during or after games. Violators of this policy will immediately have their credentials revoked.

TRANSFER OF CREDENTIALS

Transfer of credentials is strictly prohibited. Violators will forfeit credentials for the remainder of the season. If you encounter a problem or have questions, please ask a member of the Lightning public relations staff. Be assured we will do everything possible to satisfy your request or answer your questions.

TRAVELING MEDIA

Erik Erlandsson, The Tampa Tribune

Damian Cristodero, Tampa Bay Times

FREQUENTLY ASKED QUESTIONS (FAQ)

Q: Where can I buy tickets to Tampa Bay Times Forum events? Can I purchase tickets online?

A: You can buy tickets at the Box Office or online

Q: Does the Tampa Bay Times Forum offer a "behind the scenes" tour of the forum?

A: Yes, contact the Tampa Bay Times Forum ticket department for details (813.301.6600).

Q: Can I bring food into the Tampa Bay Times Forum?

A: No, food cannot be brought into the Tampa Bay Times Forum.

Q: Do I need to buy a ticket for my daughter / son who is two (2) years old?

A: Yes. It is a Tampa Bay Times Forum policy that children UNDER two (2) years old are admitted free of charge for all events as long as they sit on a lap. (Age limit subject to change based on show promoter request, please call the McDonald's Box Office at the Tampa Bay Times Forum for more information).

Q: What time do the doors open prior to an event?

A: For Tampa Bay Lightning and Tampa Bay Storm games, doors open one (1) hour prior to the game.

Q: Can I bring video or still cameras into the forum?

A: For most events, at the request of the artists and/or leagues, video cameras and flash photography are not permitted. For Lightning games, spectators are allowed to bring in cameras with a lens no longer than 6 inches.

Q: How can I contact the Lightning or Storm organizations?

A: The addresses are:

Tampa Bay Lightning

Tampa Bay Times Forum

401 Channelside Drive

Tampa, Florida 33602

Main Office: (813) 301.6500

For Lightning season / group ticket information, please call (813.301.6600)

www.tampabaylightning.com

Tampa Bay Storm

Tampa Bay Times Forum

401 Channelside Drive

Tampa, Florida 33602

Main Office (813.276.7300)

For Storm season / group ticket information, please call (813.301.6600)

www.tampabaystorm.com

Q: Do you offer charity items for community auctions or raffles?

A: Yes, each year the Tampa Bay Times Forum donates thousands of tickets to charitable groups, as well as local auctions and raffles. For auction or raffle items, please submit your request at TampaBayLightning.com in our community section.

Q: How can I rent the Tampa Bay Times Forum for a corporate or private function?

A: Please contact us for further details or visit our "Book The Forum" section online.

Q: Where can I buy team merchandise?

A: By visiting the newly renovated Tampa Bay Sports located inside the Tampa Bay Times Forum right next to the box office, you can contact the store by calling 813.301.6930

Q: I want to know if _____ (fill in the blank) will be performing at the Tampa Bay Times Forum in the next year. Can you please tell me???

A: If it isn't in our Event Gallery or upcoming shows list, we don't know about it yet.

Q: Is a specific performance an End Stage or a Center Stage setup?

A: You can view a seating map for each event by clicking on the "View Seating Map" link in the ticket information box on each event page online.

Q: Where can I park?

A: 1,500 spaces are available in the South Regional Parking Garage, located on the west side of the Forum. 10,000 spaces are within walking distance (South of Kennedy Blvd). Additionally, reserved parking for events can be purchased in advance by clicking the "Purchase Advanced Parking" link in the Ticket Information section of each event page online.

Q: Where can I get money?

A: Inside the Tampa Bay Times Forum, ATMs can be found on all Levels (with the exception of the Executive Suite Level).

Q: Where can I receive medical attention?

A: There are two first aid offices in the Tampa Bay Times Forum, located on the Plaza at section 112 and on the Terrace at section 312.

Q: What if I need to use the restrooms?

A: There are a total of 37 public restrooms, including disabled restrooms and restrooms equipped with baby changing stations on each level of the forum.

Q: Where can I smoke?

A: Smoking is not permitted inside the Tampa Bay Times Forum. Guests on the 100 and 300 Levels may use the smoking area on the plaza by taking the SW stair tower located across from sections 328 and 126 down to level 2 and go outside. Guests on the Club Level may use the Heineken Deck outside section 212.

Q: What if I need guest services?

A: Guest Services is located across from section 101.

Q: Can I scalp tickets?

A: Selling of tickets for any Tampa Bay Times Forum event, including Lightning tickets, on the premises is strictly prohibited. Violators will be prosecuted.

Q: Am I allowed to take pictures or video?

A: Video cameras are not permitted into the Tampa Bay Times Forum. For all Lightning games, spectators are allowed to bring in cameras that do not have a detachable lens or large telephoto lens. Guests wanting to know the specific policy for other events should call the box office prior to arrival at 813.301.6500.

Q: Can I bring my pet?

A: Pets are not permitted in the Tampa Bay Times Forum, however all service animals are welcome.

Q: Pucks and Storm Footballs?



BE THE THUNDER™

A: Safety Warning: Pucks can be propelled into the spectator areas any time warm-up or play is in progress, or after the stoppage of play. To help avoid injury, stay alert whenever you are in the stands. If you are injured, ask the nearest usher for directions to the medical station.

Fans are welcome to keep any puck shot into the stands, but NHL rules prohibit interference with any game in progress. Any fan interfering with a game will be ejected from the building.

Safety netting has been installed around both endzones for further safety to all fans. If you have any questions about the netting, please call 813.301.6500. For The Tampa Bay Storm games fans must return the footballs during warm-ups but are more than welcome to keep the balls if retrieved during a game.

Q: What to expect when you arrive at the Tampa Bay Times Forum?

A: In the interest of our guests' safety, the following items may not be brought into the Tampa Bay Times Forum.

To help ensure your safety the Tampa Bay Times Forum and the Tampa Bay Lightning are preserving all current security measures. These procedures are designed to help our fans have a safe and enjoyable visit to our arena. We apologize for any inconvenience you may experience. Your safety is always our first concern. Thank you for your patience and cooperation.

The following items will not be allowed at Tampa Bay Times Forum events:

- No bags or backpacks. Purses and diaper bags are permitted but will be searched.
- Cameras meeting designated event standards will be permitted, but camera bags will not be permitted.
- Binoculars are permitted. Binocular bags are not permitted.
- No video or audio recording devices.
- No knives of any kind
- No laser pointers.
- No weapons of any kind. Even licensed law enforcement officials attending the event are prohibited from carrying weapons.
- No bottles, cans, or containers of any kind.
- No sharp objects, sticks or poles of any kind.
- No fireworks.
- No pepper spray or mace.
- No food or beverage items. Baby bottles and formula are permitted.
- No drugs or controlled substances.
- No chairs, folding chairs or any other type of individual chair for use
- No wrapped gifts. Unwrapped gifts will be accepted provided they meet all of the above standards.

Keep in mind, the Tampa Bay Times Forum will utilize a variety of Search techniques at all entry points. Thank you for your cooperation. We hope you enjoy your visit to our building.

Large banners or signs, banners or signs with objectionable language, banners or signs on a pole of any kind.

Q: Can I be Re-admitted if I leave an event?

A: Once you have been admitted through the gate, readmittance is not permitted. In the case of an emergency you can visit Guest Services across from section 101.

Q: Disabled accommodations?

A: Seating locations and facilities are provided. The Tampa Bay Times Forum offers a barrier free entrance with an elevator dedicated for our disabled guests. Please notify the box office of disabled seating requirements when purchasing tickets. Inquire about our disabled information booklet.

Q: Housekeeping?

A: If housekeeping is needed in your area, please notify the nearest usher or crowd control employee and they can call housekeeping to your area.

Q: Emergency messages?

A: The Tampa Bay Times Forum suggests that if you are expecting an emergency call, please leave your seat location with your caller and have them call Tampa Bay Times Forum Security at 813.301.6770. Upon arrival, please leave your name and seat location with Guest Services at section 101. Guests can not be paged at an event, but if you receive a call Guest Services will come find you at your seat.

Q: Lost children?

A: If you have become separated from your party, report to Guest Services at section 101. The Tampa Bay Times Forum does not have a paging system, however, all staff members with hand held radios will be given a description of missing parties.

Tampa Bay Times Forum Tag-A-Kid Program:

What is it?

A wristbanding program developed to help reunite lost children with their parents or guardians.

Purpose:

In the unlikely event that you and your child are separated, your child will be wearing a wristband containing his or her seat location. This wristband will assist Ice Palace staff members in returning your child to their seat.

Where is the program located?

The Tag-A-Kid Program can be found at our Guest Services stand located in section 101.

How much does the program cost?

The Tag-A-Kid Program is a FREE service offered to all Tampa Bay Times Forum guests.

When:

The Tag-A-Kid Program will be used during all major Tampa Bay Times Forum events.

How does it Work?

The program is easy. Simply visit our Guest Services stand at section 101 prior to any Tampa Bay Times Forum event. A Guest Services attendant will then take down your name and your child's location. Some of this information is then transferred to a Tag-A-Kid wristband. Finally, the Guest Services attendant will hand the wristband over to you. Apply the wristband to your child and that's it!

How do I find out more about the Tag-A-Kid Program?

Visit one of our Guest Services stands in sections 101, 201 and 323.

Q: Lost and Found?

A: If you have lost an item at the Tampa Bay Times Forum, visit Guest Services at section 101, 201 or 321 or call 813.301.6502 during business hours.

Q: Guest drop-off and pick-up?

A: Guests should be dropped off and picked up at the 15 minute half circle located off Channelside Drive in front of the building. Persons picking up guests after an event should plan on arriving 30 minutes prior to the end of the show. The City of Tampa does close Channelside Drive for a short time following an event to allow pedestrian traffic to exit the building.

Q: Patron Entrances?

A: Off the west plaza

Gate B 6-8 turnstiles, Guests with 100 and 300 level tickets

Gate A 4-5 turnstiles, Guests with 100 and 300 level tickets

Premium Level entrance 2 turnstiles, Guests with 200 level tickets, Chase Club tickets, or Suite tickets.

Off the East Plaza (East Side of the Building)

Gate C 2 turnstiles, Guests with 100 and 300 level tickets

Suite Entrance, 1 turnstile, Guests with Suite tickets, Club level tickets, Chase Club tickets

COMMENTS, COMPLAINTS, COMPLIMENTS AND SUGGESTIONS CAN BE MADE TO GUEST SERVICES AT SECTION 101, 201 OR 321 OR BY CALLING 813.301.6500.

